RESULTS OF SECONDARY AND HIGHER SECONDARY EXAMINATIONS, 2024



GOVERNMENT OF INDIA MINISTRY OF EDUCATION DEPARTMENT OF SCHOOL EDUCATION & LITERACY STATISTICS DIVISION NEW DELHI PUBLICATION YEAR: 2025

PREFACE

India has one of the largest proportions of *population* in the younger *age groups* in the world. Approximately, one third of population of the country accounts for persons of less than 18 years of age.

- 2. The publication titled 'Results of Secondary and Higher Secondary Examinations' is the collective effort of Department of School Education and Literacy, Ministry of Education along with all the Central and State Secondary and Higher Secondary Examination Boards of the country, both regular and open. The information is disseminated with a view of having a holistic dataset reflecting the Board Examination Results for both Secondary and Higher Secondary levels covering all the education board of the country.
- 3. In this current year's publication, more than 80 tables have been updated in tabular form for the year 2024 covering Annual and Supplementary Examination Results including Regular and Private Students as well as results of Open Boards for All Social Groups, Schedule Castes and Schedule Tribes. This edition contains information on total number of students appeared in examination, number of students passed and number of students passed with 60% or above marks.
- 4. Importance of having a comprehensive database on Examination results for all boards is much more needed. With this in view, it is expected that the results would be useful for the planners, policy makers, researchers, educationalists, academicians, student and general public.
- 5. Suggestions for improvement of the publication in content and quality will be highly appreciated and duly acknowledged.

New Delhi

June, 2025

	CONTENT	
SI.	Subject	Page
No.		No.
1	Summary Finding of the Report on 'Results of Secondary and	1-5
	Higher Secondary Examinations	
2	Data Highlights	6-34
	Section A	
	Examination Result 2024 for Secondary level	
	Table 1: Annual and Supplementary Examination Results – Regular	35-36
3	& Private Students - All Categories-Overall Management wise-All	
	Table2: Annual and Supplementary Examination Results-	37-38
	Percentage-wise- Regular and Private- All Categories- Overall	
4	Management wise-All	
_	Table 3: Annual and Supplementary Examination Results – Regular	39-40
5	& Private Students - All Categories-Government School	44.40
	Table 4: Annual and Supplementary Examination Results-	41-42
6	Percentage-wise- Regular and Private- All Categories- Government School	
0	Table 5: Annual and Supplementary Examination Results – Regular	43-44
7	& Private Students - All Categories-Government Aided School	43-44
- 1	Table 6: Annual and Supplementary Examination Results-	45-46
	Percentage-wise- Regular and Private- All Categories- Government	70-70
8	Aided School	
	Table 7: Annual and Supplementary Examination Results – Regular	47-48
9	& Private Students - All Categories-Private Un-Aided School	
	Table 8: Annual and Supplementary Examination Results-	49-50
	Percentage-wise- Regular and Private- All Categories- Private Un-	
10	Aided School	
	Table 9: Annual and Supplementary Examination Results – Regular	51-52
11	& Private Students - All Categories-Others	
	Table 10: Annual and Supplementary Examination Results-	53-54
12	Percentage-wise- Regular and Private- All Categories- Others	
40	Table 11: Annual and Supplementary Examination Results -	55-56
13	Regular and Private- SC Students-Overall Management wise-All	57-58
	Table12: Annual and Supplementary Examination Results- Percentage-wise- Regular and Private SC Students- Overall	57-50
14	Management wise-All	
1-7	Table 13: Annual and Supplementary Examination Results –	59-60
15	Regular & Private Students – SC Students-Government School	
	Table 14: Annual and Supplementary Examination Results-	61-62
	Percentage-wise- Regular and Private- SC Students-Government	
16	School	
	Table 15: Annual and Supplementary Examination Results –	63-64
	Regular & Private Students - SC Students - Government Aided	
17	School	
	Table 16: Annual and Supplementary Examination Results-	65-66
	Percentage-wise- Regular and Private- SC Students - Government	
18	Aided School	

CONTENT								
SI. No.	Subject	Page No.						
	Table 17: Annual and Supplementary Examination Results –	67-68						
19	Regular & Private Students - SC Students - Private Un-Aided School	69-70						
20	Table 18: Annual and Supplementary Examination Results- Percentage-wise- Regular and Private- SC Students - Private Un- Aided School							
21	Table 19: Annual and Supplementary Examination Results – Regular & Private Students - SC Students - Others	71-72						
22	Table 20: Annual and Supplementary Examination Results- Percentage-wise- Regular and Private- SC Students - Others	73-74						
23	Table 21: Annual and Supplementary Examination Results - Regular ST Students-Overall Management wise-All	75-76						
24	Table22: Annual and Supplementary Examination Results- Percentage-wise-Regular & Private-ST Students- Overall Management wise-All	77-78						
25	Table 23: Annual and Supplementary Examination Results – Regular & Private Students – ST Students-Government School	79-80						
26	Table 24: Annual and Supplementary Examination Results- Percentage-wise- Regular and Private- ST Students-Government School	81-82						
27	Table 25: Annual and Supplementary Examination Results – Regular & Private Students - ST Students -Government Aided School	83-84						
28	Table 26: Annual and Supplementary Examination Results- Percentage-wise- Regular and Private- ST Students - Government Aided School	85-86						
29	Table 27: Annual and Supplementary Examination Results – Regular & Private Students - ST Students - Private Un-Aided School	87-88						
30	Table 28: Annual and Supplementary Examination Results- Percentage-wise- Regular and Private- ST Students - Private Un- Aided School	89-90						
31	Table 29: Annual and Supplementary Examination Results – Regular & Private Students - ST Students -Others	91-92						
32	Table 30: Annual and Supplementary Examination Results- Percentage-wise- Regular and Private- ST Students - Others	93-94						
33	Table 31: Open School Board -All categories	95						
34	Table 32: Open School Board - Percentage-wise number of students- All Categories	96						
35	Table 33: Open School Board -Scheduled Caste	97						
36	Table 34: Open School Board - Percentage-wise number of students - Schedule Caste	98						
37	Table 35: Open School Board - Scheduled Tribe	99						
38	Table 36: Open School Board - Percentage-wise number of students - Schedule Tribe	100						
39	Table 37: Secondary Examination results during 2014 - 2024 (Central/State Boards)	101						

	CONTENT	
SI. No.	Subject	Page No.
40	Table 38: Secondary Examination results during 2014 - 2024 (Open School Boards)	101
41	Table 39: Secondary Examination results during 2014 - 2024 (All Boards)	101
	Section B	
	Examination Result 2024 for Higher Secondary Level	
42	Table 1: Annual and Supplementary Examination Results – Regular & Private Students - All Categories-Overall Management wise-All	102-103
43	Table2: Annual and Supplementary Examination Results- Percentage-wise- Regular and Private- All Categories- Overall Management wise-All	104-105
44	Table 3: Annual and Supplementary Examination Results – Regular & Private Students - All Categories-Government School	106-107
45	Table 4: Annual and Supplementary Examination Results- Percentage-wise- Regular and Private- All Categories- Government School	108-109
46	Table 5: Annual and Supplementary Examination Results – Regular & Private Students - All Categories-Government Aided School	110-111
47	Table 6: Annual and Supplementary Examination Results- Percentage-wise- Regular and Private- All Categories- Government Aided School	112-113
48	Table 7: Annual and Supplementary Examination Results – Regular & Private Students - All Categories-Private Un-Aided School	114-115
49	Table 8: Annual and Supplementary Examination Results- Percentage-wise- Regular and Private- All Categories- Private Un- Aided School	116-117
50	Table 9: Annual and Supplementary Examination Results – Regular & Private Students - All Categories-Others	118-119
51	Table 10: Annual and Supplementary Examination Results- Percentage-wise- Regular and Private- All Categories- Others	120-121
52	Table 11: Annual and Supplementary Examination Results - Regular and Private- SC Students-Overall Management wise-All	122-123
53	Table12: Annual and Supplementary Examination Results- Percentage-wise- Regular and Private SC Students- Overall Management wise-All	124-125
54	Table 13: Annual and Supplementary Examination Results – Regular & Private Students – SC Students-Government School	126-127
55	Table 14: Annual and Supplementary Examination Results- Percentage-wise- Regular and Private- SC Students-Government School	128-129
56	Table 15: Annual and Supplementary Examination Results – Regular & Private Students - SC Students -Government Aided School	130-131
57	Table 16: Annual and Supplementary Examination Results- Percentage-wise- Regular and Private- SC Students - Government Aided School	132-133

	CONTENT	
SI. No.	Subject	Page No.
58	Table 17: Annual and Supplementary Examination Results – Regular & Private Students - SC Students - Private Un-Aided School	134-135
59	Table 18: Annual and Supplementary Examination Results- Percentage-wise- Regular and Private- SC Students - Private Un- Aided School	136-137
60	Table 19: Annual and Supplementary Examination Results – Regular & Private Students - SC Students - Others	138-139
61	Table 20: Annual and Supplementary Examination Results- Percentage-wise- Regular and Private- SC Students - Others	140-141
62	Table 21: Annual and Supplementary Examination Results - Regular ST Students-Overall Management wise-All	142-143
63	Table22: Annual and Supplementary Examination Results- Percentage-wise-Regular & Private-ST Students- Overall Management wise-All	144-145
64	Table 23: Annual and Supplementary Examination Results – Regular & Private Students – ST Students-Government School	146-147
65	Table 24: Annual and Supplementary Examination Results- Percentage-wise- Regular and Private- ST Students-Government School	148-149
66	Table 25: Annual and Supplementary Examination Results – Regular & Private Students - ST Students -Government Aided School	150-151
67	Table 26: Annual and Supplementary Examination Results- Percentage-wise- Regular and Private- ST Students - Government Aided School	152-153
68	Table 27: Annual and Supplementary Examination Results – Regular & Private Students - ST Students - Private Un-Aided School	154-155
69	Table 28: Annual and Supplementary Examination Results- Percentage-wise- Regular and Private- ST Students - Private Un- Aided School	156-157
70	Table 29: Annual and Supplementary Examination Results – Regular & Private Students - ST Students -Others	158-159
71	Table 30: Annual and Supplementary Examination Results- Percentage-wise- Regular and Private- ST Students - Others	160-161
72	Table 31: Stream-wise Results Annual & Supplementary- Regular and Private Students - All Categories	162-163
73	Table 32: Share of Pass Out Students in Different Streams-Regular and Private Students -All Categories	164-165
74	Table 33: Stream-wise Results Annual & Supplementary - Regular and Private Students - SC Students	166-167
75	Table 34: Share of Pass Out Students in Different Streams- SC Students	168-169
76	Table 35: Stream-wise Results Annual & Supplementary - Regular and Private Students - ST Students	170-171
77	Table 36: Share of Pass Out Students in Different Streams - ST Students	172-173

	CONTENT					
SI. No.	Subject	Page No.				
78	Table 37: Open School Board -All categories	174				
79	Table 38: Open School Board - Percentage-wise number of students- All Categories	175				
80	Table 39: Open School Board -Scheduled Caste	176				
81	Table 40: Open School Board - Percentage-wise number of students - Schedule Caste	177				
82	Table 41: Open School Board - Scheduled Tribe	178				
83	Table 42: Open School Board - Percentage-wise number of students - Schedule Tribe	179				
84	Table 43: Secondary Examination results during 2014 - 2024 (Central/State Boards)	180				
85	Table 44: Secondary Examination results during 2014 - 2024 (Open School Boards)	180				
86	Table 45: Secondary Examination results during 2014 - 2024 (All Boards)	180				

Summary Finding of the Report on 'Results of Secondary and Higher Secondary Examinations'

I. BOARD DETAILS

Table 1: Examination Board Details in the Year 2024								
Category	Regular Examination Board		Open Examination Board			Total Examination Boards		
	Center	State	Total	Centre	State	Total		
Common Examination Board (Higher Secondary & Secondary)	02	35	37	01	10	11	48	
Secondary	-	09	09	-	-	-	09	
Higher Secondary	-	08	80	-	01	01	09	
Total Examination Board	02	52	54	01	11	12	66	

II. STUDENTS DETAILS

		Secondary		Higher Secondary			
	Student Registered	Student Appeared	Students Passed	Student Registered	Students Appeared	Students Passed	
Regula	│ r Board includin	g Private (Annu	al & Supplement	ary)			
_	In Lakh	In Lakh	In Lakh	In Lakh	In Lakh	In Lakh	
Boys	98	96	83	81	78	65	
Girls	92	90	81	73	72	64	
Total	190	186	163	154	150	129	
Open B	oard including F	Private					
Boys	4	3	2	5	5	3	
Girls	3	3	1	4	3	2	
Total	7	6	3	9	8	5	
Regula	r & Open Board i	ncluding Privat	e (Annual & Sup	plementary)			
Boys	102	99	85	86	83	68	
Girls	95	93	82	77	75	66	
Total	197	192	167	163	158	134	

Note: Difference occur due to round off

III. Ratios of Appeared to Registered and Pass to Appeared Details for all Examination Boards

Table 3- Ratio Table for Appeared to Registered & Passed to Appeared Ratios for the Year, 2024 - Over All Management wise (In Lakh)

At the Level	Total Registered Students (Regular +Private)	Total Appeared Students (Regular +Private)	Total Passed Annual (including supplementary)	Ratios of Appeared to Registered	Ratios Passed to Appeared
Secondary Level	190	186	163	0.97	0.88
Higher Secondary	154	149	129	0.97	0.87

Table 4: Ratio Table for Appeared to Registered & Passed to Appeared Ratios at Secondary level Exam Board, Year, 2024 - Over All Management wise

	anagement wis		Registered	Appeared	Passed Annual	Ratios of	Ratios
Sl.	State	Name of the Board	(Regular	(Regular	(including	Appeared to	Passed to
No.			+Private)	+Private)	supplementary)	Registered	Appeared
1		Central Board of Secondary Education, New Delhi	2251812	2238827	2095467	0.99	0.94
2	Central	Council for the Indian School Certificate					
2		Examinations, New Delhi	244407	243617	242799	1.00	1.00
3	Andhra	Andhra Pradesh, Board of Secondary Education					
3	Pradesh		725278	712631	631493	0.98	0.89
4	Assam	Board of Secondary Education, Assam	425966	419077	338966	0.98	0.81
5		Bihar School Examination Board, Patna	1498769	1498769	1284425	1.00	0.86
6	5:1	Bihar Sanskrit Shiksha Board, Patna	13952	13952	11727	1.00	0.84
_	Bihar	Bihar State Madrasa Education Board, Vidyapati					
7		Marg, Patna	61779	59843	58600	0.97	0.98
8		Chhattisgarh Board of Secondary Education	345810	340213	263337	0.98	0.77
9	Chhattisgarh	Chhattisgarh Madarsa Board, Raipur	158	151	92	0.96	0.61
10		Chhattisgarh Sanskriti Vidya Mandalam, Raipur	801	801	718	1.00	0.90
		Goa Board of Secondary & Higher Secondary					
11	Goa	Education	19528	19528	18328	1.00	0.94
		Gujarat Secondary & Higher Secondary Education	13313	13313	10010	2.00	0.5 .
12	Gujarat	Board	712506	704940	593334	0.99	0.84
13	Haryana	Board of School Education Haryana	304932	299735	284676	0.98	0.95
10	Himachal	Himachal Pradesh Board of School Education	304332	233133	204070	0.38	0.93
14	Pradesh	Timachai Fraucsh Duaru di School Education	91441	90963	68218	0.99	0.75
	Jammu and	Jammu and Kashmir Board of School Education	31441	30303	00218	0.99	0.75
15		Jammu and Kashmir Board of School Education	107005	107005	122021	1.00	0.00
1.0	Kashmir		197085	197085	133831	1.00	0.68
16	Jharkhand	Jharkhand Academic Council, Ranchi	454330	403213	367331	0.89	0.91
17	Karnataka	Karnataka School Examination and Assessment	004440	072040	742460	0.00	0.00
4.0		Board	881418	873948	712460	0.99	0.82
18	Kerala	Kerala Board For Public Examination	427153	426892	426728	1.00	1.00
19		Board of Secondary Education Madhya Pradesh,					
	Madhya	Bhopal	992428	973170	576667	0.98	0.59
20	Pradesh	Maharshi Patanjali Sanskrit Sansthan, Bhopal	5814	5543	4016	0.95	0.72
21	riddesii	Maharshi Sandipani Rashtriya veda Sanskrit					
21		Shiksha Board, Ujjain	1050	1030	973	0.98	0.94
22	Maharashtra (Maharashtra State Board of Secondary & Higher					
22	IVIAIIAI ASIILI A	Secondary Education	1641223	1628370	1529399	0.99	0.94
23	Manipur	Board of Secondary Education, Manipur	37715	37547	36724	1.00	0.98
24	Meghalaya	Meghalaya Board of School Education	55162	54110	30201	0.98	0.56
25	Mizoram	Mizoram Board of School Education	18995	18561	13653	0.98	0.74
26	Nagaland	Nagaland Board of School Education	22214	21689	15589	0.98	0.72
27		Rashtriya Sanskrit Sansthan New Delhi	565	501	428	0.89	0.85
28	New Delhi	Delhi Board of School Education (DBSE)	2519	2519	2519	1.00	1.00
29	Odisha	Board of Secondary Education, Odisha	551981	541075	530583	0.98	0.98
30	Punjab	Punjab School Education Board	295030	288727	279717	0.98	0.97
31	,	Board of Secondary Education, Rajasthan	1060752	1039917	980599	0.98	0.94
32	Rajasthan	Banasthali Vidyapith, Rajasthan	526	526	523	1.00	0.99
33	Tamil Nadu	State Board of School Education Tamil Nadu	910148	894264	818743	0.98	0.92
33	Tailiii Nauu	Directorate of Government Examination,	910146	694204	010743	0.36	0.32
34	Telangana	· · · · · · · · · · · · · · · · · · ·	FF0003	FF3F4C	401202	0.00	0.00
2.5	.	Telangana	559602	552546	491293	0.99	0.89
35	Tripura	Tripura Board of Secondary Education	33598	33598	31325	1.00	0.93
36		Madhyamik Shiksha Parishad Uttar Pradesh	2947335	2749364	2462026	0.93	0.90
37		Aligarh Muslim University Board of Secondary &					
	Uttar	Sr. Secondary Education	1526	1526	1447	1.00	0.95
38	Pradesh	U.P. Dayalbag Education Institute	249	249	244	1.00	0.98
39		UP Board of Secondary Sanskrit Education	19232	19232	15170	1.00	0.79
40		U.P. Board of Madrasa Education (mats)	82020	61916	59334	0.75	0.96
41		Uttarakhand Board of School Education	116399	113112	106539	0.97	0.94
42	Littanalde	Uttarakhand Sanskriti Shiksha Parishad	754	714	672	0.95	0.94
43	Uttarakhand	Bhartiya Shiksha Board, Haridwar	96	96	96	1.00	1.00
44		Madarsa Education Board, Dehradun	739	739	569	1.00	0.77
45		West Bengal Board of Secondary Education	923637	912598	765259	0.99	0.84
46	West Bengal	West Bengal Board of Madrasah Education	58436	56252	50315	0.96	0.89
	ı	Total	18996870	18553676	16337153	0.98	0.88
		ıvı	age 3	707770/0	1033/133	0.36	0.00

Table5: Ratio Table for Appeared to Registered & Passed to Appeared Ratios Higher Secondary Examination- 2024 Over ALL Management wise Registered Appeared Passed Annual Ratio s of Ratios Sl. Appeared to State Name of the Board (Regular (Regular (including Passed to No. +Private) +Private) supplementary) Registered Appeared 1 Central Board of Secondary Education, New Delhi 1633730 1621224 1426420 0.99 0.88 Central Council for the Indian School Certificate 99901 98094 2 Examinations, New Delhi 100519 0.99 0.98 Andhra Andhra Pradesh, Board of Intermediate 3 535056 535056 432968 1.00 Pradesh Education 0.81 Assam Higher Secondary Education Council 280118 273899 247451 0.98 0.90 4 Assam 5 1281810 1164266 1063367 0.91 0.91 Bihar School Examination Board, Patna Bihar Bihar State Madrasa Education Board, Vidyapati Marg, Patna 29912 0.98 6 29257 28532 0.98 Chhattisgarh Board of Secondary Education 261431 258981 215969 0.99 0.83 8 Chhattisgarh Madarsa Board, Raipur 134 127 95 0.95 0.75 Chhattisgarh Chhatisgarh Sanskriti Vidya Mandalam, Raipur 681 681 591 1.00 0.87 Goa Board of Secondary & Higher Secondary Goa 10 17929 17929 15972 1.00 0.89 Education Gujarat Secondary & Higher Secondary Education Gujarat 520835 517627 478010 0.99 0.92 11 Board 12 Haryana Board of School Education Haryana 222232 220188 188564 0.99 0.86 Himachal Pradesh Himachal Pradesh Board of School Education 85658 85417 63675 1.00 0.75 13 Jammu and Kashmir Jammu and Kashmir Board of School Education 139069 138848 93379 1.00 0.67 14 15 Jharkhand Jharkhand Academic Council, Ranchi 374010 326931 289666 0.87 0.89 Karnataka School Examination and Assessment Karnataka 16 Board 662091 646917 574971 0.98 0.89 17 Kerala Higher Secondary Board 415881 412417 330570 0.99 0.80 Kerala State Board of Vocational Higher Secondary, 29079 18 28848 21308 0.99 0.74 Board of Secondary Education Madhya Pradesh, 490645 19 748483 735888 0.98 0.67 Bhopal Madhya 20 4199 0.92 Maharshi Patanjali Sanskrit Sansthan, Bhopal 4570 3478 0.83 Pradesh Maharshi Sandipani Rashtriya veda Sanskrit 21 Shiksha Board, Ujjain 553 544 474 0.98 0.87 Maharashtra State Board of Secondary & Higher 22 Maharashtra 1557620 1547366 1392865 0.99 0.90 Secondary Education 23 Manipur Council of Higher Secondary Education, Manipur 31349 31125 30286 0.99 0.97 24 Meghalaya Meghalaya Board of School Education 34345 33562 26995 0.98 0.80 25 Mizoram Mizoram Board of School Education 11994 11824 9245 0.99 0.78 17852 0.99 Nagaland Nagaland Board of School Education 17636 14652 0.83 26 1147 989 1.00 27 Rashtriya Sanskrit Sansthan New Delhi 1147 0.86 New Delhi 28 Delhi Board of School Education (DBSE) 736 1.00 1.00 736 736 29 Odisha Council of Higher Secondary Education, Odisha 386260 381891 315102 0.99 0.83 30 Punjab Punjab School Education Board 289426 285864 266031 0.99 0.93 Board of Secondary Education, Rajasthan 865194 854399 835389 0.99 0.98 31 Rajasthan 32 Banasthali Vidyapith, Rajasthan 934 934 931 1.00 1.00 33 Tamil Nadu State Board of School Education Tamil Nadu 772348 760606 719196 0.98 0.95 34 559155 509074 389247 0.91 0.76 Telangana Telangana State Board of Intermediate Education 1.00 35 25278 25278 23409 0.93 Tripura Tripura Board of Secondary Education 36 Madhyamik Shiksha Parishad Uttar Pradesh 2578007 2452830 2026067 0.95 0.83 Aligarh Muslim University Board of Secondary & 37 3015 3015 2888 1.00 0.96 Uttar Sr. Secondary Education 38 211 211 211 1.00 1.00 U.P. Dayalbag Education Institute Pradesh 39 12614 12614 10026 1.00 0.79 UP Board of Secondary Sanskrit Education 40 U.P. Board of Madrasa Education (mats) 21632 18759 18529 0.87 0.99 41 Uttarakhand Board of School Education 94780 92545 83643 0.98 0.90 Uttarakhand Sanskriti Shiksha Parishad 0.94 0.98 42 Uttarakhand 722 679 668 43 Madarsa Education Board, Dehradun 338 336 248 0.99 0.74

789939

15405128

6451

777458

14945104

6070

692213

12929386

5621

0.98

0.94

0.97

0.89

0.93

0.87

West Bengal council of Higher Secondary

West Bengal Board of Madrasah Education

Total

44

45

West

Bengal

Education

IV. Stream-wise Students passed at Higher Secondary level in Examination, 2024 & 2023

Table 6: Stream-Wise Passed Students at Higher Secondary level in Examination ,2024									
	Boy	ys	Giı	rls	Tot	al			
	(In Numbers)					(In Percent)			
All Stream Total Passed*	64,85,176	100	64,44,200	100	1,29,29,386	100			
ARTs	21,97,893	34	27,23,622	42	49,21,525	38			
Commerce	8,68,854	13	8,07,163	12	16,76,017	13			
Science	32,88,660	51	28,13,599	44	61,02,259	47			
Vocational	1,29,769	2	99,816	2	2,29,585	2			

^{*}Bifurcated data for stream from few boards not received

Table 7: Stream-Wise Passed Students at Higher Secondary level in Examination, 2023									
	Воу	rs .	Gir	ls	Tot	al			
	(In Numbers)	(In Percent)	(In Numbers)	(In Percent)	(In Numbers)	(In Percent)			
All Stream Total Passed	63,34,239	100	64,50,789	100	1,27,85,028	100			
ARTs	22,04,036	35	29,61,253	46	51,65,289	40			
Commerce	9,10,022	14	8,16,950	13	17,26,972	14			
Science	30,61,257	48	25,58,489	39	56,19,746	44			
Vocational	1,58,924	3	1,14,097	2	2,73,021	2			

Data Highlights

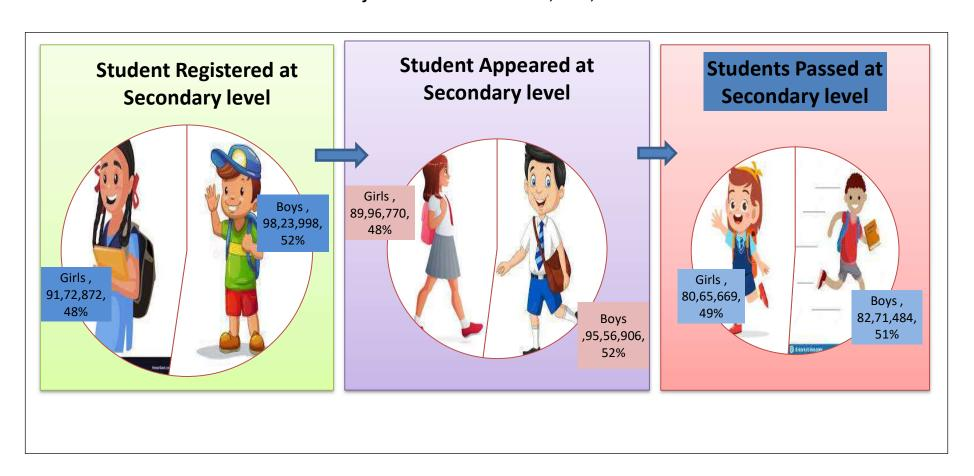
The Department of School Education and Literacy assimilates data received from the examination boards of the country and brings out the publication titled 'Results of Secondary and Higher Secondary Examinations' with a view of having a holistic dataset reflecting the Board Examination Results for both secondary and higher secondary levels covering all the education boards of the country.

- 2. In the current publication, more than 80 tables have been updated in tabular form for the year 2024 covering Annual and Supplementary Examination Results-Regular and Private Students for All Social Groups, Scheduled Castes and Scheduled Tribes. Results of Open Boards including National Institute of Open Schooling (NIOS) of Centre, 10 Secondary Open Boards of States and 11 Higher Secondary Open Boards of States have also been incorporated.
- 3. From the year 2024, data from 8 boards is also included in the publication. These boards are U.P. Board of Madrasa Education (mats), Maharshi Sandipani Rashtriya veda Sanskrit Shiksha Board, Ujjain, Madarsa Education Board, Dehradun, Bhartiya Shiksha Board, Haridwar, Delhi Board of School Education (DBSE), Haryana State Open Board, Board of Open Schooling and Skill Education, Sikkim and Himachal Pradesh state open school.
- 4. The summary data includes information in tabular and graphical format on varieties of details viz. number of students appeared in examination, number of students passed and number of Students passed with 60% or above marks etc.
- 5. Some of the data highlights are presented below:

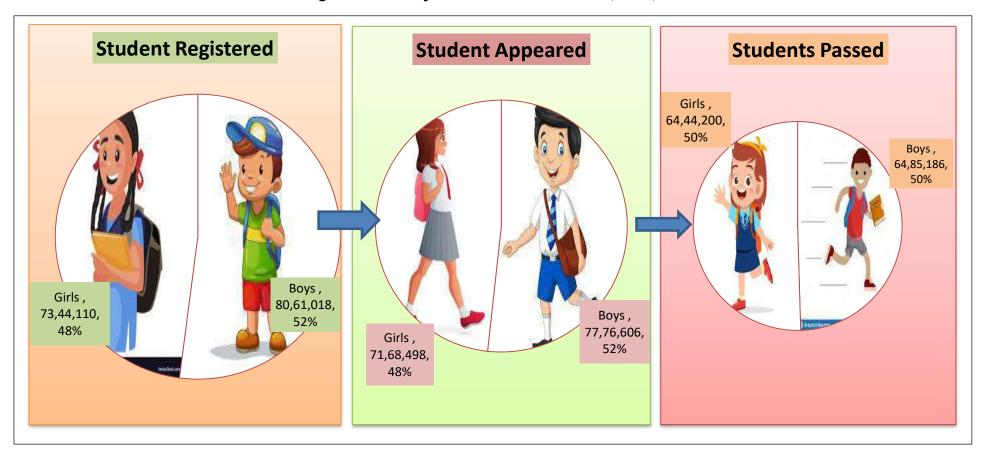
Table 1: Examination Board Details in the Year 2024									
Category	Regular Board	Exa	xaminatio	on Board	Total Examination Boards				
	Centre	State	Total	Centre	State	Total			
Secondary	02	44	46	01	10	11	57		
Higher Secondary	02	43	45	01	11	12	57		


Table 2: Total Number of Students Registered, appeared and Passed in Examination Board, Year, 2024 Secondary **Higher Secondary** Students Student Student Students Student Students Registered **Appeared** Passed Registered **Appeared Passed** Regular Board including Private (Annual & Supplementary) In Lakh Percent Lakh Percent Lakh Percent Lakh Percent Lakh Percent Lakh Percent Boys 98 52% 96 52% 83 51% 81 52% 78 52% 65 50% Girls 92 48% 90 48% 81 49% 73 48% 72 48% 64 50% Total 190 100% 186 100% 163 100% 154 100% 150 100% 129 100% **Open Board including Private Boys** 4 57% 3 56% 2 57% 5 61% 5 61% 3 61% Girls 3 43% 3 44% 1 43% 4 49% 3 39% 2 39% Total 7 100% 7 100% 3 100% 100% 8 100% 5 100% Regular & Open Board including Private (Annual & Supplementary) **Boys** 102 52% 99 52% 51% 53% 83 52% 68 51% 85 86 Girls 95 48% 93 48% 82 49% 77 47% 75 48% 66 49% Total 197 100% 192 100% 167 100% 163 100% 158 100% 134 100%

- 2.1 The Gender –Wise Details for Registered, Appeared and Passed Students at various exam boards for Secondary (10th) and Higher Secondary level (12th), for the year 2024 are represented in below graphs and charts
- 2.2 Gender Wise Distribution at Secondary level Examination Board, Year, 2024

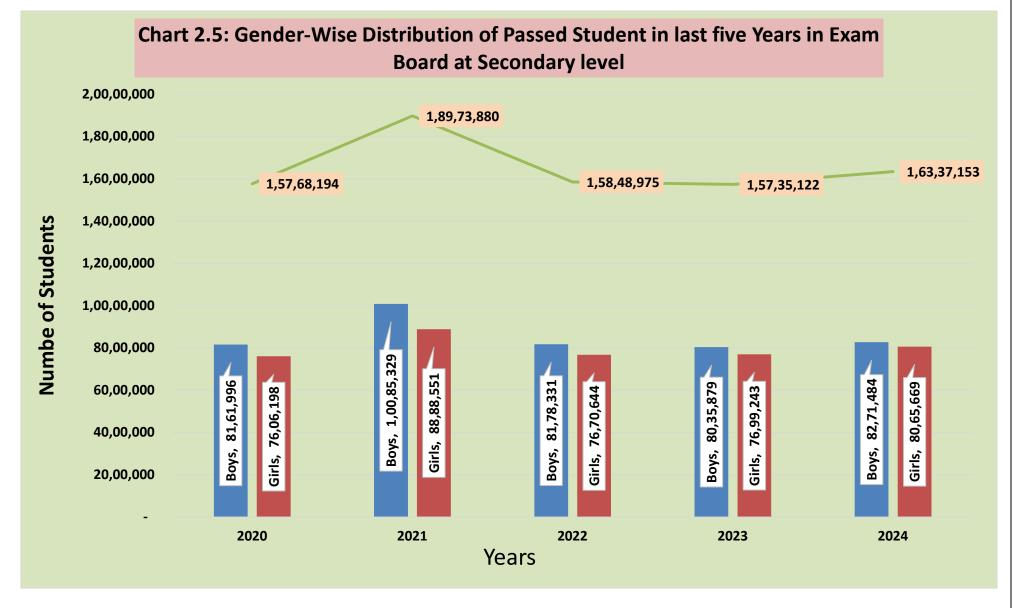


2.3 Gender Wise Distribution at Higher Secondary level Examination Board, Year, 2023

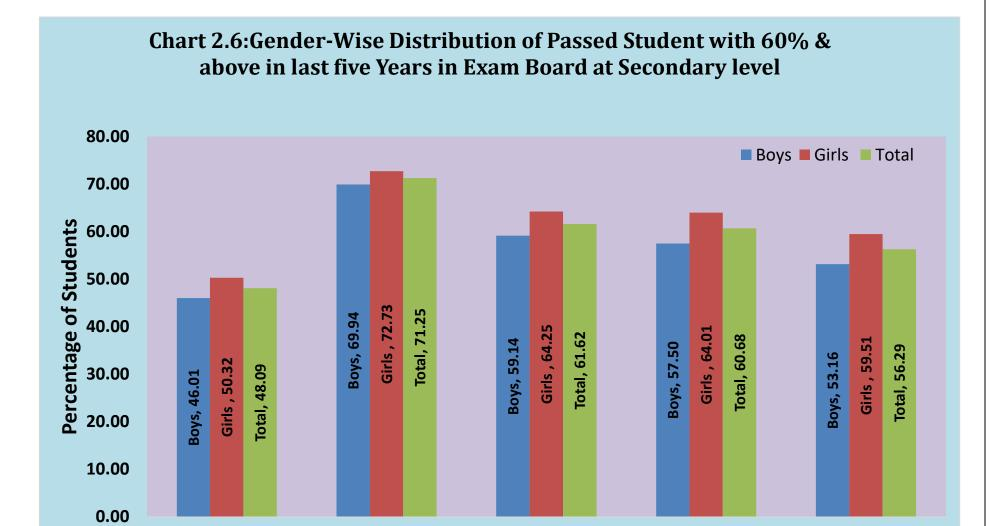




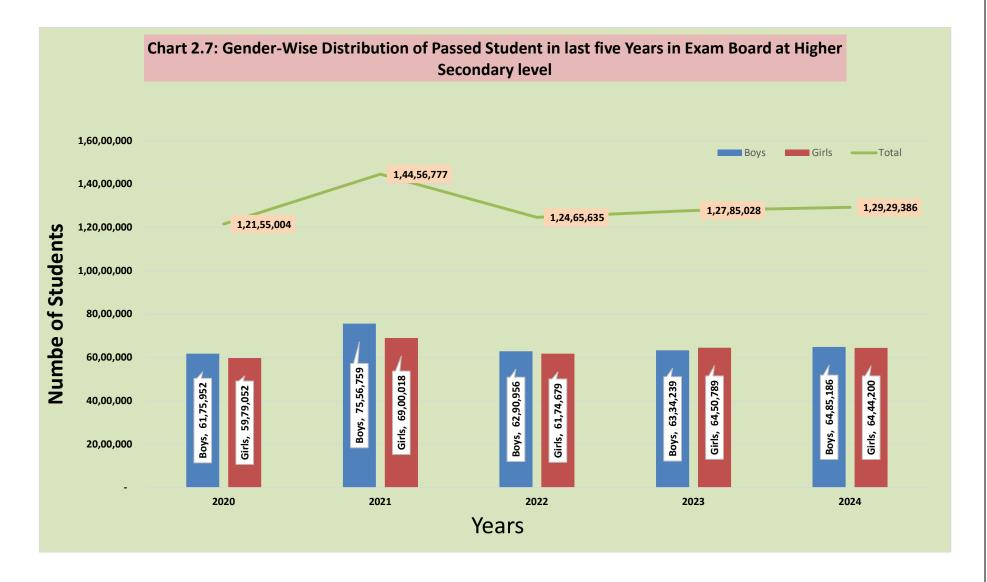
Page **10**



Page **11**



Year



Page **13**

Chart 2.8: Gender-Wise Distribution of Passed Student with 60% & above in last five Years in Exam Board at Higher Secondary level 80.00 ■ Boys ■ Girls ■ Total 70.00 Percentage of Students 60.00 50.00 Girls, 69.04 Total, 69.54 Girls, 66.06 Boys, 66.26 40.00 Total, 61.86 Total, 61.71 Girls, 60.13 Boys, 57.44 Boys, 57.37 Girls, 56.09 Total, 56.10 Total, 52.09 Boys, 51.99 Boys, 48.22 30.00 20.00 10.00 0.00 2020 2021 2022 2023 2024 Year

	e 3.1: Top 5 Examination Boa earing in All categories in Ex		number of Regular and Priva ear, 2024	te students						
	Secondar	у	Higher Secondary							
Sr. No.	Name of Board	Number of Students appeared	Name of Board	Number of Students appeared						
1	Madhyamik Shiksha	27,49,364	Madhyamik Shiksha	24,52,830						
	Parishad Uttar Pradesh	(14.82%)	Parishad Uttar Pradesh	(16.41%)						
2	Central Board of Secondary	22,38,827	Central Board of Secondary	16,21,224						
	Education, New Delhi	(12.07%)	Education, New Delhi	(10.85%)						
3	Maharashtra State Board of Secondary & Higher Secondary Education	16,28,370 (8.78%)	Maharashtra State Board of Secondary & Higher Secondary Education	15,47,366 (10.35%)						
4	Bihar School Examination	14,98,769	Bihar School Examination	11,64,266						
	Board, Patna	(8.08%)	Board, Patna	(7.79%)						
5	Board of Secondary	10,39,917	Board of Secondary	8,54,399						
	Education, Rajasthan	(5.61%)	Education, Rajasthan	(5.72%)						

	e 3.2: Top 5 Examination Bo ed in Examination Board, Ye			Private Students				
	Secondary	у	Higher Seconda	iry				
Sr. No.	Name of Board	Number of Students Passed	Name of Board	Number of Students Passed				
1	Madhyamik Shiksha Parishad Uttar Pradesh	2462026 (15.07%)	Madhyamik Shiksha Parishad Uttar Pradesh	20,26,067 (15.67%)				
2	Central Board of Secondary Education, New Delhi	2095467 (12.83%)	Central Board of Secondary Education, New Delhi	14,26,420 (11.03%)				
3	Maharashtra State Board of Secondary & Higher Secondary Education	1529399 (9.36%)	Maharashtra State Board of Secondary & Higher Secondary Education	13,92,865 (10.77%)				
4	Bihar School Examination Board, Patna	1284425 (7.86%)	Bihar School Examination Board, Patna	10,63,367 (8.42%)				
5	Board of Secondary Education, Rajasthan	980599 (6.00%)	Board of Secondary Education Rajasthan, Rajasthan	8,35,389 (6.46%)				

Table 3.3: Top 5 Examination Boards with best pass percentage of students passed with 60% and above marks in Examination Board year, 2024

	Secondary		Higher Seconda	ary
Sr. No.	Name of Board	Percentage of students passed with 60% and above marks	Name of Board	Percentage of students passed with 60% and above marks
1	Delhi Board of School Education (DBSE)	99.60	Delhi Board of School Education (DBSE)	99.73
2	Bhartiya Shiksha Board, Haridwar	95.83	Rashtriya Sanskrit Sansthan New Delhi	98.69
3	UP Board of Secondary Sanskrit Education	95.80	Board of School Education Haryana	91.01
4	Council for the Indian School Certificate Examinations, New Delhi	89.30	Punjab School Education Board	90.09
5	Himachal Pradesh Board of School Education	87.49	Kerala Higher Secondary Board	88.07

Table 3.4: Top 5 Boards with best pass percentage of Girls passed with 60% and above	
marks in Examination Board year, 2024	

IIIaik5 III	Examination Board year,	2024		
	Second ary		Higher Secondar	Ύ
Sr. No.	Name of Board	Percentage of Girls passed with 60% andabove marks	Name of Board	Percentage of Girls passed with 60% and above marks
1	Bhartiya Shiksha Board, Haridwar	100	Delhi Board of School Education (DBSE)	100.00
2	Maharshi Sandipani Rashtriya veda Sanskrit Shiksha Board, Ujjain	100	Rashtriya Sanskrit Sansthan New Delhi	99.70
3	Delhi Board of School Education (DBSE)	99.82	Punjab School Education Board	95.29
4	UP Board of Secondary Sanskrit Education	97.49	Kerala Higher Secondary Board	95.20
5	Council for the Indian School Certificate Examinations,New Delhi	91.88	Delhi Board of School Education (DBSE)	95.03

Table 3.5: Top two open Board schools with maximum number of Students Appeared in Examination Year, 2024

	Second	lary	Higher Secondary						
Sr. No.	Name of Board	Percentage of students passed	Name of Board	Percentage of students passed					
1	National Institute of Open Schooling	1,90,996 (30.55%)	National Institute of Open Schooling	3,02,561 (37.48%)					
2	MP State Open School Education board, Bhopal	1,79,049 (28.64%)	MP State Open School Education board, Bhopal	1,42,332 (17.63%)					

Table 3.6: Top two open Board schools with maximum number of pass percentage in Examination Year, 2024

	Second	dary	Higher Secondary						
Sr. No.	Name of Board	Percentage of students passed	Name of Board	Percentage of students passed					
1	Board of Open Schooling and Skill Education, Sikkim	95.33	Board of Open Schooling and Skill Education, Sikkim	94.19					
2	West Bengal Council of Rabindra Open Schooling	87.87	West Bengal Council of Rabindra Open Schooling	80.53					

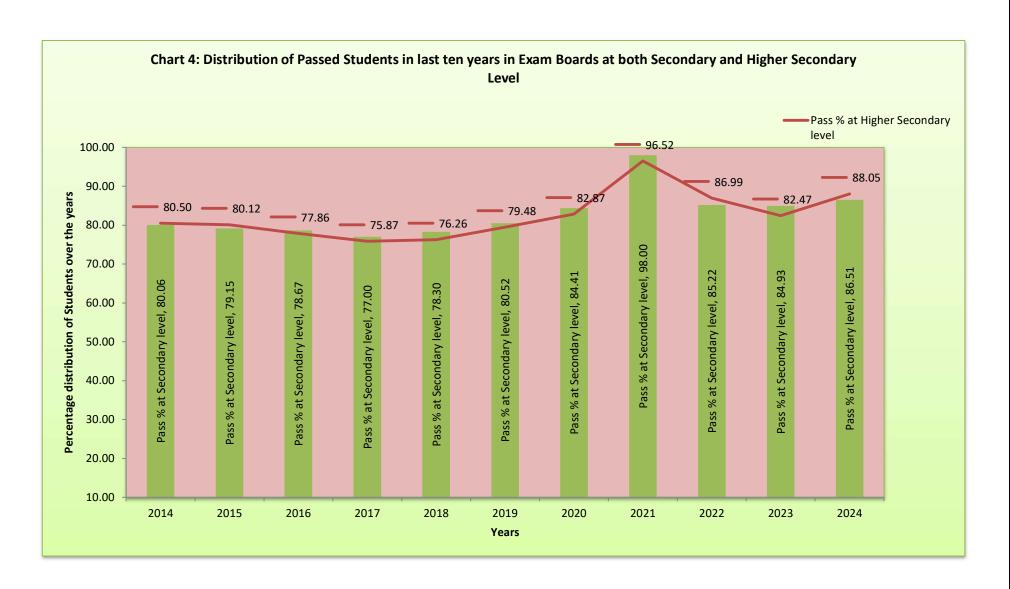
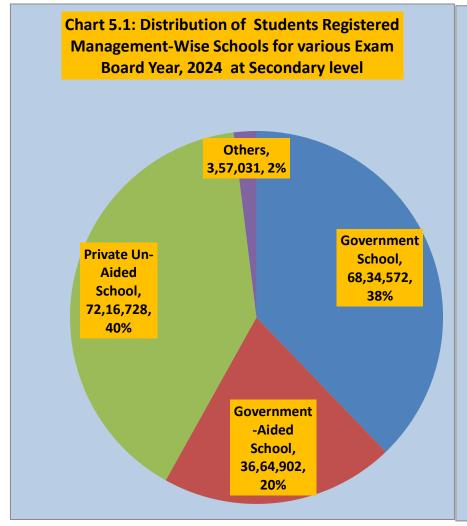
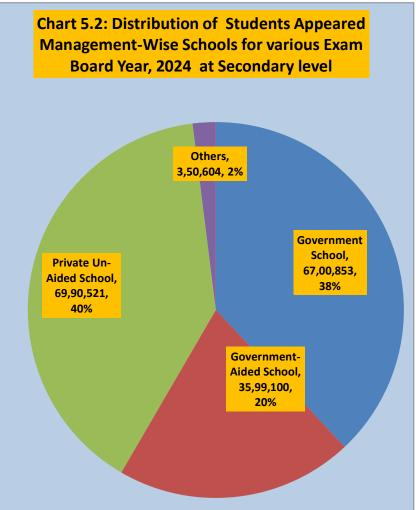


Table 5: Management-wise School under Exam Board, Year, 2024 Registered, Appeared and Passed Students at Secondary Level

		Danistanad			A a a -d				Passed			
Management- wise School under Exam	(R	Registered egular +Priv		(Re	Appeared egular +Priv			nual (includ upplementa	Pass Percentage			
Boards	Boys	Girls	Total	Boys	Girls	Total	Boys	Girls	Total	Boys	Girls	Total
Government School	32,75,836	35,58,736	68,34,572	32,02,211	34,98,642	67,00,853	26,20,001	29,84,744	56,04,745	81.82	85.31	83.64
Government- Aided School	19,07,892	17,57,010	36,64,902	18,68,141	17,30,959	35,99,100	16,17,188	15,99,141	32,16,329	86.57	92.38	89.36
Private Un- Aided School	40,63,279	31,53,449	72,16,728	39,15,571	30,74,950	69,90,521	35,29,305	29,08,754	64,38,059	90.14	94.60	92.10
Others	1,70,787	1,86,244	3,57,031	1,67,084	1,83,520	3,50,604	1,48,792	1,63,969	3,12,761	89.05	89.35	89.21
Total Student Exam Board	94,17,794	86,55,439	1,80,73,233	91,53,007	84,88,071	1,76,41,078	79,15,286	76,56,608	1,55,71,894	86.48	90.20	88.27





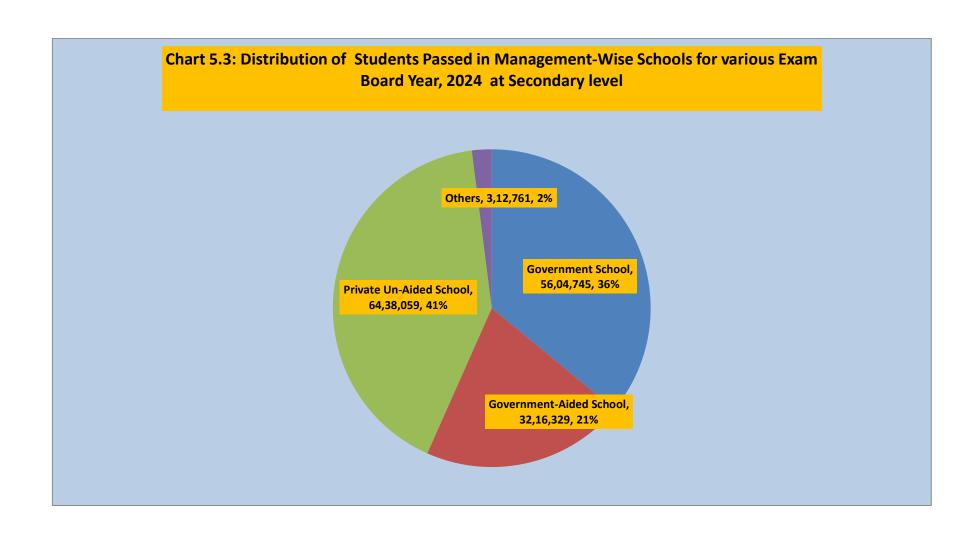
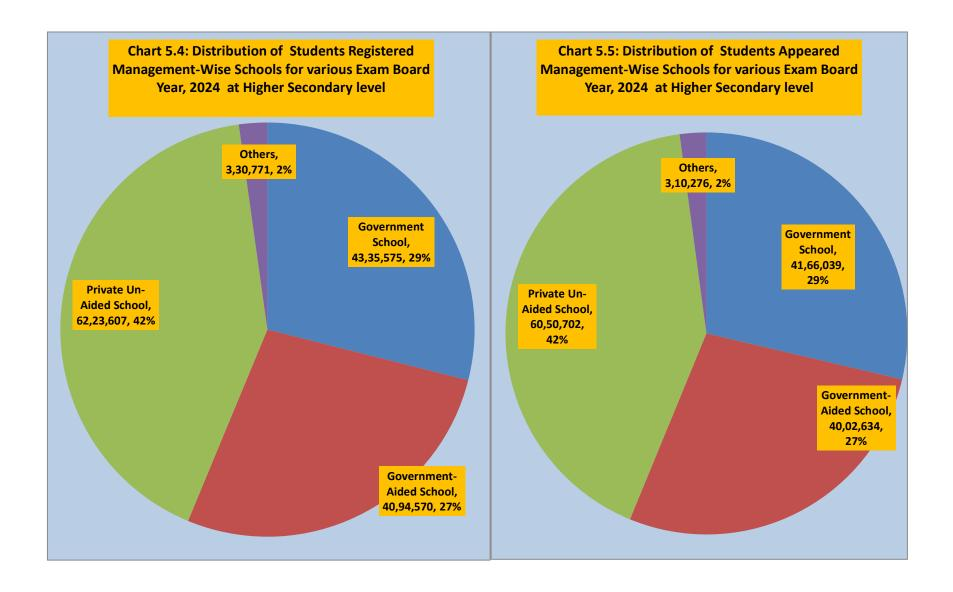


Table 5.2: Management-wise School under Exam Board, Year, 2024 Registered, Appeared and Passed
Students at Higher Secondary Level

Management-		Registere	d		Appeared		Passed								
wise School under Exam	(Ro	egular +Pri		(Ro	egular +Priv			nual (inclu upplementa	_	Pass Percentage					
Boards	Boys	Girls	Total	Boys	Boys Girls		Boys	Girls	Total	Boys	Girls	Total			
Government School	20,41,728	22,93,847	43,35,575	19,46,560	22,19,479	41,66,039	15,94,975	19,49,290	35,44,265	81.94	87.83	85.08			
Government- Aided School	21,53,061	19,41,509	40,94,570	20,97,893	19,04,741	40,02,634	17,81,816	17,38,890	35,20,706	84.93	91.29	87.96			
Private Un- Aided School	34,72,644	27,50,963	62,23,607	33,54,391	26,96,311	60,50,702	28,14,117	24,52,355	52,66,472	83.89	90.95	87.04			
Others	1,92,958	1,37,813	3,30,771	1,80,018	1,30,258	3,10,276	1,41,056	1,14,790	2,55,846	78.36	88.13	82.46			
Total Student Exam Board	78,60,391	71,24,132	1,49,84,523	75,78,862	69,50,789	1,45,29,651	63,31,964	62,55,325	1,25,87,289	83.55	89.99	86.63			



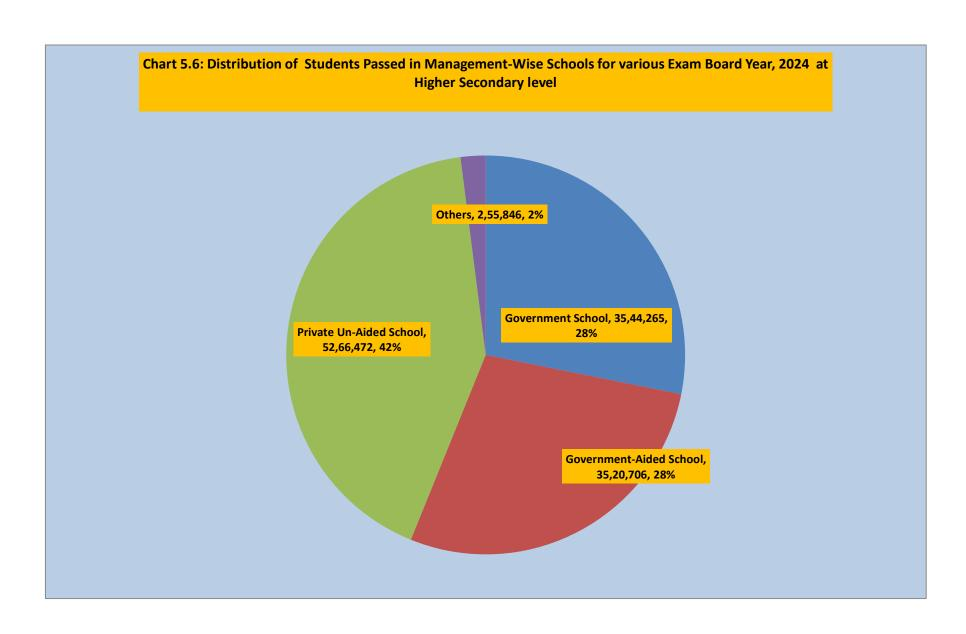


Chart 6.1: Exam Board wise % of Appeared to Registered Students & % of Passed to Appeared in Year, 2024 at Higher Secondary Level

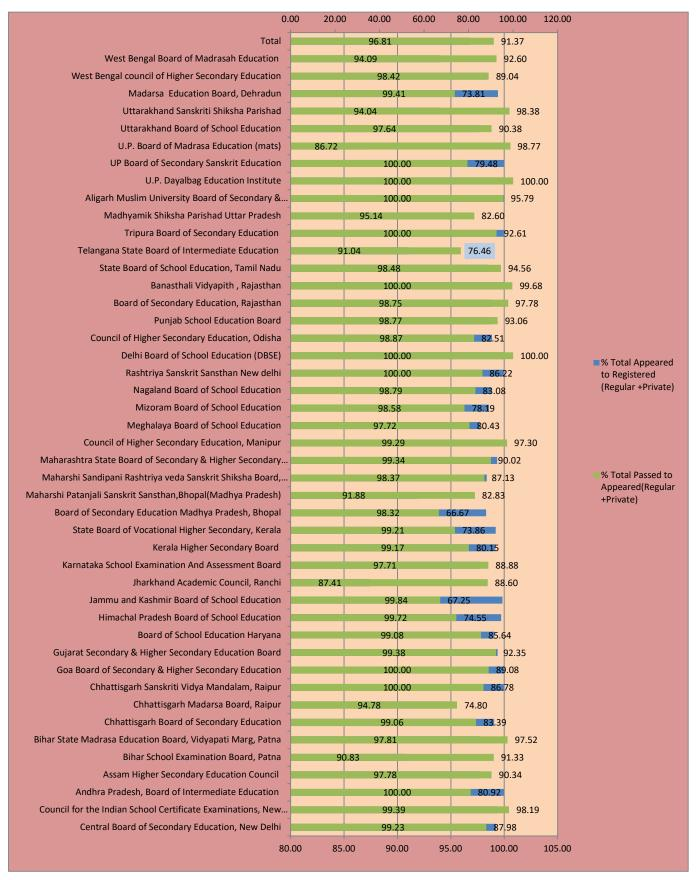


Chart 6.2: Exam Board wise % of Appeared to Registered Students & % of Passed to Appeared in Year, 2024 at Secondary Level

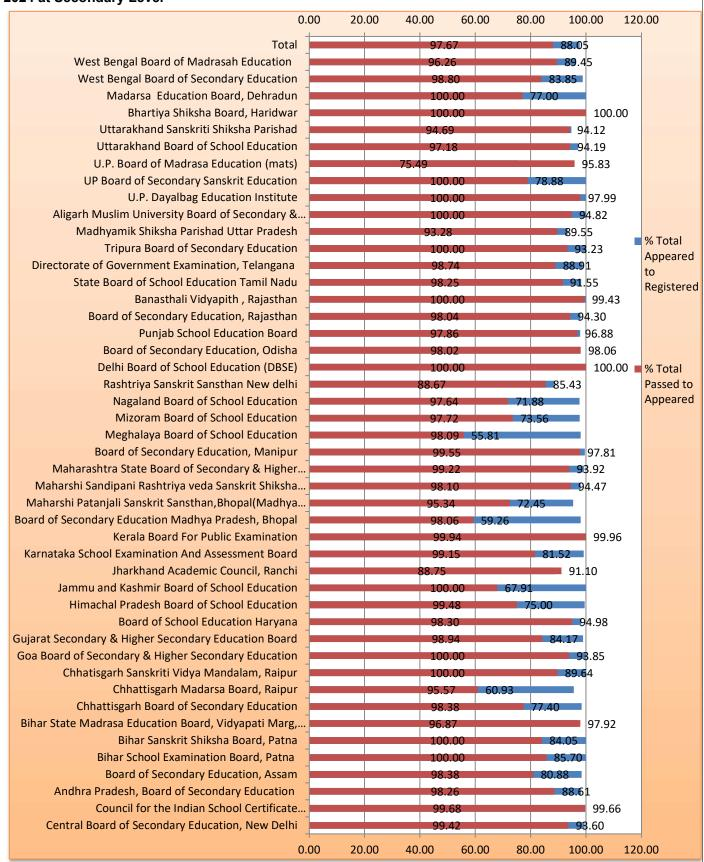


Table 6.1: Ratio Table for Appeared to Registered & Passed to Appeared Ratios Secondary Examination- 2024 Over All Management wise - All Categories

SI						Numb	oer of Stude	ents				Ratios					
N o.	State	Name of the Board	Registered (Regular +Private)		(Reg	Appeared gular +Priv	ate)	Passed Annual (Including supplementary)			Appear Registe +Priva	ered (Reg	gular	Passed to Appeared (Regular +Private)			
0.			Boys	Girls	Total	Boys	Girls	Total	Boys	Girls	Total	Boys	Girls	Total	Boys	Girls	Total
1		Central Board of Secondary Education, New Delhi	1272306	979506	2251812	1263934	974893	2238827	1171804	923663	2095467	0.993	0.995	0.994	0.927	0.947	0.936
2	Central	Council for the Indian School Certificate Examinations, New Delhi	131034	113373	244407	130507	113110	243617	129914	112885	242799	0.996	0.998	0.997	0.995	0.998	0.997
3	Andhra Pradesh	Andhra Pradesh, Board of Secondary Education	379461	345817	725278	372790	339841	712631	323788	307705	631493	0.982	0.983	0.983	0.869	0.905	0.886
4	Assam	Board of Secondary Education, Assam	190957	235009	425966	187904	231173	419077	154978	183988	338966	0.984	0.984	0.984	0.825	0.796	0.809
5		Bihar School Examination Board, Patna	731032	767737	1498769	731032	767737	1498769	636779	647646	1284425	1.000	1.000	1.000	0.871	0.844	0.857
6	Bihar	Bihar Sanskrit Shiksha Board, Patna	7295	6657	13952	7295	6657	13952	5965	5762	11727	1.000	1.000	1.000	0.818	0.866	0.841
7		Bihar State Madrasa Education Board, Vidyapati Marg, Patna	19384	42395	61779	18303	41540	59843	17619	40981	58600	0.944	0.980	0.969	0.963	0.987	0.979
8		Chhattisgarh Board of Secondary Education	158415	187395	345810	154783	185430	340213	112670	150667	263337	0.977	0.990	0.984	0.728	0.813	0.774
9	Chhattisgarh	Chhattisgarh Madarsa Board, Raipur	78	80	158	77	74	151	46	46	92	0.987	0.925	0.956	0.597	0.622	0.609
10		Chhattisgarh Sanskriti Vidya Mandalam, Raipur	509	292	801	509	292	801	455	263	718	1.000	1.000	1.000	0.894	0.901	0.896

SI						Num	ber of Stud	ents					Ratios					
N 0.	State	Name of the Board	Registered (Regular +Private)		(Re	Appeared (Regular +Private)			Passed Annual (Including supplementary)			Appeared to Registered (Regular +Private)			Passed to Appeared (Regular +Private)			
0.			Boys	Girls	Total	Boys	Girls	Total	Boys	Girls	Total	Boys	Girls	Total	Boys	Girls	Total	
11	Goa	Goa Board of Secondary & Higher Secondary Education	9724	9804	19528	9724	9804	19528	9011	9317	18328	1.000	1.000	1.000	0.927	0.950	0.939	
12	Gujarat	Gujarat Secondary & Higher Secondary Education Board	389498	323008	712506	385869	319071	704940	311567	281767	593334	0.991	0.988	0.989	0.807	0.883	0.842	
13	Haryana	Board of School Education Haryana	159990	144942	304932	157012	142723	299735	147586	137090	284676	0.981	0.985	0.983	0.940	0.961	0.950	
14	Himachal Pradesh	Himachal Pradesh Board of School Education	46745	44696	91441	46473	44490	90963	33898	34320	68218	0.994	0.995	0.995	0.729	0.771	0.750	
15	Jammu and Kashmir	Jammu and Kashmir Board of School Education	102755	94330	197085	102755	94330	197085	65712	68119	133831	1.000	1.000	1.000	0.640	0.722	0.679	
16	Jharkhand	Jharkhand Academic Council, Ranchi	217941	236389	454330	190790	212423	403213	172402	194929	367331	0.875	0.899	0.887	0.904	0.918	0.911	
17	Karnataka	Karnataka School Examination and Assessment Board	449744	431674	881418	445572	428376	873948	336553	375907	712460	0.991	0.992	0.992	0.755	0.878	0.815	
18	Kerala	Kerala Board for Public Examination	217536	209617	427153	217375	209517	426892	217273	209455	426728	0.999	1.000	0.999	1.000	1.000	1.000	
19		Board of Secondary Education Madhya Pradesh, Bhopal	515939	476489	992428	503265	469905	973170	275504	301163	576667	0.975	0.986	0.981	0.547	0.641	0.593	
20	Madhya Pradesh	Maharshi Patanjali Sanskrit Sansthan, Bhopal	4172	1642	5814	3978	1565	5543	2872	1144	4016	0.953	0.953	0.953	0.722	0.731	0.725	
21		Maharshi Sandipani Rashtriya veda Sanskrit Shiksha Board, Ujjain	1043	7	1050	1023	7	1030	966	7	973	0.981	1.000	0.981	0.944	1.000	0.945	

SI						Num	ber of Stude	ents						Ra	tios			
N 0.	State	Name of the Board	Registered (Regular +Private)			(Re	Appeared (Regular +Private)			Passed Annual (Including supplementary)			Appeared to Registered (Regular +Private)			Passed to Appeared (Regular +Private)		
0.			Boys	Girls	Total	Boys	Girls	Total	Boys	Girls	Total	Boys	Girls	Total	Boys	Girls	Total	
22	Maharashtra	Maharashtra State Board of Secondary & Higher Secondary Education	882332	758891	1641223	874836	753534	162837 0	805475	723924	152939 9	0.992	0.993	0.992	0.921	0.961	0.939	
23	Manipur	Board of Secondary Education, Manipur	19087	18628	37715	18995	18552	37547	18576	18148	36724	0.995	0.996	0.996	0.978	0.978	0.978	
24	Meghalaya	Meghalaya Board of School Education	23233	31929	55162	22760	31350	54110	12648	17553	30201	0.980	0.982	0.981	0.556	0.560	0.558	
25	Mizoram	Mizoram Board of School Education	8873	10122	18995	8654	9907	18561	6451	7202	13653	0.975	0.979	0.977	0.745	0.727	0.736	
26	Nagaland	Nagaland Board of School Education	10392	11822	22214	10109	11580	21689	7134	8455	15589	0.973	0.980	0.976	0.706	0.730	0.719	
27	N D II.	Rashtriya Sanskrit Sansthan New Delhi	405	160	565	367	134	501	315	113	428	0.906	0.838	0.887	0.858	0.843	0.854	
28	New Delhi	Delhi Board of School Education (DBSE)	1377	1142	2519	1377	1142	2519	1377	1142	2519	1.000	1.000	1.000	1.000	1.000	1.000	
29	Odisha	Board of Secondary Education, Odisha	275198	276783	551981	269045	272030	541075	262683	267900	530583	0.978	0.983	0.980	0.976	0.985	0.981	
30	Punjab	Punjab School Education Board	157531	137499	295030	153877	134850	288727	147667	132050	279717	0.977	0.981	0.979	0.960	0.979	0.969	
31	Dairethan	Board of Secondary Education, Rajasthan	562688	498064	1060752	550087	489830	1039917	516422	464177	980599	0.978	0.983	0.980	0.939	0.948	0.943	
32	Rajasthan	Banasthali Vidyapith, Rajasthan	22	504	526	22	504	526	22	501	523	1.000	1.000	1.000	1.000	0.994	0.994	
33	Tamil Nadu	State Board of School Education, Tamil Nadu	457586	452562	910148	447203	447061	894264	396152	422591	818743	0.977	0.988	0.983	0.886	0.945	0.916	
34	Telangana	Directorate of Government Examination, Telangana	289540	270062	559602	285716	266830	552546	247018	244275	491293	0.987	0.988	0.987	0.865	0.915	0.889	

SI						Num	ber of Stud	ents						Ra	tios		
N 0.	State	Name of the Board		Registered gular +Priv		(Re	Appeared gular +Priv	rate)		ssed Annu ng supplen		Appear Registe +Priva	ered (Re	gular		to Appe ar +Priv	
0.			Boys	Girls	Total	Boys	Girls	Total	Boys	Girls	Total	Boys	Girls	Total	Boys	Girls	Total
35	Tripura	Tripura Board of Secondary Education	15666	17932	33598	15666	17932	33598	14485	16840	31325	1.000	1.000	1.000	0.925	0.939	0.932
36		Madhyamik Shiksha Parishad Uttar Pradesh	1571054	1376281	2947335	1439243	1310121	2749364	1238422	1223604	2462026	0.916	0.952	0.933	0.860	0.934	0.895
37	Uttar	Aligarh Muslim University Board of Secondary & Sr. Secondary Education	854	672	1526	854	672	1526	803	644	1447	1.000	1.000	1.000	0.940	0.958	0.948
38	Pradesh	U.P. Dayalbag Education Institute	114	135	249	114	135	249	113	131	244	1.000	1.000	1.000	0.991	0.970	0.980
39		UP Board of Secondary Sanskrit Education	14029	5203	19232	14029	5203	19232	11063	4107	15170	1.000	1.000	1.000	0.789	0.789	0.789
40	S: U E:	U.P. Board of Madrasa Education (mats)	42250	39770	82020	31845	30071	61916	30313	29021	59334	0.754	0.756	0.755	0.952	0.965	0.958
41		Uttarakhand Board of School Education	57507	58892	116399	55457	57655	113112	50931	55608	106539	0.964	0.979	0.972	0.918	0.964	0.942
42	Uttarakhand	Uttarakhand Sanskriti Shiksha Parishad	714	40	754	680	34	714	639	33	672	0.952	0.850	0.947	0.940	0.971	0.941
43	Ottaraknana .	Bhartiya Shiksha Board, Haridwar	40	56	96	40	56	96	40	56	96	1.000	1.000	1.000	1.000	1.000	1.000
44		Madarsa Education Board, Dehradun	304	435	739	304	435	739	197	372	569	1.000	1.000	1.000	0.648	0.855	0.770
45	West	West Bengal Board of Secondary Education	406204	517433	923637	403899	508699	912598	356198	409061	765259	0.994	0.983	0.988	0.882	0.804	0.839
46	Bengal	West Bengal Board of Madrasah Education	21440	36996	58436	20757	35495	56252	18978	31337	50315	0.968	0.959	0.963	0.914	0.883	0.894
		Total		9172872	18996870	9556906	8996770	18553676	8271484	8065669	16337153	0.973	0.981	0.977	0.865	0.897	0.881

Table 6.2: Ratio Table for Appeared to Registered & Passed to Appeared Ratios at Higher Secondary level Exam Board, Year, 2024 - Over ALL Management wise - ALL Categories

						Nu	mber of St	udents						Ra	tios		
SI . N o.	State	Name of the Board	(Re	Registere gular +Pri		(Re	Appeared gular +Pri			d Annual (ir upplementa		Regis	ppeared tered (R +Private	egular		ed to App ular +Pr	
			Boys	Girls	Total	Boys	Girls	Total	Boys	Girls	Total	Boys	Girls	Total	Boys	Girls	Total
1		Central Board of Secondary Education, New Delhi	904065	729665	1633730	895398	725826	1621224	762171	664249	1426420	0.990	0.995	0.992	0.851	0.915	0.880
2	Central	Council for the Indian School Certificate Examinations, New Delhi	53209	47310	100519	52766	47135	99901	51466	46628	98094	0.992	0.996	0.994	0.975	0.989	0.982
3	Andhra Pradesh	Andhra Pradesh, Board of Intermediate Education	263941	271115	535056	263941	271115	535056	207479	225489	432968	1.000	1.000	1.000	0.786	0.832	0.809
4	Assam	Assam Higher Secondary Education Council	137412	142706	280118	133831	140068	273899	119014	128437	247451	0.974	0.982	0.978	0.889	0.917	0.903
5	D.1	Bihar School Examination Board, Patna	664222	617588	1281810	596556	567710	1164266	536820	526547	1063367	0.898	0.919	0.908	0.900	0.927	0.913
6	Bihar	Bihar State Madrasa Education Board, Vidyapati Marg, Patna	10427	19485	29912	10114	19143	29257	9747	18785	28532	0.970	0.982	0.978	0.964	0.981	0.975
7		Chhattisgarh Board of Secondary Education	114804	146627	261431	113349	145632	258981	90382	125587	215969	0.987	0.993	0.991	0.797	0.862	0.834
8	Chhattisgarh	Chhattisgarh Madarsa Board, Raipur	64	70	134	61	66	127	47	48	95	0.953	0.943	0.948	0.770	0.727	0.748
9		Chhattisgarh Sanskriti Vidya Mandalam, Raipur	395	286	681	395	286	681	329	262	591	1.000	1.000	1.000	0.833	0.916	0.868

						Nu	mber of St	udents						Ra	tios		
SI . N o.	State	Name of the Board	(Re	Registere egular +Pri		(Re	Appeared gular +Pri			l Annual (ii upplementa		Regis	ppeared tered (R +Private	egular		ed to App ular +Pr	
			Boys	Girls	Total	Boys	Girls	Total	Boys	Girls	Total	Boys	Girls	Total	Boys	Girls	Total
10	Goa	Goa Board of Secondary & Higher Secondary Education	8501	9428	17929	8501	9428	17929	7322	8650	15972	1.000	1.000	1.000	0.861	0.917	0.891
11	Gujarat	Gujarat Secondary & Higher Secondary Education Board	262925	257910	520835	261370	256257	517627	236136	241874	478010	0.994	0.994	0.994	0.903	0.944	0.923
12	Haryana	Board of School Education Haryana	112995	109237	222232	111738	108450	220188	92754	95810	188564	0.989	0.993	0.991	0.830	0.883	0.856
13	Himachal Pradesh	Himachal Pradesh Board of School Education	43992	41666	85658	43851	41566	85417	30846	32829	63675	0.997	0.998	0.997	0.703	0.790	0.745
14	Jammu and Kashmir	Jammu and Kashmir Board of School Education	72962	66107	139069	72793	66055	138848	46566	46813	93379	0.998	0.999	0.998	0.640	0.709	0.673
15	Jharkhand	Jharkhand Academic Council, Ranchi	180728	193282	374010	155573	171358	326931	134058	155608	289666	0.861	0.887	0.874	0.862	0.908	0.886
16	Karnataka	Karnataka School Examination and Assessment Board	307215	354876	662091	299514	347403	646917	257479	317492	574971	0.975	0.979	0.977	0.860	0.914	0.889
17		Kerala Higher Secondary Board	206567	209314	415881	204018	208399	412417	146386	184184	330570	0.988	0.996	0.992	0.718	0.884	0.802
18	Kerala	State Board of Vocational Higher Secondary, Kerala	18144	10935	29079	17976	10872	28848	12088	9220	21308	0.991	0.994	0.992	0.672	0.848	0.739
19	Madhya	Board of Secondary Education Madhya Pradesh, Bhopal	387065	361418	748483	378971	356917	735888	235967	254678	490645	0.979	0.988	0.983	0.623	0.714	0.667
20	Pradesh	Maharshi Patanjali Sanskrit Sansthan, Bhopal	3101	1469	4570	2850	1349	4199	2349	1129	3478	0.919	0.918	0.919	0.824	0.837	0.828

						Nu	mber of St	udents						Ra	tios		
SI . N o.	State	Name of the Board	(Re	Registere gular +Pri		(Re	Appeare gular +Pr			l Annual (ir upplementa	_	Regis	ppeared tered (R +Private	egular		d to App ular +Pr	
			Boys	Girls	Total	Boys	Girls	Total	Boys	Girls	Total	Boys	Girls	Total	Boys	Girls	Total
21		Maharshi Sandipani Rashtriya veda Sanskrit Shiksha Board, Ujjain	553	0	553	544	0	544	474	0	474	0.984		0.984	0.871		0.871
22	Maharashtra	Maharashtra State Board of Secondary & Higher Secondary Education	850592	707028	1557620	844798	702568	1547366	740701	652164	1392865	0.993	0.994	0.993	0.877	0.928	0.900
23	Manipur	Council of Higher Secondary Education, Manipur	15943	15406	31349	15802	15323	31125	15358	14928	30286	0.991	0.995	0.993	0.972	0.974	0.973
24	Meghalaya	Meghalaya Board of School Education	13751	20594	34345	13386	20176	33562	10270	16725	26995	0.973	0.980	0.977	0.767	0.829	0.804
25	Mizoram	Mizoram Board of School Education	5557	6437	11994	5457	6367	11824	4284	4961	9245	0.982	0.989	0.986	0.785	0.779	0.782
26	Nagaland	Nagaland Board of School Education	8154	9698	17852	8031	9605	17636	6395	8257	14652	0.985	0.990	0.988	0.796	0.860	0.831
27	M D II.	Rashtriya Sanskrit Sansthan New Delhi	783	364	1147	783	364	1147	657	332	989	1.000	1.000	1.000	0.839	0.912	0.862
28	New Delhi	Delhi Board of School Education (DBSE)	501	235	736	501	235	736	501	235	736	1.000	1.000	1.000	1.000	1.000	1.000
29	Odisha	Council of Higher Secondary Education, Odisha	186876	199384	386260	184358	197533	381891	142952	172150	315102	0.987	0.991	0.989	0.775	0.871	0.825
30	Punjab	Punjab School Education Board	156804	132622	289426	154446	131418	285864	140182	125849	266031	0.985	0.991	0.988	0.908	0.958	0.931
31	Daiaethau	Board of Secondary Education, Rajasthan	462548	402646	865194	455432	398967	854399	441764	393625	835389	0.985	0.991	0.988	0.970	0.987	0.978
32	Rajasthan	Banasthali Vidyapith, Rajasthan	11	923	934	11	923	934	11	920	931	1.000	1.000	1.000	1.000	0.997	0.997
33	Tamil Nadu	State Board of School Education Tamil Nadu	358272	414076	772348	352165	408441	760606	325305	393891	719196	0.983	0.986	0.985	0.924	0.964	0.946

						Nu	mber of S	udents						Ra	tios		
SI N o.	State	Name of the Board	(Re	Registere egular +Pr		(Re	Appeare gular +Pr			l Annual (ir upplementa		Regis	ppeared tered (R +Private	egular		d to App ular +Pr	
			Boys	Girls	Total	Boys	Girls	Total	Boys	Girls	Total	Boys	Girls	Total	Boys	Girls	Total
34	Telangana	Telangana State Board of Intermediate Education	290177	268978	559155	258820	250254	509074	182194	207053	389247	0.892	0.930	0.910	0.704	0.827	0.765
35	Tripura	Tripura Board of Secondary Education	11811	13467	25278	11811	13467	25278	10720	12689	23409	1.000	1.000	1.000	0.908	0.942	0.926
36		Madhyamik Shiksha Parishad Uttar Pradesh	1428307	1149700	2578007	1341356	1111474	2452830	1043289	982778	2026067	0.939	0.967	0.951	0.778	0.884	0.826
37	Uttar	Aligarh Muslim University Board of Secondary & Sr. Secondary Education	1737	1278	3015	1737	1278	3015	1623	1265	2888	1.000	1.000	1.000	0.934	0.990	0.958
38	Pradesh	U.P. Dayalbag Education Institute	87	124	211	87	124	211	87	124	211	1.000	1.000	1.000	1.000	1.000	1.000
39		UP Board of Secondary Sanskrit Education	9299	3315	12614	9299	3315	12614	7387	2639	10026	1.000	1.000	1.000	0.794	0.796	0.795
40		U.P. Board of Madrasa Education (mats)	10504	11128	21632	8834	9925	18759	8691	9838	18529	0.841	0.892	0.867	0.984	0.991	0.988
41		Uttarakhand Board of School Education	45599	49181	94780	44163	48382	92545	38513	45130	83643	0.969	0.984	0.976	0.872	0.933	0.904
42	Uttarakhand	Uttarakhand Sanskriti Shiksha Parishad	662	60	722	624	55	679	615	53	668	0.943	0.917	0.940	0.986	0.964	0.984
43		Madarsa Education Board, Dehradun	114	224	338	113	223	336	84	164	248	0.991	0.996	0.994	0.743	0.735	0.738
44	West	West Bengal council of Higher Secondary Education	446449	343490	789939	437414	340044	777458	380759	311454	692213	0.980	0.990	0.984	0.870	0.916	0.890
45	Bengal	West Bengal Board of Madrasah Education	3193	3258	6451	3068	3002	6070	2964	2657	5621	0.961	0.921	0.941	0.966	0.885	0.926
		Total	8061018	7344110	15405128	7776606	7168498	14945104	6485186	6444200	12929386	0.965	0.976	0.970	0.834	0.899	0.865

Section A - Examination Result 2024 (Secondary)

								CONDARY						
					Table	1- Examina		- Over ALL Number of St		t wise - Al	l Categories			
Sl. No.	State	Name of the Board		D 14 1				vumber of St	udents		DI			
			(Re	Registered gular +Priv	ate)	(Re	Appeared egular +Priva	ate)			Passed		D .	
			Boys	Girls	Total	Boys	Girls	Total	Annual (in Boys	Girls	plementary) Total	Boys	s Percenta Girls	ge Total
1	Control	Central Board of Secondary Education, New Delhi	1272306	979506	2251812	1263934	974893	2238827	1171804	923663	2095467	92.71	94.75	93.60
2	Central	Council for the Indian School Certificate Examinations, New Delhi	131034	113373	244407	130507	113110	243617	129914	112885	242799	99.55	99.80	99.66
3	Andhra Pradesh	Andhra Pradesh, Board of Secondary Education	379461	345817	725278	372790	339841	712631	323788	307705	631493	86.86	90.54	88.61
4	Assam	Board of Secondary Education, Assam	190957	235009	425966	187904	231173	419077	154978	183988	338966	82.48	79.59	80.88
5		Bihar School Examination Board, Patna **	731032	767737	1498769	731032	767737	1498769	636779	647646	1284425	87.11	84.36	85.70
6	Bihar	Bihar Sanskrit Shiksha Board, Patna	7295	6657	13952	7295	6657	13952	5965	5762	11727	81.77	86.56	84.05
7	2	Bihar State Madrasa Education Board, Vidyapati Marg, Patna	19384	42395	61779	18303	41540	59843	17619	40981	58600	96.26	98.65	97.92
8		Chhattisgarh Board of Secondary Education	158415	187395	345810	154783	185430	340213	112670	150667	263337	72.79	81.25	77.40
9	Chhattisgarh	Chhattisgarh Madarsa Board, Raipur	78	80	158	77	74	151	46	46	92	59.74	62.16	60.93
10		Chhattisgarh Sanskriti Vidya Mandalam, Raipur	509	292	801	509	292	801	455	263	718	89.39	90.07	89.64
11	Goa	Goa Board of Secondary & Higher Secondary Education	9724	9804	19528	9724	9804	19528	9011	9317	18328	92.67	95.03	93.85
12	Gujarat	Gujarat Secondary & Higher Secondary Education Board	389498	323008	712506	385869	319071	704940	311567	281767	593334	80.74	88.31	84.17
13	Haryana	Board of School Education Haryana	159990	144942	304932	157012	142723	299735	147586	137090	284676	94.00	96.05	94.98
14	Himachal Pradesh	Himachal Pradesh Board of School Education	46745	44696	91441	46473	44490	90963	33898	34320	68218	72.94	77.14	75.00
15	Jammu and Kashmir	Jammu and Kashmir Board of School Education	102755	94330	197085	102755	94330	197085	65712	68119	133831	63.95	72.21	67.91
16	Jharkhand	Jharkhand Academic Council, Ranchi	217941	236389	454330	190790	212423	403213	172402	194929	367331	90.36	91.76	91.10
17	Karnataka	Karnataka School Examination And Assessment Board	449744	431674	881418	445572	428376	873948	336553	375907	712460	75.53	87.75	81.52
18	Kerala	Kerala Board For Public Examination	217536	209617	427153	217375	209517	426892	217273	209455	426728	99.95	99.97	99.96
19		Board of Secondary Education Madhya Pradesh, Bhopal	515939	476489	992428	503265	469905	973170	275504	301163	576667	54.74	64.09	59.26
20	Madhya Pradesh	Maharshi Patanjali Sanskrit Sansthan,Bhopal(Madhya Pradesh)	4172	1642	5814	3978	1565	5543	2872	1144	4016	72.20	73.10	72.45
21		Maharshi Sandipani Rashtriya veda Sanskrit Shiksha Board, Ujjain	1043	7	1050	1023	7	1030	966	7	973	94.43	100.00	94.47

								CONDARY						
					Table	1- Examina		- Over ALL Number of St		t wise - Al	l Categories			
Sl. No.	State	Name of the Board						vulliber of St	uuents					
			(Da	Registered gular +Priva))	(Da	Appeared egular +Priv	ata)			Passed			
			` .	<u> </u>	<i>'</i>	<u>`</u>			` `		plementary)		ss Percenta	
		MI I C D I CC I OHII	Boys	Girls	Total	Boys	Girls	Total	Boys	Girls	Total	Boys	Girls	Total
22	Maharashtra	Maharashtra State Board of Secondary & Higher Secondary Education	882332	758891	1641223	874836	753534	1628370	805475	723924	1529399	92.07	96.07	93.92
23	Manipur	Board of Secondary Education, Manipur	19087	18628	37715	18995	18552	37547	18576	18148	36724	97.79	97.82	97.81
24	Meghalaya	Meghalaya Board of School Education	23233	31929	55162	22760	31350	54110	12648	17553	30201	55.57	55.99	55.81
25	Mizoram	Mizoram Board of School Education	8873	10122	18995	8654	9907	18561	6451	7202	13653	74.54	72.70	73.56
26	Nagaland	Nagaland Board of School Education	10392	11822	22214	10109	11580	21689	7134	8455	15589	70.57	73.01	71.88
27	New Delhi	Rashtriya Sanskrit Sansthan New delhi	405	160	565	367	134	501	315	113	428	85.83	84.33	85.43
28	New Dellii	Delhi Board of School Education (DBSE)	1377	1142	2519	1377	1142	2519	1377	1142	2519	100.00	100.00	100.00
29	Odisha	Board of Secondary Education, Odisha	275198	276783	551981	269045	272030	541075	262683	267900	530583	97.64	98.48	98.06
30	Punjab	157531	137499	295030	153877	134850	288727		132050	279717	95.96	97.92	96.88	
31	Rajasthan	Board of Secondary Education, Rajasthan	562688	498064	1060752	550087	489830	1039917	516422	464177	980599	93.88	94.76	94.30
32		Banasthali Vidyapith , Rajasthan#	22	504	526	22	504	526	22	501	523	100.00	99.40	99.43
33	Tamil Nadu	State Board of School Education, Tamil Nadu	457586	452562	910148	447203	447061	894264	396152	422591	818743	88.58	94.53	91.55
34	Telangana	Directorate of Government Examination, Telangana	289540	270062	559602	285716	266830	552546	247018	244275	491293	86.46	91.55	88.91
35	Tripura	Tripura Board of Secondary Education	15666	17932	33598	15666	17932	33598	14485	16840	31325	92.46	93.91	93.23
36		Madhyamik Shiksha Parishad Uttar Pradesh	1571054	1376281	2947335	1439243	1310121	2749364	1238422	1223604	2462026	86.05	93.40	89.55
37		Aligarh Muslim University Board of Secondary & Sr.Secondary Education	854	672	1526	854	672	1526	803	644	1447	94.03	95.83	94.82
38	Uttar Pradesh	U.P. Dayalbag Education Institute	114	135	249	114	135	249	113	131	244	99.12	97.04	97.99
39		UP Board of Secondary Sanskrit Education	14029	5203	19232	14029	5203	19232	11063	4107	15170	78.86	78.94	78.88
40		U.P. Board of Madrasa Education (mats)	42250	39770	82020	31845	30071	61916	30313	29021	59334	95.19	96.51	95.83
41		Uttarakhand Board of School Education	57507	58892	116399	55457	57655	113112	50931	55608	106539	91.84	96.45	94.19
42	Uttovolskov d	Uttarakhand Sanskriti Shiksha Parishad	714	40	754	680	34	714	639	33	672	93.97	97.06	94.12
43	3 Uttarakhand Bhartiya Shiksha Board, Haridwar		40	56	96	40	56	96	40	56	96	100.00	100.00	100.00
44		Madarsa Education Board, Dehradun	304	435	739	304	435	739	197	372	569	64.80	85.52	77.00
45	West Bengal	West Bengal Board of Secondary Education	406204	517433	923637	403899	508699	912598	356198	409061	765259	88.19	80.41	83.85
46	Test Bengal	21440	36996	58436	20757	35495	56252	18978	31337	50315	91.43	88.29	89.45	
		Total	9823998	9172872	18996870	9556906	8996770	18553676	8271484	8065669	16337153	86.55	89.65	88.05

^{##} Figures pertains to 'ALIM' and 'High Madarsa' as both are equivalent to High School Examination.

[#] The Institute is mainly meant for Women, Boys enrolment pertains to wards of the staff.

					RES	OULTS OF SEC	ONDARY EXA	MINATION- 2	2024		
				T	able 2- Examir	nation Results -	Over ALL Mai	nagement wise	- All Categori	es	
						Nu	ımber of Studei	nts			
Sl. No.	State	Name of the Board				Out of the	Fotal, Number	of Students	Percentage of	Students passe	d with marks
			Total Nui	mber of Studen	ts Passed	pa	ssed with marl	KS .	1 creentage of		d with marks
							60% & above			60% & above	
			Boys	Girls	Total	Boys	Girls	Total	Boys	Girls	Total
1	Central	Central Board of Secondary Education, New Delhi	1171804	923663	2095467	760178	679456	1439634	64.87	73.56	68.70
2	Central	Council for the Indian School Certificate Examinations, New Delhi	129914	112885	242799	113092	103719	216811	87.05	91.88	89.30
3	Andhra Pradesh	Andhra Pradesh, Board of Secondary Education	323788	307705	631493	205891	226028	431919	63.59	73.46	68.40
4	Assam	Board of Secondary Education, Assam	154978	183988	338966	51738	54315	106053	33.38	29.52	31.29
5		Bihar School Examination Board, Patna **	636779	647646	1284425	239735	190646	430381	37.65	29.44	33.51
6	Bihar	Bihar Sanskrit Shiksha Board, Patna	5965	5762	11727	2796	2035	4831	46.87	35.32	41.20
7	Dillat	Bihar State Madrasa Education Board, Vidyapati Marg, Patna	17619	40981	58600	3698	7830	11528	20.99	19.11	19.67
8		Chhattisgarh Board of Secondary Education	112670	150667	263337	44117	73920	118037	39.16	49.06	44.82
9	Chhattisgarh	Chhattisgarh Madarsa Board, Raipur	46	46	92	17	10	27	36.96	21.74	29.35
10		Chhattisgarh Sanskriti Vidya Mandalam, Raipur	455	263	718	197	167	364	43.30	63.50	50.70
11	Goa	Goa Board of Secondary & Higher Secondary Education	9011	9317	18328	4575	5983	10558	50.77	64.22	57.61
12	Gujarat	Gujarat Secondary & Higher Secondary Education Board	311567	281767	593334	178097	191714	369811	57.16	68.04	62.33
13	Haryana	Board of School Education Haryana	147586	137090	284676	101385	108784	210169	68.70	79.35	73.83
14	Himachal Pradesh	Himachal Pradesh Board of School Education	33898	34320	68218	28155	31529	59684	83.06	91.87	87.49
15	Jammu and Kashmir	Jammu and Kashmir Board of School Education	65712	68119	133831	39331	46833	86164	59.85	68.75	64.38
16	Jharkhand	Jharkhand Academic Council, Ranchi	172402	194929	367331	94790	108666	203456	54.98	55.75	55.39
17	Karnataka	Karnataka School Examination And Assessment Board	336553	375907	712460	143662	222300	365962	42.69	59.14	51.37
18	Kerala	Kerala Board For Public Examination	217273	209455	426728	98687	131859	230546	45.42	62.95	54.03
19		Board of Secondary Education Madhya Pradesh, Bhopal	275504	301163	576667	139180	179072	318252	50.52	59.46	55.19
20	Madhya Pradesh	Maharshi Patanjali Sanskrit Sansthan,Bhopal(Madhya Pradesh)	2872	1144	4016	1744	762	2506	60.72	66.61	62.40
21		Maharshi Sandipani Rashtriya veda Sanskrit Shiksha Board, Ujjain	966	7	973	464	7	471	48.03	100.00	48.41

						ULTS OF SEC					
				Ta	ble 2- Examin				- All Categorie	es	
a	a						mber of Stude				
Sl. No.	State	Name of the Board					Total, Number		Percentage of	Students passe	d with marks
			Total Nur	nber of Student	s Passed	pa	ssed with marl	KS		60% & above	
			Boys	Girls	Total	Boys	Girls	Total	Boys	Girls	Total
		Maharashtra State Board of Secondary & Higher	Boys	GIFIS	Total	Boys	GIFIS	1 Otai	Boys	GIFIS	10141
22	Maharashtra	Secondary Education	805475	723924	1529399	536789	560134	1096923	66.64	77.37	71.72
23	Manipur	Board of Secondary Education, Manipur	18576	18148	36724	13743	13912	27655	73.98	76.66	75.30
24	Meghalaya	Meghalaya Board of School Education	12648	17553	30201	2096	3104	5200		17.68	17.22
25	Mizoram	Mizoram Board of School Education	6451	7202	13653	2250	2885	5135	34.88	40.06	37.61
26	Nagaland	Nagaland Board of School Education	7134	8455	15589	3929	5359	9288	55.07	63.38	59.58
27	U	Rashtriya Sanskrit Sansthan New delhi	315	113	428	48	7	55		6.19	12.85
28	New Delhi	Delhi Board of School Education (DBSE)	1377	1142	2519	1369	1140	2509	99.42	99.82	99.60
29	Odisha	Board of Secondary Education, Odisha	262683	267900	530583	48330	62554	110884	18.40	23.35	20.90
30	Punjab	Punjab School Education Board	147667	132050	279717	93313	106574	199887	63.19	80.71	71.46
31	Rajasthan	Board of Secondary Education, Rajasthan	516422	464177	980599	274858	271518	546376	53.22	58.49	55.72
32	Kajasthan	Banasthali Vidyapith , Rajasthan#	22	501	523	14	377	391	63.64	75.25	74.76
33	Tamil Nadu	State Board of School Education, Tamil Nadu	396152	422591	818743	257749	333237	590986	65.06	78.86	72.18
34	Telangana	Directorate of Government Examination, Telangana	247018	244275	491293				0.00	0.00	0.00
35	Tripura	Tripura Board of Secondary Education	14485	16840	31325	2291	3135	5426	15.82	18.62	17.32
36		Madhyamik Shiksha Parishad Uttar Pradesh	1238422	1223604	2462026	806250	963727	1769977	65.10	78.76	71.89
37		Aligarh Muslim University Board of Secondary & Sr.Secondary Education	803	644	1447	616	487	1103	76.71	75.62	76.23
38	Uttar Pradesh	U.P. Dayalbag Education Institute	113	131	244	82	111	193	72.57	84.73	79.10
39		UP Board of Secondary Sanskrit Education	11063	4107	15170	10529	4004	14533	95.17	97.49	95.80
40		U.P. Board of Madrasa Education (mats)	30313	29021	59334	12878	15327	28205	42.48	52.81	47.54
41		Uttarakhand Board of School Education	50931	55608	106539	15474	26562	42036	30.38	47.77	39.46
42	**************************************	Uttarakhand Sanskriti Shiksha Parishad	639	33	672	291	11	302	45.54	33.33	44.94
43	Uttarakhand	Bhartiya Shiksha Board, Haridwar	40	56	96	36	56	92	90.00	100.00	95.83
44		Madarsa Education Board, Dehradun	197	372	569	41	40	81	20.81	10.75	14.24
45	W (D)	West Bengal Board of Secondary Education	356198	409061	765259	60071	55999	116070	16.86	13.69	15.17
46	West Bengal	18978	31337	50315	2354	3718	6072	12.40	11.86	12.07	
		Total	8271484	8065669	16337153	4396930	4799613	9196543	53.16	59.51	56.29

^{##} Figures pertains to 'ALIM' and 'High Madarsa' as both are equivalent to High School Examination.

[#] The Institute is mainly meant for Women, Boys enrolment pertains to wards of the staff.

						RES	ULTS OF S	ECONDAR	Y EXAMINA	ATION- 202	4			
						Table 3 - E	xamination			hool - All Ca	ategories			
Sl. No.	State	Name of the Board			Г			Number of	Students					
51. 110.	State	Ivalite of the Board		Registered		(T)	Appeared				Passo	ed		
			(Re	gular +Priva	ite)	(Re	gular +Priva	ate)	Annual (inc	cluding supp	lementary)	Pa	ss Percenta	ge
			Boys	Girls	Total	Boys	Girls	Total	Boys	Girls	Total	Boys	Girls	Total
1	Central	Central Board of Secondary Education, New Delhi	151197	155247	306444	149944	154144	304088	128691	135023	263714	85.83	87.60	86.72
2	Central	Council for the Indian School Certificate Examinations, New Delhi	121	268	389	116	264	380	115	264	379	99.14	100.00	99.74
3	Andhra Pradesh	Andhra Pradesh, Board of Secondary Education	238899	237310	476209	233047	231943	464990	189376	202575	391951	81.26	87.34	84.29
4	Assam	Board of Secondary Education, Assam	130792	171204	301996	129070	168550	297620	105680	133597	239277	81.88	79.26	80.40
5		Bihar School Examination Board, Patna **	677360	725836	1403196	677360	725836	1403196	589348	611624	1200972	87.01	84.26	85.59
6	Bihar	Bihar Sanskrit Shiksha Board, Patna												
7	Dillar	Bihar State Madrasa Education Board, Vidyapati Marg, Patna	35	34	69	34	31	65	31	31	62	91.18	100.00	95.38
8		Chhattisgarh Board of Secondary Education	120344	155316	275660	117421	153641	271062	86050	123916	209966	73.28	80.65	77.46
9	Chhattisgarh	Chhattisgarh Madarsa Board, Raipur												
10		Chhattisgarh Sanskriti Vidya Mandalam, Raipur	8	0	8	8	0	8	8	0	8	100.00		100.00
11	Goa	Goa Board of Secondary & Higher Secondary Education	745	828	1573	745	828	1573	693	791	1484	93.02	95.53	94.34
12	Gujarat	Gujarat Secondary & Higher Secondary Education Board	22471	25028	47499	22076	24599	46675	17475	21956	39431	79.16	89.26	84.48
13	Haryana	Board of School Education Haryana	75163	86783	161946	73982	85608	159590	67485	81230	148715	91.22	94.89	93.19
14	Himachal Pradesh	Himachal Pradesh Board of School Education	34351	35252	69603	34160	35092	69252	23354	25769	49123	68.37	73.43	70.93
15	Jammu and Kashmir	Jammu and Kashmir Board of School Education	71043	70139	141182	71043	70139	141182	39385	46506	85891	55.44	66.31	60.84
16	Jharkhand	Jharkhand Academic Council, Ranchi	152057	172657	324714	130699	152974	283673	116089	138357	254446	88.82	90.44	89.70
17	Karnataka	Karnataka School Examination And Assessment Board	182220	193185	375405	180271	191534	371805	125964	161942	287906	69.87	84.55	77.43
18	Kerala	Kerala Board For Public Examination	73387	70210	143597	73326	70174	143500	73275	70152	143427	99.93	99.97	99.95
19		Board of Secondary Education Madhya Pradesh, Bhopal	307929	330953	638882	299435	326166	625601	154142	197487	351629	51.48	60.55	56.21
20	Madhya Pradesh	Maharshi Patanjali Sanskrit Sansthan,Bhopal(Madhya Pradesh)	308	108	416	292	101	393	162	66	228	55.48	65.35	58.02
21	Madhya Pradesh Sans	Maharshi Sandipani Rashtriya veda Sanskrit Shiksha Board, Ujjain	33	0	33	32	0	32	32	0	32	100.00		100.00

										ATION- 2024				
						Table 3 - Ex				hool - All Ca	tegories			
Sl. No.	State	Name of the Board						Number of	Students					
31. 110.	State	ivalite of the Board		Registered			Appeared				Passe	ed		
			(Re	gular +Priva	te)	(Re	gular +Priva	ite)	Annual (inc	luding supp	lementary)	Pa	ss Percenta	ge
			Boys	Girls	Total	Boys	Girls	Total	Boys	Girls	Total	Boys	Girls	Total
22	Maharashtra	Maharashtra State Board of Secondary & Higher	52676	52973	105649	51949	52363	104312	45275	48948	94223	87.15	93.48	90.33
	Manar asher a	Secondary Education												
23	Manipur	Board of Secondary Education, Manipur	4461	4658	9119	4418	4619	9037	4163	4370	8533	94.23	94.61	94.42
24	Meghalaya	Meghalaya Board of School Education	1601	2249	3850	1549	2173	3722	570	751	1321	36.80	34.56	35.49
25	Mizoram	Mizoram Board of School Education	2982	3643	6625	2903	3549	6452	1850	2248	4098	63.73	63.34	63.52
26	Nagaland	Nagaland Board of School Education	2596	3553	6149	2479	3430	5909	986	1469	2455	39.77	42.83	41.55
27	New Delhi	Rashtriya Sanskrit Sansthan New delhi										400.00	400.00	100.00
28		Delhi Board of School Education (DBSE)	1377	1142	2519	1377	1142	2519	1377	1142	2519	100.00	100.00	100.00
29	Odisha	Board of Secondary Education, Odisha	173297 99152	175254	348551 194695	169589 96656	172693 93447	342282 190103	165320 93040	170022 91555	335342 184595	97.48 96.26	98.45 97.98	97.97 97.10
30	Punjab	Punjab School Education Board Board of Secondary Education, Rajasthan	266125	95543 320855	586980	257938	314313	572251	241752	295386	537138	96.26	97.98	97.10
32	Rajasthan	Banasthali Vidyapith , Rajasthan#	200123	320833	300900	23/936	314313	3/2231	241/32	293360	33/136	93.72	93.90	93.80
33	Tamil Nadu	State Board of School Education, Tamil Nadu	213582	225449	439031	206516	221317	427833	172898	203183	376081	83.72	91.81	87.90
34	Telangana	Directorate of Government Examination, Telangana	108226	88267	196493	106450	86703	193153	83890	74359	158249	78.81	85.76	81.93
35	Tripura	Tripura Board of Secondary Education	15666	17932	33598	15666	17932	33598	14485	16840	31325	92.46	93.91	93.23
36		Madhyamik Shiksha Parishad Uttar Pradesh	70109	103501	173610	66809	100568	167377	54224	91626	145850	81.16	91.11	87.14
37		Aligarh Muslim University Board of Secondary & Sr. Secondary Education												
38	Uttar Pradesh	U.P. Dayalbag Education Institute												
39		UP Board of Secondary Sanskrit Education	3	2	5	3	2	5	1	0	1	33.33	0.00	20.00
40		U.P. Board of Madrasa Education (mats)												
41		Uttarakhand Board of School Education	25451	33294	58745	24780	32706	57486	22747	31498	54245	91.80	96.31	94.36
42	Uttarakhand	Uttarakhand Sanskriti Shiksha Parishad	2	1	3	1	1	2	1	1	2	100.00	100.00	100.00
43	Ottaraknand	Bhartiya Shiksha Board, Haridwar												
44		Madarsa Education Board, Dehradun												
45	West Bengal	West Bengal Board of Secondary Education												
46	viest Bengai	67	62	129	67	60	127	67	60	127	100.00	100.00	100.00	
		Total	3275836	3558736	6834572	3202211	3498642	6700853	2620001	2984744	5604745	81.82	85.31	83.64
Mata **	D	tos and not provided. Hones Appropried condidates												

^{##} Figures pertains to 'ALIM' and 'High Madarsa' as both are equivalent to High School Examination.

[#] The Institute is mainly meant for Women, Boys enrolment pertains to wards of the staff.

					RES	ULTS OF SEC	ONDARY EXA	MINATION- 2	2024		
					Table 4- Ex		ults - Governm		l Categories		
	_						mber of Stude				
Sl. No.	State	Name of the Board					Total, Number		Percentage of	Students passe	d with marks
			Total Nui	mber of Studen	ts Passed	pa	ssed with marl	KS			
							60% & above			60% & above	
			Boys	Girls	Total	Boys	Girls	Total	Boys	Girls	Total
1	Central	Central Board of Secondary Education, New Delhi	128691	135023	263714	47822	55357	103179	37.16	41.00	39.13
2	Centrar	Council for the Indian School Certificate Examinations, New Delhi	115	264	379	87	238	325	75.65	90.15	85.75
3	Andhra Pradesh	Andhra Pradesh, Board of Secondary Education	189376	202575	391951	92013	130534	222547	48.59	64.44	56.78
4	Assam	Board of Secondary Education, Assam	105680	133597	239277	26928	31138	58066	25.48	23.31	24.27
5		Bihar School Examination Board, Patna **	589348	611624	1200972	216820	178172	394992	36.79	29.13	32.89
6	Bihar	Bihar Sanskrit Shiksha Board, Patna									
7	Dinar	Bihar State Madrasa Education Board, Vidyapati Marg, Patna	31	31	62	11	0	11	35.48	0.00	17.74
8		Chhattisgarh Board of Secondary Education	86050	123916	209966	30863	56521	87384	35.87	45.61	41.62
9	Chhattisgarh	Chhattisgarh Madarsa Board, Raipur									
10	j	Chhattisgarh Sanskriti Vidya Mandalam, Raipur	8	0	8						
11	Goa	Goa Board of Secondary & Higher Secondary Education	693	791	1484	276	451	727	39.83	57.02	48.99
12	Gujarat	Gujarat Secondary & Higher Secondary Education Board	17475	21956	39431	8502	14416	22918	48.65	65.66	58.12
13	Haryana	Board of School Education Haryana	67485	81230	148715	38736	59365	98101	57.40	73.08	65.97
14	Himachal Pradesh	Himachal Pradesh Board of School Education	23354	25769	49123	18075	23072	41147	77.40	89.53	83.76
15	Jammu and Kashmir	Jammu and Kashmir Board of School Education	39385	46506	85891	18050	27384	45434	45.83	58.88	52.90
16	Jharkhand	Jharkhand Academic Council, Ranchi	116089	138357	254446	58680	70310	128990	50.55	50.82	50.69
17	Karnataka	Karnataka School Examination And Assessment Board	125964	161942	287906	45186	85588	130774	35.87	52.85	45.42
18	Kerala	Kerala Board For Public Examination	73275	70152	143427	29221	40708	69929	39.88	58.03	48.76
19		Board of Secondary Education Madhya Pradesh, Bhopal	154142	197487	351629	66635	103228	169863	43.23	52.27	48.31
20	Madhya Pradesh	Maharshi Patanjali Sanskrit Sansthan,Bhopal(Madhya Pradesh)	162	66	228	52	33	85	32.10	50.00	37.28
21		Maharshi Sandipani Rashtriya veda Sanskrit Shiksha Board, Ujjain	32	0	32	26	0	26	81.25	#DIV/0!	81.25

							ONDARY EXA				
					Table 4- Ex		ılts - Governme		l Categories		
Sl. No.	State	Name of the Board	Total Nun	nber of Student	s Passed	Out of the	mber of Studer Fotal, Number of Issed with mark	of Students	Percentage of	Students passed	d with marks
							60% & above			60% & above	
			Boys	Girls	Total	Boys	Girls	Total	Boys	Girls	Total
22	Maharashtra	Maharashtra State Board of Secondary & Higher Secondary Education	45275	48948	94223	25331	33473	58804	55.95	68.38	62.41
23	Manipur	Board of Secondary Education, Manipur	4163	4370	8533	2248	2650	4898	54.00	60.64	57.40
24	Meghalaya	Meghalaya Board of School Education	570	751	1321	58	50	108	10.18	6.66	8.18
25	Mizoram	Mizoram Board of School Education	1850	2248	4098	328	569	897	17.73	25.31	21.89
26	Nagaland	Nagaland Board of School Education	986	1469	2455	240	423	663	24.34	28.80	27.01
27	New Delhi	Rashtriya Sanskrit Sansthan New delhi									
28	rew Beim	Delhi Board of School Education (DBSE)	1377	1142	2519	1369	1140	2509	99.42	99.82	99.60
29	Odisha	Board of Secondary Education, Odisha	165320	170022	335342	28303	37976	66279	17.12	22.34	19.76
30	Punjab	Punjab School Education Board	93040	91555	184595	56106	72795	128901	60.30	79.51	69.83
31	Rajasthan	Board of Secondary Education, Rajasthan	241752	295386	537138	98468	142929	241397	40.73	48.39	44.94
32		Banasthali Vidyapith , Rajasthan#									
33	Tamil Nadu	State Board of School Education, Tamil Nadu	172898	203183	376081	90603	142820	233423	52.40	70.29	62.07
34	Telangana	Directorate of Government Examination, Telangana	83890	74359	158249						
35	Tripura	Tripura Board of Secondary Education	14485	16840	31325	2291	3135	5426	15.82	18.62	17.32
36		Madhyamik Shiksha Parishad Uttar Pradesh	54224	91626	145850	28921	61747	90668	53.34	67.39	62.17
37		Aligarh Muslim University Board of Secondary & Sr.Secondary Education									
38	Uttar Pradesh	U.P. Dayalbag Education Institute									
39		UP Board of Secondary Sanskrit Education	1	0	1	1	0	1	100.00		100.00
40		U.P. Board of Madrasa Education (mats)									
41		Uttarakhand Board of School Education	22747	31498	54245	6325	14372	20697	27.81	45.63	38.15
42	Uttarakhand	Uttarakhand Sanskriti Shiksha Parishad	1	1	2	0	0	0	0.00	0.00	0.00
43	Uttaraknand	Bhartiya Shiksha Board, Haridwar									
44		Madarsa Education Board, Dehradun									
45	West Bengal	West Bengal Board of Secondary Education									
46	West Bengai	West Bengal Board of Madrasah Education ##	67	60	127						
		Total	2620001	2984744	5604745	1038575	1390594	2429169	39.64	46.59	43.34
N1 - 4 - 4-4-	D ' 4 1 1' 1	tos are not previded. Hence Appropried condidates									

^{##} Figures pertains to 'ALIM' and 'High Madarsa' as both are equivalent to High School Examination.

[#] The Institute is mainly meant for Women, Boys enrolment pertains to wards of the staff.

									Y EXAMINA					
					Ta	ble 5 - Exar	nination Res		nment Aided	School - Al	l Categories			
Sl. No.	State	Name of the Board			I			Number of	Students					
	~	1,444, 33, 444, 2,444		Registered	-4-3	æ.	Appeared	.4.3			Passo	ed		
			` `	gular +Priva	<i>'</i>	` `	gular +Priva			luding supp			ss Percenta	8
		Control Developed and Control Developed and New Dalli	Boys	Girls	Total	Boys	Girls	Total	Boys	Girls	Total	Boys	Girls	Total
1	Central	Central Board of Secondary Education, New Delhi	8898	8829	17727	8847	8792	17639	7191	7617	14808	81.28	86.64	83.95
2		Council for the Indian School Certificate Examinations, New Delhi	318	392	710	318	391	709	312	386	698	98.11	98.72	98.45
3	Andhra Pradesh	Andhra Pradesh, Board of Secondary Education	7238	8521	15759	6938	8244	15182	5298	6979	12277	76.36	84.66	80.87
4	Assam	Board of Secondary Education, Assam	18495	23380	41875	17609	22554	40163	12266	15205	27471	69.66	67.42	68.40
5		Bihar School Examination Board, Patna **	40572	34426	74998	40572	34426	74998	35840	29614	65454	88.34	86.02	87.27
6	Bihar	Bihar Sanskrit Shiksha Board, Patna	7295	6657	13952	7295	6657	13952	5965	5762	11727	81.77	86.56	84.05
7	2	Bihar State Madrasa Education Board, Vidyapati Marg, Patna	16451	34754	51205	15526	34077	49603	14937	33668	48605	96.21	98.80	97.99
8		Chhattisgarh Board of Secondary Education												
9	Chhattisgarh	Chhattisgarh Madarsa Board, Raipur												
10		Chhattisgarh Sanskriti Vidya Mandalam, Raipur	80	28	108	80	28	108	71	26	97	88.75	92.86	89.81
11	Goa	Goa Board of Secondary & Higher Secondary Education	8622	8791	17413	8622	8791	17413	8157	8412	16569	94.61	95.69	95.15
12	Gujarat	Gujarat Secondary & Higher Secondary Education Board	231102	206365	437467	228138	203094	431232	171761	173369	345130	75.29	85.36	80.03
13	Haryana	Board of School Education Haryana												
14	Himachal Pradesh	Himachal Pradesh Board of School Education												
15	Jammu and Kashmir	Jammu and Kashmir Board of School Education												
16	Jharkhand	Jharkhand Academic Council, Ranchi	13461	12241	25702	12451	11558	24009	11726	11045	22771	94.18	95.56	94.84
17	Karnataka	Karnataka School Examination And Assessment Board	116185	114399	230584	114853	113342	228195	80685	97398	178083	70.25	85.93	78.04
18	Kerala	Kerala Board For Public Examination	128849	126516	255365	128756	126458	255214	128708	126425	255133	99.96	99.97	99.97
19		Board of Secondary Education Madhya Pradesh, Bhopal												
20	Madhya Pradesh	Maharshi Patanjali Sanskrit Sansthan,Bhopal(Madhya Pradesh)												
21		Maharshi Sandipani Rashtriya veda Sanskrit Shiksha Board, Ujjain	902	7	909	884	7	891	837	7	844	94.68	100.00	94.73

									Y EXAMINA					
					Ta	ble 5 - Exan			nment Aided	School - All	Categories			
Sl. No.	State	Name of the Board						Number of	Students					
S1. INU.	State	Name of the Board		Registered			Appeared				Passe	ed		
			(Reg	gular +Priva	ite)	(Reg	gular +Priva	te)	Annual (inc	luding supp	lementary)	Pas	s Percenta	ige
			Boys	Girls	Total	Boys	Girls	Total	Boys	Girls	Total	Boys	Girls	Total
22	Maharashtra	Maharashtra State Board of Secondary & Higher	579665	516872	1096537	574643	513345	1087988	528592	493282	1021874	91.99	96.09	93.92
	Manarashti a	Secondary Education	379003	310672	1090337	374043	313343	1007900	320332	493262	1021074	71.77	70.07	75.72
23	Manipur	Board of Secondary Education, Manipur	685	630	1315	682	626	1308	666	610	1276	97.65	97.44	97.55
24	Meghalaya	Meghalaya Board of School Education												
25	Mizoram	Mizoram Board of School Education	1158	1537	2695	1127	1504	2631	778	974	1752	69.03	64.76	66.59
26	Nagaland	Nagaland Board of School Education												
27	New Delhi	Rashtriya Sanskrit Sansthan New delhi												
28		Delhi Board of School Education (DBSE)												
29	Odisha	Board of Secondary Education, Odisha	84973	86185	171158	83239	84776	168015	81468	83562	165030	97.87	98.57	98.22
30	Punjab	Punjab School Education Board Board of Secondary Education, Rajasthan	12978	9253	22231	12515	9009	21524	11414	8621	20035	91.20	95.69	93.08
32	Rajasthan	Banasthali Vidyapith, Rajasthan#												
33	Tamil Nadu	State Board of School Education, Tamil Nadu	102100	110118	212218	99133	108924	208057	86740	104185	190925	87.50	95.65	91.77
34	Telangana	Directorate of Government Examination, Telangana	2863	4821	7684	2808	4750	7558	2223	4232	6455	79.17	89.09	85.41
35	Tripura	Tripura Board of Secondary Education												
36		Madhyamik Shiksha Parishad Uttar Pradesh	463997	379845	843842	446385	370435	816820	370682	334229	704911	83.04	90.23	86.30
37		Aligarh Muslim University Board of Secondary & Sr.Secondary Education												
38	Uttar Pradesh	U.P. Dayalbag Education Institute	77	112	189	77	112	189	77	108	185	100.00	96.43	97.88
39		UP Board of Secondary Sanskrit Education	11174	3996	15170	11174	3996	15170	8784	3156	11940	78.61	78.98	78.71
40	*	U.P. Board of Madrasa Education (mats)	16289	10166	26455	13090	8646	21736	12632	8475	21107	80.36	85.05	82.16
41		Uttarakhand Board of School Education	11898	11321	23219	11462	11046	22508	10242	10576	20818	89.36	95.75	92.49
42	Hatanalihar 3	Uttarakhand Sanskriti Shiksha Parishad	620	36	656	590	30	620	569	29	598	96.44	96.67	96.45
43	Uttarakhand	Bhartiya Shiksha Board, Haridwar												
44		Madarsa Education Board, Dehradun												
45	West Bengal	West Bengal Board of Secondary Education												
46	,, est zengur	West Bengal Board of Madrasah Education ##	20947	36812	57759	20327	35341	55668	18567	31189	49756	91.34	88.25	89.38
		Total	1907892	1757010	3664902	1868141	1730959	3599100	1617188	1599141	3216329	86.57	92.38	89.36

^{##} Figures pertains to 'ALIM' and 'High Madarsa' as both are equivalent to High School Examination.

[#] The Institute is mainly meant for Women, Boys enrolment pertains to wards of the staff.

					RES	SULTS OF SEC	CONDARY EXA	MINATION- 2	2024		
					Table 6- Exan	nination Result	s - Government	Aided School -	All Categories		
						Nı	umber of Stude	nts			
Sl. No.	State	Name of the Board				Out of the Tota	al, Number of S	tudents passed	Percentage of	f Students passe	d with marks
			Total Nui	mber of Student	ts Passed		with marks		T or contage of	<u> </u>	
			I	G: 1	T		60% & above	m . 1		60% & above	m
		C + ID 1 CC 1 E1 c M D I	Boys	Girls	Total	Boys	Girls	Total	Boys	Girls	Total
1	Central	Central Board of Secondary Education, New Delhi	7191	7617	14808	2995	3997	6992	41.65	52.47	47.22
2		Council for the Indian School Certificate Examinations, New Delhi	312	386	698	234	352	586	75.00	91.19	83.95
3	Andhra Pradesh	Andhra Pradesh, Board of Secondary Education	5298	6979	12277	2268	4222	6490	42.81	60.50	52.86
4	Assam	Board of Secondary Education, Assam	12266	15205	27471	2706	2945	5651	22.06	19.37	20.57
5		Bihar School Examination Board, Patna **	35840	29614	65454	16953	10152	27105	47.30	34.28	41.41
6	Bihar	Bihar Sanskrit Shiksha Board, Patna	5965	5762	11727	2796	2035	4831	46.87	35.32	41.20
7	Dillai	Bihar State Madrasa Education Board, Vidyapati Marg, Patna	14937	33668	48605	3150	6378	9528	21.09	18.94	19.60
8		Chhattisgarh Board of Secondary Education									
9	Chhattisgarh	Chhattisgarh Madarsa Board, Raipur									
10		Chhattisgarh Sanskriti Vidya Mandalam, Raipur	71	26	97						
11	Goa	Goa Board of Secondary & Higher Secondary Education	8157	8412	16569	4239	5458	9697	51.97	64.88	58.52
12	Gujarat	Gujarat Secondary & Higher Secondary Education Board	171761	173369	345130	81141	106928	188069	47.24	61.68	54.49
13	Haryana	Board of School Education Haryana									
14	Himachal Pradesh	Himachal Pradesh Board of School Education									
15	Jammu and Kashmir	Jammu and Kashmir Board of School Education									
16	Jharkhand	Jharkhand Academic Council, Ranchi	11726	11045	22771	8012	7547	15559	68.33	68.33	68.33
17	Karnataka	Karnataka School Examination And Assessment Board	80685	97398	178083	25446	50128	75574	31.54	51.47	42.44
18	Kerala	Kerala Board For Public Examination	128708	126425	255133	58843	80672	139515	45.72	63.81	54.68
19		Board of Secondary Education Madhya Pradesh, Bhopal									
20	Madhya Pradesh	Maharshi Patanjali Sanskrit Sansthan,Bhopal(Madhya Pradesh)									
21		Maharshi Sandipani Rashtriya veda Sanskrit Shiksha Board, Ujjain	837	7	844	394	7	401	47.07	100.00	47.51

					RES	SULTS OF SEC	ONDARY EXA	MINATION- 2	2024		
					Table 6- Exan	nination Results			All Categories		
							mber of Studen				
Sl. No.	State	Name of the Board				Out of the Tota		udents passed	Percentage of	Students passed	with marks
			Total Nun	nber of Student	ts Passed		with marks				
			n l	C' 1	T 1		60% & above	75. 4. 1		60% & above	T I
		Maharashtra State Board of Secondary & Higher	Boys	Girls	Total	Boys	Girls	Total	Boys	Girls	Total
22	Maharashtra	Secondary Education	528592	493282	1021874	345182	381739	726921	65.30	77.39	71.14
23	Manipur	Board of Secondary Education, Manipur	666	610	1276	504	443	947	75.68	72.62	74.22
24	Meghalaya	Meghalaya Board of School Education	000	010	1270	304	773	771	73.08	72.02	74.22
25	Mizoram	Mizoram Board of School Education	778	974	1752	179	269	448	23.01	27.62	25.57
26	Nagaland	Nagaland Board of School Education									
27	New Delhi	Rashtriya Sanskrit Sansthan New delhi									
28	New Deini	Delhi Board of School Education (DBSE)									
29	Odisha	Board of Secondary Education, Odisha	81468	83562	165030	13248	17521	30769	16.26	20.97	18.64
30	Punjab	Punjab School Education Board	11414	8621	20035	5387	5895	11282	47.20	68.38	56.31
31	Rajasthan	Board of Secondary Education, Rajasthan									
32		Banasthali Vidyapith , Rajasthan#									
33	Tamil Nadu	State Board of School Education, Tamil Nadu	86740	104185	190925	52897	83499	136396	60.98	80.14	71.44
34	Telangana	Directorate of Government Examination, Telangana	2223	4232	6455						
35	Tripura	Tripura Board of Secondary Education									
36		Madhyamik Shiksha Parishad Uttar Pradesh	370682	334229	704911	202520	228482	431002	54.63	68.36	61.14
37		Aligarh Muslim University Board of Secondary & Sr.Secondary Education									
38	Uttar Pradesh	U.P. Dayalbag Education Institute	77	108	185	55	93	148	71.43	86.11	80.00
39		UP Board of Secondary Sanskrit Education	8784	3156	11940	8351	3075	11426	95.07	97.43	95.70
40		U.P. Board of Madrasa Education (mats)	12632	8475	21107	5937	5084	11021	47.00	59.99	52.21
41		Uttarakhand Board of School Education	10242	10576	20818	2477	4556	7033	24.18	43.08	33.78
42	11441-11	Uttarakhand Sanskriti Shiksha Parishad	569	29	598	289	11	300	50.79	37.93	50.17
43	Uttarakhand	Bhartiya Shiksha Board, Haridwar									
44		Madarsa Education Board, Dehradun									
45	West Bengal	West Bengal Board of Secondary Education									
46	west bengal	West Bengal Board of Madrasah Education ##	18567	31189	49756						
	Docistanad aandidaa	Total	1617188	1599141	3216329	846203	1011488	1857691	52.33	63.25	57.76

^{##} Figures pertains to 'ALIM' and 'High Madarsa' as both are equivalent to High School Examination.

[#] The Institute is mainly meant for Women, Boys enrolment pertains to wards of the staff.

										ATION- 2024				
					Ta	ible 7 - Exai				School - All	Categories			
Sl. No.	State	Name of the Board						Number of	Students					
				Registered gular +Priva	te)	(Re	Appeared gular +Priva	ite)			Passe			
					<i>′</i>	` `	<u> </u>	<i>'</i>		cluding supp			s Percenta	8
		Central Board of Secondary Education, New Delhi	Boys	Girls	Total	Boys	Girls	Total	Boys	Girls	Total	Boys	Girls	Total
1		Central Board of Secondary Education, New Delini	1028748	747287	1776035	1022209	744139	1766348	955234	714639	1669873	93.45	96.04	94.54
2	Central	Council for the Indian School Certificate Examinations, New Delhi	130595	112713	243308	130073	112455	242528	129487	112235	241722	99.55	99.80	99.67
3	Andhra Pradesh	Andhra Pradesh, Board of Secondary Education	133324	99986	233310	132805	99654	232459	129114	98151	227265	97.22	98.49	97.77
4	Assam	Board of Secondary Education, Assam	41670	40425	82095	41225	40069	81294	37032	35186	72218	89.83	87.81	88.84
5		Bihar School Examination Board, Patna **	13100	7475	20575	13100	7475	20575	11591	6408	17999	88.48	85.73	87.48
6	Bihar	Bihar Sanskrit Shiksha Board, Patna												
7		Bihar State Madrasa Education Board, Vidyapati Marg, Patna	2898	7607	10505	2743	7432	10175	2651	7282	9933	96.65	97.98	97.62
8	1	Chhattisgarh Board of Secondary Education	38071	32079	70150	37362	31789	69151	26620	26751	53371	71.25	84.15	77.18
9		Chhattisgarh Madarsa Board, Raipur												
10		Chhattisgarh Sanskriti Vidya Mandalam, Raipur	421	264	685	421	264	685	376	237	613	89.31	89.77	89.49
11	Goa	Goa Board of Secondary & Higher Secondary Education	83	89	172	83	89	172	81	88	169	97.59	98.88	98.26
12	Gujarat	Gujarat Secondary & Higher Secondary Education Board	134804	90283	225087	134539	90060	224599	121284	85174	206458	90.15	94.57	91.92
13	Haryana	Board of School Education Haryana	84827	58159	142986	83030	57115	140145	80101	55860	135961	96.47	97.80	97.01
14	Himachal Pradesh	Himachal Pradesh Board of School Education	12394	9444	21838	12313	9398	21711	10544	8551	19095	85.63	90.99	87.95
15	Jammu and Kashmir	Jammu and Kashmir Board of School Education	31712	24191	55903	31712	24191	55903	26327	21613	47940	83.02	89.34	85.76
16	Jharkhand	Jharkhand Academic Council, Ranchi	40567	37487	78054	36873	34632	71505	34528	32792	67320	93.64	94.69	94.15
17	Karnataka	Karnataka School Examination And Assessment Board	151339	124090	275429	150448	123500	273948	129904	116567	246471	86.34	94.39	89.97
18	Kerala	Kerala Board For Public Examination	15300	12891	28191	15293	12885	28178	15290	12878	28168	99.98	99.95	99.96
19		Board of Secondary Education Madhya Pradesh, Bhopal	208010	145536	353546	203830	143739	347569	121362	103676	225038	59.54	72.13	64.75
20	Madhya Pradesh	Maharshi Patanjali Sanskrit Sansthan,Bhopal(Madhya Pradesh)	3864	1534	5398	3686	1464	5150	2710	1078	3788	73.52	73.63	73.55
21		Maharshi Sandipani Rashtriya veda Sanskrit Shiksha Board, Ujjain	104	0	104	103	0	103	94	0	94	91.26		91.26

										ATION- 2024				
					Ta	ble 7 - Exar				School - All (Categories			
Sl. No.	State	Name of the Board			1			Number of	Students					
S1. INU.	State	Name of the Board		Registered			Appeared				Passe	d		
			(Reg	gular +Priva	te)	(Reg	gular +Priva	te)	Annual (inc	cluding suppl	lementary)	Pas	s Percenta	ge
			Boys	Girls	Total	Boys	Girls	Total	Boys	Girls	Total	Boys	Girls	Total
22	Maharashtra	Maharashtra State Board of Secondary & Higher	248660	188352	437012	246950	187142	434092	230376	181033	411409	93.29	96.74	94.77
	Manarashtra	Secondary Education	246000	100332	43/012	240930	10/142	434092	230370	161033	411409	93.29	90.74	94.77
23	Manipur	Board of Secondary Education, Manipur	13941	13340	27281	13895	13307	27202	13747	13168	26915	98.93	98.96	98.94
24	Meghalaya	Meghalaya Board of School Education												
25	Mizoram	Mizoram Board of School Education	3731	3679	7410	3644	3622	7266	3031	3026	6057	83.18	83.55	83.36
26	Nagaland	Nagaland Board of School Education	7796	8269	16065	7630	8150	15780	6148	6986	13134	80.58	85.72	83.23
27	New Delhi	Rashtriya Sanskrit Sansthan New delhi	405	160	565	367	134	501	315	113	428	85.83	84.33	85.43
28		Delhi Board of School Education (DBSE)												
29	Odisha	Board of Secondary Education, Odisha	16928	15344	32272	16217	14561	30778	15895	14316	30211	98.01	98.32	98.16
30	Punjab	Punjab School Education Board	45401 295353	32703 176488	78104 471841	44706 291100	32394 174894	77100 465994	43213 274241	31874 168501	75087 442742	96.66 94.21	98.39 96.34	97.39 95.01
31	Rajasthan	Board of Secondary Education, Rajasthan Banasthali Vidyapith , Rajasthan#	295353	504	526	291100	504	463994 526	274241	501	523	100.00	96.34	95.01
33	Tamil Nadu	State Board of School Education, Tamil Nadu	141904	116995	258899	141554	116820	258374	136514	115223	251737	96.44	98.63	97.43
		· · · · · · · · · · · · · · · · · · ·												
34	Telangana	Directorate of Government Examination, Telangana	138761	111980	250741	137041	110923	247964	123962	104603	228565	90.46	94.30	92.18
35	Tripura	Tripura Board of Secondary Education												
36		Madhyamik Shiksha Parishad Uttar Pradesh	1029020	888861	1917881	919286	835496	1754782	809161	795099	1604260	88.02	95.16	91.42
37		Aligarh Muslim University Board of Secondary &												
37	Uttar Pradesh	Sr.Secondary Education												
38	Ottar Frauesii	U.P. Dayalbag Education Institute	37	23	60	37	23	60	36	23	59	97.30	100.00	98.33
39		UP Board of Secondary Sanskrit Education	2852	1205	4057	2852	1205	4057	2278	951	3229	79.87	78.92	79.59
40		U.P. Board of Madrasa Education (mats)	25961	29604	55565	18755	21425	40180	17681	20546	38227	94.27	95.90	95.14
41		Uttarakhand Board of School Education	20158	14277	34435	19215	13903	33118	17942	13534	31476	93.37	97.35	95.04
42	H44analdaar 3	Uttarakhand Sanskriti Shiksha Parishad	92	3	95	89	3	92	69	3	72	77.53	100.00	78.26
43	Uttarakhand	Bhartiya Shiksha Board, Haridwar												
44		Madarsa Education Board, Dehradun												
45	West Bengal	West Bengal Board of Secondary Education												
46	West Bengal	West Bengal Board of Madrasah Education ##	426	122	548	363	94	457	344	88	432	94.77	93.62	94.53
		Total	4063279	3153449	7216728	3915571	3074950	6990521	3529305	2908754	6438059	90.14	94.60	92.10

^{##} Figures pertains to 'ALIM' and 'High Madarsa' as both are equivalent to High School Examination.

[#] The Institute is mainly meant for Women, Boys enrolment pertains to wards of the staff.

					RES	SULTS OF SEC	CONDARY EXA	MINATION- 2	2024		
					Table	8- Examination	n Results - Priv	ate Un-Aided S	chool		
						Nı	ımber of Studei	nts			
Sl. No.	State	Name of the Board				Out of the Tota	al, Number of S	tudents passed	Paraantaga of	Students passe	d with marks
			Total Nu	nber of Student	s Passed		with marks		1 el centage of		a with marks
							60% & above			60% & above	
			Boys	Girls	Total	Boys	Girls	Total	Boys	Girls	Total
1	Central	Central Board of Secondary Education, New Delhi	955234	714639	1669873	648790	566502	1215292	67.92	79.27	72.78
2	Centrai	Council for the Indian School Certificate Examinations, New Delhi	129487	112235	241722	112771	103129	215900	87.09	91.89	89.32
3	Andhra Pradesh	Andhra Pradesh, Board of Secondary Education	129114	98151	227265	111610	91272	202882	86.44	92.99	89.27
4	Assam	Board of Secondary Education, Assam	37032	35186	72218	22104	20232	42336	59.69	57.50	58.62
5		Bihar School Examination Board, Patna **	11591	6408	17999	5962	2322	8284	51.44	36.24	46.02
6	Bihar	Bihar Sanskrit Shiksha Board, Patna									
7	ыпаг	Bihar State Madrasa Education Board, Vidyapati Marg, Patna	2651	7282	9933	537	1452	1989	20.26	19.94	20.02
8		Chhattisgarh Board of Secondary Education	26620	26751	53371	13254	17399	30653	49.79	65.04	57.43
9	Chhattisgarh	Chhattisgarh Madarsa Board, Raipur									
10	,	Chhattisgarh Sanskriti Vidya Mandalam, Raipur	376	237	613						
11	Goa	Goa Board of Secondary & Higher Secondary Education	81	88	169	60	74	134	74.07	84.09	79.29
12	Gujarat	Gujarat Secondary & Higher Secondary Education Board	121284	85174	206458	87682	69402	157084	72.29	81.48	76.09
13	Haryana	Board of School Education Haryana	80101	55860	135961	62649	49419	112068	78.21	88.47	82.43
14	Himachal Pradesh	Himachal Pradesh Board of School Education	10544	8551	19095	10080	8457	18537	95.60	98.90	97.08
15	Jammu and Kashmir	Jammu and Kashmir Board of School Education	26327	21613	47940	21281	19449	40730	80.83	89.99	84.96
16	Jharkhand	Jharkhand Academic Council, Ranchi	34528	32792	67320	22003	21599	43602	63.73	65.87	64.77
17	Karnataka	Karnataka School Examination And Assessment Board	129904	116567	246471	73030	86584	159614	56.22	74.28	64.76
18	Kerala	Kerala Board For Public Examination	15290	12878	28168	10623	10479	21102	69.48	81.37	74.91
19		Board of Secondary Education Madhya Pradesh, Bhopal	121362	103676	225038	72545	75844	148389	59.78	73.15	65.94
20	Madhya Pradesh	Maharshi Patanjali Sanskrit Sansthan,Bhopal(Madhya Pradesh)	2710	1078	3788	1692	729	2421	62.44	67.63	63.91
21		Maharshi Sandipani Rashtriya veda Sanskrit Shiksha Board, Ujjain	94	0	94	43	0	43	45.74		45.74

						SULTS OF SEC					
					Table	8- Examinatio			chool		
GI N	G	V 01 D 1					mber of Studen				
Sl. No.	State	Name of the Board	Total Nu	nber of Studen	ts Passed	Out of the Tota	l, Number of St with marks	udents passed	Percentage of	Students passed	l with marks
			100011101	not of States			60% & above			60% & above	
			Boys	Girls	Total	Boys	Girls	Total	Boys	Girls	Total
22	Maharashtra	Maharashtra State Board of Secondary & Higher Secondary Education	230376	181033	411409	165615	144469	310084	71.89	79.80	75.37
23	Manipur	Board of Secondary Education, Manipur	13747	13168	26915	10991	10819	21810	79.95	82.16	81.03
24	Meghalaya	Meghalaya Board of School Education					·				
25	Mizoram	Mizoram Board of School Education	3031	3026	6057	1389	1577	2966	45.83	52.12	48.97
26	Nagaland	Nagaland Board of School Education	6148	6986	13134	3689	4936	8625	60.00	70.66	65.67
27	New Delhi	Rashtriya Sanskrit Sansthan New delhi	315	113	428	48	7	55	15.24	6.19	12.85
28	riew Delini	Delhi Board of School Education (DBSE)									
29	Odisha	Board of Secondary Education, Odisha	15895	14316	30211	6779	7057	13836	42.65	49.29	45.80
30	Punjab	Punjab School Education Board	43213	31874	75087	31820	27884	59704	73.64	87.48	79.51
31	Rajasthan	Board of Secondary Education, Rajasthan	274241	168501	442742	176353	128554	304907	64.31	76.29	68.87
32		Banasthali Vidyapith , Rajasthan#	22	501	523	14	377	391	63.64	75.25	74.76
33	Tamil Nadu	State Board of School Education, Tamil Nadu	136514	115223	251737	114249	106918	221167	83.69	92.79	87.86
34	Telangana	Directorate of Government Examination, Telangana	123962	104603	228565						
35	Tripura	Tripura Board of Secondary Education									
36		Madhyamik Shiksha Parishad Uttar Pradesh	809161	795099	1604260	573067	672039	1245106	70.82	84.52	77.61
37	The D. L. I.	Aligarh Muslim University Board of Secondary & Sr.Secondary Education									
38	Uttar Pradesh	U.P. Dayalbag Education Institute	36	23	59	27	18	45	75.00	78.26	76.27
39		UP Board of Secondary Sanskrit Education	2278	951	3229	2177	929	3106	95.57	97.69	96.19
40		U.P. Board of Madrasa Education (mats)	17681	20546	38227	6941	10243	17184	39.26	49.85	44.95
41		Uttarakhand Board of School Education	17942	13534	31476	6672	7634	14306	37.19	56.41	45.45
42	Titte 1 de d	Uttarakhand Sanskriti Shiksha Parishad	69	3	72	2	0	2	2.90	0.00	2.78
43	Uttarakhand	Bhartiya Shiksha Board, Haridwar									
44		Madarsa Education Board, Dehradun									
45	West Bengal	West Bengal Board of Secondary Education									
46	West Bengal	West Bengal Board of Madrasah Education ##	344	88	432						
		Total	3529305	2908754	6438059	2376549	2267805	4644354	67.34	77.96	72.14

^{##} Figures pertains to 'ALIM' and 'High Madarsa' as both are equivalent to High School Examination.

[#] The Institute is mainly meant for Women, Boys enrolment pertains to wards of the staff.

							ULTS OF SI							
						Table	9 - Examin	ation Resul		All Categorie	es			
Sl. No.	State	Name of the Board		D 1 . 1				Number of	Students			,		
				Registered gular +Priva	te)	(Re	Appeared gular +Priva	ite)			Passe			
			Boys	Girls	Total	Boys	Girls	Total	Annual (inc	cluding supp Girls	lementary) Total	Bovs Pas	s Percentag Girls	ge Total
1		Central Board of Secondary Education, New Delhi	83463	68143	151606	82934	67818	150752	80688	66384	147072	97.29	97.89	97.56
2	Central	Council for the Indian School Certificate Examinations, New Delhi												
3	Andhra Pradesh	Andhra Pradesh, Board of Secondary Education												
4	Assam	Board of Secondary Education, Assam												
5		Bihar School Examination Board, Patna **												
6	Bihar	Bihar Sanskrit Shiksha Board, Patna												
7		Bihar State Madrasa Education Board, Vidyapati Marg, Patna												
8		Chhattisgarh Board of Secondary Education												
9	Chhattisgarh	Chhattisgarh Madarsa Board, Raipur	78	80	158	77	74	151	46	46	92	59.74	62.16	60.93
10		Chhattisgarh Sanskriti Vidya Mandalam, Raipur												
11	Goa	Goa Board of Secondary & Higher Secondary Education	274	96	370	274	96	370	80	26	106	29.20	27.08	28.65
12	Gujarat	Gujarat Secondary & Higher Secondary Education Board	1121	1332	2453	1116	1318	2434	1047	1268	2315	93.82	96.21	95.11
13	пагуана	Board of School Education Haryana												
14	Himachal Pradesh	Himachal Pradesh Board of School Education												
15	Jammu and Kashmir	Jammu and Kashmir Board of School Education												
16	Jharkhand	Jharkhand Academic Council, Ranchi	11856	14004	25860	10767	13259	24026	10059	12735	22794	93.42	96.05	94.87
17	Karnataka	Karnataka School Examination And Assessment Board												
18	Kerala	Kerala Board For Public Examination												
19		Board of Secondary Education Madhya Pradesh, Bhopal												
20	Madhya Pradesh	Maharshi Patanjali Sanskrit Sansthan,Bhopal(Madhya Pradesh)												
21		Maharshi Sandipani Rashtriya veda Sanskrit Shiksha Board, Ujjain	4	0	4	4	0	4	3	0	3	75.00		75.00

										TION- 2024				
						Table				All Categorie	s			
Sl. No.	State	Name of the Board]	Number of	Students					
SI. No.	State	Name of the Board		Registered			Appeared				Passeo	i		
			(Reg	gular +Priva	te)	(Reg	gular +Priva	ite)	Annual (inc	luding suppl	ementary)	Pas	s Percentag	e
			Boys	Girls	Total	Boys	Girls	Total	Boys	Girls	Total	Boys	Girls	Total
22	Maharashtra	Maharashtra State Board of Secondary & Higher	1331	694	2025	1294	684	1978	1232	661	1893	95.21	96.64	95.70
22	Manarashtra	Secondary Education	1331	034	2023	1234	004	1976	1232	001	1073	93.21	90.04	93.70
23	Manipur	Board of Secondary Education, Manipur												
24	Meghalaya	Meghalaya Board of School Education	21632	29680	51312	21211	29177	50388	12078	16802	28880	56.94	57.59	57.32
25	Mizoram	Mizoram Board of School Education	1002	1263	2265	980	1232	2212	792	954	1746	80.82	77.44	78.93
26	Nagaland	Nagaland Board of School Education Rashtriya Sanskrit Sansthan New delhi												
27	New Delhi	Delhi Board of School Education (DBSE)												
29	Odisha	Board of Secondary Education, Odisha												
30	Punjab	Puniab School Education Board												
31	v	Board of Secondary Education, Rajasthan	1210	721	1931	1049	623	1672	429	290	719	40.90	46.55	43.00
32	Rajasthan	Banasthali Vidyapith , Rajasthan#												
33	Tamil Nadu	State Board of School Education, Tamil Nadu												
34	Telangana	Directorate of Government Examination, Telangana	39690	64994	104684	39417	64454	103871	36943	61081	98024	93.72	94.77	94.37
35	Tripura	Tripura Board of Secondary Education												
36		Madhyamik Shiksha Parishad Uttar Pradesh	7928	4074	12002	6763	3622	10385	4355	2650	7005	64.39	73.16	67.45
37		Aligarh Muslim University Board of Secondary &	854	672	1526	854	672	1526	803	644	1447	94.03	95.83	94.82
	Uttar Pradesh	Sr.Secondary Education	634	072	1320	634	072	1320	803	044	144/	94.03	93.83	94.62
38	Ottar Frauesii	U.P. Dayalbag Education Institute												
39		UP Board of Secondary Sanskrit Education												
40		U.P. Board of Madrasa Education (mats)												
41		Uttarakhand Board of School Education												
42	Titte and the control of	Uttarakhand Sanskriti Shiksha Parishad												
43	Uttarakhand	Bhartiya Shiksha Board, Haridwar	40	56	96	40	56	96	40	56	96	100.00	100.00	100.00
44		Madarsa Education Board, Dehradun	304	435	739	304	435	739	197	372	569	64.80	85.52	77.00
45	West Bengal	West Bengal Board of Secondary Education												
46		West Bengal Board of Madrasah Education ##												
		Total	170787	186244	357031	167084	183520	350604	148792	163969	312761	89.05	89.35	89.21
Made **	D 2 - 4 1 1 1	tes are not provided. Hence Appreared candidates												

^{##} Figures pertains to 'ALIM' and 'High Madarsa' as both are equivalent to High School Examination.

[#] The Institute is mainly meant for Women, Boys enrolment pertains to wards of the staff.

					RES	ULTS OF SEC	ONDARY EXA	MINATION- 2	2024		
					Table		on Results - Ot		gories		
Sl. No.	State	Name of the Board					mber of Studer				
S1. No.	State	Name of the Board	T-4-1 N		Dd		Fotal, Number		Percentage of	Students passed	l with marks
			I otal Nui	mber of Studen	ts Passed	pa	ssed with mark	KS .		60% & above	
			Boys	Girls	Total	Boys	Girls	Total	Boys	Girls	Total
1	Control	Central Board of Secondary Education, New Delhi	80688	66384	147072	60571	53600	114171	75.07	80.74	77.63
2	Central	Council for the Indian School Certificate Examinations, New Delhi									
3	Andhra Pradesh	Andhra Pradesh, Board of Secondary Education									
4	Assam	Board of Secondary Education, Assam									
5		Bihar School Examination Board, Patna **									
6	Bihar	Bihar Sanskrit Shiksha Board, Patna									
7	Dinai	Bihar State Madrasa Education Board, Vidyapati Marg, Patna									
8		Chhattisgarh Board of Secondary Education									
9	Chhattisgarh	Chhattisgarh Madarsa Board, Raipur	46	46	92	17	10	27	36.96	21.74	29.35
10]	Chhattisgarh Sanskriti Vidya Mandalam, Raipur									
11	Goa	Goa Board of Secondary & Higher Secondary Education	80	26	106	0	0	0	0.00	0.00	0.00
12	Gujarat	Gujarat Secondary & Higher Secondary Education Board	1047	1268	2315	772	968	1740	73.73	76.34	75.16
13	Haryana	Board of School Education Haryana									
14	Himachal Pradesh	Himachal Pradesh Board of School Education									
15	Jammu and Kashmir	Jammu and Kashmir Board of School Education									
16	Jharkhand	Jharkhand Academic Council, Ranchi	10059	12735	22794	6095	9210	15305	60.59	72.32	67.14
17	Karnataka	Karnataka School Examination And Assessment Board									
18	Kerala	Kerala Board For Public Examination									
19		Board of Secondary Education Madhya Pradesh, Bhopal									
20	Madhya Pradesh	Maharshi Patanjali Sanskrit Sansthan,Bhopal(Madhya Pradesh)									
21		Maharshi Sandipani Rashtriya veda Sanskrit Shiksha Board, Ujjain	3	0	3	1	0	1	33.33		33.33

							ONDARY EXA				
					Table		on Results - Ot		gories		
Sl. No.	State	Name of the Board					mber of Studer		ı		
S1. NO.	State	Name of the Board	Total Num	ber of Student	e Passad		Total, Number of ssed with mark		Percentage of	Students passed	d with marks
			Total Null	iber of Students	s i asseu		60% & above	KS .		60% & above	
			Boys	Girls	Total	Boys	Girls	Total	Boys	Girls	Total
22	Maharashtra	Maharashtra State Board of Secondary & Higher	1232	661	1893	661	453	1114	53.65	68.53	58.85
22	Manarashtra	Secondary Education	1232	001	1893	001	433	1114	33.03	08.55	38.83
23	Manipur	Board of Secondary Education, Manipur									
24	Meghalaya	Meghalaya Board of School Education	12078	16802	28880	2038	3054	5092	16.87	18.18	17.63
25	Mizoram	Mizoram Board of School Education	792	954	1746	354	470	824	44.70	49.27	47.19
26	Nagaland	Nagaland Board of School Education									
27	New Delhi	Rashtriya Sanskrit Sansthan New delhi									
28	01:1	Delhi Board of School Education (DBSE)									
30	Odisha Punjab	Board of Secondary Education, Odisha Puniab School Education Board									
31		Board of Secondary Education, Rajasthan	429	290	719	37	35	72	8.62	12.07	10.01
32	Rajasthan	Banasthali Vidyapith , Rajasthan#	,		, , ,			,_	0.02	32.07	
33	Tamil Nadu	State Board of School Education, Tamil Nadu									
34	Telangana	Directorate of Government Examination, Telangana	36943	61081	98024						
35	Tripura	Tripura Board of Secondary Education									
36		Madhyamik Shiksha Parishad Uttar Pradesh	4355	2650	7005	1742	1459	3201	40.00	55.06	45.70
27		Aligarh Muslim University Board of Secondary &	902	644	1447	616	487	1103	76.71	75.60	76.22
37	Uttar Pradesh	Sr.Secondary Education	803	044	1447	616	467	1103	/6./1	75.62	76.23
38	Ottar Pradesii	U.P. Dayalbag Education Institute									
39		UP Board of Secondary Sanskrit Education									
40		U.P. Board of Madrasa Education (mats)									
41		Uttarakhand Board of School Education									
42	T 11 1	Uttarakhand Sanskriti Shiksha Parishad									
43	Uttarakhand	Bhartiya Shiksha Board, Haridwar	40	56	96	36	56	92	90.00	100.00	95.83
44		Madarsa Education Board, Dehradun	197	372	569	41	40	81	20.81	10.75	14.24
45	West Rengal	West Bengal Board of Secondary Education									
46	— West Bengal	West Bengal Board of Madrasah Education ##									
		Total	148792	163969	312761	72981	69842	142823	49.05	42.59	45.67
NT 4 dede	D ' 4 1 1'1	tes are not provided. Hence Appreared candidates	-	-						-	

^{##} Figures pertains to 'ALIM' and 'High Madarsa' as both are equivalent to High School Examination.

[#] The Institute is mainly meant for Women, Boys enrolment pertains to wards of the staff.

								ONDARY EX						
					Table 11-	Examination		Over ALL M mber of Stud		wise - Scl	heduled Ca	iste		
Sl. No.	State	Name of the Board									Passe	ed		
51. 110.	State	Name of the Board	(R	Registered egular +Priv	ate)		Appeared gular +Priv	ate)	4	ual (includ	lina			
			(- g	,	(,	,		plementar		Pass	S Percenta	age
			Boys	Girls	Total	Boys	Girls	Total	Boys	Girls	Total	Boys	Girls	Total
1		Central Board of Secondary Education, New Delhi	115666	90805	206471	114796	90323	205119	103457	83631	187088	90.12	92.59	91.21
2	Central	Council for the Indian School Certificate Examinations,New Delhi	8207	6867	15074	8172	6855	15027	8115	6828	14943	99.30	99.61	99.44
3	Andhra Pradesh	Andhra Pradesh, Board of Secondary Education	82791	75585	158376	80878	74109	154987	65918	64759	130677	81.50	87.38	84.31
4	Assam	Board of Secondary Education, Assam	17603	20742	38345	17331	20434	37765	13543	15483	29026	78.14	75.77	76.86
5		Bihar School Examination Board, Patna **	128625	133359	261984	128625	133359	261984	106122	101672	207794	82.50	76.24	79.32
6	Bihar	Bihar Sanskrit Shiksha Board, Patna			3694			3694			3187			86.28
7		Bihar State Madrasa Education Board, Vidyapati Marg, Patna	10	24	34	10	24	34	9	21	30	90.00	87.50	88.24
8		Chhattisgarh Board of Secondary Education	23266	27887	51153	22588	27462	50050	14856	20646	35502	65.77	75.18	70.93
9	- Canalitasgara	Chhattisgarh Madarsa Board, Raipur												
10		Chhattisgarh Sanskriti Vidya Mandalam, Raipur	82	48	130	82	48	130	72	40	112	87.80	83.33	86.15
11	Goa	Goa Board of Secondary & Higher Secondary Education	167	216	383	167	216	383	159	204	363	95.21	94.44	94.78
12	Gujarat	Gujarat Secondary & Higher Secondary Education Board	26641	23770	50411	26427	23553	49980	20836	20183	41019	78.84	85.69	82.07
13	Haryana	Board of School Education Haryana	47007	47534	94541	46004	46678	92682	42478	44284	86762	92.34	94.87	93.61
14	Himachal Pradesh	Himachal Pradesh Board of School Education	13728	13636	27364	13627	13550	27177	9151	9744	18895	67.15	71.91	69.53
15	Jammu and Kashmir	Jammu and Kashmir Board of School Education	10228	8321	18549	10228	8321	18549	5826	5455	11281	56.96	65.56	60.82
16	Jharkhand	Jharkhand Academic Council, Ranchi	8442	9361	17803	7386	8407	15793	6772	7552	14324	91.69	89.83	90.70
17	Karnataka	Karnataka School Examination And Assessment Board	92748	89516	182264	91609	88630	180239	63409	72859	136268	69.22	82.21	75.60
18	Kerala	Kerala Board For Public Examination	20164	19584	39748	20152	19569	39721	20124	19551	39675	99.86	99.91	99.88
19		Board of Secondary Education Madhya Pradesh, Bhopal	96581	87474	184055	93966	86030	179996	45820	48686	94506	48.76	56.59	52.50
20	Madhya Pradesh	Maharshi Patanjali Sanskrit Sansthan,Bhopal(Madhya Pradesh)	534	333	867	507	322	829	376	230	606	74.16	71.43	73.10
21	Madhya Pradesh	Maharshi Sandipani Rashtriya veda Sanskrit Shiksha Board, Ujjain												

						RESULT	S OF SECO	ONDARY EX	KAMINAT	ON- 2024				
					Table 11-	Examination		Over ALL M		wise - Scl	heduled Ca	ıste		
							Nui	mber of Stud	lents					
Sl. No.	State	Name of the Board		Registered			Appeared				Passe	ed		
			(Re	egular +Priv	rate)	(Reg	gular +Priva	ate)		ual (includ plementar	0	Pass	Percenta	ige
			Boys	Girls	Total	Boys	Girls	Total	Boys	Girls	Total	Boys	Girls	Total
22	Maharashtra	Maharashtra State Board of Secondary & Higher Secondary Education	120069	107824	227893	118823	106870	225693	105752	100666	206418	89.00	94.19	91.46
23	Manipur	Board of Secondary Education, Manipur	975	927	1902	974	924	1898	956	910	1866	98.15	98.48	98.31
24	Meghalaya	Meghalaya Board of School Education	121	140	261	121	139	260	77	92	169	63.64	66.19	65.00
25	Mizoram	Mizoram Board of School Education	10	14	24	10	14	24	8	10	18	80.00	71.43	75.00
26	Nagaland	Nagaland Board of School Education	117	180	297	114	177	291	72	137	209	63.16	77.40	71.82
27	N D. II. !	Rashtriya Sanskrit Sansthan New delhi	39	39	78	30	31	61	25	25	50	83.33	80.65	81.97
28	New Delhi	Delhi Board of School Education (DBSE)	261	290	551	261	290	551	261	290	551	100.00	100.00	100.00
29	Odisha	Board of Secondary Education, Odisha	52438	53261	105699	50953	51922	102875	49200	50681	99881	96.56	97.61	97.09
30	Punjab	Punjab School Education Board	71848	67931	139779	69780	66317	136097	66666	64777	131443	95.54	97.68	96.58
31	Rajasthan	Board of Secondary Education, Rajasthan	109796	100410	210206	106639	98404	205043	98826	91633	190459	92.67	93.12	92.89
32	- Tajustnun	Banasthali Vidyapith , Rajasthan#	4	27	31	4	27	31	4	27	31	100.00	100.00	100.00
33	Tamil Nadu	State Board of School Education, Tamil Nadu	109634	110643	220277	105936	108797	214733	88197	99620	187817	83.25	91.57	87.47
34	Telangana	Directorate of Government Examination, Telangana	50757	48122	98879	50050	47541	97591	41878	42837	84715	83.67	90.11	86.81
35	Tripura	Tripura Board of Secondary Education	3535	3854	7389	3535	3854	7389	3266	3643	6909	92.39	94.53	93.50
36		Madhyamik Shiksha Parishad Uttar Pradesh	380938	335492	716430	346838	317114	663952	287165	286805	573970	82.80	90.44	86.45
37		Aligarh Muslim University Board of Secondary & Sr.Secondary Education	18	11	29	18	11	29	18	11	29	100.00	100.00	100.00
38	Uttar Pradesh	U.P. Dayalbag Education Institute	19	26	45	19	26	45	19	26	45	100.00	100.00	100.00
39		UP Board of Secondary Sanskrit Education	2150	1259	3409	2150	1259	3409	1648	1033	2681	76.65	82.05	78.64
40		U.P. Board of Madrasa Education (mats)												
41		Uttarakhand Board of School Education	15490	16185	31675	14783	15723	30506	13265	14883	28148	89.73	94.66	92.27
42	Uttarakhand	Uttarakhand Sanskriti Shiksha Parishad	21	11	32	13	7	20	9	7	16	69.23	100.00	80.00
43	Ottaraknand	Bhartiya Shiksha Board, Haridwar	2	2	4	2	2	4	2	2	4	100.00	100.00	100.00
44		Madarsa Education Board, Dehradun												
45	West Rengel	West Bengal Board of Secondary Education	111379	137451	248830	110810	135549	246359	94152	104455	198607	84.97	77.06	80.62
46	West Rengel	West Bengal Board of Madrasah Education ##												
		Total	1722111	1639161	3364966	1664418	1602888	3271000	1378509	1384398	2766094	82.82	86.37	84.56

^{##} Figures pertains to 'ALIM' and 'High Madarsa' as both are equivalent to High School Examination.

[#] The Institute is mainly meant for Women, Boys enrolment pertains to wards of the staff.

				Table		LTS OF SECON				te	
Sl. No.	State	Name of the Board	Total Nu	mber of Studen	ts Passed		al, Number of S with marks	tudents passed		of Students pa marks	assed with
							60% & above			60% & above	
		Central Board of Secondary Education, New Delhi	Boys 103457	Girls 83631	Total 187088	Boys 57690	Girls 52480	Total 110170	Boys 55.76	Girls 62.75	Total 58.89
1	Central	Council for the Indian School Certificate	103437	83031	18/088	3/090	32480	110170	33.76	62.73	38.89
2		Examinations,New Delhi	8115	6828	14943	6589	5935	12524	81.20	86.92	83.81
3	Andhra Pradesh	Andhra Pradesh, Board of Secondary Education	65918	64759	130677	32931	40933	73864	49.96	63.21	56.52
4	Assam	Board of Secondary Education, Assam	13543	15483	29026	3574	3780	7354	26.39	24.41	25.34
5		Bihar School Examination Board, Patna **	106122	101672	207794	31624	19850	51474	29.80	19.52	24.77
6	Bihar	Bihar Sanskrit Shiksha Board, Patna			3187			2750			86.29
7		Bihar State Madrasa Education Board, Vidyapati Marg, Patna	9	21	30	0	1	1	0.00	4.76	3.33
8		Chhattisgarh Board of Secondary Education	14856	20646	35502	5382	9206	14588	36.23	44.59	41.09
9		Chhattisgarh Madarsa Board, Raipur									
10		Chhattisgarh Sanskriti Vidya Mandalam, Raipur	72	40	112						
11	Goa	Goa Board of Secondary & Higher Secondary Education	159	204	363	78	111	189	49.06	54.41	52.07
12	Gujarat	Gujarat Secondary & Higher Secondary Education Board	20836	20183	41019	11714	13488	25202	56.22	66.83	61.44
13	Haryana	Board of School Education Haryana	42478	44284	86762	24915	31806	56721	58.65	71.82	65.38
14	Himachal Pradesh	Himachal Pradesh Board of School Education	9151	9744	18895	7199	8677	15876	78.67	89.05	84.02
15	Jammu and Kashmir	Jammu and Kashmir Board of School Education	5826	5455	11281						
16	Jharkhand	Jharkhand Academic Council, Ranchi	6772	7552	14324	3809	3958	7767	56.25	52.41	54.22
17	Karnataka	Karnataka School Examination And Assessment Board	63409	72859	136268	22419	35521	57940	35.36	48.75	42.52
18	Kerala	Kerala Board For Public Examination	20124	19551	39675	4989	8106	13095	24.79	41.46	33.01
19		Board of Secondary Education Madhya Pradesh, Bhopal	45820	48686	94506	21189	25880	47069	46.24	53.16	49.81
20	Madhya Pradesh	Maharshi Patanjali Sanskrit Sansthan,Bhopal(Madhya Pradesh)	376	230	606	233	147	380	61.97	63.91	62.71
21		Maharshi Sandipani Rashtriya veda Sanskrit Shiksha Board, Ujjain									

						LTS OF SECON					
				Table	12- Examinati	ion Results - Ov		ement wise - So	cheduled Cast	te	
							er of Students		D	- C C t 1 t	
Sl. No.	State	Name of the Board				Out of the Tota	with marks	tudents passed	Percentage	of Students pa marks	issea with
			Total Nur	nber of Student	s Passed		***************************************				
							60% & above		(60% & above	
			Boys	Girls	Total	Boys	Girls	Total	Boys	Girls	Total
22	Maharashtra	Maharashtra State Board of Secondary & Higher Secondary Education	105752	100666	206418	62909	72283	135192	59.49	71.80	65.49
23	Manipur	Board of Secondary Education, Manipur	956	910	1866	815	762	1577	85.25	83.74	84.51
24	Meghalaya	Meghalaya Board of School Education	77	92	169	19	32	51	24.68	34.78	30.18
25	Mizoram	Mizoram Board of School Education	8	10	18	6	4	10	75.00	40.00	55.56
26	Nagaland	Nagaland Board of School Education	72	137	209	31	79	110	43.06	57.66	52.63
27	New Delhi	Rashtriya Sanskrit Sansthan New delhi	25	25	50	2	2	4	8.00	8.00	8.00
28	New Dellii	Delhi Board of School Education (DBSE)	261	290	551	260	290	550	99.62	100.00	99.82
29	Odisha	Board of Secondary Education, Odisha	49200	50681	99881	6056	8077	14133	12.31	15.94	14.15
30	Punjab	Punjab School Education Board	66666	64777	131443	38438	50755	89193	57.66	78.35	67.86
31	Raiasthan	Board of Secondary Education, Rajasthan	98826	91633	190459	46315	46351	92666	46.87	50.58	48.65
32	Rajasthan	Banasthali Vidyapith , Rajasthan#	4	27	31	4	15	19	100.00	55.56	61.29
33	Tamil Nadu	State Board of School Education, Tamil Nadu	88197	99620	187817	47628	69825	117453	54.00	70.09	62.54
34	Telangana	Directorate of Government Examination, Telangana	41878	42837	84715						
35	Tripura	Tripura Board of Secondary Education	3266	3643	6909	462	635	1097	14.15	17.43	15.88
36		Madhyamik Shiksha Parishad Uttar Pradesh	287165	286805	573970	172341	207381	379722	60.01	72.31	66.16
37		Aligarh Muslim University Board of Secondary & Sr.Secondary Education	18	11	29	15	9	24	83.33	81.82	82.76
38	Uttar Pradesh	U.P. Dayalbag Education Institute	19	26	45	11	21	32	57.89	80.77	71.11
39		UP Board of Secondary Sanskrit Education	1648	1033	2681	1592	999	2591	96.60	96.71	96.64
40		U.P. Board of Madrasa Education (mats)									
41		Uttarakhand Board of School Education	13265	14883	28148	2867	5533	8400	21.61	37.18	29.84
42	T144	Uttarakhand Sanskriti Shiksha Parishad	9	7	16	2	1	3	22.22	14.29	18.75
43	Uttarakhand	Bhartiya Shiksha Board, Haridwar	2	2	4	1	2	3	50.00	100.00	75.00
44		Madarsa Education Board, Dehradun									
45	West Descript	West Bengal Board of Secondary Education	94152	104455	198607	11038	9473	20511	11.72	9.07	10.33
46	- West Bengal	West Bengal Board of Madrasah Education ##									
		Total	1378509	1384398	2766094	625147	732408	1360305	45.35	52.90	49.18

^{##} Figures pertains to 'ALIM' and 'High Madarsa' as both are equivalent to High School Examination.

[#] The Institute is mainly meant for Women, Boys enrolment pertains to wards of the staff.

									RY EXAMI					
				T	able 13 - E	xaminatio		Governme Number o		ed Casteho	ol - Schedul	ed Caste		
CL N.	St. t.	Name of the Decord									Passe	ď		
Sl. No.	State	Name of the Board		egistered	4.5		Appeared	-4-1				<u> </u>		
			(Regu	ılar +Priva	te)	(Reg	ular +Priv	ate)		ual (includ oplementar		Pas	s Percenta	ge
			Boys	Girls	Total	Boys	Girls	Total	Boys	Girls	Total	Boys	Girls	Total
1		Central Board of Secondary Education, New Delhi	21832	21430	43262	21642	21293	42935	17570	18359	35929	81.18	86.22	83.68
2	Central	Council for the Indian School Certificate Examinations,New Delhi	11	14	25	11	14	25	11	14	25	100.00	100.00	100.00
3	Andhra Pradesh	Andhra Pradesh, Board of Secondary Education	64944	61324	126268	63202	59979	123181	49502	51402	100904	78.32	85.70	81.92
4	Assam	Board of Secondary Education, Assam	13331	16387	29718	13161	16170	29331	10314	12252	22566	78.37	75.77	76.94
5		Bihar School Examination Board, Patna **	120186	125989	246175	120186	125989	246175	98940	95911	194851	82.32	76.13	79.15
6	Bihar	Bihar Sanskrit Shiksha Board, Patna												
7		Bihar State Madrasa Education Board, Vidyapati Marg, Patna												
8		Chhattisgarh Board of Secondary Education	17036	23059	40095	16509	22717	39226	10895	16984	27879	65.99	74.76	71.07
9	- Chilattisgai ii	Chhattisgarh Madarsa Board, Raipur												
10		Chhattisgarh Sanskriti Vidya Mandalam, Raipur												
11	Goa	Goa Board of Secondary & Higher Secondary Education	9	13	22	9	13	22	8	12	20	88.89	92.31	90.91
12	Gujarat	Gujarat Secondary & Higher Secondary Education Board	1905	2299	4204	1874	2264	4138	1492	1973	3465	79.62	87.15	83.74
13	Haryana	Board of School Education Haryana	30892	36805	67697	30369	36250	66619	27668	34277	61945	91.11	94.56	92.98
14	Himachal Pradesh	Himachal Pradesh Board of School Education	11499	11954	23453	11410	11881	23291	7334	8244	15578	64.28	69.39	66.88
15	Jammu and Kashmir	Jammu and Kashmir Board of School Education	7141	6148	13289	7141	6148	13289	3538	3610	7148	49.54	58.72	53.79
16	Jharkhand	Jharkhand Academic Council, Ranchi	5830	6924	12754	5019	6149	11168	4545	5431	9976	90.56	88.32	89.33
17	Karnataka	Karnataka School Examination And Assessment Board	43948	47094	91042	43419	46669	90088	28771	37483	66254	66.26	80.32	73.54
18	Kerala	Kerala Board For Public Examination	8233	7863	16096	8229	7858	16087	8211	7853	16064	99.78	99.94	99.86
19		Board of Secondary Education Madhya Pradesh, Bhopal	62794	64620	127414	61122	63614	124736	29264	35000	64264	47.88	55.02	51.52
20	Madhya Pradesh	Maharshi Patanjali Sanskrit Sansthan,Bhopal(Madhya Pradesh)	17	25	42	17	25	42	5	11	16	29.41	44.00	38.10
21	Madhya Pradesh	Maharshi Sandipani Rashtriya veda Sanskrit Shiksha Board, Ujjain												

						RESUI	TS OF SE	CONDAF	RY EXAMIN	NATION- 2	024			
				T	able 13 - E	Examination				ed Casteho	ol - Schedule	ed Caste		
							1	Number of	Students					
Sl. No.	State	Name of the Board	R	Registered		1	Appeared				Passe	d		
			(Regi	ılar +Priva	te)	(Reg	ular +Priv	ate)		ual (includ	-	Pas	s Percenta	ge
			Boys	Girls	Total	Boys	Girls	Total	Boys	Girls	Total	Boys	Girls	Total
22	Maharashtra	Maharashtra State Board of Secondary & Higher Secondary Education	8095	8113	16208	8009	8025	16034	6639	7224	13863	82.89	90.02	86.46
23	Manipur	Board of Secondary Education, Manipur	193	214	407	192	212	404	176	201	377	91.67	94.81	93.32
24	Meghalaya	Meghalaya Board of School Education	0	10	10	0	10	10	0	7	7		70.00	70.00
25	Mizoram	Mizoram Board of School Education	1	1	2	1	1	2	1	1	2	100.00	100.00	100.00
26	Nagaland	Nagaland Board of School Education	37	48	85	36	46	82	15	28	43	41.67	60.87	52.44
27	Now Dolla	Rashtriya Sanskrit Sansthan New delhi												
28	New Delhi	Delhi Board of School Education (DBSE)	261	290	551	261	290	551	261	290	551	100.00	100.00	100.00
29	Odisha	Board of Secondary Education, Odisha	34261	34145	68406	33336	33444	66780	32167	32660	64827	96.49	97.66	97.08
30	Punjab	Punjab School Education Board	57850	57343	115193	56190	55935	112125	53867	54716	108583	95.87	97.82	96.84
31	Raiasthan	Board of Secondary Education, Rajasthan	67464	75797	143261	65312	74148	139460	61117	68908	130025	93.58	92.93	93.23
32	Rajasthan	Banasthali Vidyapith , Rajasthan#												
33	Tamil Nadu	State Board of School Education, Tamil Nadu	64360	66454	130814	61727	65014	126741	49311	58081	107392	79.89	89.34	84.73
34	Telangana	Directorate of Government Examination, Telangana	25872	17886	43758	25377	17548	42925	19208	14474	33682	75.69	82.48	78.47
35	Tripura	Tripura Board of Secondary Education	3535	3854	7389	3535	3854	7389	3266	3643	6909	92.39	94.53	93.50
36		Madhyamik Shiksha Parishad Uttar Pradesh	22337	31190	53527	21130	30096	51226	16814	26810	43624	79.57	89.08	85.16
37		Aligarh Muslim University Board of Secondary & Sr.Secondary Education												
38	Uttar Pradesh	U.P. Dayalbag Education Institute												
39		UP Board of Secondary Sanskrit Education	2	2	4	2	2	4	1	0	1	50.00	0.00	25.00
40		U.P. Board of Madrasa Education (mats)												
41		Uttarakhand Board of School Education	7884	10055	17939	7575	9804	17379	6851	9321	16172	90.44	95.07	93.05
42	- Uttarakhand	Uttarakhand Sanskriti Shiksha Parishad	1	0	1	0	0	0	0	0	0			
43		Bhartiya Shiksha Board, Haridwar												
44		Madarsa Education Board, Dehradun												
45	W P	West Bengal Board of Secondary Education												
46	West Bengal	West Bengal Board of Madrasah Education ##												
	Total			737350	1439111	686003	725462	1411465	547762	605180	1152942	79.85	83.42	81.68
3.7 . d.d. 33		and not unavided. House Annuaged and ideter one												

^{##} Figures pertains to 'ALIM' and 'High Madarsa' as both are equivalent to High School Examination.

[#] The Institute is mainly meant for Women, Boys enrolment pertains to wards of the staff.

				Table 1		LTS OF SECO		uled Castehool -		ste	
Sl. No.	State	Name of the Board	Total Nur	nber of Studen	ts Passed		al, Number of S with marks			of Students p marks	assed with
			ъ Т	G' I	70 ()	D.		T. ()			TD 4.1
1		Central Board of Secondary Education, New Delhi	Boys 17570	Girls 18359	Total 35929	Boys 5300	Girls 6580	Total 11880	Boys 30.17	Girls 35.84	Total 33.07
2	Central	Council for the Indian School Certificate Examinations, New Delhi	11	14	25	7	11	18	63.64	78.57	72.00
3	Andhra Pradesh	Andhra Pradesh, Board of Secondary Education	49502	51402	100904	20374	29875	50249	41.16	58.12	49.80
4	Assam	Board of Secondary Education, Assam	10314	12252	22566	2103	2421	4524	20.39	19.76	20.05
5		Bihar School Examination Board, Patna **	98940	95911	194851	28663	18425	47088	28.97	19.21	24.17
6	Bihar	Bihar Sanskrit Shiksha Board, Patna									
7		Bihar State Madrasa Education Board, Vidyapati Marg, Patna									
8		Chhattisgarh Board of Secondary Education	10895	16984	27879	3624	7042	10666	33.26	41.46	38.26
9		Chhattisgarh Madarsa Board, Raipur									
10		Chhattisgarh Sanskriti Vidya Mandalam, Raipur									
11	Goa	Goa Board of Secondary & Higher Secondary Education	8	12	20	1	7	8	12.50	58.33	40.00
12	Gujarat	Gujarat Secondary & Higher Secondary Education Board	1492	1973	3465	784	1332	2116	52.55	67.51	61.07
13	Haryana	Board of School Education Haryana	27668	34277	61945	14710	23824	38534	53.17	69.50	62.21
14	Himachal Pradesh	Himachal Pradesh Board of School Education	7334	8244	15578	5469	7193	12662	74.57	87.25	81.28
15	Jammu and Kashmir	Jammu and Kashmir Board of School Education	3538	3610	7148						
16	Jharkhand	Jharkhand Academic Council, Ranchi	4545	5431	9976	2371	2614	4985	52.17	48.13	49.97
17	Karnataka	Karnataka School Examination And Assessment Board	28771	37483	66254	9740	17634	27374	33.85	47.05	41.32
18	Kerala	Kerala Board For Public Examination	8211	7853	16064	1822	3067	4889	22.19	39.06	30.43
19		Board of Secondary Education Madhya Pradesh, Bhopal	29264	35000	64264	12474	17098	29572	42.63	48.85	46.02
20	Madhya Pradesh	Maharshi Patanjali Sanskrit Sansthan,Bhopal(Madhya Pradesh)	5	11	16	1	5	6	20.00	45.45	37.50
21	Madhya Pradesh	Maharshi Sandipani Rashtriya veda Sanskrit Shiksha Board, Ujjain									

					RESU	LTS OF SECO	NDARY EXAM	INATION- 202	4		
				Table 14	4- Examination	n Results - Gove			- Scheduled Ca	ste	
Sl. No.	State	Name of the Board	Total Num	aber of Student	n Doggad	Out of the Tota	ber of Students al, Number of S with marks		Percentage (of Students pa marks	assed with
			1 otal Null	iber of Student	s rasseu		60% & above		6	0% & above	
			Boys	Girls	Total	Boys	Girls	Total	Boys	Girls	Total
22	Maharashtra	Maharashtra State Board of Secondary & Higher Secondary Education	6639	7224	13863	3534	4771	8305	53.23	66.04	59.91
23	Manipur	Board of Secondary Education, Manipur	176	201	377	91	101	192	51.70	50.25	50.93
24	Meghalaya	Meghalaya Board of School Education	0	7	7	0	1	1		14.29	14.29
25	Mizoram	Mizoram Board of School Education	1	1	2	1	1	2	100.00	100.00	100.00
26	Nagaland	Nagaland Board of School Education	15	28	43	1	7	8	6.67	25.00	18.60
27	New Delhi	Rashtriya Sanskrit Sansthan New delhi									
28	New Delili	Delhi Board of School Education (DBSE)	261	290	551	260	290	550	99.62	100.00	99.82
29	Odisha	Board of Secondary Education, Odisha	32167	32660	64827	3727	5108	8835	11.59	15.64	13.63
30	Punjab	Punjab School Education Board	53867	54716	108583	30684	42793	73477	56.96	78.21	67.67
31	Rajasthan	Board of Secondary Education, Rajasthan	61117	68908	130025	24604	30938	55542	40.26	44.90	42.72
32		Banasthali Vidyapith , Rajasthan# State Board of School Education, Tamil Nadu									
33	Tamil Nadu	,	49311	58081	107392		37071	59616	45.72	63.83	55.51
34	Telangana	Directorate of Government Examination, Telangana	19208	14474	33682						
35	Tripura	Tripura Board of Secondary Education	3266	3643	6909		635	1097	14.15	17.43	15.88
36		Madhyamik Shiksha Parishad Uttar Pradesh	16814	26810	43624	8703	16978	25681	51.76	63.33	58.87
37	Tu D I I	Aligarh Muslim University Board of Secondary & Sr.Secondary Education									
38	Uttar Pradesh	U.P. Dayalbag Education Institute									
39		UP Board of Secondary Sanskrit Education	1	0	1	1	0	1	100.00		100.00
40		U.P. Board of Madrasa Education (mats)									
41		Uttarakhand Board of School Education	6851	9321	16172	1374	3369	4743	20.06	36.14	29.33
42	Uttavalskand	Uttarakhand Sanskriti Shiksha Parishad									
43	Uttarakhand	Bhartiya Shiksha Board, Haridwar									
44		Madarsa Education Board, Dehradun									
45	West Pengel	West Bengal Board of Secondary Education									
46	West Bengal	West Bengal Board of Madrasah Education ##									
		Total	547762	605180	1152942	203430	279191	482621	37.14	46.13	41.86

^{##} Figures pertains to 'ALIM' and 'High Madarsa' as both are equivalent to High School Examination.

[#] The Institute is mainly meant for Women, Boys enrolment pertains to wards of the staff.

						RES	SULTS O	F SECONDA	ARY EXA	MINATION-	- 2024			
				Ta	ble 15 - Ex	aminatio	n Results		nt Aided Sc of Student	heduled Cas	stehool - Sc	heduled Ca	iste	
								Number	or Student					
Sl. No.	State	Name of the Board		egistered			Appeared				Pas	sed		
			(Regu	ılar +Priva	ate)	(Re	gular +Pri	ivate)		nual (includ	~	Pa	ass Percenta	ige
			Boys	Girls	Total	Boys	Girls	Total	Boys	Girls Girls	y) Total	Boys	Girls	Total
1		Central Board of Secondary Education, New Delhi	1414	1466	2880	1407	1459	2866	1084	1210	2294	77.04	82.93	80.04
2	Central	Council for the Indian School Certificate Examinations, New Delhi	15	14	29	15	14	29	15	14	29	100.00	100.00	100.00
3	Andhra Pradesh	Andhra Pradesh, Board of Secondary Education	2351	2651	5002	2259	2574	4833	1657	2124	3781	73.35	82.52	78.23
4	Assam	Board of Secondary Education, Assam	1529	1824	3353	1444	1748	3192	883	1105	1988	61.15	63.22	62.28
5		Bihar School Examination Board, Patna **	6483	6050	12533	6483	6050	12533	5498	4695	10193	84.81	77.60	81.33
6	Bihar	Bihar Sanskrit Shiksha Board, Patna			3694			3694			3187			86.28
7	3	Bihar State Madrasa Education Board, Vidyapati Marg, Patna	9	19	28	9	19	28	8	17	25	88.89	89.47	89.29
8		Chhattisgarh Board of Secondary Education												
9		Chhattisgarh Madarsa Board, Raipur												
10		Chhattisgarh Sanskriti Vidya Mandalam, Raipur	1	0	1	1	0	1	1	0	1	100.00		100.00
11	Goa	Goa Board of Secondary & Higher Secondary Education	154	200	354	154	200	354	148	189	337	96.10	94.50	95.20
12	Gujarat	Gujarat Secondary & Higher Secondary Education Board	17450	16523	33973	17286	16347	33633	12933	13642	26575	74.82	83.45	79.01
13	Haryana	Board of School Education Haryana												
14	Himachal Pradesh	Himachal Pradesh Board of School Education												
15	Jammu and Kashmir	Jammu and Kashmir Board of School Education												
16	Jharkhand	Jharkhand Academic Council, Ranchi	451	451	902	405	427	832	384	407	791	94.81	95.32	95.07
17	Karnataka	Karnataka School Examination And Assessment Board	26896	25555	52451	26535	25257	51792	17200	20273	37473	64.82	80.27	72.35
18	Kerala	Kerala Board For Public Examination	11573	11359	22932	11565	11349	22914	11555	11336	22891	99.91	99.89	99.90
19		Board of Secondary Education Madhya Pradesh, Bhopal												
20	Madhya Pradesh	Maharshi Patanjali Sanskrit Sansthan,Bhopal(Madhya Pradesh)												
21		Maharshi Sandipani Rashtriya veda Sanskrit Shiksha Board, Ujjain												

						RES	SULTS OF	SECONDA	ARY EXAM	MINATION-	2024			
				Tal	ble 15 - Ex	aminatio	n Results -			heduled Cas	tehool - Scl	neduled Ca	iste	
					I			Number	of Student	s				
Sl. No.	State	Name of the Board	R	egistered			Appeared	ļ			Pass	sed		
			(Regu	ılar +Priva	te)	(Re	gular +Pri	vate)		nual (includi pplementar	-	Pa	ss Percenta	ge
			Boys	Girls	Total	Boys	Girls	Total	Boys	Girls	Total	Boys	Girls	Total
22	Maharashtra	Maharashtra State Board of Secondary & Higher Secondary Education	86085	79231	165316	85210	78559	163769	75791	74056	149847	88.95	94.27	91.50
23	Manipur	Board of Secondary Education, Manipur	67	53	120	67	53	120	67	52	119	100.00	98.11	99.17
24	Meghalaya	Meghalaya Board of School Education												
25	Mizoram	Mizoram Board of School Education	0	4	4	0	4	4	0	3	3		75.00	75.00
26	Nagaland	Nagaland Board of School Education												
27	N D-II-!	Rashtriya Sanskrit Sansthan New delhi												
28	New Delhi	Delhi Board of School Education (DBSE)												
29	Odisha	Board of Secondary Education, Odisha	16196	17168	33364	15750	16744	32494	15250	16353	31603	96.83	97.66	97.26
30	Punjab	Punjab School Education Board	4930	3510	8440	4705	3398	8103	4225	3198	7423	89.80	94.11	91.61
31	Rajasthan	Board of Secondary Education, Rajasthan												
32	<u> </u>	Banasthali Vidyapith , Rajasthan#												
33	Tamil Nadu	State Board of School Education, Tamil Nadu	25767	28635	54402	24759	28267	53026	20510	26380	46890	82.84	93.32	88.43
34	Telangana	Directorate of Government Examination, Telangana	495	903	1398	485	897	1382	372	786	1158	76.70	87.63	83.79
35	Tripura	Tripura Board of Secondary Education												
36		Madhyamik Shiksha Parishad Uttar Pradesh	135365	109502	244867	129406	106292	235698	103463	92108	195571	79.95	86.66	82.98
37		Aligarh Muslim University Board of Secondary & Sr.Secondary Education												
38	Uttar Pradesh	U.P. Dayalbag Education Institute	17	25	42	17	25	42	17	25	42	100.00	100.00	100.00
39		UP Board of Secondary Sanskrit Education	1677	994	2671	1677	994	2671	1263	819	2082	75.31	82.39	77.95
40		U.P. Board of Madrasa Education (mats)												
41		Uttarakhand Board of School Education	3583	3360	6943	3431	3263	6694	2977	3039	6016	86.77	93.14	89.87
42	*****	Uttarakhand Sanskriti Shiksha Parishad	19	10	29	12	6	18	8	6	14	66.67	100.00	77.78
43	Uttarakhand	Bhartiya Shiksha Board, Haridwar												
44		Madarsa Education Board, Dehradun												
45	West Descript	West Bengal Board of Secondary Education												
46	- West Bengal	West Bengal Board of Madrasah Education ##												
	Total			309507	655728	333082	303946	640722	275309	271837	550333	82.66	89.44	85.89

^{##} Figures pertains to 'ALIM' and 'High Madarsa' as both are equivalent to High School Examination.

[#] The Institute is mainly meant for Women, Boys enrolment pertains to wards of the staff.

				Table 16- 1		LTS OF SECON				Caste	
Sl. No.	State	Name of the Board	Total Nu	mber of Studen	ts Passed			tudents passed	Percentage	of Students p marks	assed with
							60% & above			0% & above	
		Central Board of Secondary Education, New Delhi	Boys	Girls	Total	Boys	Girls	Total	Boys	Girls	Total
1	Central	Council for the Indian School Certificate	1084	1210	2294	373	482	855	34.41	39.83	37.27
2		Examinations, New Delhi	15	14	29	14	12	26	93.33	85.71	89.66
3	Andhra Pradesh	Andhra Pradesh, Board of Secondary Education	1657	2124	3781	570	1080	1650	34.40	50.85	43.64
4	Assam	Board of Secondary Education, Assam	883	1105	1988	154	170	324	17.44	15.38	16.30
5		Bihar School Examination Board, Patna **	5498	4695	10193	2216	1141	3357	40.31	24.30	32.93
6	Bihar	Bihar Sanskrit Shiksha Board, Patna			3187			2750			86.29
7		Bihar State Madrasa Education Board, Vidyapati Marg, Patna	8	17	25	0	1	1	0.00	5.88	4.00
8		Chhattisgarh Board of Secondary Education									
9	Chhattisgarh	Chhattisgarh Madarsa Board, Raipur									
10		Chhattisgarh Sanskriti Vidya Mandalam, Raipur	1	0	1						
11	Goa	Goa Board of Secondary & Higher Secondary Education	148	189	337	75	102	177	50.68	53.97	52.52
12	Gujarat	Gujarat Secondary & Higher Secondary Education Board	12933	13642	26575	6503	8561	15064	50.28	62.75	56.68
13	Haryana	Board of School Education Haryana									
14	Himachal Pradesh	Himachal Pradesh Board of School Education									*
15	Jammu and Kashmir	Jammu and Kashmir Board of School Education									
16	Jharkhand	Jharkhand Academic Council, Ranchi	384	407	791	293	271	564	76.30	66.58	71.30
17	Karnataka	Karnataka School Examination And Assessment Board	17200	20273	37473	4429	8102	12531	25.75	39.96	33.44
18	Kerala	Kerala Board For Public Examination	11555	11336	22891	2934	4780	7714	25.39	42.17	33.70
19		Board of Secondary Education Madhya Pradesh, Bhopal									
20	Madhya Pradesh	Maharshi Patanjali Sanskrit Sansthan,Bhopal(Madhya Pradesh)									
21		Maharshi Sandipani Rashtriya veda Sanskrit Shiksha Board, Ujjain									

						TS OF SECON					
				Table 16- I	Examination Re	esults - Governm	ent Aided Scho	eduled Casteho	ol - Scheduled	Caste	
Sl. No.	State	Name of the Board	Total Nu	nber of Studen	ts Passed	Out of the Tota		tudents passed		of Students p marks 0% & above	
				I							
22	Maharashtra	Maharashtra State Board of Secondary & Higher Secondary Education	Boys 75791	Girls 74056	Total 149847	Boys 43653	Girls 52534	Total 96187	Boys 57.60	Girls 70.94	Total 64.19
23	Manipur	Board of Secondary Education, Manipur	67	52	119	60	39	99	89.55	75.00	83.19
24	Meghalaya	Meghalaya Board of School Education									
25	Mizoram	Mizoram Board of School Education	0	3	3	0	0	0		0.00	0.00
26	Nagaland	Nagaland Board of School Education									
27	N D . II. !	Rashtriya Sanskrit Sansthan New delhi									
28	New Delhi	Delhi Board of School Education (DBSE)									
29	Odisha	Board of Secondary Education, Odisha	15250	16353	31603	1770	2393	4163	11.61	14.63	13.17
30	Punjab	Punjab School Education Board	4225	3198	7423	1641	2006	3647	38.84	62.73	49.13
31	Rajasthan	Board of Secondary Education, Rajasthan									
32		Banasthali Vidyapith , Rajasthan#									
33	Tamil Nadu	State Board of School Education, Tamil Nadu	20510	26380	46890	10786	19189	29975	52.59	72.74	63.93
34	Telangana	Directorate of Government Examination, Telangana	372	786	1158						
35	Tripura	Tripura Board of Secondary Education									
36		Madhyamik Shiksha Parishad Uttar Pradesh	103463	92108	195571	52608	56769	109377	50.85	61.63	55.93
37		Aligarh Muslim University Board of Secondary & Sr.Secondary Education									
38	Uttar Pradesh	U.P. Dayalbag Education Institute	17	25	42	11	20	31	64.71	80.00	73.81
39		UP Board of Secondary Sanskrit Education	1263	819	2082	1214	790	2004	96.12	96.46	96.25
40		U.P. Board of Madrasa Education (mats)									
41		Uttarakhand Board of School Education	2977	3039	6016	558	1035	1593	18.74	34.06	26.48
42	T1441-11	Uttarakhand Sanskriti Shiksha Parishad	8	6	14	2	1	3	25.00	16.67	21.43
43	Uttarakhand	Bhartiya Shiksha Board, Haridwar									
44		Madarsa Education Board, Dehradun									
45	West Bengal	West Bengal Board of Secondary Education									
46	west bengal	West Bengal Board of Madrasah Education ##									
		Total	275309	271837	550333	129864	159478	292092	47.17	58.67	53.08

^{##} Figures pertains to 'ALIM' and 'High Madarsa' as both are equivalent to High School Examination.

[#] The Institute is mainly meant for Women, Boys enrolment pertains to wards of the staff.

				т	able 17 - F			SECOND.				heduled Cas	ste	
					abic 17 - E	xammatio	on results		of Student		istelloor-se	neuticu Cas	<u>,,,,,,,,,,,,,,,,,,,,,,,,,,,,,,,,,,,,,</u>	
Sl. No.	State	Name of the Board		Registered	l		Appeared	i			Pa	ssed		
			(Reg	gular +Priv	/ate)		gular +Pri			ual (includ pplementar		Pa	ss Percenta	ge
			Boys	Girls	Total	Boys	Girls	Total	Boys	Girls	Total	Boys	Girls	Total
1		Central Board of Secondary Education, New Delhi	74331	54390	128721	73762	54108	127870	67189	50839	118028	91.09	93.96	92.30
2	Central	Council for the Indian School Certificate Examinations,New Delhi	8181	6839	15020	8146	6827	14973	8089	6800	14889	99.30	99.60	99.44
3	Andhra Pradesh	Andhra Pradesh, Board of Secondary Education	15496	11610	27106	15417	11556	26973	14759	11233	25992	95.73	97.20	96.36
4	Assam	Board of Secondary Education, Assam	2743	2531	5274	2726	2516	5242	2346	2126	4472	86.06	84.50	85.31
5		Bihar School Examination Board, Patna **	1956	1320	3276	1956	1320	3276	1684	1066	2750	86.09	80.76	83.94
6	Bihar	Bihar Sanskrit Shiksha Board, Patna												
7	3	Bihar State Madrasa Education Board, Vidyapati Marg, Patna	1	5	6	1	5	6	1	4	5	100.00	80.00	83.33
8		Chhattisgarh Board of Secondary Education	6230	4828	11058	6079	4745	10824	3961	3662	7623	65.16	77.18	70.43
9	Chhattisgarh	Chhattisgarh Madarsa Board, Raipur												
10		Chhattisgarh Sanskriti Vidya Mandalam, Raipur	81	48	129	81	48	129	71	40	111	87.65	83.33	86.05
11	Goa	Goa Board of Secondary & Higher Secondary Education	4	2	6	4	2	6	3	2	5	75.00	100.00	83.33
12	Gujarat	Gujarat Secondary & Higher Secondary Education Board	7244	4901	12145	7225	4895	12120	6370	4521	10891	88.17	92.36	89.86
13	Haryana	Board of School Education Haryana	16115	10729	26844	15635	10428	26063	14810	10007	24817	94.72	95.96	95.22
14	Himachal Pradesh	Himachal Pradesh Board of School Education	2229	1682	3911	2217	1669	3886	1817	1500	3317	81.96	89.87	85.36
15	Jammu and Kashmir	Jammu and Kashmir Board of School Education	3087	2173	5260	3087	2173	5260	2288	1845	4133	74.12	84.91	78.57
16	Jharkhand	Jharkhand Academic Council, Ranchi	1736	1516	3252	1565	1382	2947	1463	1281	2744	93.48	92.69	93.11
17	Karnataka	Karnataka School Examination And Assessment Board	21904	16867	38771	21655	16704	38359	17438	15103	32541	80.53	90.42	84.83
18	Kerala	Kerala Board For Public Examination	358	362	720	358	362	720	358	362	720	100.00	100.00	100.00
19		Board of Secondary Education Madhya Pradesh, Bhopal	33787	22854	56641	32844	22416	55260	16556	13686	30242	50.41	61.05	54.73
20	Madhya Pradesh	Maharshi Patanjali Sanskrit Sansthan,Bhopal(Madhya Pradesh)	517	308	825	490	297	787	371	219	590	75.71	73.74	74.97
21		Maharshi Sandipani Rashtriya veda Sanskrit Shiksha Board, Ujjain												

								SECOND						
				Т	able 17 - E	xaminatio	n Results		1-Aided Scl of Student		stehool -Sc	heduled Cas	ste	
Sl. No.	State	Name of the Board		Registered			Appeared			-	Pa	ssed		
			(Reg	gular +Priv	rate)	(Reg	gular +Pri	vate)		ual (includ oplementar		Pas	ss Percentag	ge
			Boys	Girls	Total	Boys	Girls	Total	Boys	Girls	Total	Boys	Girls	Total
22	Maharashtra	Maharashtra State Board of Secondary & Higher Secondary Education	25849	20443	46292	25564	20249	45813	23293	19350	42643	91.12	95.56	93.08
23	Manipur	Board of Secondary Education, Manipur	715	660	1375	715	659	1374	713	657	1370	99.72	99.70	99.71
24	Meghalaya	Meghalaya Board of School Education												
25	Mizoram	Mizoram Board of School Education	7	6	13	7	6	13	5	4	9	71.43	66.67	69.23
26	Nagaland	Nagaland Board of School Education	80	132	212	78	131	209	57	109	166	73.08	83.21	79.43
27	New Delhi	Rashtriya Sanskrit Sansthan New delhi	39	39	78	30	31	61	25	25	50	83.33	80.65	81.97
28	New Deini	Delhi Board of School Education (DBSE)												
29	Odisha	Board of Secondary Education, Odisha	1981	1948	3929	1867	1734	3601	1783	1668	3451	95.50	96.19	95.83
30	Punjab	Punjab School Education Board	9068	7078	16146	8885	6984	15869	8574	6863	15437	96.50	98.27	97.28
31	Rajasthan	Board of Secondary Education, Rajasthan	42103	24480	66583	41134	24146	65280	37663	22688	60351	91.56	93.96	92.45
32	- Tajustnan	Banasthali Vidyapith , Rajasthan#	4	27	31	4	27	31	4	27	31	100.00	100.00	100.00
33	Tamil Nadu	State Board of School Education, Tamil Nadu	19507	15554	35061	19450	15516	34966	18376	15159	33535	94.48	97.70	95.91
34	Telangana	Directorate of Government Examination, Telangana	14678	11284	25962	14525	11196	25721	13199	10589	23788	90.87	94.58	92.48
35	Tripura	Tripura Board of Secondary Education												
36		Madhyamik Shiksha Parishad Uttar Pradesh	221467	193978	415445	194780	179986	374766	165968	167386	333354	85.21	93.00	88.95
37		Aligarh Muslim University Board of Secondary & Sr.Secondary Education												
38	Uttar Pradesh	U.P. Dayalbag Education Institute	2	1	3	2	1	3	2	1	3	100.00	100.00	100.00
39		UP Board of Secondary Sanskrit Education	471	263	734	471	263	734	384	214	598	81.53	81.37	81.47
40		U.P. Board of Madrasa Education (mats)												
41		Uttarakhand Board of School Education	4023	2770	6793	3777	2656	6433	3437	2523	5960	91.00	94.99	92.65
42	TT. 11 .	Uttarakhand Sanskriti Shiksha Parishad	1	1	2	1	1	2	1	1	2	100.00	100.00	100.00
43	Uttarakhand	Bhartiya Shiksha Board, Haridwar												
44		Madarsa Education Board, Dehradun												
45	West Descript	West Bengal Board of Secondary Education												
46	West Bengal	West Bengal Board of Madrasah Education ##												
		Total	535995	421629	957624	504538	405039	909577	433058	371560	804618	85.83	91.73	88.46

^{##} Figures pertains to 'ALIM' and 'High Madarsa' as both are equivalent to High School Examination.

[#] The Institute is mainly meant for Women, Boys enrolment pertains to wards of the staff.

				Table 18-		LTS OF SECON				Caste	
						Num	ber of Students				
Sl. No.	State	Name of the Board	Total Nu	nber of Studen	ts Dossad	Out of the Tota	al, Number of S with marks	tudents passed	Percentage	of Students marks	passed with
			Total Nui	inder of Studen	ts I asseu		60% & above			60% & abov	ve
			Boys	Girls	Total	Boys	Girls	Total	Boys	Girls	Total
1		Central Board of Secondary Education, New Delhi	67189	50839	118028	39741	35682	75423	59.15	70.19	63.90
2	Central	Council for the Indian School Certificate Examinations,New Delhi	8089	6800	14889	6568	5912	12480	81.20	86.94	83.82
3	Andhra Pradesh	Andhra Pradesh, Board of Secondary Education	14759	11233	25992	11987	9978	21965	81.22	88.83	84.51
4	Assam	Board of Secondary Education, Assam	2346	2126	4472	1317	1189	2506	56.14	55.93	56.04
5		Bihar School Examination Board, Patna **	1684	1066	2750	745	284	1029	44.24	26.64	37.42
6	Bihar	Bihar Sanskrit Shiksha Board, Patna									
7		Bihar State Madrasa Education Board, Vidyapati Marg, Patna	1	4	5						
8		Chhattisgarh Board of Secondary Education	3961	3662	7623	1758	2164	3922	44.38	59.09	51.45
9	Chhattisgarh	Chhattisgarh Madarsa Board, Raipur									
10		Chhattisgarh Sanskriti Vidya Mandalam, Raipur	71	40	111						
11	Goa	Goa Board of Secondary & Higher Secondary Education	3	2	5	2	2	4	66.67	100.00	80.00
12	Gujarat	Gujarat Secondary & Higher Secondary Education Board	6370	4521	10891	4394	3555	7949	68.98	78.63	72.99
13	Haryana	Board of School Education Haryana	14810	10007	24817	10205	7982	18187	68.91	79.76	73.28
14	Himachal Pradesh	Himachal Pradesh Board of School Education	1817	1500	3317	1730	1484	3214	95.21	98.93	96.89
15	Jammu and Kashmir	Jammu and Kashmir Board of School Education	2288	1845	4133						
16	Jharkhand	Jharkhand Academic Council, Ranchi	1463	1281	2744	881	753	1634	60.22	58.78	59.55
17	Karnataka	Karnataka School Examination And Assessment Board	17438	15103	32541	8250	9785	18035	47.31	64.79	55.42
18	Kerala	Kerala Board For Public Examination	358	362	720	233	259	492	65.08	71.55	68.33
19		Board of Secondary Education Madhya Pradesh, Bhopal	16556	13686	30242	8715	8782	17497	52.64	64.17	57.86
20	Madhya Pradesh	Maharshi Patanjali Sanskrit Sansthan,Bhopal(Madhya Pradesh)	371	219	590	232	142	374	62.53	64.84	63.39
21		Maharshi Sandipani Rashtriya veda Sanskrit Shiksha Board, Ujjain									

				Table 18-		LTS OF SECON				Caste	
							oer of Students				
Sl. No.	State	Name of the Board	Total Nu	nber of Studen	ts Passad	Out of the Tota	ll, Number of S with marks	tudents passed	Percentage	of Students marks	passed with
			Total Nui	inder of Studen	is I asseu		60% & above			60% & abov	ve
			Boys	Girls	Total	Boys	Girls	Total	Boys	Girls	Total
22	Maharashtra	Maharashtra State Board of Secondary & Higher Secondary Education	23293	19350	42643	15712	14953	30665	67.45	77.28	71.91
23	Manipur	Board of Secondary Education, Manipur	713	657	1370	664	622	1286	93.13	94.67	93.87
24	Meghalaya	Meghalaya Board of School Education									
25	Mizoram	Mizoram Board of School Education	5	4	9	4	2	6	80.00	50.00	66.67
26	Nagaland	Nagaland Board of School Education	57	109	166	30	72	102	52.63	66.06	61.45
27	N D - II- '	Rashtriya Sanskrit Sansthan New delhi	25	25	50	2	2	4	8.00	8.00	8.00
28	New Delhi	Delhi Board of School Education (DBSE)									
29	Odisha	Board of Secondary Education, Odisha	1783	1668	3451	559	576	1135	31.35	34.53	32.89
30	Punjab	Punjab School Education Board	8574	6863	15437	6113	5956	12069	71.30	86.78	78.18
31	Rajasthan	Board of Secondary Education, Rajasthan	37663	22688	60351	21707	15408	37115	57.63	67.91	61.50
32	•	Banasthali Vidyapith , Rajasthan#	4	27	31	4	15	19	100.00	55.56	61.29
33	Tamil Nadu	State Board of School Education, Tamil Nadu	18376	15159	33535	14297	13565	27862	77.80	89.48	83.08
34	Telangana	Directorate of Government Examination, Telangana	13199	10589	23788						
35	Tripura	Tripura Board of Secondary Education									
36		Madhyamik Shiksha Parishad Uttar Pradesh	165968	167386	333354	110741	133438	244179	66.72	79.72	73.25
37		Aligarh Muslim University Board of Secondary & Sr.Secondary Education									
38	Uttar Pradesh	U.P. Dayalbag Education Institute	2	1	3	0	1	1	0.00	100.00	33.33
39		UP Board of Secondary Sanskrit Education	384	214	598	377	209	586	98.18	97.66	97.99
40		U.P. Board of Madrasa Education (mats)									
41		Uttarakhand Board of School Education	3437	2523	5960	935	1129	2064	27.20	44.75	34.63
42	TT44 11 1	Uttarakhand Sanskriti Shiksha Parishad	1	1	2	0	0	0	0.00	0.00	0.00
43	Uttarakhand	Bhartiya Shiksha Board, Haridwar									
44		Madarsa Education Board, Dehradun									
45	West Days 2	West Bengal Board of Secondary Education									
46	West Bengal	West Bengal Board of Madrasah Education ##									
		Total	433058	371560	804618	267903	273901	541804	61.86	73.72	67.34
N. data D.		Total	433058	371560	804618	267903	273901	541804	61.86	73.72	

^{##} Figures pertains to 'ALIM' and 'High Madarsa' as both are equivalent to High School Examination.

[#] The Institute is mainly meant for Women, Boys enrolment pertains to wards of the staff.

										TION- 2024				
						Table 19 -		ion Results imber of St		cheduled Ca	ste			
Sl. No.	State	Name of the Board	1	Registered			Appeared				Passe	a		
			(Reg	ular +Priva	te)	(Reg	ular +Priv	ate)		nual (includi	0	Pas	s Percenta	ıge
			Boys	Girls	Total	Boys	Girls	Total	Boys	pplementary Girls	() Total	Boys	Girls	
1		Central Board of Secondary Education, New Delhi	18089	13519	Total 31608	17985	13463	31448	17614	13223	30837	97.94	98.22	Total 98.06
	Central	Council for the Indian School Certificate												
2		Examinations, New Delhi												
3	Andhra Pradesh	Andhra Pradesh, Board of Secondary Education												
4	Assam	Board of Secondary Education, Assam												
5		Bihar School Examination Board, Patna **												
6	Bihar	Bihar Sanskrit Shiksha Board, Patna												
7	Chhattisgarh	Bihar State Madrasa Education Board, Vidyapati Marg, Patna												
8		Chhattisgarh Board of Secondary Education												
9	Chhattisgarh	Chhattisgarh Madarsa Board, Raipur												
10	Cimatusgarii	Chhattisgarh Sanskriti Vidya Mandalam, Raipur												
11	Goa	Goa Board of Secondary & Higher Secondary Education	0	1	1	0	1	1	0	1	1		100.00	100.00
12	Gujarat	Gujarat Secondary & Higher Secondary Education Board	42	47	89	42	47	89	41	47	88	97.62	100.00	98.88
13	Haryana	Board of School Education Haryana												
14	Himachal Pradesh	Himachal Pradesh Board of School Education												
15	Jammu and Kashmir	Jammu and Kashmir Board of School Education												
16	Jharkhand	Jharkhand Academic Council, Ranchi	425	470	895	397	449	846	380	433	813	95.72	96.44	96.10
17	Karnataka	Karnataka School Examination And Assessment Board												
18	Kerala	Kerala Board For Public Examination												
19	Keraia I	Board of Secondary Education Madhya Pradesh, Bhopal												
20	Madhya Pradesh	Maharshi Patanjali Sanskrit Sansthan,Bhopal(Madhya Pradesh)												
21		Maharshi Sandipani Rashtriya veda Sanskrit Shiksha Board, Ujjain												

						RESULT	S OF SEC	ONDARY	EXAMIINA	110N- 2024	•			
						Table 19 -				cheduled Ca	ste			
					I		Nu	ımber of St	udents					
Sl. No.	State	Name of the Board	1	Registered		1	Appeared				Passe	d		
			(Reg	ular +Priva	te)	(Regi	ular +Priv	ate)		nual (includi pplementary	_	Pass	s Percenta	ige
			Boys	Girls	Total	Boys	Girls	Total	Boys	Girls	Total	Boys	Girls	Total
22	Maharashtra	Maharashtra State Board of Secondary & Higher Secondary Education	40	37	77	40	37	77	29	36	65	72.50	97.30	84.42
23	Manipur	Board of Secondary Education, Manipur												
24	Meghalaya	Meghalaya Board of School Education	121	130	251	121	129	250	77	85	162	63.64	65.89	64.80
25	Mizoram	Mizoram Board of School Education	2	3	5	2	3	5	2	2	4	100.00	66.67	80.00
26	Nagaland	Nagaland Board of School Education												
27	N D .II.:	Rashtriya Sanskrit Sansthan New delhi												
28	New Delhi	Delhi Board of School Education (DBSE)												
29	Odisha	Board of Secondary Education, Odisha												
30	Punjab	Punjab School Education Board												
31	Rajasthan	Board of Secondary Education, Rajasthan	229	133	362	193	110	303	46	37	83	23.83	33.64	27.39
32		Banasthali Vidyapith , Rajasthan#												
33	Tamil Nadu	State Board of School Education, Tamil Nadu												
34	Telangana	Directorate of Government Examination, Telangana	9712	18049	27761	9663	17900	27563	9099	16988	26087	94.16	94.91	94.64
35	Tripura	Tripura Board of Secondary Education												
36		Madhyamik Shiksha Parishad Uttar Pradesh	1769	822	2591	1522	740	2262	920	501	1421	60.45	67.70	62.82
37		Aligarh Muslim University Board of Secondary & Sr.Secondary Education	18	11	29	18	11	29	18	11	29	100.00	100.00	100.00
38	Uttar Pradesh	U.P. Dayalbag Education Institute												
39		UP Board of Secondary Sanskrit Education												
40		U.P. Board of Madrasa Education (mats)												
41		Uttarakhand Board of School Education												
42	T 11	Uttarakhand Sanskriti Shiksha Parishad												
43	Uttarakhand	Bhartiya Shiksha Board, Haridwar	2	2	4	2	2	4	2	2	4	100.00	100.00	100.00
44		Madarsa Education Board, Dehradun												
45	W4 D	West Bengal Board of Secondary Education												
46	West Bengal	West Bengal Board of Madrasah Education ##												
		Total	30449	33224	63673	29985	32892	62877	28228	31366	59594	94.14	95.36	94.78

^{##} Figures pertains to 'ALIM' and 'High Madarsa' as both are equivalent to High School Examination.

[#] The Institute is mainly meant for Women, Boys enrolment pertains to wards of the staff.

					RESUI	LTS OF SECO	NDARY EXAM	IINATION- 202	24		
					Table 20-	- Examination			aste		
							ber of Students		_		
Sl. No.	State	Name of the Board	T-4-1 N		4- D		Fotal, Number of the state of t		Percentage	of Students pas marks	ssed with
			i otai Nun	nber of Studen	ts Passed		60% & above			60% & above	
			Boys	Girls	Total	Boys	Girls	Total	Boys	Girls	Total
1		Central Board of Secondary Education, New Delhi	17614	13223	30837	12276	9736	22012			71.38
2	Central	Council for the Indian School Certificate Examinations,New Delhi									
3	Andhra Pradesh	Andhra Pradesh, Board of Secondary Education									ï
4	Assam	Board of Secondary Education, Assam									
5		Bihar School Examination Board, Patna **									
6	Bihar	Bihar Sanskrit Shiksha Board, Patna									
7		Bihar State Madrasa Education Board, Vidyapati Marg, Patna									
8		Chhattisgarh Board of Secondary Education									
9	Chhattisgarh	Chhattisgarh Madarsa Board, Raipur									
10		Chhattisgarh Sanskriti Vidya Mandalam, Raipur									·
11	Goa	Goa Board of Secondary & Higher Secondary Education	0	1	1	0	0	0		0.00	0.00
12	Gujarat	Gujarat Secondary & Higher Secondary Education Board	41	47	88	33	40	73	80.49	85.11	82.95
13	Haryana	Board of School Education Haryana									
14	Himachal Pradesh	Himachal Pradesh Board of School Education									
15	Jammu and Kashmir	Jammu and Kashmir Board of School Education									
16	Jharkhand	Jharkhand Academic Council, Ranchi	380	433	813	264	320	584	69.47	73.90	71.83
17	Karnataka	Karnataka School Examination And Assessment Board									
18	Kerala	Kerala Board For Public Examination									
19		Board of Secondary Education Madhya Pradesh, Bhopal									
20	Madhya Pradesh	Maharshi Patanjali Sanskrit Sansthan,Bhopal(Madhya Pradesh)									
21		Maharshi Sandipani Rashtriya veda Sanskrit Shiksha Board, Ujjain									

					RESU	LTS OF SECO	NDARY EXAM	MINATION- 20	24		
					Table 20			rs -Scheduled C	Caste		
							ber of Students		_		
Sl. No.	State	Name of the Board					Total, Number		Percentage	of Students pa	ssed with
211101	State	Traine of the Bourt	Total Nur	nber of Studen	ts Passed	pa	assed with mar	ks		marks	
							60% & above			60% & above	
			Boys	Girls	Total	Boys	Girls	Total	Boys	Girls	Total
22	Maharashtra	Maharashtra State Board of Secondary & Higher Secondary Education	29	36	65	10	25	35	34.48	69.44	53.85
23	Manipur	Board of Secondary Education, Manipur									
24	Meghalaya	Meghalaya Board of School Education	77	85	162	19	31	50	24.68	36.47	30.86
25	Mizoram	Mizoram Board of School Education	2	2	4	1	1	2	50.00	50.00	50.00
26	Nagaland	Nagaland Board of School Education	'								
27	N DIII	Rashtriya Sanskrit Sansthan New delhi									
28	New Delhi	Delhi Board of School Education (DBSE)									
29	Odisha	Board of Secondary Education, Odisha									
30	Punjab	Punjab School Education Board									
31	Rajasthan	Board of Secondary Education, Rajasthan	46	37	83	4	5	9	8.70	13.51	10.84
32	Kajastnan	Banasthali Vidyapith , Rajasthan#									
33	Tamil Nadu	State Board of School Education, Tamil Nadu									
34	Telangana	Directorate of Government Examination, Telangana	9099	16988	26087						
35	Tripura	Tripura Board of Secondary Education									
36		Madhyamik Shiksha Parishad Uttar Pradesh	920	501	1421	289	196	485	31.41	39.12	34.13
37		Aligarh Muslim University Board of Secondary & Sr.Secondary Education	18	11	29	15	9	24	83.33	81.82	82.76
38	Uttar Pradesh	U.P. Dayalbag Education Institute									
39		UP Board of Secondary Sanskrit Education									
40		U.P. Board of Madrasa Education (mats)									
41		Uttarakhand Board of School Education									
42	Uttarakhand	Uttarakhand Sanskriti Shiksha Parishad									
43	Uttaraknand	Bhartiya Shiksha Board, Haridwar	2	2	4	1	2	3	50.00	100.00	75.00
44		Madarsa Education Board, Dehradun									
45	West Bengal	West Bengal Board of Secondary Education									
46	west bengai	West Bengal Board of Madrasah Education ##									
		Total	28228	31366	59594	12912	10365	23277	45.74	33.05	39.06
Note ** De		are not provided. Hence Appreared candidates are									

^{##} Figures pertains to 'ALIM' and 'High Madarsa' as both are equivalent to High School Examination.

[#] The Institute is mainly meant for Women, Boys enrolment pertains to wards of the staff.

								CONDARY						
					Table 21-	Examinati		- Over ALL Number of S		nent wise -	Scheduled '	Tribe		
Sl. No.	State	Name of the Board		Registered	ı		Appeared				Passe	d		
			(Re	gular +Pri		(Re	gular +Pri			nual (inclu	0	Pas	s Percent	age
			Boys	Girls	Total	Boys	Girls	Total	Boys	Girls	Total	Boys	Girls	Total
1	Central	Central Board of Secondary Education, New Delhi	48173	45351	93524	47525	44921	92446	38667	36613	75280	81.36	81.51	81.43
2	central	Council for the Indian School Certificate Examinations,New Delhi	4294	4022	8316	4251	4005	8256	4195	3984	8179	98.68	99.48	99.07
3	Andhra Pradesh	Andhra Pradesh, Board of Secondary Education	20497	20408	40905	19621	19681	39302	17074	17735	34809	87.02	90.11	88.57
4	Assam	Board of Secondary Education, Assam	34971	37283	72254	34349	36701	71050	28840	30737	59577	83.96	83.75	83.85
5		Bihar School Examination Board, Patna **	10113	10819	20932	10113	10819	20932	8398	8849	17247	83.04	81.79	82.40
6	Bihar	Bihar Sanskrit Shiksha Board, Patna			41			41			41			100.00
7		Bihar State Madrasa Education Board, Vidyapati Marg, Patna												
8		Chhattisgarh Board of Secondary Education	42881	53560	96441	41589	52860	94449	32292	44339	76631	77.65	83.88	81.13
9	Chhattisgarh	Chhattisgarh Madarsa Board, Raipur												
10	g	Chhattisgarh Sanskriti Vidya Mandalam, Raipur	114	78	192	114	78	192	105	68	173	92.11	87.18	90.10
11	Goa	Goa Board of Secondary & Higher Secondary Education	967	1043	2010	967	1043	2010	935	1020	1955	96.69	97.79	97.26
12	Gujarat	Gujarat Secondary & Higher Secondary Education Board	59580	56410	115990	58313	55205	113518	44907	47801	92708	77.01	86.59	81.67
13	Haryana	Board of School Education Haryana												
14	Himachal Pradesh	Himachal Pradesh Board of School Education	2889	2725	5614	2877	2712	5589	2068	2030	4098	71.88	74.85	73.32
15	Jammu and Kashmir	Jammu and Kashmir Board of School Education	12548	9142	21690	12548	9142	21690	6562	5348	11910	52.30	58.50	54.91
16	Jharkhand	Jharkhand Academic Council, Ranchi	26095	31982	58077	22999	29223	52222	20916	27302	48218	90.94	93.43	92.33
17	Karnataka	Karnataka School Examination And Assessment Board	34908	34248	69156	34528	33887	68415	23936	28293	52229	69.32	83.49	76.34
18	Kerala	Kerala Board For Public Examination	3681	3543	7224	3644	3520	7164	3629	3511	7140	99.59	99.74	99.66
19		Board of Secondary Education Madhya Pradesh, Bhopal	87437	87266	174703	83568	85134	168702	39683	47382	87065	47.49	55.66	51.61
20	Madhya Pradesh	Maharshi Patanjali Sanskrit Sansthan,Bhopal(Madhya Pradesh)	212	143	355	204	141	345	119	95	214	58.33	67.38	62.03
21		Maharshi Sandipani Rashtriya veda Sanskrit Shiksha Board, Ujjain												

								CONDARY						
					Table 21-	Examinati		- Over ALL		ent wise -	Scheduled 7	Гribe		
					1		r	Number of S	tudents					
Sl. No.	State	Name of the Board		Registered	ı		Appeared	ı			Passeo	i		
			(Re	gular +Pri	vate)	(Re	gular +Pri	vate)	An	nual (inclu	ding	Pac	s Percenta	age
			Boys	Girls	Total	Boys	Girls	Total	Boys	pplementa Girls	ry) Total	Boys	Girls	Total
22	Maharashtra	Maharashtra State Board of Secondary & Higher Secondary Education	78149	69962	148111	76115	68620	144735	67714	64295	132009	88.96	93.70	91.21
23	Manipur	Board of Secondary Education, Manipur	6523	6843	13366	6478	6806	13284	6301	6605	12906	97.27	97.05	97.15
24	Meghalaya	Meghalaya Board of School Education	21525	30064	51589	21064	29516	50580	11336	16148	27484	53.82	54.71	54.34
25	Mizoram	Mizoram Board of School Education	8795	10034	18829	8576	9819	18395	6385	7132	13517	74.45	72.63	73.48
26	Nagaland	Nagaland Board of School Education	9230	10557	19787	8970	10343	19313	6291	7481	13772	70.13	72.33	71.31
27		Rashtriya Sanskrit Sansthan New delhi	3	4	7	2	3	5	2	2	4	100.00	66.67	80.00
28	New Delhi	Delhi Board of School Education (DBSE)	46	31	77	46	31	77	46	31	77	100.00	100.00	100.00
29	Odisha	Board of Secondary Education, Odisha	69348	74055	143403	66918	72513	139431	64788	71179	135967	96.82	98.16	97.52
30	Punjab	Punjab School Education Board	37	39	76	36	38	74	36	38	74	100.00	100.00	100.00
31	Dairether	Board of Secondary Education, Rajasthan	74426	70295	144721	71265	67955	139220	65028	62782	127810	91.25	92.39	91.80
32	Rajasthan	Banasthali Vidyapith , Rajasthan#	1	8	9	1	8	9	1	8	9	100.00	100.00	100.00
33	Tamil Nadu	State Board of School Education, Tamil Nadu	5435	5445	10880	4894	5076	9970	4029	4499	8528	82.33	88.63	85.54
34	Telangana	Directorate of Government Examination, Telangana	30379	27574	57953	29894	27127	57021	25844	24306	50150	86.45	89.60	87.95
35	Tripura	Tripura Board of Secondary Education	5048	5767	10815	5048	5767	10815	4538	5330	9868	89.90	92.42	91.24
36		Madhyamik Shiksha Parishad Uttar Pradesh	11677	10404	22081	10192	9675	19867	8406	8764	17170	82.48	90.58	86.42
37	Tree - Dec 1 - 1	Aligarh Muslim University Board of Secondary & Sr.Secondary Education												
38	Uttar Pradesh	U.P. Dayalbag Education Institute	10	7	17	10	7	17	10	7	17	100.00	100.00	100.00
39		UP Board of Secondary Sanskrit Education	84	29	113	84	29	113	64	19	83	76.19	65.52	73.45
40		U.P. Board of Madrasa Education (mats)												
41		Uttarakhand Board of School Education	1767	1735	3502	1663	1680	3343	1545	1632	3177	92.90	97.14	95.03
42	Uttarakhand	Uttarakhand Sanskriti Shiksha Parishad	6	0	6	6	0	6	6	0	6	100.00		100.00
43		Bhartiya Shiksha Board, Haridwar	4	5	9	4	5	9	4	5	9	100.00	100.00	100.00
44		Madarsa Education Board, Dehradun												
45	West Bengal	West Bengal Board of Secondary Education	24116	31821	55937	23863	31335	55198	17827	20158	37985	74.71	64.33	68.82
46		West Bengal Board of Madrasah Education ##	725060	752702	1.400713	712222	725405	1447005	5.00.50.5	(05500	1160006	70.05	02.24	00.60
		Total	735969	752702	1488712	712339	735425	1447805	562527	605528	1168096	78.97	82.34	80.68

^{##} Figures pertains to 'ALIM' and 'High Madarsa' as both are equivalent to High School Examination.

[#] The Institute is mainly meant for Women, Boys enrolment pertains to wards of the staff.

					RF	SULTS OF SE	CONDARY EX	AMINATION-	2024		
				Ta	ible 22- Exam	ination Results			- Scheduled Ti	ribe	
							umber of Stude				
Sl. No.	State	Name of the Board	Total N	Number of Stude	ents Passed	Out of the Tota	al, Number of S with marks	tudents passed	Percentage	of Students pass marks	sed with
							60% & above		(60% & above	
			Boys	Girls	Total	Boys	Girls	Total	Boys	Girls	Total
1	Central	Central Board of Secondary Education, New Delhi	38667	36613	75280	19591	19999	39590	50.67	54.62	52.59
2		Council for the Indian School Certificate Examinations,New Delhi	4195	3984	8179	2923	3167	6090	69.68	79.49	74.46
3	Andhra Pradesh	Andhra Pradesh, Board of Secondary Education	17074	17735	34809	9503	11224	20727	55.66	63.29	59.54
4	Assam	Board of Secondary Education, Assam	28840	30737	59577		8446	16413	27.62	27.48	27.55
5		Bihar School Examination Board, Patna **	8398	8849	17247	2288	1967	4255	27.24	22.23	24.67
6	Bihar	Bihar Sanskrit Shiksha Board, Patna			41			36			87.80
7		Bihar State Madrasa Education Board, Vidyapati Marg, Patna									
8		Chhattisgarh Board of Secondary Education	32292	44339	76631	11599	20482	32081	35.92	46.19	41.86
9	Chhattisgarh	Chhattisgarh Madarsa Board, Raipur									
10		Chhattisgarh Sanskriti Vidya Mandalam, Raipur	105	68	173						
11	Goa	Goa Board of Secondary & Higher Secondary Education	935	1020	1955	418	637	1055	44.71	62.45	53.96
12	Gujarat	Gujarat Secondary & Higher Secondary Education Board	44907	47801	92708	19688	27286	46974	43.84	57.08	50.67
13	Haryana	Board of School Education Haryana									
14	Himachal Pradesh	Himachal Pradesh Board of School Education	2068	2030	4098	1618	1807	3425	78.24	89.01	83.58
15	Jammu and Kashmir	Jammu and Kashmir Board of School Education	6562	5348	11910						
16	Jharkhand	Jharkhand Academic Council, Ranchi	20916	27302	48218	11303	15855	27158	54.04	58.07	56.32
17	Karnataka	Karnataka School Examination And Assessment Board	23936	28293	52229	8059	13735	21794	33.67	48.55	41.73
18	Kerala	Kerala Board For Public Examination	3629	3511	7140	494	777	1271	13.61	22.13	17.80
19		Board of Secondary Education Madhya Pradesh, Bhopal	39683	47382	87065	13322	19710	33032	33.57	41.60	37.94
20	Madhya Pradesh	Maharshi Patanjali Sanskrit Sansthan,Bhopal(Madhya Pradesh)	119	95	214	89	68	157	74.79	71.58	73.36
21	Madhya Pradesh	Maharshi Sandipani Rashtriya veda Sanskrit Shiksha Board, Ujjain									

							CONDARY EX.				
				Ta	ble 22- Exam		- Over ALL Ma	-	- Scheduled Tr	ibe	
							umber of Stude				
Sl. No.	State	Name of the Board	Total N	Number of Stude	ents Passed	Out of the Total	al, Number of S with marks	tudents passed	Percentage	of Students pas marks	sed with
							60% & above		6	0% & above	
			Boys	Girls	Total	Boys	Girls	Total	Boys	Girls	Total
22	Maharashtra	Maharashtra State Board of Secondary & Higher Secondary Education	67714	64295	132009	38543	43683	82226	56.92	67.94	62.29
23	Manipur	Board of Secondary Education, Manipur	6301	6605	12906	3727	4247	7974	59.15	64.30	61.79
24	Meghalaya	Meghalaya Board of School Education	11336	16148	27484	1755	2715	4470	15.48	16.81	16.26
25	Mizoram	Mizoram Board of School Education	6385	7132	13517	2220	2845	5065	34.77	39.89	37.47
26	Nagaland	Nagaland Board of School Education	6291	7481	13772	3390	4720	8110	53.89	63.09	58.89
27	New Delhi	Rashtriya Sanskrit Sansthan New delhi	2	2	4						
28	New Delli	Delhi Board of School Education (DBSE)	46	31	77	46	30	76	100.00	96.77	98.70
29	Odisha	Board of Secondary Education, Odisha	64788	71179	135967	7107	10202	17309	10.97	14.33	12.73
30	Punjab	Punjab School Education Board	36	38	74	21	36	57	58.33	94.74	77.03
31	Daiasthan	Board of Secondary Education, Rajasthan	65028	62782	127810	26287	28290	54577	40.42	45.06	42.70
32	Rajasthan	Banasthali Vidyapith , Rajasthan#	1	8	9	1	8	9	100.00	100.00	100.00
33	Tamil Nadu	State Board of School Education, Tamil Nadu	4029	4499	8528	2005	2756	4761	49.76	61.26	55.83
34	Telangana	Directorate of Government Examination, Telangana	25844	24306	50150						
35	Tripura	Tripura Board of Secondary Education	4538	5330	9868	440	565	1005	9.70	10.60	10.18
36		Madhyamik Shiksha Parishad Uttar Pradesh	8406	8764	17170	5186	6273	11459	61.69	71.58	66.74
37		Aligarh Muslim University Board of Secondary & Sr.Secondary Education									
38	Uttar Pradesh	U.P. Dayalbag Education Institute	10	7	17	6	4	10	60.00	57.14	58.82
39		UP Board of Secondary Sanskrit Education	64	19	83	64	19	83	100.00	100.00	100.00
40		U.P. Board of Madrasa Education (mats)									
41		Uttarakhand Board of School Education	1545	1632	3177	449	797	1246	29.06	48.84	39.22
42	Uttarakhand	Uttarakhand Sanskriti Shiksha Parishad	6	0	6	1	0	1	16.67		16.67
43]	Bhartiya Shiksha Board, Haridwar	4	5	9	2	5	7	50.00	100.00	77.78
44		Madarsa Education Board, Dehradun									
45	West Rengal	West Bengal Board of Secondary Education	17827	20158	37985	846	718	1564	4.75	3.56	4.12
46		West Bengal Board of Madrasah Education ##	562527	(05500	11(0000	200050	252052	454067	25.70	41.70	20.07
	Total			605528	1168096	200958	253073	454067	35.72	41.79	38.87

^{##} Figures pertains to 'ALIM' and 'High Madarsa' as both are equivalent to High School Examination.

[#] The Institute is mainly meant for Women, Boys enrolment pertains to wards of the staff.

Central Board of Secondary Education, New Delhi 17020 20990 38010 16707 20720 37427 11050 14366 Council for the Indian School Certificate 66 174 240 62 171 233 62 171 Andhra Pradesh Andhra Pradesh, Board of Secondary Education 17002 17944 34946 16190 17279 33469 13846 15457 Board of Secondary Education Assam	Passed ng Passed	100.00 100.00
Registered (Regular + Private) Regular + Private Regular + P	ng P2 Total Boys 25416 66.14 233 100.00 29303 85.52	Girls Total 69.33 67.91 100.00 100.00
Central Board of Secondary Education, New Delhi 17020 20990 38010 16707 20720 37427 11050 14366 Central Council for the Indian School Certificate 66 174 240 62 171 233 62 171 Andhra Pradesh Andhra Pradesh, Board of Secondary Education 17002 17944 34946 16190 17279 33469 13846 15457 Board of Secondary Education Assam Board of Secondary Education 17002 17944 34946 16190 17279 33469 13846 15457 Board of Secondary Education 17002 17944 34946 16190 17279 33469 13846 15457	Total Boys 25416 66.14 233 100.00 29303 85.52	Girls Total 69.33 67.91 100.00 100.00
Central Board of Secondary Education, New Delhi 17020 20990 38010 16707 20720 37427 11050 14366 Council for the Indian School Certificate 66 174 240 62 171 233 62 171 Andhra Pradesh Andhra Pradesh, Board of Secondary Education 17002 17944 34946 16190 17279 33469 13846 15457 Board of Secondary Education Assam	25416 66.14 233 100.00 29303 85.52	69.33 67.91 100.00 100.00
Central Council for the Indian School Certificate Council for the Indian School Certificate Examinations, New Delhi Council for the Indian School Certificate Council for the Indian Schoo	233 100.00 29303 85.52	100.00 100.00
Council for the Indian School Certificate Examinations, New Delhi 3 Andhra Pradesh Andhra Pradesh, Board of Secondary Education 17002 17944 34946 16190 17279 33469 13846 15457	29303 85.52	
3 Andnra Pradesn		89.46 87.55
Assam Board of Secondary Education, Assam 22570 25663 48233 22287 25316 47603 18703 21247	30050 83 02	
T ASSAIL 22370 23003 46233 22267 23310 47003 16703 21247	37730 63.72	83.93 83.92
'	15952 82.73	81.31 81.99
6 Bihar Sanskrit Shiksha Board, Patna		
Bihar State Madrasa Education Board, Vidyapati Marg, Patna		
	67272 77.96	83.41 81.07
Chhattisgarh Madarsa Board, Raipur		
10 Chhattisgarh Sanskriti Vidya Mandalam, Raipur		
11 Goa Goa Board of Secondary & Higher Secondary Education 165 151 316 165 151 316 164 150	314 99.39	99.34 99.37
Board	13620 86.07	93.06 90.00
13 Haryana Board of School Education Haryana		
Himachal Pradesh Board of School Education 2122 2198 4320 2115 2187 4302 1453 1553	3006 68.70	71.01 69.87
15 Jammu and Kashmir Jammu and Kashmir Board of School Education 10313 7862 18175 10313 7862 18175 4860 4285	9145 47.12	54.50 50.32
16 Jharkhand Jharkhand Academic Council, Ranchi 14038 19599 33637 11975 17534 29509 10539 16051	26590 88.01	91.54 90.11
17 Karnataka Karnataka School Examination And Assessment Board 18945 20799 39744 18717 20568 39285 12442 16873	29315 66.47	82.04 74.62
18 Kerala Kerala Board For Public Examination 2472 2399 4871 2448 2389 4837 2436 2383	4819 99.51	99.75 99.63
19 Board of Secondary Education Madhya Pradesh, Bhopal 74997 78866 153863 71610 76968 148578 34126 42842	76968 47.66	55.66 51.80
20 Madhya Pradesh Maharshi Patanjali Sanskrit Sansthan,Bhopal(Madhya Pradesh) 7 10 17 6 10 16 1 5	6 16.67	50.00 37.50
Maharshi Sandipani Rashtriya veda Sanskrit Shiksha Board, Ujjain		

							S OF SEC							
					Table 2	3 - Exami	nation Res			School -Se	cheduled '	Tribe		
							Ni	umber of S	students					
Sl. No.	State	Name of the Board	1	Registered			Appeared				P	assed		
			(Reg	ular +Priva	te)	(Reg	ular +Priv	ate)		ual (inclue plementa	0	Pas	ss Percenta	ge
			Boys	Girls	Total	Boys	Girls	Total	Boys	Girls	Total	Boys	Girls	Total
22	Maharashtra	Maharashtra State Board of Secondary & Higher Secondary Education	12493	14344	26837	12222	14159	26381	11340	13650	24990	92.78	96.41	94.73
23	Manipur	Board of Secondary Education, Manipur	1866	1943	3809	1843	1925	3768	1735	1804	3539	94.14	93.71	93.92
24	Meghalaya	Meghalaya Board of School Education	1591	2179	3770	1539	2104	3643	565	705	1270	36.71	33.51	34.86
25	Mizoram	Mizoram Board of School Education	2974	3634	6608	2895	3540	6435	1845	2241	4086	63.73	63.31	63.50
26	Nagaland	Nagaland Board of School Education	2418	3336	5754	2306	3220	5526	914	1360	2274	39.64	42.24	41.15
27	New Delhi	Rashtriya Sanskrit Sansthan New delhi												
28	New Dellii	Delhi Board of School Education (DBSE)	46	31	77	46	31	77	46	31	77	100.00	100.00	100.00
29	Odisha	Board of Secondary Education, Odisha	42889	49612	92501	41417	48720	90137	40055	47882	87937	96.71	98.28	97.56
30	Punjab	Punjab School Education Board	8	17	25	7	16	23	7	16	23	100.00	100.00	100.00
31	Rajasthan	Board of Secondary Education, Rajasthan	51702	58952	110654	48938	56725	105663	44402	52065	96467	90.73	91.78	91.30
32	Kajastiiaii	Banasthali Vidyapith , Rajasthan#												
33	Tamil Nadu	State Board of School Education, Tamil Nadu	4039	4248	8287	3569	3914	7483	2872	3399	6271	80.47	86.84	83.80
34	Telangana	Directorate of Government Examination, Telangana	12950	8126	21076	12678	7938	20616	9950	6567	16517	78.48	82.73	80.12
35	Tripura	Tripura Board of Secondary Education	5048	5767	10815	5048	5767	10815	4538	5330	9868	89.90	92.42	91.24
36		Madhyamik Shiksha Parishad Uttar Pradesh	884	1228	2112	812	1170	1982	632	1045	1677	77.83	89.32	84.61
37	Hatan Duadaah	Aligarh Muslim University Board of Secondary & Sr.Secondary Education												
38	Uttar Pradesh	U.P. Dayalbag Education Institute												
39		UP Board of Secondary Sanskrit Education												
40		U.P. Board of Madrasa Education (mats)												
41		Uttarakhand Board of School Education	759	1004	1763	712	975	1687	648	941	1589	91.01	96.51	94.19
42	Uttarakhand	Uttarakhand Sanskriti Shiksha Parishad												
43		Bhartiya Shiksha Board, Haridwar												
44		Madarsa Education Board, Dehradun												
45	West Bengal	West Bengal Board of Secondary Education												
46		West Bengal Board of Madrasah Education ##	372151											
<u> </u>	Total			417928	790079	358112	407439	765551	270351	328143	598494	75.49	80.54	78.18

^{##} Figures pertains to 'ALIM' and 'High Madarsa' as both are equivalent to High School Examination.

[#] The Institute is mainly meant for Women, Boys enrolment pertains to wards of the staff.

					RESU	JLTS OF SEC	ONDARY EXA	AMINATION-	2024		
				7	Table 24- Exa		lts - Governme		cheduled Tribe	e	
						Nu	mber of Stude	nts			
Sl. No.	State	Name of the Board	Total Nun	nber of Studen	ts Passed		Total, Number ssed with mar		Percentage	e of Students p marks	assed with
							60% & above			60% & above	
			Boys	Girls	Total	Boys	Girls	Total	Boys	Girls	Total
1	Central	Central Board of Secondary Education, New Delhi	11050	14366	25416	3430	4812	8242	31.04	33.50	32.43
2	Central	Council for the Indian School Certificate Examinations,New Delhi	62	171	233	47	157	204	75.81	91.81	87.55
3	Andhra Pradesh	Andhra Pradesh, Board of Secondary Education	13846	15457	29303	6912	9306	16218	49.92	60.21	55.35
4	Assam	Board of Secondary Education, Assam	18703	21247	39950	3746	4481	8227	20.03	21.09	20.59
5		Bihar School Examination Board, Patna **	7723	8229	15952	2006	1749	3755	25.97	21.25	23.54
6	Bihar	Bihar Sanskrit Shiksha Board, Patna									
7	- Dinai	Bihar State Madrasa Education Board, Vidyapati Marg, Patna									
8		Chhattisgarh Board of Secondary Education	27702	39570	67272	9354	17406	26760	33.77	43.99	39.78
9	Chhattisgarh	Chhattisgarh Madarsa Board, Raipur									
10	Chhattisgarh	Chhattisgarh Sanskriti Vidya Mandalam, Raipur									
11	Goa	Goa Board of Secondary & Higher Secondary Education	164	150	314	78	105	183	47.56	70.00	58.28
12	Gujarat	Gujarat Secondary & Higher Secondary Education Board	5695	7925	13620	2922	5261	8183	51.31	66.38	60.08
13	Haryana	Board of School Education Haryana									
14	Himachal Pradesh	Himachal Pradesh Board of School Education	1453	1553	3006	1036	1337	2373	71.30	86.09	78.94
15	Jammu and Kashmir	Jammu and Kashmir Board of School Education	4860	4285	9145						
16	Jharkhand	Jharkhand Academic Council, Ranchi	10539	16051	26590	4876	7960	12836	46.27	49.59	48.27
17	Karnataka	Karnataka School Examination And Assessment Board	12442	16873	29315	3904	7916	11820	31.38	46.92	40.32
18	Kerala	Kerala Board For Public Examination	2436	2383	4819	303	477	780	12.44	20.02	16.19
19		Board of Secondary Education Madhya Pradesh, Bhopal	34126	42842	76968	10589	16917	27506	31.03	39.49	35.74
20	Madhya Pradesh	Maharshi Patanjali Sanskrit Sansthan,Bhopal(Madhya Pradesh)	1	5	6	0	3	3	0.00	60.00	50.00
21		Maharshi Sandipani Rashtriya veda Sanskrit Shiksha Board, Ujjain									

					RESU	LTS OF SEC	ONDARY EXA	AMINATION-	2024		
				7	Гable 24- Exa	mination Resu	lts - Governme	ent School - Sc	heduled Tribe	;	
						Nu	mber of Stude	nts			
Sl. No.	State	Name of the Board					Total, Number		Percentage	e of Students p	assed with
	~~~~		Total Num	ber of Studen	its Passed	pa	ssed with mar	ks		marks	
							60% & above			60% & above	
			Boys	Girls	Total	Boys	Girls	Total	Boys	Girls	Total
22	Maharashtra	Maharashtra State Board of Secondary & Higher Secondary Education	11340	13650	24990	6904	9782	16686	60.88	71.66	66.77
23	Manipur	Board of Secondary Education, Manipur	1735	1804	3539	808	1006	1814	46.57	55.76	51.26
24	Meghalaya	Meghalaya Board of School Education	565	705	1270	58	43	101	10.27	6.10	7.95
25	Mizoram	Mizoram Board of School Education	1845	2241	4086	327	567	894	17.72	25.30	21.88
26	Nagaland	Nagaland Board of School Education	914	1360	2274	213	393	606	23.30	28.90	26.65
27	New Delhi	Rashtriya Sanskrit Sansthan New delhi									
28	New Dellii	Delhi Board of School Education (DBSE)	46	31	77	46	30	76	100.00	96.77	98.70
29	Odisha	Board of Secondary Education, Odisha	40055	47882	87937	4678	7242	11920	11.68	15.12	13.56
30	Punjab	Punjab School Education Board	7	16	23	6	14	20	85.71	87.50	86.96
31	Daiaethan	Board of Secondary Education, Rajasthan	44402	52065	96467	14562	20767	35329	32.80	39.89	36.62
32		Banasthali Vidyapith , Rajasthan#									
33	Tamil Nadu	State Board of School Education, Tamil Nadu	2872	3399	6271	1291	1947	3238	44.95	57.28	51.63
34	Telangana	Directorate of Government Examination, Telangana	9950	6567	16517						
35	Tripura	Tripura Board of Secondary Education	4538	5330	9868	440	565	1005	9.70	10.60	10.18
36		Madhyamik Shiksha Parishad Uttar Pradesh	632	1045	1677	288	663	951	45.57	63.44	56.71
37		Aligarh Muslim University Board of Secondary & Sr.Secondary Education									
38	Uttar Pradesh	U.P. Dayalbag Education Institute									
39		UP Board of Secondary Sanskrit Education									
40		U.P. Board of Madrasa Education (mats)									
41		Uttarakhand Board of School Education	648	941	1589	148	386	534	22.84	41.02	33.61
42	Uttarakhand	Uttarakhand Sanskriti Shiksha Parishad									
43		Bhartiya Shiksha Board, Haridwar									
44		Madarsa Education Board, Dehradun									
45	West Bengal	West Bengal Board of Secondary Education									
46		West Bengal Board of Madrasah Education ##  Total									
		270351	328143	598494	78972	121292	200264	29.21	36.96	33.46	

^{##} Figures pertains to 'ALIM' and 'High Madarsa' as both are equivalent to High School Examination.

[#] The Institute is mainly meant for Women, Boys enrolment pertains to wards of the staff.

						RESU	LTS OF S	ECONDA	RY EXAM	INATION-	2024			
					Table 2:	5 - Examin	ation Res			led School	- Schedule	d Tribe		
								Number o	f Students					
Sl. No.	State	Name of the Board		Registered	ı		Appeared				Pas	ssed		
				gular +Priv			ular +Priv		Ann	ual (includ	ing	Day	aa Dawaanta	
					1					plementar	• /		ss Percenta	0
		Central Board of Secondary Education, New Delhi	Boys	Girls	Total	Boys	Girls	Total	Boys	Girls	Total	Boys	Girls	Total
1		Central Board of Secondary Education, New Delin	234	263	497	231	262	493	200	233	433	86.58	88.93	87.83
2	Central	Council for the Indian School Certificate	56	27	83	56	27	83	56	27	83	100.00	100.00	100.00
		Examinations, New Delhi	30	21	63	30	21	63	30	21	63	100.00	100.00	100.00
3	Andhra Pradesh	Andhra Pradesh, Board of Secondary Education	268	353	621	240	316	556	168	247	415	70.00	78.16	74.64
4	Assam	Board of Secondary Education, Assam	3997	4062	8059	3773	3887	7660	2585	2660	5245	68.51	68.43	68.47
5		Bihar School Examination Board, Patna **	599	553	1152	599	553	1152	525	497	1022	87.65	89.87	88.72
6	Bihar	Bihar Sanskrit Shiksha Board, Patna			41			41			41			100.00
7		Bihar State Madrasa Education Board, Vidyapati Marg, Patna												
8		Chhattisgarh Board of Secondary Education												
9	Chhattisgarh	Chhattisgarh Madarsa Board, Raipur												
10	Chhattisgarh	Chhattisgarh Sanskriti Vidya Mandalam, Raipur	45	24	69	45	24	69	45	22	67	100.00	91.67	97.10
11	Goa	Goa Board of Secondary & Higher Secondary Education	801	884	1685	801	884	1685	771	862	1633	96.25	97.51	96.91
12	Gujarat	Gujarat Secondary & Higher Secondary Education Board	45862	42050	87912	44774	41034	85808	33215	34718	67933	74.18	84.61	79.17
13	Haryana	Board of School Education Haryana												
14	Himachal Pradesh	Himachal Pradesh Board of School Education												
15	Jammu and Kashmir	Jammu and Kashmir Board of School Education												
16	Jharkhand	Jharkhand Academic Council, Ranchi	2288	2243	4531	2084	2112	4196	1982	2051	4033	95.11	97.11	96.12
17	Karnataka	Karnataka School Examination And Assessment Board	9367	8626	17993	9261	8543	17804	6007	7002	13009	64.86	81.96	73.07
18	Kerala	Kerala Board For Public Examination	1133	1111	2244	1120	1098	2218	1117	1095	2212	99.73	99.73	99.73
19		Board of Secondary Education Madhya Pradesh, Bhopal												
20	Madhya Pradesh	Maharshi Patanjali Sanskrit Sansthan,Bhopal(Madhya Pradesh)												
21		Maharshi Sandipani Rashtriya veda Sanskrit Shiksha Board, Ujjain												

						RESUI	LTS OF S	ECONDAI	RY EXAM	INATION-	2024			
					Table 25	- Examin			nment Aid	ed School	- Schedule	d Tribe		
								Number o	f Students					
Sl. No.	State	Name of the Board		Registered			Appeared				Pa	ssed		
			(Reg	ular +Priva	te)	(Reg	ular +Priv	ate)		ual (includ plementar	-	Pas	s Percenta	ge
			Boys	Girls	Total	Boys	Girls	Total	Boys	Girls	Total	Boys	Girls	Total
22	Maharashtra	Maharashtra State Board of Secondary & Higher Secondary Education	53572	45127	98699	52176	44225	96401	45995	41115	87110	88.15	92.97	90.36
23	Manipur	Board of Secondary Education, Manipur	69	95	164	69	94	163	67	93	160	97.10	98.94	98.16
24	Meghalaya	Meghalaya Board of School Education												
25	Mizoram	Mizoram Board of School Education	1147	1522	2669	1116	1489	2605	768	964	1732	68.82	64.74	66.49
26	Nagaland	Nagaland Board of School Education												
27	New Delhi	Rashtriya Sanskrit Sansthan New delhi												
28	New Delli	Delhi Board of School Education (DBSE)												
29	Odisha	Board of Secondary Education, Odisha	22518	20833	43351	21819	20372	42191	21160	19969	41129	96.98	98.02	97.48
30	Punjab	Punjab School Education Board	5	1	6	5	1	6	5	1	6	100.00	100.00	100.00
31	Rajacthan	Board of Secondary Education, Rajasthan												
32	Rajasthan	Banasthali Vidyapith , Rajasthan#												
33	Tamil Nadu	State Board of School Education, Tamil Nadu	720	726	1446	660	698	1358	536	652	1188	81.21	93.41	87.48
34	Telangana	Directorate of Government Examination, Telangana	225	239	464	221	229	450	190	193	383	85.97	84.28	85.11
35	Tripura	Tripura Board of Secondary Education												
36		Madhyamik Shiksha Parishad Uttar Pradesh	2712	2078	4790	2622	2019	4641	2163	1775	3938	82.49	87.91	84.85
37	Uttar Pradesh	Aligarh Muslim University Board of Secondary & Sr.Secondary Education												
38	ottai i i auesii	U.P. Dayalbag Education Institute												
39		UP Board of Secondary Sanskrit Education	53	18	71	53	18	71	43	12	55	81.13	66.67	77.46
40		U.P. Board of Madrasa Education (mats)												
41		Uttarakhand Board of School Education	278	308	586	270	297	567	247	290	537	91.48	97.64	94.71
42	Uttarakhand	Uttarakhand Sanskriti Shiksha Parishad	6	0	6	6	0	6	6	0	6	100.00		100.00
43		Bhartiya Shiksha Board, Haridwar												
44		Madarsa Education Board, Dehradun												
45	West Rengal	West Bengal Board of Secondary Education												
46		West Bengal Board of Madrasah Education ##	145055	121142	277120	142001	120102	270224	117051	114450	222270	02.60	00.21	05.00
		Total	145955	131143	277139	142001	128182	270224	117851	114478	232370	82.99	89.31	85.99

^{##} Figures pertains to 'ALIM' and 'High Madarsa' as both are equivalent to High School Examination.

[#] The Institute is mainly meant for Women, Boys enrolment pertains to wards of the staff.

					RESU	LTS OF SEC	ONDARY EX	AMINATION	- 2024		
					Table 26-		n Results - Gov		ed School		
						Nu	mber of Stude	ents			
Sl. No.	State	Name of the Board	Total Nun	iber of Studer	its Passed		otal, Number ssed with mar		Percentage	of Students p marks	assed with
							60% & above			60% & above	
			Boys	Girls	Total	Boys	Girls	Total	Boys	Girls	Total
1	Central	Central Board of Secondary Education, New Delhi	200	233	433	97	116	213	48.50	49.79	49.19
2		Council for the Indian School Certificate Examinations,New Delhi	56	27	83	53	27	80	94.64	100.00	96.39
3	Andnra Pradesn	Andhra Pradesh, Board of Secondary Education	168	247	415	56	118	174	33.33	47.77	41.93
4	Assam	Board of Secondary Education, Assam	2585	2660	5245	323	351	674	12.50	13.20	12.85
5		Bihar School Examination Board, Patna **	525	497	1022	215	175	390	40.95	35.21	38.16
6	Bihar	Bihar Sanskrit Shiksha Board, Patna			41			36			87.80
7		Bihar State Madrasa Education Board, Vidyapati Marg, Patna									
8		Chhattisgarh Board of Secondary Education									
9		Chhattisgarh Madarsa Board, Raipur									
10		Chhattisgarh Sanskriti Vidya Mandalam, Raipur	45	22	67						
11	Goa	Goa Board of Secondary & Higher Secondary Education	771	862	1633	340	525	865	44.10	60.90	52.97
12	Gujarat	Gujarat Secondary & Higher Secondary Education Board	33215	34718	67933	12840	18211	31051	38.66	52.45	45.71
13	Haryana	Board of School Education Haryana									
14	Himachal Pradesh	Himachal Pradesh Board of School Education									
15	Jammu and Kashmir	Jammu and Kashmir Board of School Education									
16	Jharkhand	Jharkhand Academic Council, Ranchi	1982	2051	4033	1254	1431	2685	63.27	69.77	66.58
17	Karnataka	Karnataka School Examination And Assessment Board	6007	7002	13009	1456	2842	4298	24.24	40.59	33.04
18	Kerala	Kerala Board For Public Examination	1117	1095	2212	170	283	453	15.22	25.84	20.48
19		Board of Secondary Education Madhya Pradesh, Bhopal									
20	Madhya Pradesh	Maharshi Patanjali Sanskrit Sansthan,Bhopal(Madhya Pradesh)									
21		Maharshi Sandipani Rashtriya veda Sanskrit Shiksha Board, Ujjain									

					RESU	LTS OF SEC	ONDARY EX	AMINATION	- 2024		
					Table 26	- Examination	Results - Go	vernment Aide	ed School		
						Nu	mber of Stude	nts			
Sl. No.	State	Name of the Board					otal, Number		Percentage	of Students p	assed with
	~~~~		Total Num	ber of Stude	nts Passed	pa	ssed with mar	ks		marks	
							60% & above			60% & above	
			Boys	Girls	Total	Boys	Girls	Total	Boys	Girls	Total
22	Maharashtra	Maharashtra State Board of Secondary & Higher Secondary Education	45995	41115	87110	26063	28094	54157	56.66	68.33	62.17
23	Manipur	Board of Secondary Education, Manipur	67	93	160	40	65	105	59.70	69.89	65.63
24	Meghalaya	Meghalaya Board of School Education									
25	Mizoram	Mizoram Board of School Education	768	964	1732	176	267	443	22.92	27.70	25.58
26	Nagaland	Nagaland Board of School Education									
27	New Delhi	Rashtriya Sanskrit Sansthan New delhi									
28	New Dellii	Delhi Board of School Education (DBSE)									
29	Odisha	Board of Secondary Education, Odisha	21160	19969	41129	1769	2080	3849	8.36	10.42	9.36
30	Punjab	Punjab School Education Board	5	1	6	1	1	2	20.00	100.00	33.33
31	Daiaethan	Board of Secondary Education, Rajasthan									
32	Rajasthan	Banasthali Vidyapith , Rajasthan#									
33	Tamil Nadu	State Board of School Education, Tamil Nadu	536	652	1188	263	423	686	49.07	64.88	57.74
34	Telangana	Directorate of Government Examination, Telangana	190	193	383						
35	Tripura	Tripura Board of Secondary Education									
36		Madhyamik Shiksha Parishad Uttar Pradesh	2163	1775	3938	1246	1145	2391	57.61	64.51	60.72
37	West Design	Aligarh Muslim University Board of Secondary & Sr.Secondary Education									
38	Uttar Pradesh	U.P. Dayalbag Education Institute									
39		UP Board of Secondary Sanskrit Education	43	12	55	43	12	55	100.00	100.00	100.00
40		U.P. Board of Madrasa Education (mats)									
41		Uttarakhand Board of School Education	247	290	537	37	156	193	14.98	53.79	35.94
42		Uttarakhand Sanskriti Shiksha Parishad	6	0	6	1	0	1	16.67		16.67
43		Bhartiya Shiksha Board, Haridwar									
44		Madarsa Education Board, Dehradun									
45	West Bengal	West Bengal Board of Secondary Education									
46	west bengai	West Bengal Board of Madrasah Education ## Total									
		117851	114478	232370	46443	56322	102801	39.41	49.20	44.24	

^{##} Figures pertains to 'ALIM' and 'High Madarsa' as both are equivalent to High School Examination.

[#] The Institute is mainly meant for Women, Boys enrolment pertains to wards of the staff.

										INATION-				
					Table	27 - Exan	nination Re	sults -Priva Number o		ed School -	Scheduled '	Tribe		
Sl. No.	State	Name of the Board		Registered		(D	Appeared				Pas	sed		
			(Reg	gular +Priv	ate)	(Reg	gular +Priv	ate)		nual (includ pplementar	0	Pas	ss Percenta	ge
			Boys	Girls	Total	Boys	Girls	Total	Boys	Girls	Total	Boys	Girls	Total
1	Central	Central Board of Secondary Education, New Delhi	21797	16941	38738	21605	16867	38472	19113	15397	34510	88.47	91.28	89.70
2	Centrai	Council for the Indian School Certificate Examinations,New Delhi	4172	3821	7993	4133	3807	7940	4077	3786	7863	98.65	99.45	99.03
3	Andhra Pradesh	Andhra Pradesh, Board of Secondary Education	3227	2111	5338	3191	2086	5277	3060	2031	5091	95.89	97.36	96.48
4	Assam	Board of Secondary Education, Assam	8404	7558	15962	8289	7498	15787	7552	6830	14382	91.11	91.09	91.10
5		Bihar School Examination Board, Patna **	179	145	324	179	145	324	150	123	273	83.80	84.83	84.26
6	Bihar	Bihar Sanskrit Shiksha Board, Patna												
7		Bihar State Madrasa Education Board, Vidyapati Marg, Patna												
8		Chhattisgarh Board of Secondary Education	6207	5484	11691	6056	5417	11473	4590	4769	9359	75.79	88.04	81.57
9	Chhattisgarh	Chhattisgarh Madarsa Board, Raipur												
10	Chhattisgarh	Chhattisgarh Sanskriti Vidya Mandalam, Raipur	69	54	123	69	54	123	60	46	106	86.96	85.19	86.18
11	Goa	Goa Board of Secondary & Higher Secondary Education	0	8	8	0	8	8	0	8	8		100.00	100.00
12	Gujarat	Gujarat Secondary & Higher Secondary Education Board	6176	4668	10844	6143	4632	10775	5276	4173	9449	85.89	90.09	87.69
13	Haryana	Board of School Education Haryana												
14	Himachal Pradesh	Himachal Pradesh Board of School Education	767	527	1294	762	525	1287	615	477	1092	80.71	90.86	84.85
15	Jammu and Kashmir	Jammu and Kashmir Board of School Education	2235	1280	3515	2235	1280	3515	1702	1063	2765	76.15	83.05	78.66
16	Jharkhand	Jharkhand Academic Council, Ranchi	5343	4539	9882	4868	4248	9116	4533	4043	8576	93.12	95.17	94.08
17	Karnataka	Karnataka School Examination And Assessment Board	6596	4823	11419	6550	4776	11326	5487	4418	9905	83.77	92.50	87.45
18	Kerala	Kerala Board For Public Examination	76	33	109	76	33	109	76	33	109	100.00	100.00	100.00
19		Board of Secondary Education Madhya Pradesh, Bhopal	12440	8400	20840	11958	8166	20124	5557	4540	10097	46.47	55.60	50.17
20	Madhya Pradesh	Maharshi Patanjali Sanskrit Sansthan,Bhopal(Madhya Pradesh)	205	133	338	198	131	329	118	90	208	59.60	68.70	63.22
21		Maharshi Sandipani Rashtriya veda Sanskrit Shiksha Board, Ujjain												

						RESU	JLTS OF S	ECONDAF	RY EXAMI	NATION-	2024			
					Table	27 - Exam	nination Re			ed School -	Scheduled	Tribe		
								Number of	f Students					
Sl. No.	State	Name of the Board		Registered			Appeared				Pas	sed		
			(Reg	ular +Priv	ate)	(Reg	gular +Priv	ate)		ual (includ oplementar	0	Pas	s Percenta	ge
			Boys	Girls	Total	Boys	Girls	Total	Boys	Girls	Total	Boys	Girls	Total
22	Maharashtra	Maharashtra State Board of Secondary & Higher Secondary Education	12066	10480	22546	11699	10225	21924	10361	9520	19881	88.56	93.11	90.68
23	Manipur	Board of Secondary Education, Manipur	4588	4805	9393	4566	4787	9353	4499	4708	9207	98.53	98.35	98.44
24	Meghalaya	Meghalaya Board of School Education												
25	Mizoram	Mizoram Board of School Education	3683	3634	7317	3596	3577	7173	2990	2988	5978	83.15	83.53	83.34
26	Nagaland	Nagaland Board of School Education	6812	7221	14033	6664	7123	13787	5377	6121	11498	80.69	85.93	83.40
27	New Delhi	Rashtriya Sanskrit Sansthan New delhi	3	4	7	2	3	5	2	2	4	100.00	66.67	80.00
28	New Delli	Delhi Board of School Education (DBSE)												
29	Odisha	Board of Secondary Education, Odisha	3941	3610	7551	3682	3421	7103	3573	3328	6901	97.04	97.28	97.16
30	Punjab	Punjab School Education Board	24	21	45	24	21	45	24	21	45	100.00	100.00	100.00
31	Rajacthan	Board of Secondary Education, Rajasthan	22678	11306	33984	22290	11198	33488	20615	10705	31320	92.49	95.60	93.53
32	Rajasthan	Banasthali Vidyapith , Rajasthan#	1	8	9	1	8	9	1	8	9	100.00	100.00	100.00
33	Tamil Nadu	State Board of School Education, Tamil Nadu	676	471	1147	665	464	1129	621	448	1069	93.38	96.55	94.69
34	Telangana	Directorate of Government Examination, Telangana	8248	4063	12311	8167	4041	12208	7662	3877	11539	93.82	95.94	94.52
35	Tripura	Tripura Board of Secondary Education												
36		Madhyamik Shiksha Parishad Uttar Pradesh	8030	7072	15102	6712	6461	13173	5584	5926	11510	83.19	91.72	87.38
37		Aligarh Muslim University Board of Secondary & Sr.Secondary Education												
38	Uttar Pradesh	U.P. Dayalbag Education Institute	10	7	17	10	7	17	10	7	17	100.00	100.00	100.00
39		UP Board of Secondary Sanskrit Education	31	11	42	31	11	42	21	7	28	67.74	63.64	66.67
40		U.P. Board of Madrasa Education (mats)												
41		Uttarakhand Board of School Education	730	423	1153	681	408	1089	650	401	1051	95.45	98.28	96.51
42	Uttarakhand	Uttarakhand Sanskriti Shiksha Parishad												
43	Uttarakhand	Bhartiya Shiksha Board, Haridwar												
44		Madarsa Education Board, Dehradun												
45	45 West Bengal	West Bengal Board of Secondary Education												
46		West Bengal Board of Madrasah Education ##												
		Total	149414	113661	263075	145102	111428	256530	123956	99894	223850	85.43	89.65	87.26

^{##} Figures pertains to 'ALIM' and 'High Madarsa' as both are equivalent to High School Examination.

[#] The Institute is mainly meant for Women, Boys enrolment pertains to wards of the staff.

					RESU	ULTS OF SEC	ONDARY EXA	AMINATION-	2024		
				Ta	able 28- Exam		s - Private Un-		Scheduled Tri	be	
							mber of Stude				
Sl. No.	State	Name of the Board	Total Nun	nber of Studen	its Passed		Total, Number ssed with mar		Percentage of	Students passo	ed with marks
							60% & above			60% & above	
			Boys	Girls	Total	Boys	Girls	Total	Boys	Girls	Total
1	Central	Central Board of Secondary Education, New Delhi	19113	15397	34510	10379	10129	20508	54.30	65.79	59.43
2	007107101	Council for the Indian School Certificate Examinations,New Delhi	4077	3786	7863	2823	2983	5806	69.24	78.79	73.84
3	Andhra Pradesh	Andhra Pradesh, Board of Secondary Education	3060	2031	5091	2535	1800	4335	82.84	88.63	85.15
4	Assam	Board of Secondary Education, Assam	7552	6830	14382	3898	3614	7512	51.62	52.91	52.23
5		Bihar School Examination Board, Patna **	150	123	273	67	43	110	44.67	34.96	40.29
6	Bihar	Bihar Sanskrit Shiksha Board, Patna									
7		Bihar State Madrasa Education Board, Vidyapati Marg, Patna									
8		Chhattisgarh Board of Secondary Education	4590	4769	9359	2245	3076	5321	48.91	64.50	56.85
9	Chhattisgarh	Chhattisgarh Madarsa Board, Raipur									
10	Cimatusgam	Chhattisgarh Sanskriti Vidya Mandalam, Raipur	60	46	106						
11	Goa	Goa Board of Secondary & Higher Secondary Education	0	8	8	0	7	7		87.50	87.50
12	Gujarat	Gujarat Secondary & Higher Secondary Education Board	5276	4173	9449	3394	3069	6463	64.33	73.54	68.40
13	Haryana	Board of School Education Haryana									
14	Himachal Pradesh	Himachal Pradesh Board of School Education	615	477	1092	582	470	1052	94.63	98.53	96.34
15	Jammu and Kashmir	Jammu and Kashmir Board of School Education	1702	1063	2765						
16	Jharkhand	Jharkhand Academic Council, Ranchi	4533	4043	8576	2795	2654	5449	61.66	65.64	63.54
17	Karnataka	Karnataka School Examination And Assessment Board	5487	4418	9905	2699	2977	5676	49.19	67.38	57.30
18	Kerala	Kerala Board For Public Examination	76	33	109	21	17	38	27.63	51.52	34.86
19		Board of Secondary Education Madhya Pradesh, Bhopal	5557	4540	10097	2733	2793	5526	49.18	61.52	54.73
20	Madhya Pradesh	Maharshi Patanjali Sanskrit Sansthan,Bhopal(Madhya Pradesh)	118	90	208	89	65	154	75.42	72.22	74.04
21		Maharshi Sandipani Rashtriya veda Sanskrit Shiksha Board, Ujjain									

					RESU	JLTS OF SEC	ONDARY EX	AMINATION-	2024		
				Ta	ible 28- Exam	ination Results	s - Private Un-	Aided School -	Scheduled Tri	be	
						Nu	mber of Stude	nts			
Sl. No.	State	Name of the Board	Total Nun	aber of Studen	ts Passed		Total, Number ssed with mar		Percentage of	Students passe	ed with marks
							60% & above			60% & above	
			Boys	Girls	Total	Boys	Girls	Total	Boys	Girls	Total
22	Maharashtra	Maharashtra State Board of Secondary & Higher Secondary Education	10361	9520	19881	5562	5798	11360	53.68	60.90	57.14
23	Manipur	Board of Secondary Education, Manipur	4499	4708	9207	2879	3176	6055	63.99	67.46	65.77
24	Meghalaya	Meghalaya Board of School Education									
25	Mizoram	Mizoram Board of School Education	2990	2988	5978	1368	1551	2919	45.75	51.91	48.83
26	Nagaland	Nagaland Board of School Education	5377	6121	11498	3177	4327	7504	59.08	70.69	65.26
27	New Delhi	Rashtriya Sanskrit Sansthan New delhi	2	2	4	0	0	0	0.00	0.00	0.00
28	New Belli	Delhi Board of School Education (DBSE)									
29	Odisha	Board of Secondary Education, Odisha	3573	3328	6901	660	880	1540	18.47	26.44	22.32
30	Punjab	Punjab School Education Board	24	21	45	14	21	35	58.33	100.00	77.78
31	Rajasthan	Board of Secondary Education, Rajasthan	20615	10705	31320	11724	7522	19246	56.87	70.27	61.45
32	Kajastilali	Banasthali Vidyapith , Rajasthan#	1	8	9	1	8	9	100.00	100.00	100.00
33	Tamil Nadu	State Board of School Education, Tamil Nadu	621	448	1069	451	386	837	72.62	86.16	78.30
34	Telangana	Directorate of Government Examination, Telangana	7662	3877	11539						
35	Tripura	Tripura Board of Secondary Education									
36		Madhyamik Shiksha Parishad Uttar Pradesh	5584	5926	11510	3638	4457	8095	65.15	75.21	70.33
37		Aligarh Muslim University Board of Secondary & Sr.Secondary Education									
38	Uttar Pradesh	U.P. Dayalbag Education Institute	10	7	17	6	4	10	60.00	57.14	58.82
39		UP Board of Secondary Sanskrit Education	21	7	28	21	7	28	100.00	100.00	100.00
40		U.P. Board of Madrasa Education (mats)									
41		Uttarakhand Board of School Education	650	401	1051	264	255	519	40.62	63.59	49.38
42	Uttarakhand	Uttarakhand Sanskriti Shiksha Parishad									
43		Bhartiya Shiksha Board, Haridwar									
44		Madarsa Education Board, Dehradun									
45	West Bengal	West Bengal Board of Secondary Education									
46	.vest bengai	West Bengal Board of Madrasah Education ##									
		Total	123956	99894	223850	64025	62089	126114	51.65	62.15	56.34

^{##} Figures pertains to 'ALIM' and 'High Madarsa' as both are equivalent to High School Examination.

[#] The Institute is mainly meant for Women, Boys enrolment pertains to wards of the staff.

						RESU	LTS OF S	ECONDAI	RY EXAM	INATION-	- 2024			
						Table 29	- Examin			s - Schedul	ed Tribe			
								Number o	Students					
Sl. No.	State	Name of the Board	1	Registered			Appeared				Pas	ssed		
			(Reg	gular +Priv	ate)	(Reg	gular +Priv	ate)		ual (includ		Pas	s Percenta	ge
			Boys	Girls	Total	Boys	Girls	Total	Bovs	oplementar Girls	ry) Total	Boys	Girls	Total
1		Central Board of Secondary Education, New Delhi	9122	7157	16279	8982	7072		•	6617	14921	92.45		
1	Central		9122	/15/	16279	8982	7072	16054	8304	6617	14921	92.43	93.57	92.94
2		Council for the Indian School Certificate Examinations,New Delhi												
3	Andhra Pradesh	Andhra Pradesh, Board of Secondary Education												
4	Assam	Board of Secondary Education, Assam												
5		Bihar School Examination Board, Patna **												
6	Bihar	Bihar Sanskrit Shiksha Board, Patna												
7		Bihar State Madrasa Education Board, Vidyapati												
8		Marg, Patna Chhattisgarh Board of Secondary Education												
9		Chhattisgarh Madarsa Board, Raipur												
10	Chhattisgarh	Chhattisgarh Sanskriti Vidya Mandalam, Raipur												
11	Goa	Goa Board of Secondary & Higher Secondary Education	1	0	1	1	0	1	0	0	0	0.00		0.00
12	Gujarat	Gujarat Secondary & Higher Secondary Education Board	784	1037	1821	779	1023	1802	721	985	1706	92.55	96.29	94.67
13	Haryana	Board of School Education Haryana												
14	Himachal Pradesh	Himachal Pradesh Board of School Education												
15	Jammu and Kashmir	Jammu and Kashmir Board of School Education												
16	Jharkhand	Jharkhand Academic Council, Ranchi	4426	5601	10027	4072	5329	9401	3862	5157	9019	94.84	96.77	95.94
17	Karnataka	Karnataka School Examination And Assessment Board												
18	Kerala	Kerala Board For Public Examination												
19		Board of Secondary Education Madhya Pradesh, Bhopal												
20	Madhya Pradesh	Maharshi Patanjali Sanskrit Sansthan,Bhopal(Madhya Pradesh)												
21		Maharshi Sandipani Rashtriya veda Sanskrit Shiksha Board, Ujjain												

						RESU	LTS OF S	ECONDAI	RY EXAM	INATION-	- 2024			
						Table 29			lts -Others	- Schedul	ed Tribe			
								Number o	f Students					
Sl. No.	State	Name of the Board		Registered			Appeared				Pas	sed		
			(Reg	ular +Priv	ate)	(Reg	ular +Priv	ate)		ual (includ plementa	0	Pas	s Percenta	ge
			Boys	Girls	Total	Boys	Girls	Total	Boys	Girls	Total	Boys	Girls	Total
22	Maharashtra	Maharashtra State Board of Secondary & Higher Secondary Education	18	11	29	18	11	29	18	10	28	100.00	90.91	96.55
23	Manipur	Board of Secondary Education, Manipur												
24	Meghalaya	Meghalaya Board of School Education	19934	27885	47819	19525	27412	46937	10771	15443	26214	55.17	56.34	55.85
25	Mizoram	Mizoram Board of School Education	991	1244	2235	969	1213	2182	782	939	1721	80.70	77.41	78.87
26	Nagaland	Nagaland Board of School Education												
27	New Delhi	Rashtriya Sanskrit Sansthan New delhi												
28	New Deini	Delhi Board of School Education (DBSE)												
29	Odisha	Board of Secondary Education, Odisha												
30	Punjab	Punjab School Education Board												
31	Daiaethan	Board of Secondary Education, Rajasthan	46	37	83	37	32	69	11	12	23	29.73	37.50	33.33
32	Rajasthan	Banasthali Vidyapith , Rajasthan#												
33	Tamil Nadu	State Board of School Education, Tamil Nadu												
34	Telangana	Directorate of Government Examination, Telangana	8956	15146	24102	8828	14919	23747	8042	13669	21711	91.10	91.62	91.43
35	Tripura	Tripura Board of Secondary Education												
36		Madhyamik Shiksha Parishad Uttar Pradesh	51	26	77	46	25	71	27	18	45	58.70	72.00	63.38
37		Aligarh Muslim University Board of Secondary & Sr.Secondary Education												
38	Uttar Pradesh	U.P. Dayalbag Education Institute												
39		UP Board of Secondary Sanskrit Education												
40		U.P. Board of Madrasa Education (mats)												
41		Uttarakhand Board of School Education												
42	Uttarakhand	Uttarakhand Sanskriti Shiksha Parishad												
43		Bhartiya Shiksha Board, Haridwar	4	5	9	4	5	9	4	5	9	100.00	100.00	100.00
44		Madarsa Education Board, Dehradun												
45	West Bengal	West Bengal Board of Secondary Education												
46		West Bengal Board of Madrasah Education ##												
		Total	44333	58149	102482	43261	57041	100302	32542	42855	75397	75.22	75.13	75.17

^{##} Figures pertains to 'ALIM' and 'High Madarsa' as both are equivalent to High School Examination.

[#] The Institute is mainly meant for Women, Boys enrolment pertains to wards of the staff.

						JLTS OF SEC					
					Table 30	0- Examination			ed Tribe		
							mber of Stude		1		
Sl. No.	State	Name of the Board	Total Nun	aber of Studen	ts Passed		otal, Number ssed with mar		Percentage of	Students passe	d with marks
							60% & above			60% & above	
			Boys	Girls	Total	Boys	Girls	Total	Boys	Girls	Total
1	Central	Central Board of Secondary Education, New Delhi	8304	6617	14921	5685	4942	10627	68.46	74.69	71.22
2	Central	Council for the Indian School Certificate Examinations,New Delhi									
3	Andhra Pradesh	Andhra Pradesh, Board of Secondary Education									
4	Assam	Board of Secondary Education, Assam									
5		Bihar School Examination Board, Patna **									
6	Bihar	Bihar Sanskrit Shiksha Board, Patna									
7		Bihar State Madrasa Education Board, Vidyapati									
8		Marg, Patna Chhattisgarh Board of Secondary Education									
9		Chhattisgarh Madarsa Board, Raipur									
10	Cilliatusgarii	Chhattisgarh Sanskriti Vidya Mandalam, Raipur									
11	G0a	Goa Board of Secondary & Higher Secondary Education									
12	Gujarat	Gujarat Secondary & Higher Secondary Education Board	721	985	1706	532	745	1277	73.79	75.63	74.85
13	Haryana	Board of School Education Haryana									
14	Himachal Pradesh	Himachal Pradesh Board of School Education									
15	Jammu and Kashmir	Jammu and Kashmir Board of School Education									
16	Jharkhand	Jharkhand Academic Council, Ranchi	3862	5157	9019	2378	3810	6188	61.57	73.88	68.61
17	Karnataka	Karnataka School Examination And Assessment Board									
18	Kerala	Kerala Board For Public Examination									
19		Board of Secondary Education Madhya Pradesh, Bhopal									
20		Maharshi Patanjali Sanskrit Sansthan,Bhopal(Madhya Pradesh)									
21		Maharshi Sandipani Rashtriya veda Sanskrit Shiksha Board, Ujjain									

					RESU	JLTS OF SEC	ONDARY EXA	AMINATION-	- 2024		
					Table 3	0- Examination			ed Tribe		
							mber of Stude		1		
Sl. No.	State	Name of the Board					otal, Number ssed with mar		Percentage of	Students passe	d with marks
			Total Nun	ber of Studen	ts Passed	pa	sseu with mar	KS			
							60% & above			60% & above	
			Boys	Girls	Total	Boys	Girls	Total	Boys	Girls	Total
22	Maharashtra	Maharashtra State Board of Secondary & Higher Secondary Education	18	10	28	14	9	23	77.78	90.00	82.14
23	Manipur	Board of Secondary Education, Manipur									
24	Meghalaya	Meghalaya Board of School Education	10771	15443	26214	1697	2672	4369	15.76	17.30	16.67
25	Mizoram	Mizoram Board of School Education	782	939	1721	349	460	809	44.63	48.99	47.01
26	Nagaland	Nagaland Board of School Education									
27	New Delhi	Rashtriya Sanskrit Sansthan New delhi									
28	New Dellii	Delhi Board of School Education (DBSE)									
29	Odisha	Board of Secondary Education, Odisha									
30	Punjab	Punjab School Education Board									
31	Rajasthan	Board of Secondary Education, Rajasthan	11	12	23	1	1	2	9.09	8.33	8.70
32	Kajastilali	Banasthali Vidyapith , Rajasthan#									
33	Tamil Nadu	State Board of School Education, Tamil Nadu									
34	Telangana	Directorate of Government Examination, Telangana	8042	13669	21711				0.00	0.00	0.00
35	Tripura	Tripura Board of Secondary Education									
36		Madhyamik Shiksha Parishad Uttar Pradesh	27	18	45	14	8	22	51.85	44.44	48.89
37		Aligarh Muslim University Board of Secondary &									
38	Uttar Pradesh	Sr.Secondary Education U.P. Dayalbag Education Institute									
39		UP Board of Secondary Sanskrit Education									
40		U.P. Board of Madrasa Education (mats)									
41		Uttarakhand Board of School Education									
42	Uttarakhand	Uttarakhand Sanskriti Shiksha Parishad									
43		Bhartiya Shiksha Board, Haridwar	4	5	9	2	5	7	50.00	100.00	77.78
44		Madarsa Education Board, Dehradun									
45	West Dong-1	West Bengal Board of Secondary Education									
46	West Bengal	West Bengal Board of Madrasah Education ##									
		Total	32542	42855	75397	10672	12652	23324	32.79	29.52	30.93

^{##} Figures pertains to 'ALIM' and 'High Madarsa' as both are equivalent to High School Examination.

[#] The Institute is mainly meant for Women, Boys enrolment pertains to wards of the staff.

						DECL	HTC OF C	All Cate		NATION	0024			
						KESU		31 - Opei			2024			
								Number of						
Sl. No.	State	Name of the Board	F	Registered	1		Appeared	ı			Pas	sed		
							••			Annual		Pas	s Percent	age
			Boys	Girls	Total	Boys	Girls	Total	Boys	Girls	Total	Boys	Girls	Total
1	2	3	4	5	6	7	8	9	10	11	12	13	14	15
1	Central	National Institute of Open Schooling	142052	91216	233268	114315	76681	190996	73183	41681	114864	64.02	54.36	60.14
2	Andhra Pradesh	Andhra Pradesh Open School Society	26858	23436	50294	25373	22265	47638	14238	13510	27748	56.11	60.68	58.25
3	Chhattisgarh	Chhattisgarh State Open School	24198	16821	41019	22467	15924	38391	11944	8954	20898	53.16	56.23	54.43
4	Madhya Pradesh	MP State Open School Education board, Bhopal	113476	84837	198313	102057	76992	179049	51180	40596	91776	50.15	52.73	51.26
5	Punjab	Open School Board, Punjab	7479	4071	11550	7094	3876	10970	5368	3214	8582	75.67	82.92	78.23
6	Rajasthan	Rajasthan State Open School	26686	42371	69057	26463	41655	68118	9569	15440	25009	36.16	37.07	36.71
7	Telangana	Telangana Open School Society, Hyderabad	28461	17768	46229	26238	16477	42715	12249	9205	21454	46.68	55.87	50.23
8	West Bengal	West Bengal Council of Rabindra Open Schooling	5770	7161	12931	5122	6069	11191	4110	5723	9833	80.24	94.30	87.87
9	Haryana	Haryana State Open Board	14512	8777	23289	12330	7740	20070	6094	4025	10119	49.42	52.00	50.42
10	Sikkim	Board of Open Schooling and Skill Education, Sikkim	8570	3725	12295	8225	3586	11811	7811	3449	11260	94.97	96.18	95.33
11	Himachal Pradesh	Himachal Pradesh state open school	2454	1754	4208	2454	1754	4208	1459	1023	2482	59.45	58.32	58.98
	Tota		400516	301937	702453	352138	273019	625157	197205	146820	344025	56.00	53.78	55.03

							Categories				
		-			RESUL		DARY EXAMIN Open School B		•		
							er of Students				
Sl. No.	State	Name of the Board	Total Num	ber of Studer	ıts Passed		otal, Number ssed with ma		Percentage w	e of Studen vith marks	ts passed
							60% & above		60	% & above	:
			Boys	Girls	Total	Boys	Girls	Total	Boys	Girls	Total
1	2	3	4	5	6	7	8	9	10	11	12
1	Central	National Institute of Open Schooling	73183	41681	114864	45364	27240	72604	61.99	65.35	63.21
2	Andhra Pradesh	Andhra Pradesh Open School Society	14238	13510	27748	4999	5785	10784	35.11	42.82	38.86
3	Chhattisgarh	Chhattisgarh State Open School	11944	8954	20898						
4	Madhya Pradesh	MP State Open School Education board, Bhopal	51180	40596	91776	3448	2674	6122	6.74	6.59	6.67
5	Punjab	Open School Board, Punjab	5368	3214	8582	1387	1296	2683	25.84	40.32	31.26
6	Rajasthan	Rajasthan State Open School	9569	15440	25009	1409	3175	4584	14.72	20.56	18.33
7	Telangana	Telangana Open School Society, Hyderabad	12249	9205	21454	2117	2516	4633	17.28	27.33	21.60
8	West Bengal	West Bengal Council of Rabindra Open Schooling	4110	5723	9833	3562	5077	8639	86.67	88.71	87.86
9	Haryana	Haryana State Open Board	6094	4025	10119						
10	Sikkim	Board of Open Schooling and Skill Education, Sikkim	7811	3449	11260						
11	Himachal Pradesh	Himachal Pradesh state open school	1459	1023	2482	694	448	1142	47.57	43.79	46.01
	Tota	I	197205	146820	344025	62980	48211	111191	31.94	32.84	32.32

								Schedul	ed Caste					
						RESU		ECONDAR			2024			
								33 - Oper Number o						
Sl. No.	State	Name of the Board					1	vuilibei 0	Students	•				
51. 140.	State	Name of the Board	R	egistered	i		Appeared	l			Pas	sed		
										Annual		Pas	s Percent	age
			Boys	Girls	Total	Boys	Girls	Total	Boys	Girls	Total	Boys	Girls	Total
1	2	3	17	18	19	20	21	`	23	24	25	26	27	28
1	Central	National Institute of Open Schooling	10264	7256	17520	7914	6116	14036	4635	2984	7619	58.57	48.79	54.28
2	Andhra Pradesh	Andhra Pradesh Open School Society	5517	4692	10209	5219	4478	9697	2895	2627	5522	55.47	58.66	56.95
3	Chhattisgarh	Chhattisgarh State Open School	4154	2876	7030	3888	2730	6618	2059	1526	3585	52.96	55.90	54.17
4	Madhya Pradesh	MP State Open School Education board, Bhopal	24040	18569	42609	21636	16712	38348	10521	9021	19542	48.63	53.98	50.96
5	Punjab	Open School Board, Punjab	2066	1217	3283	1969	1165	3134	1479	974	2453	75.11	83.61	78.27
6	Rajasthan	Rajasthan State Open School	4508	4203	8711	4473	4154	8627	1545	1487	3032	34.54	35.80	35.15
7	Telangana	Telangana Open School Society, Hyderabad	4156	2655	6811	3851	2452	6303	1851	1343	3194	48.07	`	50.67
8	West Bengal	West Bengal Council of Rabindra Open Schooling	391	376	767	326	343	669	287	325	612	88.04	94.75	91.48
9	Haryana	Haryana State Open Board	4397	2880	7277	3772	2555	6327	1872	1312	3184	49.63	51.35	50.32
10	Sikkim	Board of Open Schooling and Skill Education, Sikkim	550	275	825	544	269	813	528	266	794	97.06	98.88	97.66
11	Himachal Pradesh	Himachal Pradesh state open school	677	552	1229	677	552	1229	356	265	621	52.58	48.01	50.53
	Tota		60720	45551	106271	54269	41526	95801	28028	22130	50158	51.65	53.29	52.36

					DECIII	Sche TS OF SECONI	duled Caste	ATION. 202	24.		
					RESUL	Table 34 - 0	pen School B		/*F		
Sl. No.	State	Name of the Board	Total Num	ber of Studen	its Passed	Out of the To	er of Students otal, Number of sed with mark			ge of Student with marks	_
							0% & above			60% & above	
1	2	3	Boys 4	Girls 5	Total 6	Boys 7	Girls 8	Total 9	Boys 10	Girls 11	Total 12
1	Central	National Institute of Open Schooling	6600	4104	10704	2941	1949	-	44.56	47.49	45.68
2	Andhra Pradesh	Andhra Pradesh Open School Society	2895	2627	5522	964	1052	2016	33.30	40.05	36.51
3	Chhattisgarh	Chhattisgarh State Open School	2059	1526	3585						
4	Madhya Pradesh	MP State Open School Education board, Bhopal	10521	9021	19542	729	547	1275	6.93	6.06	6.52
5	Punjab	Open School Board, Punjab	1479	974	2453	358	382	740	24.21	39.22	30.17
6	Rajasthan	Rajasthan State Open School	1545	1487	3032	183	233	416	11.84	15.67	13.72
7	Telangana	Telangana Open School Society, Hyderabad	1851	1343	3194	297	326	623	16.05	24.27	19.51
8	West Bengal	West Bengal Council of Rabindra Open Schooling	287	325	612	244	296	540	85.02	91.08	88.24
9	Haryana	Haryana State Open Board	1872	1312	3184						
10	Sikkim	Board of Open Schooling and Skill Education, Sikkim	528	266	794						
11	Himachal Pradesh	Himachal Pradesh state open school	356	265	621	122	96	218	34.27	36.23	35.10
	Tota	I	29993	23250	53243	5838	4881	10718	19.46	20.99	20.13

								Schedul						
						RESU		ECONDAR 35 - Oper			2024			
								Number o						
Sl. No.	State	Name of the Board	R	legistered	l		Appeared				Pas	sed		
										Annual		Pas	s Percent	age
			Boys	Girls	Total	Boys	Girls	Total	Boys	Girls	Total	Boys	Girls	Total
1	2	3	29	30	31	32	33	34	35	36	37	38	39	40
1	Central	National Institute of Open Schooling	9947	8146	18093	8276	6948	15224	5433	4428	9861	65.65	63.73	64.77
2	Andhra Pradesh	Andhra Pradesh Open School Society	2249	1604	3853	2149	1516	3665	1284	987	2271	59.75	65.11	61.96
3	Chhattisgarh	Chhattisgarh State Open School	5752	4363	10115	5205	4068	9273	3027	2507	5534	58.16	61.63	59.68
4	Madhya Pradesh	MP State Open School Education board, Bhopal	16878	15582	32460	15190	14023	29213	5548	5562	11110	36.52	39.66	38.03
5	Punjab	Open School Board, Punjab	4	4	8	4	4	8	4	4	8	100.00	100.00	100.00
6	Rajasthan	Rajasthan State Open School	2877	2437	5314	2866	2416	5282	859	733	1592	29.97	30.34	30.14
7	Telangana	Telangana Open School Society, Hyderabad	2886	1497	4383	2692	1379	4071	1348	724	2072	50.07	52.50	50.90
8	West Bengal	West Bengal Council of Rabindra Open Schooling	151	146	297	132	138	270	113	122	235	85.61	88.41	87.04
9	Haryana	Haryana State Open Board												
10	Sikkim	Board of Open Schooling and Skill Education, Sikkim	336	298	634	326	285	611	317	274	591	97.24	96.14	96.73
11	Himachal Pradesh	Himachal Pradesh state open school	98	96	194	98	96	194	53	60	113	54.08	62.50	58.25
	Tota		41178	34173	75351	36938	30873	67811	17986	15401	33387	48.69	49.89	49.24

					RESUL	TS OF SECON Table 36 -	eduled Tribe NDARY EXAM Open School Der of Studen	INATION- 20 Board	24		
Sl. No.	State	Name of the Board	Total Num	per of Student	s Passed	Studen	the Total, Nu ts passed wit	h marks	7	ge of Student with marks	
							60% & above			0% & above	
1	2	3	Boys 4	Girls 5	Total 6	Boys 7	Girls 8	Total 9	Boys 10	Girls 11	Total 12
	Central	National Institute of Open Schooling	5433	4428	9861	3309	2706	6015	60.91	61.11	61.00
2	Andhra Pradesh	Andhra Pradesh Open School Society	1284	987	2271	395	399	794	30.76	40.43	34.96
3	Chhattisgarh	Chhattisgarh State Open School	3027	2507	5534						
4	Madhya Pradesh	MP State Open School Education board, Bhopal	5548	5562	11110	353	381	734	6.36	6.85	6.61
5	Punjab	Open School Board, Punjab	4	4	8	2	1	3	50.00	25.00	37.50
6	Rajasthan	Rajasthan State Open School	859	733	1592	82	90	172	9.55	12.28	10.80
7	Telangana	Telangana Open School Society, Hyderabad	1348	724	2072	280	181	461	20.77	25.00	22.25
8	West Bengal	West Bengal Council of Rabindra Open Schooling	113	122	235	89	101	190	78.76	82.79	80.85
9	Haryana	Haryana State Open Board									
10	Sikkim	Board of Open Schooling and Skill Education, Sikkim	317	274	591						
11	Himachal Pradesh	Himachal Pradesh state open school	53	60	113	19	24	43	35.85	40.00	38.05
	Tota		17986	15401	33387	4529	3883	8412	25.18	25.21	25.20

Table 37 - SECONDARY EXAMINATION RESULTS DURING 2014-2024 (CENTRAL/STATE BOARDS)

									Nu	mber of Studer	nts								
Vear	Coverage (No. of			All Cate	gories					Schedule	ed Caste					Schedule	d Tribe		
Year	Boards)		Appeared			Passed			Appeared			Passed			Appeared			Passed	
		Boys	Girls	Total	Boys	Girls	Total	Boys	Girls	Total	Boys	Girls	Total	Boys	Girls	Total	Boys	Girls	Total
1	2	3	4	5	6	7	8	9	10	11	12	13	14	15	16	17	18	19	20
2014	35	1,02,29,689	86,25,318	1,88,55,007	80,41,716	70,53,738	1,50,95,454	17,56,049	14,85,264	32,41,313	12,68,455	11,24,169	23,92,624	7,57,751	6,94,604	14,52,355	5,01,712	4,50,920	9,52,632
2015	35	1,00,78,588	87,08,092	1,87,86,680	78,30,993	70,38,908	1,48,69,901	17,28,900	14,95,210	32,24,110	12,44,282	11,19,501	23,63,783	7,56,299	7,11,597	14,67,896	4,91,790	4,49,720	9,41,510
2016	42	1,04,46,940	89,48,878	1,93,95,818	81,18,493	71,40,555	1,52,59,048	18,40,866	15,90,816	34,31,682	13,24,673	11,87,053	25,11,726	7,79,133	7,34,656	15,13,789	5,07,673	4,76,877	9,84,550
2017	41	1,03,48,879	89,80,409	1,93,29,288	78,75,107	70,08,989	1,48,84,096	18,21,719	16,19,061	34,40,780	12,68,786	11,63,597	24,32,383	7,60,652	7,34,458	14,95,110	5,10,976	4,93,145	10,04,121
2018#	42	1,01,89,637	89,59,443	1,91,51,834	76,50,247	69,12,784	1,49,96,277	17,86,065	15,95,029	34,25,079	12,78,347	11,61,297	24,81,517	7,46,556	7,26,811	14,81,475	5,02,088	4,93,657	10,02,800
2019	42	98,50,942	88,43,362	1,86,94,304	77,52,633	72,99,656	1,50,52,289	17,09,252	15,68,853	32,78,105	12,59,773	12,10,476	24,70,249	7,23,695	7,19,977	14,43,672	4,86,474	5,00,088	9,86,562
2020	42	98,35,651	88,43,878	1,86,79,529	81,61,996	76,06,198	1,57,68,194	17,02,003	15,77,973	32,79,976	13,60,466	13,01,579	26,62,045	7,17,816	7,16,716	14,34,532	5,17,958	5,31,278	10,49,236
2021	42	1,02,82,178	90,78,733	1,93,60,911	1,00,85,329	88,88,551	1,89,73,880	18,08,475	16,21,653	34,30,128	17,71,675	15,82,020	33,53,695	7,93,622	7,78,915	15,72,537	7,66,323	7,52,042	15,18,365
2022	42	97,66,870	88,29,794	1,85,96,664	81,78,331	76,70,644	1,58,48,975	15,89,517	14,24,046	30,13,563	12,41,431	11,73,763	24,15,194	6,19,870	6,29,833	12,49,703	4,55,978	4,92,115	9,48,093
2023	41	96,42,045	88,86,097	1,85,28,142	80,35,879	76,99,243	1,57,35,122	16,83,214	15,86,223	32,69,437	13,26,831	13,05,973	26,32,804	7,09,267	7,25,608	14,34,875	5,26,866	5,67,235	10,94,101
2024	45	95,56,906	89,96,770	1,85,53,676	82,71,484	80,65,669	1,63,37,153	16,64,418	16,02,888	32,71,000	13,78,509	13,84,398	27,66,094	7,12,339	7,35,425	14,47,805	5,62,527	6,05,528	11,68,096

Table 38 -SECONDARY EXAMINATION RESULTS DURING 2014-2024 (OPEN SCHOOL BOARDS)

									Nu	ımber of Stude	ıts								
Year	Coverage (No. of			All Cate	egories					Schedul	ed Caste					Schedule	d Tribe		
rear	Boards)		Appeared			Passed			Appeared			Passed			Appeared			Passed	
		Boys	Girls	Total	Boys	Girls	Total	Boys	Girls	Total	Boys	Girls	Total	Boys	Girls	Total	Boys	Girls	Total
1	2	3	4	5	6	7	8	9	10	11	12	13	14	15	16	17	18	19	20
2014	6	3,72,178	2,39,081	6,11,259	1,79,739	1,18,181	2,97,920	52,681	33,237	85,918	26,293	18,021	44,314	43,762	40,573	84,335	20,411	18,876	39,287
2015	6	2,13,979	1,57,478	3,71,457	1,37,173	97,881	2,35,054	33,829	23,828	57,657	22,432	16,629	39,061	27,689	25,193	52,882	18,160	16,443	34,603
2016	7	3,73,506	2,40,632	6,14,138	1,48,004	1,05,116	2,53,120	1,17,348	65,224	1,82,572	47,203	28,752	75,955	52,907	38,349	91,256	20,222	14,997	35,219
2017	7	4,16,151	2,30,386	6,46,537	1,53,640	97,756	2,51,396	62,764	36,693	99,457	22,025	15,076	37,101	43,692	36,302	79,994	17,229	15,876	33,105
2018	8	4,64,600	2,60,884	7,25,484	2,01,532	1,26,631	3,28,163	75,174	37,986	1,13,160	30,927	19,102	50,029	44,918	37,553	82,471	20,432	17,863	38,295
2019	8	4,36,892	2,59,264	6,96,156	1,93,100	1,44,648	3,37,748	66,878	48,787	1,15,665	28,431	18,994	47,425	41,953	30,716	72,669	18,024	14,744	32,768
2020	8	3,99,666	2,44,446	6,44,112	2,62,310	1,68,490	4,30,800	62,134	41,378	1,03,512	37,408	26,221	63,629	46,654	31,420	78,074	27,436	20,579	48,015
2021	8	2,32,659	1,84,145	4,16,804	2,00,721	1,43,241	3,43,962	33,280	24,526	57,806	28,619	20,219	48,838	19,261	15,786	35,047	15,938	12,410	28,348
2022	8	2,16,891	1,77,254	3,94,145	99,454	86,242	1,85,696	37,889	28,742	66,631	15,744	12,975	28,719	23,640	21,340	44,980	9,870	9,243	19,113
2023	8	2,25,319	1,73,211	3,98,530	1,07,225	90,346	1,97,571	37,506	26,923	64,429	15,913	13,483	29,396	25,281	20,392	45,673	11,077	9,516	20,593
2024	11	3,52,138	2,73,019	6,25,157	1,97,205	1,46,820	3,44,025	54,269	41,526	95,801	28,028	22,130	50,158	36,938	30,873	67,811	17,986	15,401	33,387
2024	11	3,32,136	2,73,019	0,23,137	1,97,203	1,40,620	3,44,023	34,209	+1,520	93,601	20,020	22,130	30,136	30,938	30,673	07,011	17,900	13,401	

Table 39 - SECONDARY EXAMINATION RESULTS DURING 2014-2024 (ALL BOARDS)

									Nu	mber of Studen	ts								
Year	Coverage (No. of			All Cates	gories					Schedule	d Caste					Schedule	d Tribe		
rear	Boards)		Appeared			Passed			Appeared			Passed			Appeared			Passed	
		Boys	Girls	Total	Boys	Girls	Total	Boys	Girls	Total	Boys	Girls	Total	Boys	Girls	Total	Boys	Girls	Total
1	2	3	4	5	6	7	8	9	10	11	12	13	14	15	16	17	18	19	20
2014	41	1,06,01,867	88,64,399	1,94,66,266	82,21,455	71,71,919	1,53,93,374	18,08,730	15,18,501	33,27,231	12,94,748	11,42,190	24,36,938	8,01,513	7,35,177	15,36,690	5,22,123	4,69,796	9,91,919
2015	41	1,02,92,567	88,65,570	1,91,58,137	79,68,166	71,36,789	1,51,04,955	17,62,729	15,19,038	32,81,767	12,66,714	11,36,130	24,02,844	7,83,988	7,36,790	15,20,778	5,09,950	4,66,163	9,76,113
2016	49	1,08,20,446	91,89,510	2,00,09,956	82,66,497	72,45,671	1,55,12,168	19,58,214	16,56,040	36,14,254	13,71,876	12,15,805	25,87,681	8,32,040	7,73,005	16,05,045	5,27,895	4,91,874	10,19,769
2017	48	1,07,65,030	92,10,795	1,99,75,825	80,28,747	71,06,745	1,51,35,492	18,84,483	16,55,754	35,40,237	12,90,811	11,78,673	24,69,484	8,04,344	7,70,760	15,75,104	5,28,205	5,09,021	10,37,226
2018#	50	1,06,54,237	92,20,327	1,98,77,318	78,51,779	70,39,415	1,53,24,440	18,61,239	16,33,015	35,38,239	13,09,274	11,80,399	25,31,546	7,91,474	7,64,364	15,63,946	5,22,520	5,11,520	10,41,095
2019	50	1,02,87,834	91,02,626	1,93,90,460	79,45,733	74,44,304	1,53,90,037	17,76,130	16,17,640	33,93,770	12,88,204	12,29,470	25,17,674	7,65,648	7,50,693	15,16,341	5,04,498	5,14,832	10,19,330
2020	50	1,02,35,317	90,88,324	1,93,23,641	84,24,306	77,74,688	1,61,98,994	17,64,137	16,19,351	33,83,488	13,97,874	13,27,800	27,25,674	7,64,470	7,48,136	15,12,606	5,45,394	5,51,857	10,97,251
2021	50	1,05,14,837	92,62,878	1,97,77,715	1,02,86,050	90,31,792	1,93,17,842	18,41,755	16,46,179	34,87,934	18,00,294	16,02,239	34,02,533	8,12,883	7,94,701	16,07,584	7,82,261	7,64,452	15,46,713
2022	50	99,83,761	90,07,048	1,89,90,809	82,77,785	77,56,886	1,60,34,671	16,27,406	14,52,788	30,80,194	12,57,175	11,86,738	24,43,913	6,43,510	6,51,173	12,94,683	4,65,848	5,01,358	9,67,206
2023	49	98,67,364	90,59,308	1,89,26,672	81,43,104	77,89,589	1,59,32,693	17,20,720	16,13,146	33,33,866	13,42,744	13,19,456	26,62,200	7,34,548	7,46,000	14,80,548	5,37,943	5,76,751	11,14,694
2024	56	99,09,044	92,69,789	1,91,78,833	84,68,689	82,12,489	1,66,81,178	17,18,687	16,44,414	33,66,801	14,06,537	14,06,528	28,16,252	7,49,277	7,66,298	15,15,616	5,80,513	6,20,929	12,01,483

Note: bifucated data of girls and boys for Kerala Board of Public Examination is not available

Section B - Examination Result 2024 (Higher Secondary)

						RESULTS	S OF HIGHER	SECONDARY	EXAMINATIO	ON- 2024				
				Tal	ole 1- Exan	nination I				ıt wise -	All Catego	ries		
GL N	g						Nun	nber of Stud	ents					
Sl. No.	State	Name of the Board		Registered			Appeared				Passed			
			(Re	gular +Privat	æ)	(Re	egular +Priva	ite)	Annual (inc	luding supp	olementary)	Pas	s Percenta	ıge
			Boys	Girls	Total	Boys	Girls	Total	Boys	Girls	Total	Boys	Girls	Total
1	Central	Central Board of Secondary Education, New Delhi	904065	729665	1633730	895398	725826	1621224	762171	664249	1426420	85.12	91.52	87.98
2	Central	Council for the Indian School Certificate Examinations, New Delhi	53209	47310	100519	52766	47135	99901	51466	46628	98094	97.54	98.92	98.19
3	Andhra Pradesh	Andhra Pradesh, Board of Intermediate Education	263941	271115	535056	263941	271115	535056	207479	225489	432968	78.61	83.17	80.92
4	Assam	Assam Higher Secondary Education Council	137412	142706	280118	133831	140068	273899	119014	128437	247451	88.93	91.70	90.34
5	Bihar	Bihar School Examination Board, Patna	664222	617588	1281810	596556	567710	1164266	536820	526547	1063367	89.99	92.75	91.33
6	Billar	Bihar State Madrasa Education Board, Vidyapati Marg, Patna	10427	19485	29912	10114	19143	29257	9747	18785	28532	96.37	98.13	97.52
7		Chhattisgarh Board of Secondary Education	114804	146627	261431	113349	145632	258981	90382	125587	215969	79.74	86.24	83.39
8	Chhattisgarh	Chhattisgarh Madarsa Board, Raipur	64	70	134	61	66	127	47	48	95	77.05	72.73	74.80
9		Chhattisgarh Sanskriti Vidya Mandalam, Raipur	395	286	681	395	286	681	329	262	591	83.29	91.61	86.78
10	Goa	Goa Board of Secondary & Higher Secondary Education	8501	9428	17929	8501	9428	17929	7322	8650	15972	86.13	91.75	89.08
11	Gujarat	Gujarat Secondary & Higher Secondary Education Board	262925	257910	520835	261370	256257	517627	236136	241874	478010	90.35	94.39	92.35
12	Haryana	Board of School Education Haryana	112995	109237	222232	111738	108450	220188	92754	95810	188564	83.01	88.34	85.64
13	Himachal Pradesh	Himachal Pradesh Board of School Education	43992	41666	85658	43851	41566	85417	30846	32829	63675	70.34	78.98	74.55
14	Jammu and Kashmir	Jammu and Kashmir Board of School Education	72962	66107	139069	72793	66055	138848	46566	46813	93379	63.97	70.87	67.25
15	Jharkhand	Jharkhand Academic Council, Ranchi	180728	193282	374010	155573	171358	326931	134058	155608	289666	86.17	90.81	88.60
16	Karnataka	Karnataka School Examination And Assessment Board	307215	354876	662091	299514	347403	646917	257479	317492	574971	85.97	91.39	88.88
17	Kerala	Kerala Higher Secondary Board	206567	209314	415881	204018	208399	412417	146386	184184	330570	71.75	88.38	80.15
18		State Board of Vocational Higher Secondary, Kerala	18144	10935	29079	17976	10872	28848	12088	9220	21308	67.25	84.81	73.86
19		Board of Secondary Education Madhya Pradesh, Bhopal	387065	361418	748483	378971	356917	735888	235967	254678	490645	62.27	71.35	66.67
20	Madhya Pradesh	Maharshi Patanjali Sanskrit Sansthan,Bhopal(Madhya Pradesh)	3101	1469	4570	2850	1349	4199	2349	1129	3478	82.42	83.69	82.83
21		Maharshi Sandipani Rashtriya veda Sanskrit Shiksha Board, Ujjain	553	0	553	544	0	544	474	0	474	87.13		87.13

									EXAMINATIO		AU 0 :			
				Tal	ole 1- Exan	ination R		ver ALL M aber of Stud		it wise -	All Catego	ries		
Sl. No.	State	Name of the Board						iber or stud			- I			
			(Ro	Registered gular +Privat	(a:	(Ra	Appeared egular +Priva	ıta)			Passed			
					-				Annual (inc		• • •		s Percenta	
			Boys	Girls	Total	Boys	Girls	Total	Boys	Girls	Total	Boys	Girls	Total
22	Maharashtra	Maharashtra State Board of Secondary & Higher Secondary Education	850592	707028	1557620	844798	702568	1547366	740701	652164	1392865	87.68	92.83	90.02
23	Manipur	Council of Higher Secondary Education, Manipur	15943	15406	31349	15802	15323	31125	15358	14928	30286	97.19	97.42	97.30
24	Meghalaya	Meghalaya Board of School Education	13751	20594	34345	13386	20176	33562	10270	16725	26995	76.72	82.90	80.43
25	Mizoram	Mizoram Board of School Education	5557	6437	11994	5457	6367	11824	4284	4961	9245	78.50	77.92	78.19
26	Nagaland	Nagaland Board of School Education	8154	9698	17852	8031	9605	17636	6395	8257	14652	79.63	85.97	83.08
27	New Delhi	Rashtriya Sanskrit Sansthan New delhi	783	364	1147	783	364	1147	657	332	989	83.91	91.21	86.22
28		Delhi Board of School Education (DBSE)	501	235	736	501	235	736	501	235	736	100.00	100.00	100.00
29	Odisha	Council of Higher Secondary Education, Odisha	186876	199384	386260	184358	197533	381891	142952	172150	315102	77.54	87.15	82.51
30	Punjab	Punjab School Education Board	156804	132622	289426	154446	131418	285864	140182	125849	266031	90.76	95.76	93.06
31	Rajasthan	Board of Secondary Education, Rajasthan	462548	402646	865194	455432	398967	854399	441764	393625	835389	97.00	98.66	97.78
32	ŕ	Banasthali Vidyapith , Rajasthan#	11	923	934	11	923	934	11	920	931	100.00	99.67	99.68
33	Tamil Nadu	State Board of School Education, Tamil Nadu	358272	414076	772348	352165	408441	760606	325305	393891	719196	92.37	96.44	94.56
34	Telangana	Telangana State Board of Intermediate Education	290177	268978	559155	258820	250254	509074	182194	207053	389247	70.39	82.74	76.46
35	Tripura	Tripura Board of Secondary Education **	11811	13467	25278	11811	13467	25278	10720	12689	23409	90.76	94.22	92.61
36		Madhyamik Shiksha Parishad Uttar Pradesh	1428307	1149700	2578007	1341356	1111474	2452830	1043289	982778	2026067	77.78	88.42	82.60
37		Aligarh Muslim University Board of Secondary & Sr.Secondary Education	1737	1278	3015	1737	1278	3015	1623	1265	2888	93.44	98.98	95.79
38	Uttar Pradesh	U.P. Dayalbag Education Institute	87	124	211	87	124	211	87	124	211	100.00	100.00	100.00
39		UP Board of Secondary Sanskrit Education	9299	3315	12614	9299	3315	12614	7387	2639	10026	79.44	79.61	79.48
40		U.P. Board of Madrasa Education (mats)	10504	11128	21632	8834	9925	18759	8691	9838	18529	98.38	99.12	98.77
41		Uttarakhand Board of School Education	45599	49181	94780	44163	48382	92545	38513	45130	83643	87.21	93.28	90.38
42	Uttarakhand	Uttarakhand Sanskriti Shiksha Parishad	662	60	722	624	55	679	615	53	668	98.56	96.36	98.38
43		Madarsa Education Board, Dehradun	114	224	338	113	223	336	84	164	248	74.34	73.54	73.81
44	West Bengal	West Bengal council of Higher Secondary Education	446449	343490	789939	437414	340044	777458	380759	311454	692213	87.05	91.59	89.04
45	West Dengal	West Bengal Board of Madrasah Education	3193	3258	6451	3068	3002	6070	2964	2657	5621	96.61	88.51	92.60
		Total	8061018	7344110	15405128	7776606	7168498	14945104	6485186	6444200	12929386	83.39	89.90	86.51

[#] The Institute is mainly meant for Women, Boys enrolment pertains to wards of the staff.

					RES	ULTS OF HIGHE	R SECONDARY E	XAMINATION- 2	024		
				Table 2	2- Examinati				ise - All Cate	egories	
							mber of Stude		Г		
Sl. No.	State	Name of the Board	Total Nu	mber of Student	s Passed	Out of the Tota	al, Number of St with marks	udents passed	Percentage of	f Students passe	l with marks
							60% & above			60% & above	
			Boys	Girls	Total	Boys	Girls	Total	Boys	Girls	Total
1	Central	Central Board of Secondary Education, New Delhi	762171	664249	1426420	600353	569589	1169942	78.77	85.75	82.02
2	Central	Council for the Indian School Certificate Examinations, New Delhi	51466	46628	98094	43353	42638	85991	84.24	91.44	87.66
3	Andhra Pradesh	Andhra Pradesh, Board of Intermediate Education	207479	225489	432968	129697	166256	295953	62.51	73.73	68.35
4	Assam	Assam Higher Secondary Education Council	119014	128437	247451	31726	41752	73478	26.66	32.51	29.69
5	Bihar	Bihar School Examination Board, Patna	536820	526547	1063367	258372	250574	508946	48.13	47.59	47.86
6	Billai	Bihar State Madrasa Education Board, Vidyapati Marg, Patna	9747	18785	28532	5500	11784	17284	56.43	62.73	60.58
7		Chhattisgarh Board of Secondary Education	90382	125587	215969	32521	57083	89604	35.98	45.45	41.49
8	Chhattisgarh	Chhattisgarh Madarsa Board, Raipur	47	48	95	12	9	21	25.53	18.75	22.11
9		Chhattisgarh Sanskriti Vidya Mandalam, Raipur	329	262	591	185	203	388	56.23	77.48	65.65
10	Goa	Goa Board of Secondary & Higher Secondary Education	7322	8650	15972	3078	4854	7932	42.04	56.12	49.66
11	Gujarat	Gujarat Secondary & Higher Secondary Education Board	236136	241874	478010	125041	159433	284474	52.95	65.92	59.51
12	Haryana	Board of School Education Haryana	92754	95810	188564	80551	91052	171603	86.84	95.03	91.01
13	Himachal Pradesh	Himachal Pradesh Board of School Education	30846	32829	63675	23073	28864	51937	74.80	87.92	81.57
14	Jammu and Kashmir	Jammu and Kashmir Board of School Education	46566	46813	93379	31955	35162	67117	68.62	75.11	71.88
15	Jharkhand	Jharkhand Academic Council, Ranchi	134058	155608	289666	63652	83243	146895	47.48	53.50	50.71
16	Karnataka	Karnataka School Examination And Assessment Board	257479	317492	574971	186610	262851	449461	72.48	82.79	78.17
17	Kerala	Kerala Higher Secondary Board	146386	184184	330570	115804	175345	291149	79.11	95.20	88.07
18	Neraia	State Board of Vocational Higher Secondary, Kerala	12088	9220	21308	4995	6867	11862	41.32	74.48	55.67
19		Board of Secondary Education Madhya Pradesh, Bhopal	235967	254678	490645	140276	176757	317033	59.45	69.40	64.62
20	Madhya Pradesh	Maharshi Patanjali Sanskrit Sansthan,Bhopal(Madhya Pradesh)	2349	1129	3478	1111	648	1759	47.30	57.40	50.58
21		Maharshi Sandipani Rashtriya veda Sanskrit Shiksha Board, Ujjain	474	0	474	215	0	215	45.36		45.36

				Table			R SECONDARY EX				
				1 able 2	z- Examinati		Over ALL Ma mber of Studer		ise - Ali Cate	egories	
Sl. No.	State	Name of the Board					al, Number of St		_		
	Maharashtra Manipur Meghalaya Mizoram New Delhi Meghalaya New Delhi Rajasthan Tamil Nadu Telangana Tripura Huttar Pradesh Uttar Pradesh Uttarakhand		Total Nu	mber of Student	s Passed		with marks		Percentage of	Students passed	l with marks
	22 Maharashtra 23 Manipur 24 Meghalaya 25 Mizoram 26 Nagaland 27 New Delhi 28 29 Odisha 30 Punjab 31 Rajasthan 32 33 Tamil Nadu 34 Telangana 35 Tripura 36 37 38 39 40 41						60% & above			60% & above	
			Boys	Girls	Total	Boys	Girls	Total	Boys	Girls	Total
22	Maharashtra	Maharashtra State Board of Secondary & Higher Secondary Education	740701	652164	1392865	324028	360381	684409	43.75	55.26	49.14
23	Manipur	Council of Higher Secondary Education, Manipur	15358	14928	30286	9440	11036	20476	61.47	73.93	67.61
24	Meghalaya	Meghalaya Board of School Education	10270	16725	26995	1440	2565	4005	14.02	15.34	14.84
25	Mizoram	Mizoram Board of School Education	4284	4961	9245	1751	2265	4016	40.87	45.66	43.44
26	Nagaland	Nagaland Board of School Education	6395	8257	14652	2787	4739	7526	43.58	57.39	51.37
27	New Delhi	Rashtriya Sanskrit Sansthan New delhi	657	332	989	645	331	976	98.17	99.70	98.69
28	New Delli	Delhi Board of School Education (DBSE)	501	235	736	499	235	734	99.60	100.00	99.73
29	Odisha	Council of Higher Secondary Education, Odisha	142952	172150	315102	38047	52315	90362	26.62	30.39	28.68
30	Punjab	Punjab School Education Board	140182	125849	266031	119756	119919	239675	85.43	95.29	90.09
31	Rajasthan	Board of Secondary Education, Rajasthan	441764	393625	835389	304067	306392	610459	68.83	77.84	73.07
32	,	Banasthali Vidyapith , Rajasthan#	11	920	931	8	632	640	72.73	68.70	68.74
33	Tamil Nadu	State Board of School Education, Tamil Nadu	325305	393891	719196	199518	297039	496557	61.33	75.41	69.04
34	Telangana	Telangana State Board of Intermediate Education	182194	207053	389247	139281	192785	332066	76.45	93.11	85.31
35	Tripura	Tripura Board of Secondary Education **	10720	12689	23409	1477	2737	4214	13.78	21.57	18.00
36		Madhyamik Shiksha Parishad Uttar Pradesh	1043289	982778	2026067	508196	597062	1105258	48.71	60.75	54.55
37		Aligarh Muslim University Board of Secondary & Sr.Secondary Education	1623	1265	2888	1200	1107	2307	73.94	87.51	79.88
38	Uttar Pradesh	U.P. Dayalbag Education Institute	87	124	211	0	47	47	0.00	37.90	22.27
39		UP Board of Secondary Sanskrit Education	7387	2639	10026	1881	975	2856	25.46	36.95	28.49
40		U.P. Board of Madrasa Education (mats)	8691	9838	18529	7432	8822	16254	85.51	89.67	87.72
41		Uttarakhand Board of School Education	38513	45130	83643	19327	30002	49329	50.18	66.48	58.98
42	Uttarakhand	Uttarakhand Sanskriti Shiksha Parishad	615	53	668	278	17	295	45.20	32.08	44.16
43		Madarsa Education Board, Dehradun	84	164	248	36	42	78	42.86	25.61	31.45
44	West Pangal	West Bengal council of Higher Secondary Education	380759	311454	692213	160122	119646	279768	42.05	38.42	40.42
45	west Bengal	West Bengal Board of Madrasah Education	2964	2657	5621	1337	866	2203	45.11	32.59	39.19
		Total	6485186	6444200	12929386	3720633	4276921	7997554	57.37	66.37	61.86

candidates are treated as Registered # The Institute is mainly meant for Women, Boys enrolment pertains to wards of the staff.

						RESUL	TS OF HIGHE	R SECONDAI	RY EXAMINA	TION- 2024				
					Table	3 - Examina				chool - All	Categorie	es		
GI N	g						Nu	mber of St	ıdents					
Sl. No.	State	Name of the Board	(Re	Registered egular +Priva	te)		Appeared Jular +Private	a)			Pass			
			<u> </u>	 ,		` `			,	cluding supp	• • •		ss Percenta	
		Central Board of Secondary Education,	Boys	Girls	Total	Boys	Girls	Total	Boys	Girls	Total	Boys	Girls	Total
1	Central	New Delhi	129944	146489	276433	128787	145430	274217	111016	130933	241949	86.20	90.03	88.23
2	Centrui	Council for the Indian School Certificate Examinations, New Delhi	33	96	129	33	96	129	29	94	123	87.88	97.92	95.35
3	Andhra Pradesh	Andhra Pradesh, Board of Intermediate Education	48157	72213	120370	48157	72213	120370	33668	56370	90038	69.91	78.06	74.80
4	Assam	Assam Higher Secondary Education Council	13947	11992	25939	13647	11822	25469	11645	10708	22353	85.33	90.58	87.77
5	Bihar	Bihar School Examination Board, Patna	499228	482207	981435	448837	444363	893200	404851	412999	817850	90.20	92.94	91.56
6	Billai	Bihar State Madrasa Education Board, Vidyapati Marg, Patna	33	9	42	33	8	41	31	8	39	93.94	100.00	95.12
7		Chhattisgarh Board of Secondary Education	87951	120956	208907	86797	120125	206922	70610	103959	174569	81.35	86.54	84.36
8	Chhattisgarh	Chhattisgarh Madarsa Board, Raipur												
9		Chhattisgarh Sanskriti Vidya Mandalam, Raipur	3	0	3	3	0	3	3	0	3	100.00		100.00
10	Goa	Goa Board of Secondary & Higher Secondary Education	844	753	1597	844	753	1597	636	618	1254	75.36	82.07	78.52
11	Gujarat	Gujarat Secondary & Higher Secondary Education Board	12807	16860	29667	12673	16716	29389	11233	15763	26996	88.64	94.30	91.86
12	Haryana	Board of School Education Haryana	55965	71231	127196	55616	70856	126472	45466	61175	106641	81.75	86.34	84.32
13	Himachal Pradesh	Himachal Pradesh Board of School Education	35774	35620	71394	35681	35538	71219	23980	27259	51239	67.21	76.70	71.95
14	Jammu and Kashmir	Jammu and Kashmir Board of School Education	63711	58669	122380	63545	58618	122163	39013	40314	79327	61.39	68.77	64.94
15	Jharkhand	Jharkhand Academic Council, Ranchi	75411	98188	173599	65160	87581	152741	57533	80580	138113	88.29	92.01	90.42
16	Karnataka	Karnataka School Examination And Assessment Board	70339	108625	178964	68400	105468	173868	49834	88253	138087	72.86	83.68	79.42
17	Kerala	Kerala Higher Secondary Board	81305	87202	168507	80240	86817	167057	56803	77255	134058	70.79	88.99	80.25
18	кегата	State Board of Vocational Higher Secondary, Kerala	11687	7292	18979	11577	7262	18839	7449	6100	13549	64.34	84.00	71.92
19		Board of Secondary Education Madhya Pradesh, Bhopal	232272	254866	487138	227111	251645	478756	133916	173674	307590	58.96	69.02	64.25
20	Madhya Pradesh	Maharshi Patanjali Sanskrit Sansthan,Bhopal(Madhya Pradesh)	213	83	296	204	73	277	123	55	178	60.29	75.34	64.26
21		Maharshi Sandipani Rashtriya veda Sanskrit Shiksha Board, Ujjain	51	0	51	51	0	51	51	0	51	100.00		100.00

						RESUL	TS OF HIGHE	R SECONDAI	RY EXAMINA	TION- 2024				
					Table	3 - Examin				chool - All	Categorie	es		
Cl No	State	Name of the Board					Nu	mber of St	udents					
Sl. No.	State	Name of the Board	(7)	Registered			Appeared				Passe	ed		
			(Re	egular +Priva	tej	(Reg	gular +Private	e)	Annual (inc	luding suppl	lementary)	Pas	s Percentag	je
			Boys	Girls	Total	Boys	Girls	Total	Boys	Girls	Total	Boys	Girls	Total
22	Maharashtra	Maharashtra State Board of Secondary & Higher Secondary Education	20193	18619	38812	20030	18512	38542	17877	17469	35346	89.25	94.37	91.71
23	Manipur	Council of Higher Secondary Education, Manipur	4351	4400	8751	4306	4379	8685	4096	4192	8288	95.12	95.73	95.43
24	Meghalaya	Meghalaya Board of School Education												
25	Mizoram	Mizoram Board of School Education	1475	1803	3278	1457	1786	3243	1010	1239	2249	69.32	69.37	69.35
26	Nagaland	Nagaland Board of School Education	1876	2589	4465	1854	2558	4412	1354	2051	3405	73.03	80.18	77.18
27	New Delhi	Rashtriya Sanskrit Sansthan New delhi	315	141	456	315	141	456	263	134	397	83.49	95.04	87.06
28		Delhi Board of School Education (DBSE)	501	235	736	501	235	736	501	235	736	100.00	100.00	100.00
29	Odisha	Council of Higher Secondary Education, Odisha												
30	Punjab	Punjab School Education Board	95446	90309	185755	94270	89553	183823	84817	85366	170183	89.97	95.32	92.58
31	Rajasthan	Board of Secondary Education, Rajasthan	226581	260714	487295	222874	258133	481007	218302	254754	473056	97.95	98.69	98.35
32	-	Banasthali Vidyapith , Rajasthan#												
33	Tamil Nadu	State Board of School Education, Tamil Nadu	147392	195621	343013	143274	191464	334738	124552	180140	304692	86.93	94.09	91.02
34	Telangana	Telangana State Board of Intermediate Education	54593	44221	98814	42161	36766	78927	25985	26508	52493	61.63	72.10	66.51
35	Tripura	Tripura Board of Secondary Education **	11811	13467	25278	11811	13467	25278	10720	12689	23409	90.76	94.22	92.61
36	,	Madhyamik Shiksha Parishad Uttar Pradesh	35133	58583	93716	34319	57660	91979	27709	50784	78493	80.74	88.07	85.34
37	v	Aligarh Muslim University Board of Secondary & Sr.Secondary Education												
38	Uttar Pradesh	U.P. Dayalbag Education Institute												
39		UP Board of Secondary Sanskrit Education	5	2	7	5	2	7	5	2	7	100.00	100.00	100.00
40		U.P. Board of Madrasa Education (mats)												
41		Uttarakhand Board of School Education	19269	27309	46578	18897	26971	45868	17146	25256	42402	90.73	93.64	92.44
42	Uttarakhand	Uttarakhand Sanskriti Shiksha Parishad	13	4	17	10	2	12	10	2	12	100.00	100.00	100.00
43		Madarsa Education Board, Dehradun												
44		West Bengal council of Higher Secondary Education	3099	2479	5578	3080	2466	5546	2738	2352	5090	88.90	95.38	91.78
45	West Bengal	West Bengal Board of Madrasah												
<u> </u>		Education Total	2041728	2293847	4335575	1946560	2219479	4166039	1594975	1949290	3544265	81.94	87.83	85.08
		. 0 1411	2071/20	44/304/	TJJJJ/J	1740300	2217717	7100037	10/7/10	エノサノムノひ	JJ-TT4UJ	01.74	07.03	05.00

candidates are treated as Registered # The Institute is mainly meant for Women, Boys enrolment pertains to wards of the staff.

					RES	ULTS OF HIGHE	R SECONDARY E	XAMINATION- 2	024		
				Та	ble 4- Exami				- All Categor	ies	
							mber of Stude				
Sl. No.	State	Name of the Board	Total Nu	mber of Student	s Passed	Out of the Tota	al, Number of St with marks	udents passed	Percentage of	f Students passe	d with marks
							60% & above			60% & above	
			Boys	Girls	Total	Boys	Girls	Total	Boys	Girls	Total
1	Central	Central Board of Secondary Education, New Delhi	111016	130933	241949	59261	81074	140335	53.38	61.92	58.00
2	Central	Council for the Indian School Certificate Examinations, New Delhi	29	94	123	23	89	112	79.31	94.68	91.06
3	Andhra Pradesh	Andhra Pradesh, Board of Intermediate Education	33668	56370	90038	13430	34576	48006	39.89	61.34	53.32
4	Assam	Assam Higher Secondary Education Council	11645	10708	22353	3006	3498	6504	25.81	32.67	29.10
5	Bihar	Bihar School Examination Board, Patna	404851	412999	817850	196749	198516	395265	48.60	48.07	48.33
6	Billar	Bihar State Madrasa Education Board, Vidyapati Marg, Patna	31	8	39	20	0	20	64.52	0.00	51.28
7		Chhattisgarh Board of Secondary Education	70610	103959	174569	24321	45087	69408	34.44	43.37	39.76
8	Chhattisgarh	Chhattisgarh Madarsa Board, Raipur									
9		Chhattisgarh Sanskriti Vidya Mandalam, Raipur	3	0	3						
10	Goa	Goa Board of Secondary & Higher Secondary Education	636	618	1254	188	223	411	29.56	36.08	32.78
11	Gujarat	Gujarat Secondary & Higher Secondary Education Board	11233	15763	26996	5238	10287	15525	46.63	65.26	57.51
12	Haryana	Board of School Education Haryana	45466	61175	106641	38216	57507	95723	84.05	94.00	89.76
13	Himachal Pradesh	Himachal Pradesh Board of School Education	23980	27259	51239	16764	23409	40173	69.91	85.88	78.40
14	Jammu and Kashmir	Jammu and Kashmir Board of School Education	39013	40314	79327	25130	28931	54061	64.41	71.76	68.15
15	Jharkhand	Jharkhand Academic Council, Ranchi	57533	80580	138113	27393	42913	70306	47.61	53.26	50.90
16	Karnataka	Karnataka School Examination And Assessment Board	49834	88253	138087	24927	59742	84669	50.02	67.69	61.32
17	Kerala	Kerala Higher Secondary Board	56803	77255	134058	42994	73579	116573	75.69	95.24	86.96
18	Nei did	State Board of Vocational Higher Secondary, Kerala	7449	6100	13549	3176	4604	7780	42.64	75.48	57.42
19		Board of Secondary Education Madhya Pradesh, Bhopal	133916	173674	307590	73868	113526	187394	55.16	65.37	60.92
20	Madhya Pradesh	Maharshi Patanjali Sanskrit Sansthan,Bhopal(Madhya Pradesh)	123	55	178	16	30	46	13.01	54.55	25.84
21		Maharshi Sandipani Rashtriya veda Sanskrit Shiksha Board, Ujjain	51	0	51	51	0	51	100.00		100.00

					RES	ULTS OF HIGHE	R SECONDARY E	XAMINATION- 2	024		
		gher Secondary Education uncil of Higher Secondary Education, nipur ghalaya Board of School Education galand Board of School Education galand Board of School Education shtriya Sanskrit Sansthan New delhi lhi Board of School Education (DBSE) uncil of Higher Secondary Education, isha njab School Education Board ard of Secondary Education, Rajasthan nasthali Vidyapith , Rajasthan# tete Board of School Education, Tamil du langana State Board of Intermediate ucation pura Board of Secondary Education ** dhyamik Shiksha Parishad Uttar adesh garh Muslim University Board of condary & Sr. Secondary Education P. Dayalbag Education Institute Board of Secondary Sanskrit		Ta	ble 4- Exami				- All Categori	ies	
CL N	Gr. A.	No constitue Possel					mber of Stude				
Sl. No.	State	Name of the Board	Total Nu	mber of Student	s Passed	Out of the 1 of	al, Number of St with marks	udents passed	Percentage of	f Students passed	l with marks
							60% & above			60% & above	
			Boys	Girls	Total	Boys	Girls	Total	Boys	Girls	Total
22	Maharashtra	Maharashtra State Board of Secondary & Higher Secondary Education	17877	17469	35346	6535	8771	15306	36.56	50.21	43.30
23	Manipur	Council of Higher Secondary Education, Manipur	4096	4192	8288	1667	2390	4057	40.70	57.01	48.95
24	Meghalaya	Meghalaya Board of School Education									
25	Mizoram	Mizoram Board of School Education	1010	1239	2249	294	450	744	29.11	36.32	33.08
26	Nagaland	Nagaland Board of School Education	1354	2051	3405	444	881	1325	32.79	42.95	38.91
27	New Delhi	Rashtriya Sanskrit Sansthan New delhi	263	134	397	255	133	388	96.96	99.25	97.73
28		Delhi Board of School Education (DBSE)	501	235	736	499	235	734	99.60	100.00	99.73
29	Odisha	Council of Higher Secondary Education, Odisha									
30	Punjab	Punjab School Education Board	84817	85366	170183	71926	81361	153287	84.80	95.31	90.07
31	Rajasthan	Board of Secondary Education, Rajasthan	218302	254754	473056	128430	180724	309154	58.83	70.94	65.35
32		Banasthali Vidyapith , Rajasthan#									
33	Tamil Nadu	State Board of School Education, Tamil Nadu	124552	180140	304692	53200	113702	166902	42.71	63.12	54.78
34	Telangana	Telangana State Board of Intermediate Education	25985	26508	52493	14062	19921	33983	54.12	75.15	64.74
35	Tripura	Tripura Board of Secondary Education **	10720	12689	23409	1477	2737	4214	13.78	21.57	18.00
36		Madhyamik Shiksha Parishad Uttar Pradesh	27709	50784	78493	13471	26607	40078	48.62	52.39	51.06
37		Aligarh Muslim University Board of Secondary & Sr.Secondary Education									
38	Uttar Pradesh	U.P. Dayalbag Education Institute									
39		UP Board of Secondary Sanskrit Education	5	2	7	0	0	0	0.00	0.00	0.00
40		U.P. Board of Madrasa Education (mats)									
41		Uttarakhand Board of School Education	17146	25256	42402	8751	15780	24531	51.04	62.48	57.85
42	Uttarakhand	Uttarakhand Sanskriti Shiksha Parishad	10	2	12	2	0	2	20.00	0.00	16.67
43		Madarsa Education Board, Dehradun									
44		West Bengal council of Higher Secondary Education	2738	2352	5090	1511	1543	3054	55.19	65.60	60.00
45	West Bengal	West Bengal Board of Madrasah									
15		Education	1504075	1040200	2544265	957205	122222	2000121	52.75	62.24	50.07
L		Total	1594975	1949290	3544265	857295	1232826	2090121	53.75	63.24	58.97

candidates are treated as Registered # The Institute is mainly meant for Women, Boys enrolment pertains to wards of the staff.

						RE	SULTS OF H	IGHER SECO	ONDARY EXA	MINATION- 2	024			
					Table 5	- Examin	ation Res		ernment A		ool - All Ca	tegories		
Cl N-	Chr.	Name of the Decad						Number	of Students					
Sl. No.	State	Name of the Board		Registered gular +Privat	te)	(Re	Appeared gular +Priva	te)	Annual Ga	cluding suppl	Pas		ass Percenta	10
			Boys	Girls	Total	Bovs	Girls	Total	Boys	Girls	Total	Bovs	Girls	Total
1		Central Board of Secondary Education, New Delhi	7400	7237	14637	7365	7210	14575	6546	6778	13324	88.88	94.01	91.42
2	Central	Council for the Indian School Certificate Examinations, New Delhi	357	291	648	346	290	636	307	277	584	88.73	95.52	91.82
3	Andhra Pradesh	Andhra Pradesh, Board of Intermediate Education	7557	8625	16182	7557	8625	16182	4316	6235	10551	57.11	72.29	65.20
4	Assam	Assam Higher Secondary Education Council	89867	96941	186808	87387	95047	182434	77106	86532	163638	88.24	91.04	89.70
5	Bihar	Bihar School Examination Board, Patna	103545	87199	190744	92459	79388	171847	83740	73674	157414	90.57	92.80	91.60
6	Біпаг	Bihar State Madrasa Education Board, Vidyapati Marg, Patna	9339	16994	26333	9053	16695	25748	8729	16393	25122	96.42	98.19	97.57
7		Chhattisgarh Board of Secondary Education												
8	Chhattisgarh	Chhattisgarh Madarsa Board, Raipur												
9		Chhattisgarh Sanskriti Vidya Mandalam, Raipur	48	44	92	48	44	92	46	43	89	95.83	97.73	96.74
10	Goa	Goa Board of Secondary & Higher Secondary Education	7366	8429	15795	7366	8429	15795	6489	7830	14319	88.09	92.89	90.66
11	Gujarat	Gujarat Secondary & Higher Secondary Education Board	135725	151825	287550	134722	150597	285319	120343	142332	262675	89.33	94.51	92.06
12	Haryana	Board of School Education Haryana												
13	Himachal Pradesh	Himachal Pradesh Board of School Education												
14	Jammu and Kashmir	Jammu and Kashmir Board of School Education												
15	Jharkhand	Jharkhand Academic Council, Ranchi	59222	53301	112523	50473	46515	96988	44097	42402	86499	87.37	91.16	89.19
16	Karnataka	Karnataka School Examination And Assessment Board	51046	53350	104396	49026	51749	100775	40154	46859	87013	81.90	90.55	86.34
17	Vanala	Kerala Higher Secondary Board	89569	94768	184337	88848	94493	183341	71682	86972	158654	80.68	92.04	86.53
18	Kerala	State Board of Vocational Higher Secondary, Kerala	6457	3643	10100	6399	3610	10009	4639	3120	7759	72.50	86.43	77.52
19		Board of Secondary Education Madhya Pradesh, Bhopal												
20	Madhya Pradesh	Maharshi Patanjali Sanskrit Sansthan,Bhopal(Madhya Pradesh)												
21		Maharshi Sandipani Rashtriya veda Sanskrit Shiksha Board, Ujjain	471	0	471	462	0	462	394	0	394	85.28		85.28

					Table 5				ONDARY EXAM			togorios		
					Table 5	- Examin	iation Kes		of Students		ooi - Ali Ca	tegories		
Sl. No.	State	Name of the Board		Registered			Appeared				Pas	sed		
			(Re	gular +Priva	te)	(Re	gular +Priva	ite)	Annual (inc	cluding suppl	ementary)	Pa	ass Percentag	e
			Boys	Girls	Total	Boys	Girls	Total	Boys	Girls	Total	Boys	Girls	Total
22	Maharashtra	Maharashtra State Board of Secondary & Higher Secondary Education	566023	495194	1061217	561992	491901	1053893	484967	454211	939178	86.29	92.34	89.12
23	Manipur	Council of Higher Secondary Education, Manipur												
24	Meghalaya	Meghalaya Board of School Education												
25	Mizoram	Mizoram Board of School Education	256	331	587	254	327	581	200	267	467	78.74	81.65	80.38
26	Nagaland	Nagaland Board of School Education												
27	New Delhi	Rashtriya Sanskrit Sansthan New delhi	198	106	304	198	106	304	169	94	263	85.35	88.68	86.51
28		Delhi Board of School Education (DBSE)												
29	Odisha	Council of Higher Secondary Education, Odisha												
30	Punjab	Punjab School Education Board	16804	10981	27785	16564	10874	27438	14855	10339	25194	89.68	95.08	91.82
31	Rajasthan	Board of Secondary Education, Rajasthan												
32	,	Banasthali Vidyapith , Rajasthan#												
33	Tamil Nadu	State Board of School Education, Tamil Nadu	79876	104797	184673	78297	103586	181883	72485	101195	173680	92.58	97.69	95.49
34	Telangana	Telangana State Board of Intermediate Education	27555	57831	85386	25789	55148	80937	20474	48388	68862	79.39	87.74	85.08
35	Tripura	Tripura Board of Secondary Education **												
36		Madhyamik Shiksha Parishad Uttar Pradesh	427210	331026	758236	416491	325814	742305	322819	280550	603369	77.51	86.11	81.28
37		Aligarh Muslim University Board of Secondary & Sr.Secondary Education												
38	Uttar Pradesh	U.P. Dayalbag Education Institute	64	110	174	64	110	174	64	110	174	100.00	100.00	100.00
39		UP Board of Secondary Sanskrit Education	7312	2592	9904	7312	2592	9904	5805	2085	7890	79.39	80.44	79.66
40		U.P. Board of Madrasa Education (mats)	6515	5493	12008	5590	5019	10609	5516	4995	10511	98.68	99.52	99.08
41		Uttarakhand Board of School Education	11666	11801	23467	11328	11590	22918	9553	10818	20371	84.33	93.34	88.89
42	Uttarakhand	Uttarakhand Sanskriti Shiksha Parishad	594	54	648	560	51	611	552	49	601	98.57	96.08	98.36
43		Madarsa Education Board, Dehradun												
44	W P T	West Bengal council of Higher Secondary Education	437826	335288	773114	428875	331929	760804	372805	303685	676490	86.93	91.49	88.92
45	West Bengal	West Bengal Board of Madrasah Education	3193	3258	6451	3068	3002	6070	2964	2657	5621	96.61	88.51	92.60
		Total	2153061	1941509	4094570	2097893	1904741	4002634	1781816	1738890	3520706	84.93	91.29	87.96

[#] The Institute is mainly meant for Women, Boys enrolment pertains to wards of the staff.

					RES	ULTS OF HIGHER	R SECONDARY EX	XAMINATION- 2	024		
				Table	6- Examina	tion Results			ool - All Cate	gories	
Sl. No.	State	Name of the Board					mber of Studer al, Number of St				
31. NO.	State	Name of the Board	Total Nu	mber of Student	s Passed	Out of the Tota	with marks	uuents passeu	Percentage of	Students passe	d with marks
							60% & above			60% & above	
			Boys	Girls	Total	Boys	Girls	Total	Boys	Girls	Total
1	Central	Central Board of Secondary Education, New Delhi	6546	6778	13324	3743	4931	8674	57.18	72.75	65.10
2	Central	Council for the Indian School Certificate Examinations, New Delhi	307	277	584	236	243	479	76.87	87.73	82.02
3	Andhra Pradesh	Andhra Pradesh, Board of Intermediate Education	4316	6235	10551	1463	3764	5227	33.90	60.37	49.54
4	Assam	Assam Higher Secondary Education Council	77106	86532	163638	15752	21977	37729	20.43	25.40	23.06
5	Bihar	Bihar School Examination Board, Patna	83740	73674	157414	38695	33106	71801	46.21	44.94	45.61
6	Billai	Bihar State Madrasa Education Board, Vidyapati Marg, Patna	8729	16393	25122	4830	10274	15104	55.33	62.67	60.12
7		Chhattisgarh Board of Secondary Education									
8	Chhattisgarh	Chhattisgarh Madarsa Board, Raipur									
9		Chhattisgarh Sanskriti Vidya Mandalam, Raipur	46	43	89						
10	Goa	Goa Board of Secondary & Higher Secondary Education	6489	7830	14319	2756	4469	7225	42.47	57.08	50.46
11	Gujarat	Gujarat Secondary & Higher Secondary Education Board	120343	142332	262675	57063	91979	149042	47.42	64.62	56.74
12	Haryana	Board of School Education Haryana									
13	Himachal Pradesh	Himachal Pradesh Board of School Education									
14	Jammu and Kashmir	Jammu and Kashmir Board of School Education									
15	Jharkhand	Jharkhand Academic Council, Ranchi	44097	42402	86499	22352	23805	46157	50.69	56.14	53.36
16	Karnataka	Karnataka School Examination And Assessment Board	40154	46859	87013	24384	36885	61269	60.73	78.71	70.41
17	Vavala	Kerala Higher Secondary Board	71682	86972	158654	59333	84074	143407	82.77	96.67	90.39
18	Kerala	State Board of Vocational Higher Secondary, Kerala	4639	3120	7759	1819	2263	4082	39.21	72.53	52.61
19		Board of Secondary Education Madhya Pradesh, Bhopal									
20	Madhya Pradesh	Maharshi Patanjali Sanskrit Sansthan,Bhopal(Madhya Pradesh)									
21		Maharshi Sandipani Rashtriya veda Sanskrit Shiksha Board, Ujjain	394	0	394	147	0	147	37.31		37.31

							R SECONDARY EX				
				Table	6- Examina		Government mber of Studen		ool - All Cate	gories	
Sl. No.	State	Name of the Board					al, Number of St				
31. 110.	State	Name of the Board	Total Nu	mber of Student	s Passed	out of the rota	with marks	ducits passed	Percentage of	Students passed	d with marks
							60% & above			60% & above	
			Boys	Girls	Total	Boys	Girls	Total	Boys	Girls	Total
22	Maharashtra	Maharashtra State Board of Secondary & Higher Secondary Education	484967	454211	939178	196624	241480	438104	40.54	53.16	46.65
23	Manipur	Council of Higher Secondary Education, Manipur									
24	Meghalaya	Meghalaya Board of School Education									
25	Mizoram	Mizoram Board of School Education	200	267	467	50	82	132	25.00	30.71	28.27
26	Nagaland	Nagaland Board of School Education									
27	New Delhi	Rashtriya Sanskrit Sansthan New delhi	169	94	263	168	94	262	99.41	100.00	99.62
28		Delhi Board of School Education (DBSE)									
29	Odisha	Council of Higher Secondary Education, Odisha									
30	Punjab	Punjab School Education Board	14855	10339	25194	11458	9472	20930	77.13	91.61	83.08
31	Rajasthan	Board of Secondary Education, Rajasthan									
32	,	Banasthali Vidyapith , Rajasthan#									
33	Tamil Nadu	State Board of School Education, Tamil Nadu	72485	101195	173680	43064	80699	123763	59.41	79.75	71.26
34	Telangana	Telangana State Board of Intermediate Education	20474	48388	68862	16823	46613	63436	82.17	96.33	92.12
35	Tripura	Tripura Board of Secondary Education **									
36		Madhyamik Shiksha Parishad Uttar Pradesh	322819	280550	603369	153065	153704	306769	47.42	54.79	50.84
37		Aligarh Muslim University Board of Secondary & Sr.Secondary Education									
38	Uttar Pradesh	U.P. Dayalbag Education Institute	64	110	174	0	47	47	0.00	42.73	27.01
39		UP Board of Secondary Sanskrit Education	5805	2085	7890	1280	647	1927	22.05	31.03	24.42
40		U.P. Board of Madrasa Education (mats)	5516	4995	10511	4792	4525	9317	86.87	90.59	88.64
41		Uttarakhand Board of School Education	9553	10818	20371	4550	7440	11990	47.63	68.77	58.86
42	Uttarakhand	Uttarakhand Sanskriti Shiksha Parishad	552	49	601	249	17	266	45.11	34.69	44.26
43		Madarsa Education Board, Dehradun									
44	West P	West Bengal council of Higher Secondary Education	372805	303685	676490	154728	114379	269107	41.50	37.66	39.78
45	West Bengal	West Bengal Board of Madrasah Education	2964	2657	5621	1337	866	2203	45.11	32.59	39.19
		Total	1781816	1738890	3520706	820761	977835	1798596	46.06	56.23	51.09

[#] The Institute is mainly meant for Women, Boys enrolment pertains to wards of the staff.

						RESU	LTS OF HIGH	IER SECONDA	RY EXAMINA	TION- 2024				
					Table 7	- Examina			e Un-Aideo	l School - A	ll Categor	ies		
Sl. No.	State	Name of the Board					I	Number of S	tudents					
51. NO.	State	Name of the Board	(D)	Registered		(D)	Appeared				Passed	l		
			(Re	egular +Privat	tej	(Re	gular +Priva	itej	Annual (in	cluding suppl	ementary)	Pas	s Percenta	ge
		Control Doord of Coord down Edward on	Boys	Girls	Total	Boys	Girls	Total	Boys	Girls	Total	Boys	Girls	Total
1	Central	Central Board of Secondary Education, New Delhi	699794	519777	1219571	693890	517629	1211519	587770	474733	1062503	84.71	91.71	87.70
2	Central	Council for the Indian School Certificate Examinations, New Delhi	52819	46923	99742	52387	46749	99136	51130	46257	97387	97.60	98.95	98.24
3	Andhra Pradesh	Andhra Pradesh, Board of Intermediate Education	208227	190277	398504	208227	190277	398504	169495	162884	332379	81.40	85.60	83.41
4	Assam	Assam Higher Secondary Education Council	33598	33773	67371	32797	33199	65996	30263	31197	61460	92.27	93.97	93.13
5	Bihar	Bihar School Examination Board, Patna	61449	48182	109631	55260	43959	99219	48229	39874	88103	87.28	90.71	88.80
6	Billai	Bihar State Madrasa Education Board, Vidyapati Marg, Patna	1055	2482	3537	1028	2440	3468	987	2384	3371	96.01	97.70	97.20
7		Chhattisgarh Board of Secondary Education	26853	25671	52524	26552	25507	52059	19772	21628	41400	74.47	84.79	79.53
8	Chhattisgarh	Chhattisgarh Madarsa Board, Raipur												
9		Chhattisgarh Sanskriti Vidya Mandalam, Raipur	344	242	586	344	242	586	280	219	499	81.40	90.50	85.15
10	Goa	Goa Board of Secondary & Higher Secondary Education	187	204	391	187	204	391	175	196	371	93.58	96.08	94.88
11	Gujarat	Gujarat Secondary & Higher Secondary Education Board	113813	88574	202387	113399	88297	201696	104059	83179	187238	91.76	94.20	92.83
12	Haryana	Board of School Education Haryana	57030	38006	95036	56122	37594	93716	47288	34635	81923	84.26	92.13	87.42
13	Himachal Pradesh	Himachal Pradesh Board of School Education	8218	6046	14264	8170	6028	14198	6866	5570	12436	84.04	92.40	87.59
14	Jammu and Kashmir	Jammu and Kashmir Board of School Education	9251	7438	16689	9248	7437	16685	7553	6499	14052	81.67	87.39	84.22
15	Jharkhand	Jharkhand Academic Council, Ranchi	45564	40905	86469	39431	36416	75847	32012	31819	63831	81.18	87.38	84.16
16	Karnataka	Karnataka School Examination And Assessment Board	185830	192901	378731	182088	190186	372274	167491	182380	349871	91.98	95.90	93.98
17	Kerala	Kerala Higher Secondary Board	13643	12441	26084	13540	12399	25939	9733	10957	20690	71.88	88.37	79.76
18	Kerala	State Board of Vocational Higher Secondary, Kerala												
19		Board of Secondary Education Madhya Pradesh, Bhopal	154793	106552	261345	151860	105272	257132	102051	81004	183055	67.20	76.95	71.19
20	Madhya Pradesh	Maharshi Patanjali Sanskrit Sansthan,Bhopal(Madhya Pradesh)	2888	1386	4274	2646	1276	3922	2226	1074	3300	84.13	84.17	84.14
21		Maharshi Sandipani Rashtriya veda Sanskrit Shiksha Board, Ujjain	28	0	28	28	0	28	26	0	26	92.86		92.86

						RESU	LTS OF HIGH	HER SECONDA	RY EXAMINA	ΓΙΟΝ- 2024				
					Table 7 -	Examina			e Un-Aided	School - A	All Categor	ies		
Sl. No.	State	Name of the Board						Number of S	tudents					
SI NO.	State	Nume of the Board	(Re	Registered gular +Privat	ce)	(Re	Appeared gular +Priva	ite)	Annual (in a	luding suppl	Passed		s Percenta	70
			Boys	Girls	Total	Boys	Girls	Total	Boys	Girls	Total	Bovs	Girls	ge Total
22	Maharashtra	Maharashtra State Board of Secondary & Higher Secondary Education	264343	193124	457467	262743	192066	454809	237826	180398	418224	90.52	93.93	91.96
23	Manipur	Council of Higher Secondary Education, Manipur	11592	11006	22598	11496	10944	22440	11262	10736	21998	97.96	98.10	98.03
24	Meghalaya	Meghalaya Board of School Education												
25	Mizoram	Mizoram Board of School Education	2366	2625	4991	2304	2594	4898	1952	2109	4061	84.72	81.30	82.91
26	Nagaland	Nagaland Board of School Education	6278	7109	13387	6177	7047	13224	5041	6206	11247	81.61	88.07	85.05
27	New Delhi	Rashtriya Sanskrit Sansthan New delhi	270	117	387	270	117	387	225	104	329	83.33	88.89	85.01
28	New Benni	Delhi Board of School Education (DBSE)												
29	Odisha	Council of Higher Secondary Education, Odisha												
30	Punjab	Punjab School Education Board	44554	31332	75886	43612	30991	74603	40510	30144	70654	92.89	97.27	94.71
31	Rajasthan	Board of Secondary Education, Rajasthan	228895	140404	369299	226018	139440	365458	219902	137986	357888	97.29	98.96	97.93
32		Banasthali Vidyapith , Rajasthan#	11	923	934	11	923	934	11	920	931	100.00	99.67	99.68
33	Tamil Nadu	State Board of School Education, Tamil Nadu	131004	113658	244662	130594	113391	243985	128268	112556	240824	98.22	99.26	98.70
34	Telangana	Telangana State Board of Intermediate Education	208029	166926	374955	190870	158340	349210	135735	132157	267892	71.11	83.46	76.71
35	Tripura	Tripura Board of Secondary Education **												
36		Madhyamik Shiksha Parishad Uttar Pradesh	873681	699793	1573474	808392	674234	1482626	624121	602666	1226787	77.21	89.39	82.74
37		Aligarh Muslim University Board of Secondary & Sr.Secondary Education												
38	Uttar Pradesh	U.P. Dayalbag Education Institute	23	14	37	23	14	37	23	14	37	100.00	100.00	100.00
39		UP Board of Secondary Sanskrit Education	1982	721	2703	1982	721	2703	1577	552	2129	79.57	76.56	78.76
40		U.P. Board of Madrasa Education (mats)	3989	5635	9624	3244	4906	8150	3175	4843	8018	97.87	98.72	98.38
41		Uttarakhand Board of School Education	14664	10071	24735	13938	9821	23759	11814	9056	20870	84.76	92.21	87.84
42	Uttarakhand	Uttarakhand Sanskriti Shiksha Parishad	55	2	57	54	2	56	53	2	55	98.15	100.00	98.21
43		Madarsa Education Board, Dehradun												
44	West Pengal	West Bengal council of Higher Secondary Education	5524	5723	11247	5459	5649	11108	5216	5417	10633	95.55	95.89	95.72
45	West Bengal	West Bengal Board of Madrasah Education												
		Total	3472644	2750963	6223607	3354391	2696311	6050702	2814117	2452355	5266472	83.89	90.95	87.04

candidates are treated as Registered
#The Institute is mainly meant for Women, Boys enrolment pertains to
wards of the staff.

					RES	SULTS OF HIGHE	R SECONDARY E	XAMINATION- 20)24		
					Table 8-	Examination			ed School		
							mber of Stude				
Sl. No.	State	Name of the Board	Total Nu	mber of Student	s Passed	Out of the Tota	al, Number of St with marks	udents passed	Percentage o	f Students passed	l with marks
							60% & above			60% & above	
			Boys	Girls	Total	Boys	Girls	Total	Boys	Girls	Total
1	Central	Central Board of Secondary Education, New Delhi	587770	474733	1062503	488296	436046	924342	83.08	91.85	87.00
2	Central	Council for the Indian School Certificate Examinations, New Delhi	51130	46257	97387	43094	42306	85400	84.28	91.46	87.69
3	Andhra Pradesh	Andhra Pradesh, Board of Intermediate Education	169495	162884	332379	114804	127916	242720	67.73	78.53	73.03
4	Assam	Assam Higher Secondary Education Council	30263	31197	61460	12968	16277	29245	42.85	52.17	47.58
5	Bihar	Bihar School Examination Board, Patna	48229	39874	88103	22928	18952	41880	47.54	47.53	47.54
6	Billai	Bihar State Madrasa Education Board, Vidyapati Marg, Patna	987	2384	3371	650	1510	2160	65.86	63.34	64.08
7		Chhattisgarh Board of Secondary Education	19772	21628	41400	8200	11996	20196	41.47	55.47	48.78
8	Chhattisgarh	Chhattisgarh Madarsa Board, Raipur									
9		Chhattisgarh Sanskriti Vidya Mandalam, Raipur	280	219	499						
10	Goa	Goa Board of Secondary & Higher Secondary Education	175	196	371	132	162	294	75.43	82.65	79.25
11	Gujarat	Gujarat Secondary & Higher Secondary Education Board	104059	83179	187238	62481	56760	119241	60.04	68.24	63.68
12	Haryana	Board of School Education Haryana	47288	34635	81923	42335	33545	75880	89.53	96.85	92.62
13	Himachal Pradesh	Himachal Pradesh Board of School Education	6866	5570	12436	6309	5455	11764	91.89	97.94	94.60
14	Jammu and Kashmir	Jammu and Kashmir Board of School Education	7553	6499	14052	6825	6231	13056	90.36	95.88	92.91
15	Jharkhand	Jharkhand Academic Council, Ranchi	32012	31819	63831	13659	15898	29557	42.67	49.96	46.31
16	Karnataka	Karnataka School Examination And Assessment Board	167491	182380	349871	137299	166224	303523	81.97	91.14	86.75
17	Kerala	Kerala Higher Secondary Board	9733	10957	20690	8144	10438	18582	83.67	95.26	89.81
18	Nerala	State Board of Vocational Higher Secondary, Kerala									
19		Board of Secondary Education Madhya Pradesh, Bhopal	102051	81004	183055	66408	63231	129639	65.07	78.06	70.82
20	Madhya Pradesh	Maharshi Patanjali Sanskrit Sansthan,Bhopal(Madhya Pradesh)	2226	1074	3300	1095	618	1713	49.19	57.54	51.91
21		Maharshi Sandipani Rashtriya veda Sanskrit Shiksha Board, Ujjain	26	0	26	14	0	14	53.85		53.85

					RES	SULTS OF HIGHE	R SECONDARY E	XAMINATION- 20)24		
					Table 8-	Examination	Results - Pri	ivate Un-Aide	d School		
							ımber of Stude				
Sl. No.	State	Name of the Board	Total Nu	mber of Student	s Passed	Out of the Tot	al, Number of St with marks	udents passed	Percentage of	f Students passed	l with marks
							60% & above			60% & above	
			Boys	Girls	Total	Boys	Girls	Total	Boys	Girls	Total
22	Maharashtra	Maharashtra State Board of Secondary & Higher Secondary Education	237826	180398	418224	120860	110094	230954	50.82	61.03	55.22
23	Manipur	Council of Higher Secondary Education, Manipur	11262	10736	21998	7773	8646	16419	69.02	80.53	74.64
24	Meghalaya	Meghalaya Board of School Education									
25	Mizoram	Mizoram Board of School Education	1952	2109	4061	990	1109	2099	50.72	52.58	51.69
26	Nagaland	Nagaland Board of School Education	5041	6206	11247	2343	3858	6201	46.48	62.17	55.13
27	New Delhi	Rashtriya Sanskrit Sansthan New delhi	225	104	329	222	104	326	98.67	100.00	99.09
28		Delhi Board of School Education (DBSE)									
29	Odisha	Council of Higher Secondary Education, Odisha									
30	Punjab	Punjab School Education Board	40510	30144	70654	36372	29086	65458	89.79	96.49	92.65
31	Rajasthan	Board of Secondary Education, Rajasthan	219902	137986	357888	175480	125435	300915	79.80	90.90	84.08
32	•	Banasthali Vidyapith , Rajasthan#	11	920	931	8	632	640	72.73	68.70	68.74
33	Tamil Nadu	State Board of School Education, Tamil Nadu	128268	112556	240824	103254	102638	205892	80.50	91.19	85.49
34	Telangana	Telangana State Board of Intermediate Education	135735	132157	267892	108396	126251	234647	79.86	95.53	87.59
35	Tripura	Tripura Board of Secondary Education **									
36		Madhyamik Shiksha Parishad Uttar Pradesh	624121	602666	1226787	298512	384891	683403	47.83	63.86	55.71
37		Aligarh Muslim University Board of Secondary & Sr.Secondary Education									
38	Uttar Pradesh	U.P. Dayalbag Education Institute	23	14	37						
39		UP Board of Secondary Sanskrit Education	1577	552	2129	601	328	929	38.11	59.42	43.64
40		U.P. Board of Madrasa Education (mats)	3175	4843	8018	2640	4297	6937	83.15	88.73	86.52
41		Uttarakhand Board of School Education	11814	9056	20870	6026	6782	12808	51.01	74.89	61.37
42	Uttarakhand	Uttarakhand Sanskriti Shiksha Parishad	53	2	55	27	0	27	50.94	0.00	49.09
43		Madarsa Education Board, Dehradun									
44	Was	West Bengal council of Higher Secondary Education	5216	5417	10633	3883	3724	7607	74.44	68.75	71.54
45	West Bengal	West Bengal Board of Madrasah Education									
	<u> </u>	Total	2814117	2452355	5266472	1903028	1921440	3824468	67.62	78.35	72.62
XY		· · · · · · · · · · · · · · · · · · ·									

candidates are treated as Registered
#The Institute is mainly meant for Women, Boys enrolment pertains to
wards of the staff.

									ARY EXAMIN					
						Table 9 -		tion Resul Number of S		- All Categ	ories			
Sl. No.	State	Name of the Board						vuilibei 01 S	students		Passe	a		
			(Re	Registered gular +Priva	te)	(Re	Appeared gular +Priva	te)	Annual (inc	cluding suppl			ss Percentag	e
			Boys	Girls	Total	Boys	Girls	Total	Boys	Girls	Total	Boys	Girls	Total
1	G	Central Board of Secondary Education, New Delhi	66927	56162	123089	65356	55557	120913	56839	51805	108644	86.97	93.25	89.85
2	Central	Council for the Indian School Certificate Examinations, New Delhi												
3	Andhra Pradesh	Andhra Pradesh, Board of Intermediate Education												
4	Assam	Assam Higher Secondary Education Council												
5	Bihar	Bihar School Examination Board, Patna												
6	Billai	Bihar State Madrasa Education Board, Vidyapati Marg, Patna												
7		Chhattisgarh Board of Secondary Education												
8	Chhattisgarh	Chhattisgarh Madarsa Board, Raipur	64	70	134	61	66	127	47	48	95	77.05	72.73	74.80
9		Chhattisgarh Sanskriti Vidya Mandalam, Raipur												
10	Goa	Goa Board of Secondary & Higher Secondary Education	104	42	146	104	42	146	22	6	28	21.15	14.29	19.18
11	Gujarat	Gujarat Secondary & Higher Secondary Education Board	580	651	1231	576	647	1223	501	600	1101	86.98	92.74	90.02
12	Haryana	Board of School Education Haryana												
13	Himachal Pradesh	Himachal Pradesh Board of School Education												
14	Jammu and Kashmir	Jammu and Kashmir Board of School Education												
15	Jharkhand	Jharkhand Academic Council, Ranchi	531	888	1419	509	846	1355	416	807	1223	81.73	95.39	90.26
16	Karnataka	Karnataka School Examination And Assessment Board												
17	 .	Kerala Higher Secondary Board	22050	14903	36953	21390	14690	36080	8168	9000	17168	38.19	61.27	47.58
18	Kerala	State Board of Vocational Higher Secondary, Kerala												
19		Board of Secondary Education Madhya Pradesh, Bhopal												
20	Madhya Pradesh	Maharshi Patanjali Sanskrit Sansthan,Bhopal(Madhya Pradesh)												
21		Maharshi Sandipani Rashtriya veda Sanskrit Shiksha Board, Ujjain	3	0	3	3	0	3	3	0	3	100.00		100.00

						RESU	ILTS OF HIG	HER SECOND	ARY EXAMIN	ATION- 2024				
						Table 9 -			ts -Others	- All Categ	ories			
Sl. No.	State	Name of the Board						Number of	Students			_		
on ite	State	Traine of the Board	(Re	Registered gular +Priva	te)	(Re	Appeared gular +Priva	te)	A 1 C .		Passe	-		
			Boys	Girls	Total	Boys	Girls	Total	Bovs	cluding supp Girls	Total	Boys	ss Percentag Girls	e Total
22	Maharashtra	Maharashtra State Board of Secondary & Higher Secondary Education	33	91	124	33	89	122	,	86	117	93.94	96.63	95.90
23	Manipur	Council of Higher Secondary Education, Manipur												
24	Meghalaya	Meghalaya Board of School Education												
25	Mizoram	Mizoram Board of School Education	1460	1678	3138	1442	1660	3102	1122	1346	2468	77.81	81.08	79.56
26	Nagaland	Nagaland Board of School Education												
27	New Delhi	Rashtriya Sanskrit Sansthan New delhi												
28	New Delin	Delhi Board of School Education (DBSE)												
29	Odisha	Council of Higher Secondary Education, Odisha												
30	Punjab	Punjab School Education Board												
31	Rajasthan	Board of Secondary Education, Rajasthan	7072	1528	8600	6540	1394	7934	3560	885	4445	54.43	63.49	56.02
32	,	Banasthali Vidyapith , Rajasthan#												
33	Tamil Nadu	State Board of School Education, Tamil Nadu												
34	Telangana	Telangana State Board of Intermediate Education												
35	Tripura	Tripura Board of Secondary Education **												
36		Madhyamik Shiksha Parishad Uttar Pradesh	92283	60298	152581	82154	53766	135920	68640	48778	117418	83.55	90.72	86.39
37		Aligarh Muslim University Board of Secondary & Sr.Secondary Education	1737	1278	3015	1737	1278	3015	1623	1265	2888	93.44	98.98	95.79
38	Uttar Pradesh	U.P. Dayalbag Education Institute												
39		UP Board of Secondary Sanskrit Education												
40		U.P. Board of Madrasa Education (mats)												
41		Uttarakhand Board of School Education												
42	Uttarakhand	Uttarakhand Sanskriti Shiksha Parishad												
43		Madarsa Education Board, Dehradun	114	224	338	113	223	336	84	164	248	74.34	73.54	73.81
44	West Description	West Bengal council of Higher Secondary Education												
45	West Bengal	West Bengal Board of Madrasah												
		Education Total	192958	137813	330771	180018	130258	310276	141056	114790	255846	78.36	88.13	82.46
Note ** D		es are not provided. Hence Appresed	1,2,30	13/013	330111	100010	130230	310270	171000	114/70	233070	70.50	00.13	02.40

[#] The Institute is mainly meant for Women, Boys enrolment pertains to wards of the staff.

					RESI	JLTS OF HIGHER	R SECONDARY E	XAMINATION- 2	2024		
					Table 10-	Examinatio			ategories		
CL N-	Chata	Name of the Deand					mber of Stude				
Sl. No.	State	Name of the Board	Total Nu	mber of Student	s Passed	Out of the Tota	ll, Number of St with marks	udents passed	Percentage of	Students passe	d with marks
							60% & above			60% & above	
			Boys	Girls	Total	Boys	Girls	Total	Boys	Girls	Total
1		Central Board of Secondary Education, New Delhi	56839	51805	108644	49053	47538	96591	86.30	91.76	88.91
2	Central	Council for the Indian School Certificate Examinations, New Delhi									
3	Andhra Pradesh	Andhra Pradesh, Board of Intermediate Education									
4	Assam	Assam Higher Secondary Education Council									
5	- Bihar	Bihar School Examination Board, Patna									
6	Billai	Bihar State Madrasa Education Board, Vidyapati Marg, Patna									
7		Chhattisgarh Board of Secondary Education									
8	Chhattisgarh	Chhattisgarh Madarsa Board, Raipur	47	48	95	12	9	21	25.53	18.75	22.11
9		Chhattisgarh Sanskriti Vidya Mandalam, Raipur									
10	Goa	Goa Board of Secondary & Higher Secondary Education	22	6	28	2	0	2	9.09	0.00	7.14
11	Gujarat	Gujarat Secondary & Higher Secondary Education Board	501	600	1101	259	407	666	51.70	67.83	60.49
12	Haryana	Board of School Education Haryana									
13	Himachal Pradesh	Himachal Pradesh Board of School Education									
14	Jammu and Kashmir	Jammu and Kashmir Board of School Education									
15	Jharkhand	Jharkhand Academic Council, Ranchi	416	807	1223	248	627	875	59.62	77.70	71.55
16	Karnataka	Karnataka School Examination And Assessment Board									
17	771	Kerala Higher Secondary Board	8168	9000	17168	5333	7254	12587	65.29	80.60	73.32
18	Kerala	State Board of Vocational Higher Secondary, Kerala									
19		Board of Secondary Education Madhya Pradesh, Bhopal									
20	Madhya Pradesh	Maharshi Patanjali Sanskrit Sansthan,Bhopal(Madhya Pradesh)									
21		Maharshi Sandipani Rashtriya veda Sanskrit Shiksha Board, Ujjain	3	0	3	3	0	3	100.00		100.00

					RES	JLTS OF HIGHER	SECONDARY E	XAMINATION- 2	2024		
					Table 10-	Examinatio			ategories		
							mber of Stude				
Sl. No.	State	Name of the Board	Total Nu	mber of Student	s Passed	Out of the Tota	l, Number of St with marks	udents passed	Percentage of	Students passe	d with marks
							60% & above			60% & above	
			Boys	Girls	Total	Boys	Girls	Total	Boys	Girls	Total
22	Maharashtra	Maharashtra State Board of Secondary & Higher Secondary Education	31	86	117	9	36	45	29.03	41.86	38.46
23	Manipur	Council of Higher Secondary Education, Manipur									
24	Meghalaya	Meghalaya Board of School Education									
25	Mizoram	Mizoram Board of School Education	1122	1346	2468	417	624	1041	37.17	46.36	42.18
26	Nagaland	Nagaland Board of School Education									
27	New Delhi	Rashtriya Sanskrit Sansthan New delhi									
28		Delhi Board of School Education (DBSE)									
29	Odisha	Council of Higher Secondary Education, Odisha									
30	Punjab	Punjab School Education Board									
31	Rajasthan	Board of Secondary Education, Rajasthan	3560	885	4445	157	233	390	4.41	26.33	8.77
32		Banasthali Vidyapith , Rajasthan#									
33	Tamil Nadu	State Board of School Education, Tamil Nadu									
34	Telangana	Telangana State Board of Intermediate Education									
35	Tripura	Tripura Board of Secondary Education **									
36		Madhyamik Shiksha Parishad Uttar Pradesh	68640	48778	117418	43148	31860	75008	62.86	65.32	63.88
37	uu pala	Aligarh Muslim University Board of Secondary & Sr.Secondary Education	1623	1265	2888	1200	1107	2307	73.94	87.51	79.88
38	Uttar Pradesh	U.P. Dayalbag Education Institute									
39		UP Board of Secondary Sanskrit Education									
40		U.P. Board of Madrasa Education (mats)									
41		Uttarakhand Board of School Education									
42	Uttarakhand	Uttarakhand Sanskriti Shiksha Parishad									
43		Madarsa Education Board, Dehradun	84	164	248	36	42	78	42.86	25.61	31.45
44		West Bengal council of Higher Secondary									
45	West Bengal	Education West Bengal Board of Madrasah									
		Education Total	141056	114790	255846	99877	89737	189614	70.81	78.17	74.11
L		ıvldı	141036	114/90	233846	998//	89/3/	109014	/0.81	/8.1/	/4.11

candidates are treated as Registered
#The Institute is mainly meant for Women, Boys enrolment pertains to
wards of the staff.

						RESUI	TS OF HIGH	IER SECOND	ARY EXAMI	NATION- 20	024			
				Tab	le 11- Exa	minatior	Results	- Over AL	L Manage	ement wi	se - Sche	duled Cas	te	
							1	Number of	Students					
Sl. No.	State	Name of the Board		tegistered			Appeared				Pa	ssed		
			(Reg	ular +Privat	e)	(Re	gular +Priv	rate)		nual (includ		Pa	ss Percenta	ge
			Boys	Girls	Total	Boys	Girls	Total	Boys	Girls	Total	Boys	Girls	Total
1	Governal.	Central Board of Secondary Education, New Delhi	81385	68660	150045	80513	68223	148736	66380	60808	127188	82.45	89.13	85.51
2	Central	Council for the Indian School Certificate Examinations,New Delhi	2892	2343	5235	2870	2325	5195	2798	2279	5077	97.49	98.02	97.73
3	Andhra Pradesh	Andhra Pradesh, Board of Intermediate Education	48261	56797	105058	48261	56797	105058	33435	43696	77131	69.28	76.93	73.42
4	Assam	Assam Higher Secondary Education Council	10525	11023	21548	10276	10832	21108	9112	9809	18921	88.67	90.56	89.64
5		Bihar School Examination Board, Patna	105174	93948	199122	92339	84221	176560	80610	74940	155550	87.30	88.98	88.10
6	Bihar	Bihar State Madrasa Education Board, Vidyapati Marg, Patna	5	14	19	5	14	19	3	12	15	60.00	85.71	78.95
7		Chhattisgarh Board of Secondary Education	16518	20803	37321	16297	20605	36902	11935	16745	28680	73.23	81.27	77.72
8	Chhattisgarh	Chhattisgarh Madarsa Board, Raipur												
9		Chhattisgarh Sanskriti Vidya Mandalam, Raipur	63	44	107	63	44	107	62	42	104	98.41	95.45	97.20
10	Goa	Goa Board of Secondary & Higher Secondary Education	161	221	382	161	221	382	148	204	352	91.93	92.31	92.15
11	Gujarat	Gujarat Secondary & Higher Secondary Education Board	19480	20843	40323	19345	20692	40037	16829	19233	36062	86.99	92.95	90.07
12	Haryana	Board of School Education Haryana	28852	33257	62109	28459	32959	61418	22506	27606	50112	79.08	83.76	81.59
13	Himachal Pradesh	Himachal Pradesh Board of School Education	12064	11915	23979	12024	11875	23899	7834	8956	16790	65.15	75.42	70.25
14	Jammu and Kashmir	Jammu and Kashmir Board of School Education	2896	3377	6273	2895	3377	6272	2132	2614	4746	73.64	77.41	75.67
15	Jharkhand	Jharkhand Academic Council, Ranchi	8066	7409	15475	7054	6647	13701	6051	6065	12116	85.78	91.24	88.43
16	Karnataka	Karnataka School Examination And Assessment Board	54675	64969	119644	52560	62952	115512	41556	54093	95649	79.06	85.93	82.80
17		Kerala Higher Secondary Board	18118	18935	37053	17564	18715	36279	9139	13517	22656	52.03	72.23	62.45
18	Kerala	State Board of Vocational Higher Secondary, Kerala	1633	1140	2773	1604	1121	2725	891	815	1706	55.55	72.70	62.61
19		Board of Secondary Education Madhya Pradesh, Bhopal	65626	58430	124056	64137	57650	121787	36212	37863	74075	56.46	65.68	60.82
20	Madhya Pradesh	Maharshi Patanjali Sanskrit Sansthan,Bhopal(Madhya Pradesh)	349	228	577	315	212	527	265	175	440	84.13	82.55	83.49
21		Maharshi Sandipani Rashtriya veda Sanskrit Shiksha Board, Ujjain												

						RESUL	TS OF HIGH	ER SECOND	ARY EXAMI	NATION- 20)24			
				Tabl	e 11- Exa	mination				ement wi	se - Scheo	duled Cas	te	
							N	lumber of	Students					
Sl. No.	State	Name of the Board		egistered	,		Appeared				Pas	ssed		
			(Regi	ılar +Privato	e)	(Re	gular +Priva	atej		nual (includ pplementar	_	Pa	ss Percentag	ge
			Boys	Girls	Total	Boys	Girls	Total	Boys	Girls	Total	Boys	Girls	Total
22	Maharashtra	Maharashtra State Board of Secondary & Higher Secondary Education	113436	100985	214421	112386	100138	212524	92431	88964	181395	82.24	88.84	85.35
23	Manipur	Council of Higher Secondary Education, Manipur	821	829	1650	813	827	1640	811	821	1632	99.75	99.27	99.51
24	Meghalaya	Meghalaya Board of School Education	78	83	161	76	82	158	53	60	113	69.74	73.17	71.52
25	Mizoram	Mizoram Board of School Education	7	10	17	. 7	10	17	7	9	16	100.00	90.00	94.12
26	Nagaland	Nagaland Board of School Education	96	113	209	96	111	207	75	96	171	78.13	86.49	82.61
27 28	New Delhi	Rashtriya Sanskrit Sansthan New delhi Delhi Board of School Education (DBSE)	24 83	36 51	60 134	24 83	36 51	60 134	22 83	33 51	55 134	91.67	91.67 100.00	91.67 100.00
29	Odisha	Council of Higher Secondary Education, Odisha	32387	36161	68548	31826	35697	67523	22287	29103	51390	100.00 70.03	81.53	76.11
30	Punjab	Punjab School Education Board	65143	61265	126408	64035	60609	124644	55947	57161	113108	87.37	94.31	90.74
31		Board of Secondary Education, Rajasthan	86662	76594	163256	85138	75766	160904	82193	74414	156607	96.54	98.22	97.33
32	Rajasthan	Banasthali Vidyapith , Rajasthan#	1	17	18	1	17	18	1	17	18	100.00	100.00	100.00
33	Tamil Nadu	State Board of School Education, Tamil Nadu	78463	97483	175946	76363	95527	171890	67139	89672	156811	87.92	93.87	91.23
34	Telangana	Telangana State Board of Intermediate Education	47880	48811	96691	40946	44745	85691	25856	35389	61245	63.15	79.09	71.47
35	Tripura	Tripura Board of Secondary Education **	2704	2916	5620	2704	2916	5620	2484	2773	5257	91.86	95.10	93.54
36		Madhyamik Shiksha Parishad Uttar Pradesh	308586	251361	559947	290570	243130	533700	217194	204453	421647	74.75	84.09	79.00
37		Aligarh Muslim University Board of Secondary & Sr.Secondary Education	35	27	62	35	27	62	32	27	59	91.43	100.00	95.16
38	Uttar Pradesh	U.P. Dayalbag Education Institute	15	33	48	15	33	48	15	33	48	100.00	100.00	100.00
39		UP Board of Secondary Sanskrit Education	1159	622	1781	1159	622	1781	915	479	1394	78.95	77.01	78.27
40		U.P. Board of Madrasa Education (mats)												
41		Uttarakhand Board of School Education	11531	13153	24684	11127	12874	24001	9448	11756	21204	84.91	91.32	88.35
42	Uttarakhand	Uttarakhand Sanskriti Shiksha Parishad	37	18	55	28	16	44	27	16	43	96.43	100.00	97.73
43		Madarsa Education Board, Dehradun												
44	West Bengal	West Bengal council of Higher Secondary Education	90781	71916	162697	88808	71192	160000	76194	64596	140790	85.80	90.73	87.99
45	3	West Bengal Board of Madrasah Education												
		Total	1316672	1236840	2553512	1262982	1203908	2466890	1001112	1039395	2040507	79.27	86.34	82.72

[#] The Institute is mainly meant for Women, Boys enrolment pertains to wards of the staff.

					RES	ULTS OF HIGHE	R SECONDARY E	XAMINATION- 2	024		
				Table 12	- Examinati	on Results - 0	Over ALL Ma	nagement wi	se - Schedul	ed Caste	
						Nu	mber of Stude	nts			
Sl. No.	State	Name of the Board	Total Nu	mber of Student	s Passed	Out of the Tota	al, Number of St with marks	udents passed	Percentage of	f Students passed	l with marks
							60% & above			60% & above	
			Boys	Girls	Total	Boys	Girls	Total	Boys	Girls	Total
1	Central	Central Board of Secondary Education, New Delhi	66380	60808	127188	47299	47267	94566	71.25	77.73	74.35
2	Central	Council for the Indian School Certificate Examinations,New Delhi	2798	2279	5077	2207	1981	4188	78.88	86.92	82.49
3	Andhra Pradesh	Andhra Pradesh, Board of Intermediate Education	33435	43696	77131	17086	29297	46383	51.10	67.05	60.14
4	Assam	Assam Higher Secondary Education Council	9112	9809	18921	2016	2725	4741	22.12	27.78	25.06
5		Bihar School Examination Board, Patna	80610	74940	155550	31788	26196	57984	39.43	34.96	37.28
6	Bihar	Bihar State Madrasa Education Board, Vidyapati Marg, Patna	3	12	15	2	8	10	66.67	66.67	66.67
7		Chhattisgarh Board of Secondary Education	11935	16745	28680	3884	6931	10815	32.54	41.39	37.71
8	Chhattisgarh	Chhattisgarh Madarsa Board, Raipur									
9		Chhattisgarh Sanskriti Vidya Mandalam, Raipur	62	42	104						
10	Goa	Goa Board of Secondary & Higher Secondary Education	148	204	352	49	85	134	33.11	41.67	38.07
11	Gujarat	Gujarat Secondary & Higher Secondary Education Board	16829	19233	36062	7965	11662	19627	47.33	60.64	54.43
12	Haryana	Board of School Education Haryana	22506	27606	50112	18667	25628	44295	82.94	92.83	88.39
13	Himachal Pradesh	Himachal Pradesh Board of School Education	7834	8956	16790	5524	7563	13087	70.51	84.45	77.95
14	Jammu and Kashmir	Jammu and Kashmir Board of School Education	2132	2614	4746	1566	1990	3556	73.45	76.13	74.93
15	Jharkhand	Jharkhand Academic Council, Ranchi	6051	6065	12116	2717	3035	5752	44.90	50.04	47.47
16	Karnataka	Karnataka School Examination And Assessment Board	41556	54093	95649	26687	40292	66979	64.22	74.49	70.03
17		Kerala Higher Secondary Board	9139	13517	22656	6079	12162	18241	66.52	89.98	80.51
18	Kerala	State Board of Vocational Higher Secondary, Kerala	891	815	1706	241	461	702	27.05	56.56	41.15
19		Board of Secondary Education Madhya Pradesh, Bhopal	36212	37863	74075	20173	24431	44604	55.71	64.52	60.21
20	Madhya Pradesh	Maharshi Patanjali Sanskrit Sansthan,Bhopal(Madhya Pradesh)	265	175	440	121	90	211	45.66	51.43	47.95
21		Maharshi Sandipani Rashtriya veda Sanskrit Shiksha Board, Ujjain									

					RES	ULTS OF HIGHE	R SECONDARY E	XAMINATION- 2	024		
				Table 12	- Examinati	on Results - 0	Over ALL Ma	nagement wi	ise - Schedul	ed Caste	
						Nu	mber of Stude	nts			
Sl. No.	State	Name of the Board	Total Nun	nber of Student	s Passed	Out of the Tota	al, Number of St with marks	udents passed	Percentage of	Students passe	l with marks
							60% & above			60% & above	
			Boys	Girls	Total	Boys	Girls	Total	Boys	Girls	Total
22	Maharashtra	Maharashtra State Board of Secondary & Higher Secondary Education	92431	88964	181395	32106	40345	72451	34.74	45.35	39.94
23	Manipur	Council of Higher Secondary Education, Manipur	811	821	1632	574	640	1214	70.78	77.95	74.39
24	Meghalaya	Meghalaya Board of School Education	53	60	113	5		18	9.43	21.67	15.93
25	Mizoram	Mizoram Board of School Education	7	9	16	2	2	4	28.57	22.22	25.00
26	Nagaland	Nagaland Board of School Education	75	96	171	35	64	99	46.67	66.67	57.89
27	New Delhi	Rashtriya Sanskrit Sansthan New delhi	22	33	55	21	33	54	95.45	100.00	98.18
28		Delhi Board of School Education (DBSE)	83	51	134	83	51	134	100.00	100.00	100.00
29	Odisha	Council of Higher Secondary Education, Odisha	22287	29103	51390	4257	6122	10379	19.10	21.04	20.20
30	Punjab	Punjab School Education Board	55947	57161	113108	45618	53919	99537	81.54	94.33	88.00
31		Board of Secondary Education, Rajasthan	82193	74414	156607	52824	53970	106794	64.27	72.53	68.19
32	Rajasthan	Banasthali Vidyapith , Rajasthan#	1	17	18	1	5	6	100.00	29.41	33.33
33	Tamil Nadu	State Board of School Education, Tamil Nadu	67139	89672	156811	32861	57305	90166	48.94	63.91	57.50
34	Telangana	Telangana State Board of Intermediate Education	25856	35389	61245	18081	31800	49881	69.93	89.86	81.45
35	Tripura	Tripura Board of Secondary Education **	2484	2773	5257	282	614	896	11.35	22.14	17.04
36		Madhyamik Shiksha Parishad Uttar Pradesh	217194	204453	421647	90871	105359	196230	41.84	51.53	46.54
37		Aligarh Muslim University Board of Secondary & Sr.Secondary Education	32	27	59	28	25	53	87.50	92.59	89.83
38	Uttar Pradesh	U.P. Dayalbag Education Institute	15	33	48	0	22	22	0.00	66.67	45.83
39		UP Board of Secondary Sanskrit Education	915	479	1394	206	142	348	22.51	29.65	24.96
40		U.P. Board of Madrasa Education (mats)									
41		Uttarakhand Board of School Education	9448	11756	21204	4092	6684	10776	43.31	56.86	50.82
42	Uttarakhand	Uttarakhand Sanskriti Shiksha Parishad	27	16	43	5	1	6	18.52	6.25	13.95
43		Madarsa Education Board, Dehradun									
44	West Bengal	West Bengal council of Higher Secondary Education	76194	64596	140790	28573	21723	50296	37.50	33.63	35.72
45	. rest bengai	West Bengal Board of Madrasah Education									
		Total	1001112	1039395	2040507	504596	620643	1125239	50.40	59.71	55.15

[#] The Institute is mainly meant for Women, Boys enrolment pertains to wards of the staff.

						RESU	LTS OF HIGH	ER SECONDA	RY EXAMINA	TION- 2024				
				Table	13 - Exan	nination F	Results -Go	vernment	Schedule	d Casteho	ol - Schedı	ıled Cast	e	
							N	umber of St	udents					
Sl. No.	State	Name of the Board		Registered			Appeared				Passed	l		
			(Re	gular +Priva	te)	(Re	egular +Priva	te)	Annual (inc	cluding suppl	ementary)	Pas	s Percentag	ţe
			Boys	Girls	Total	Boys	Girls	Total	Boys	Girls	Total	Boys	Girls	Total
1		Central Board of Secondary Education, New Delhi	20251	22482	42733	20066	22292	42358	16556	19822	36378	82.51	88.92	85.88
2	Central	Council for the Indian School Certificate Examinations,New Delhi	4	5	9	4	5	9	4	5	9	100.00	100.00	100.00
3	Andhra Pradesh	Andhra Pradesh, Board of Intermediate Education	14955	23841	38796	14955	23841	38796	10193	18392	28585	68.16	77.14	73.68
4	Assam	Assam Higher Secondary Education Council	1037	955	1992	1013	945	1958	881	846	1727	86.97	89.52	88.20
5		Bihar School Examination Board, Patna	85467	77094	162561	75204	69359	144563	65886	61890	127776	87.61	89.23	88.39
6	Bihar	Bihar State Madrasa Education Board, Vidyapati Marg, Patna												
7		Chhattisgarh Board of Secondary Education	12394	16803	29197	12226	16638	28864	9179	13613	22792	75.08	81.82	78.96
8	Chhattisgarh	Chhattisgarh Madarsa Board, Raipur												
9		Chhattisgarh Sanskriti Vidya Mandalam, Raipur												
10	Goa	Goa Board of Secondary & Higher Secondary Education	19	19	38	19	19	38	17	15	32	89.47	78.95	84.21
11	Gujarat	Gujarat Secondary & Higher Secondary Education Board	1296	1841	3137	1277	1813	3090	1085	1690	2775	84.96	93.22	89.81
12	Haryana	Board of School Education Haryana	20190	27392	47582	20025	27227	47252	15812	22700	38512	78.96	83.37	81.50
13	Himachal Pradesh	Himachal Pradesh Board of School Education	10792	10916	21708	10759	10877	21636	6812	8057	14869	63.31	74.07	68.72
14	Jammu and Kashmir	Jammu and Kashmir Board of School Education	1995	2642	4637	1994	2642	4636	1429	1991	3420	71.66	75.36	73.77
15	Jharkhand	Jharkhand Academic Council, Ranchi	3700	4319	8019	3280	3921	7201	2910	3599	6509	88.72	91.79	90.39
16	Karnataka	Karnataka School Examination And Assessment Board	17580	26973	44553	16980	26030	43010	11481	20456	31937	67.61	78.59	74.25
17		Kerala Higher Secondary Board	9039	9635	18674	8748	9524	18272	4113	6692	10805	47.02	70.26	59.13
18	Kerala	State Board of Vocational Higher Secondary, Kerala	864	678	1542	853	672	1525	492	490	982	57.68	72.92	64.39
19		Board of Secondary Education Madhya Pradesh, Bhopal	44238	44219	88457	43282	43676	86958	24332	28550	52882	56.22	65.37	60.81
20	Madhya Pradesh	Maharshi Patanjali Sanskrit Sansthan,Bhopal(Madhya Pradesh)	8	18	26	7	16	23	4	11	15	57.14	68.75	65.22
21		Maharshi Sandipani Rashtriya veda Sanskrit Shiksha Board, Ujjain												

						RESU	LTS OF HIGH	ER SECONDA	RY EXAMINA	TION- 2024				
				Table	13 - Exan	nination R	esults -Go	vernmen	Schedule	ed Casteho	ol - Sched	uled Cast	te	
							N	lumber of S	udents					
Sl. No.	State	Name of the Board		Registered gular +Priva	te)	(Re	Appeared gular +Priva	te)			Passed	I		
			(III)	guiui - i i i vu	,	(iii	guiui 11114u	ite)	Annual (in	cluding suppl	ementary)	Pas	s Percentag	ge
			Boys	Girls	Total	Boys	Girls	Total	Boys	Girls	Total	Boys	Girls	Total
22	Maharashtra	Maharashtra State Board of Secondary & Higher Secondary Education	2611	2253	4864	2596	2239	4835	2201	2001	4202	84.78	89.37	86.91
23	Manipur	Council of Higher Secondary Education, Manipur	277	295	572	272	295	567	270	292	562	99.26	98.98	99.12
24	Meghalaya	Meghalaya Board of School Education												
25	Mizoram	Mizoram Board of School Education	1	1	2	1	1	2			2		100.00	100.00
26	Nagaland	Nagaland Board of School Education	10	18		10	18	28	6		22	60.00	88.89	78.57
27	New Delhi	Rashtriya Sanskrit Sansthan New delhi	9	19 51	28 134	9 83	19 51	28 134	9 83		27 134	100.00	94.74	96.43 100.00
28		Delhi Board of School Education (DBSE)	83	51	134	83	51	134	83	51	134	100.00	100.00	100.00
29	Odisha	Council of Higher Secondary Education, Odisha												
30	Punjab	Punjab School Education Board	51173	50312	101485	50442	49821	100263	44088	46955	91043	87.40	94.25	90.80
31		Board of Secondary Education, Rajasthan	55290	58484	113774	54410	57876	112286	53368	56995	110363	98.08	98.48	98.29
32	Rajasthan	Banasthali Vidyapith , Rajasthan#												
33	Tamil Nadu	State Board of School Education, Tamil Nadu	43606	57848	101454	42099	56339	98438	35315	51631	86946	83.89	91.64	88.33
34	Telangana	Telangana State Board of Intermediate Education	13280	9417	22697	10157	7709	17866	6000	5156	11156	59.07	66.88	62.44
35	Tripura	Tripura Board of Secondary Education **	2704	2916	5620	2704	2916	5620	2484	2773	5257	91.86	95.10	93.54
36		Madhyamik Shiksha Parishad Uttar Pradesh	9436	15557	24993	9196	15283	24479	7342	13035	20377	79.84	85.29	83.24
37	Uttar Pradesh	Aligarh Muslim University Board of Secondary & Sr.Secondary Education												
38	Ottar Pradesn	U.P. Dayalbag Education Institute												j
39		UP Board of Secondary Sanskrit Education	2	1	3	2	1	3	2	1	3	100.00	100.00	100.00
40		U.P. Board of Madrasa Education (mats)												
41		Uttarakhand Board of School Education	5365	7692		5212	7540		4678	6959	11637	89.75	92.29	91.26
42	Uttarakhand	Uttarakhand Sanskriti Shiksha Parishad	3	2	5	3	1	4	3	1	4	100.00	100.00	100.00
43		Madarsa Education Board, Dehradun												
44	West Bengal	West Bengal council of Higher Secondary Education	549	514	1063	545	513	1058	481	487	968	88.26	94.93	91.49
45	west neugh	West Bengal Board of Madrasah Education												
		Total	428228	475212	903440	408433	460119	868552	327517	395191	722708	80.19	85.89	83.21

[#] The Institute is mainly meant for Women, Boys enrolment pertains to wards of the staff.

					RES	ULTS OF HIGHE	R SECONDARY E	XAMINATION- 2	024		
				Table 14- E	xamination	Results - Gov	vernment Sc	heduled Cast	ehool - Sche	duled Caste	
						Nu	mber of Stude	nts			
Sl. No.	State	Name of the Board	Total Nu	mber of Student	s Passed	Out of the Tota	al, Number of St with marks	udents passed	Percentage of	f Students passed	l with marks
							60% & above			60% & above	
			Boys	Girls	Total	Boys	Girls	Total	Boys	Girls	Total
1	Central	Central Board of Secondary Education, New Delhi	16556	19822	36378	8140	11453	19593	49.17	57.78	53.86
2	Central	Council for the Indian School Certificate Examinations,New Delhi	4	5	9	3	5	8	75.00	100.00	88.89
3	Andhra Pradesh	Andhra Pradesh, Board of Intermediate Education	10193	18392	28585	4190	11625	15815	41.11	63.21	55.33
4	Assam	Assam Higher Secondary Education Council	881	846	1727	216	264	480	24.52	31.21	27.79
5		Bihar School Examination Board, Patna	65886	61890	127776	26456	22071	48527	40.15	35.66	37.98
6	Bihar	Bihar State Madrasa Education Board, Vidyapati Marg, Patna									
7		Chhattisgarh Board of Secondary Education	9179	13613	22792	2864	5383	8247	31.20	39.54	36.18
8	Chhattisgarh	Chhattisgarh Madarsa Board, Raipur									
9		Chhattisgarh Sanskriti Vidya Mandalam, Raipur									
10	Goa	Goa Board of Secondary & Higher Secondary Education	17	15	32	2	4	6	11.76	26.67	18.75
11	Gujarat	Gujarat Secondary & Higher Secondary Education Board	1085	1690	2775	488	1113	1601	44.98	65.86	57.69
12	Haryana	Board of School Education Haryana	15812	22700	38512	13053	21057	34110	82.55	92.76	88.57
13	Himachal Pradesh	Himachal Pradesh Board of School Education	6812	8057	14869	4590	6692	11282	67.38	83.06	75.88
14	Jammu and Kashmir	Jammu and Kashmir Board of School Education	1429	1991	3420	971	1408	2379	67.95	70.72	69.56
15	Jharkhand	Jharkhand Academic Council, Ranchi	2910	3599	6509	1378	1793	3171	47.35	49.82	48.72
16	Karnataka	Karnataka School Examination And Assessment Board	11481	20456	31937	5359	12528	17887	46.68	61.24	56.01
17		Kerala Higher Secondary Board	4113	6692	10805	2635	5968	8603	64.07	89.18	79.62
18	Kerala	State Board of Vocational Higher Secondary, Kerala	492	490	982	155	295	450	31.50	60.20	45.82
19		Board of Secondary Education Madhya Pradesh, Bhopal	24332	28550	52882	13248	17891	31139	54.45	62.67	58.88
20	Madhya Pradesh	Maharshi Patanjali Sanskrit Sansthan,Bhopal(Madhya Pradesh)	4	11	15	0	4	4	0.00	36.36	26.67
21		Maharshi Sandipani Rashtriya veda Sanskrit Shiksha Board, Ujjain									

					RES	ULTS OF HIGHER	R SECONDARY E	XAMINATION- 2	024		
				Table 14- E	xamination	Results - Gov	ernment Sc	heduled Cast	tehool - Sche	duled Caste	
						Nu	mber of Stude	nts			
Sl. No.	State	Name of the Board	Total Nur	nber of Student	s Passed	Out of the Tota	al, Number of St with marks	udents passed	Percentage o	f Students passe	d with marks
							60% & above			60% & above	
			Boys	Girls	Total	Boys	Girls	Total	Boys	Girls	Total
22	Maharashtra	Maharashtra State Board of Secondary & Higher Secondary Education	2201	2001	4202	648	823	1471	29.44	41.13	35.01
23	Manipur	Council of Higher Secondary Education, Manipur	270	292	562	131	180	311	48.52	61.64	55.34
24	Meghalaya	Meghalaya Board of School Education									
25	Mizoram	Mizoram Board of School Education	1	1	2	0	0	0		0.00	0.00
26	Nagaland	Nagaland Board of School Education	6	16	22	3	10	13		62.50	59.09
27	New Delhi	Rashtriya Sanskrit Sansthan New delhi	9	18	27	8	18	26		100.00	96.30
28		Delhi Board of School Education (DBSE)	83	51	134	83	51	134	100.00	100.00	100.00
29	Odisha	Council of Higher Secondary Education, Odisha									
30	Punjab	Punjab School Education Board	44088	46955	91043	36256	44454	80710	82.24	94.67	88.65
31		Board of Secondary Education, Rajasthan	53368	56995	110363	31719	39147	70866	59.43	68.68	64.21
32	Rajasthan	Banasthali Vidyapith , Rajasthan#									
33	Tamil Nadu	State Board of School Education, Tamil Nadu	35315	51631	86946	13111	28040	41151	37.13	54.31	47.33
34	Telangana	Telangana State Board of Intermediate Education	6000	5156	11156	3256	3800	7056	54.27	73.70	63.25
35	Tripura	Tripura Board of Secondary Education **	2484	2773	5257	282	614	896	11.35	22.14	17.04
36		Madhyamik Shiksha Parishad Uttar Pradesh	7342	13035	20377	3355	6069	9424	45.70	46.56	46.25
37	Uttar Pradesh	Aligarh Muslim University Board of Secondary & Sr.Secondary Education									
38	Ottar Pradesn	U.P. Dayalbag Education Institute									
39		UP Board of Secondary Sanskrit Education	2	1	3	0	0	0	0.00	0.00	0.00
40		U.P. Board of Madrasa Education (mats)									
41		Uttarakhand Board of School Education	4678	6959	11637	2083	3723	5806	44.53	53.50	49.89
42	Uttarakhand	Uttarakhand Sanskriti Shiksha Parishad	3	1	4	1	0	1	33.33	0.00	25.00
43		Madarsa Education Board, Dehradun									
44	West Bengal	West Bengal council of Higher Secondary Education	481	487	968	291	306	597	60.50	62.83	61.67
45	coe Bengai	West Bengal Board of Madrasah Education									
		Total	327517	395191	722708	174975	246789	421764	53.42	62.45	58.36

[#] The Institute is mainly meant for Women, Boys enrolment pertains to wards of the staff.

						RESUI	TS OF HIGHE	ER SECONDAI	RY EXAMINAT	TION- 2024				
				Table 15	5 - Examin	ation Resu	ılts -Gover	nment Aic	led Sched	uled Caste	hool - Sch	eduled C	aste	
							N	umber of St	ıdents					
Sl. No.	State	Name of the Board		Registered			Appeared				Passed	l		
			(Re	egular +Priva	te)	(Re	gular +Priva	te)	Annual (inc	luding suppl	ementary)	Pas	s Percenta	ge
			Boys	Girls	Total	Boys	Girls	Total	Boys	Girls	Total	Boys	Girls	Total
1	Central	Central Board of Secondary Education, New Delhi	1169	1412	2581	1164	1410	2574	1029	1314	2343	88.40	93.19	91.03
2	Contai	Council for the Indian School Certificate Examinations,New Delhi	9	17	26	9	17	26	9	17	26	100.00	100.00	100.00
3	Andhra Pradesh	Andhra Pradesh, Board of Intermediate Education	2508	2999	5507	2508	2999	5507	1355	2106	3461	54.03	70.22	62.85
4	Assam	Assam Higher Secondary Education Council	7436	8107	15543	7272	7966	15238	6403	7194	13597	88.05	90.31	89.23
5		Bihar School Examination Board, Patna	12287	10739	23026	10589	9463	20052	9299	8416	17715	87.82	88.94	88.35
6	Bihar	Bihar State Madrasa Education Board, Vidyapati Marg, Patna	4	9	13	4	9	13	3	8	11	75.00	88.89	84.62
7		Chhattisgarh Board of Secondary Education												
8	Chhattisgarh	Chhattisgarh Madarsa Board, Raipur												
9		Chhattisgarh Sanskriti Vidya Mandalam, Raipur	3	2	5	3	2	5	3	2	5	100.00	100.00	100.00
10	Goa	Goa Board of Secondary & Higher Secondary Education	140	200	340	140	200	340	129	187	316	92.14	93.50	92.94
11	Gujarat	Gujarat Secondary & Higher Secondary Education Board	11846	13763	25609	11758	13663	25421	10196	12730	22926	86.72	93.17	90.19
12	Haryana	Board of School Education Haryana												
13	Himachal Pradesh	Himachal Pradesh Board of School Education												
14	Jammu and Kashmir	Jammu and Kashmir Board of School Education												
15	Jharkhand	Jharkhand Academic Council, Ranchi	1979	1435	3414	1691	1250	2941	1514	1154	2668	89.53	92.32	90.72
16	Karnataka	Karnataka School Examination And Assessment Board	10982	10681	21663	10357	10265	20622	7926	8869	16795	76.53	86.40	81.44
17	· ·	Kerala Higher Secondary Board	8708	9020	17728	8477	8923	17400	4907	6689	11596	57.89	74.96	66.64
18	Kerala	State Board of Vocational Higher Secondary, Kerala	769	462	1231	751	449	1200	399	325	724	53.13	72.38	60.33
19		Board of Secondary Education Madhya Pradesh, Bhopal												
20	Madhya Pradesh	Maharshi Patanjali Sanskrit Sansthan,Bhopal(Madhya Pradesh)												
21		Maharshi Sandipani Rashtriya veda Sanskrit Shiksha Board, Ujjain												

						RESUI	LTS OF HIGHE	R SECONDAI	RY EXAMINA	ΓΙΟΝ- 2024				
				Table 15	- Examina	ation Resu	ılts -Gover	nment Ai	ded Sched	uled Caste	hool - Sch	eduled C	aste	
							Nı	umber of St	udents					
Sl. No.	State	Name of the Board	(Po	Registered gular +Priva	to)	(D.a	Appeared	to)			Passed	l		
			(Ke	guiai +Fiiva	iej	(Ke	guiai +Fiiva	tej	Annual (inc	cluding suppl	ementary)	Pas	s Percenta	ge
			Boys	Girls	Total	Boys	Girls	Total	Boys	Girls	Total	Boys	Girls	Total
22	Maharashtra	Maharashtra State Board of Secondary & Higher Secondary Education	82947	76629	159576	82172	75977	158149	66228	66966	133194	80.60	88.14	84.22
23	Manipur	Council of Higher Secondary Education, Manipur												
24	Meghalaya	Meghalaya Board of School Education												
25	Mizoram	Mizoram Board of School Education	1	2	3	1	2	3	1	1	2	100.00	50.00	66.67
26	Nagaland	Nagaland Board of School Education	-						-		1.0	100.00	02.22	00.01
27	New Delhi	Rashtriya Sanskrit Sansthan New delhi Delhi Board of School Education (DBSE)	5	6	11	5	6	11	5	5	10	100.00	83.33	90.91
29	Odisha	Council of Higher Secondary Education, Odisha												
30	Punjab	Punjab School Education Board	5618	3821	9439	5507	3775	9282	4652	3491	8143	84.47	92.48	87.73
31		Board of Secondary Education, Rajasthan												
32	Rajasthan	Banasthali Vidyapith , Rajasthan#												
33	Tamil Nadu	State Board of School Education, Tamil Nadu	18119	25714	43833	17600	25310	42910	15678	24332	40010	89.08	96.14	93.24
34	Telangana	Telangana State Board of Intermediate Education	7554	18049	25603	7137	17272	24409	5671	15101	20772	79.46	87.43	85.10
35	Tripura	Tripura Board of Secondary Education **												
36		Madhyamik Shiksha Parishad Uttar Pradesh	107413	83835	191248	104354	82359	186713	77532	66953	144485	74.30	81.29	77.38
37	Uttar Pradesh	Aligarh Muslim University Board of Secondary & Sr.Secondary Education												
38	Ottar Pradesh	U.P. Dayalbag Education Institute	14	33	47	14	33	47			47	100.00	100.00	100.00
39		UP Board of Secondary Sanskrit Education	892	501	1393	892	501	1393	707	397	1104	79.26	79.24	79.25
40		U.P. Board of Madrasa Education (mats)												
41	** 11 1	Uttarakhand Board of School Education	3472	3528	7000	3360	3455	6815		3138	5856	80.89	90.82	85.93
42	Uttarakhand	Uttarakhand Sanskriti Shiksha Parishad	33	16	49	24	15	39	23	15	38	95.83	100.00	97.44
43	W (P)	Madarsa Education Board, Dehradun West Bengal council of Higher Secondary Education	89919	71022	160941	87952	70301	158253	75412	63750	139162	85.74	90.68	87.94
45	West Bengal	West Bengal Board of Madrasah Education												
		Total	373827	342002	715829	363741	335622	699363	291813	293193	585006	80.23	87.36	83.65
									-	•				

[#] The Institute is mainly meant for Women, Boys enrolment pertains to wards of the staff.

					RES	ULTS OF HIGHE	R SECONDARY E	XAMINATION- 2	024		
			Ta	able 16- Exa	mination Re	sults - Gover	nment Aided	Scheduled C	astehool - Sc	heduled Cast	e
						Nu	mber of Stude	nts			
Sl. No.	State	Name of the Board	Total Nu	mber of Student	s Passed	Out of the Tot	al, Number of St with marks	udents passed	Percentage o	f Students passed	l with marks
							60% & above			60% & above	
			Boys	Girls	Total	Boys	Girls	Total	Boys	Girls	Total
1	Central	Central Board of Secondary Education, New Delhi	1029	1314	2343	531	858	1389	51.60	65.30	59.28
2	Contrar	Council for the Indian School Certificate Examinations,New Delhi	9	17	26	8	16	24	88.89	94.12	92.31
3	Andhra Pradesh	Andhra Pradesh, Board of Intermediate Education	1355	2106	3461	397	1166	1563	29.30	55.37	45.16
4	Assam	Assam Higher Secondary Education Council	6403	7194	13597	1077	1625	2702	16.82	22.59	19.87
5		Bihar School Examination Board, Patna	9299	8416	17715	3341	2632	5973	35.93	31.27	33.72
6	Bihar	Bihar State Madrasa Education Board, Vidyapati Marg, Patna	3	8	11	2	4	6	66.67	50.00	54.55
7		Chhattisgarh Board of Secondary Education									
8	Chhattisgarh	Chhattisgarh Madarsa Board, Raipur									
9		Chhattisgarh Sanskriti Vidya Mandalam, Raipur	3	2	5						
10	Goa	Goa Board of Secondary & Higher Secondary Education	129	187	316	46	81	127	35.66	43.32	40.19
11	Gujarat	Gujarat Secondary & Higher Secondary Education Board	10196	12730	22926	4659	7756	12415	45.69	60.93	54.15
12	Haryana	Board of School Education Haryana									
13		Himachal Pradesh Board of School Education									
14	Jammu and Kashmir	Jammu and Kashmir Board of School Education									
15	Jharkhand	Jharkhand Academic Council, Ranchi	1514	1154	2668	733	642	1375	48.41	55.63	51.54
16	Karnataka	Karnataka School Examination And Assessment Board	7926	8869	16795	4415	6383	10798	55.70	71.97	64.29
17		Kerala Higher Secondary Board	4907	6689	11596	3349	6078	9427	68.25	90.87	81.30
18	Kerala	State Board of Vocational Higher Secondary, Kerala	399	325	724	86	166	252	21.55	51.08	34.81
19		Board of Secondary Education Madhya Pradesh, Bhopal									
20	Madhya Pradesh	Maharshi Patanjali Sanskrit Sansthan,Bhopal(Madhya Pradesh)									
21		Maharshi Sandipani Rashtriya veda Sanskrit Shiksha Board, Ujjain									

					RES	ULTS OF HIGHEI	R SECONDARY EX	XAMINATION- 20)24		
			Ta	ble 16- Exa	mination Re	sults - Goveri	ment Aided	Scheduled C	astehool - Scl	heduled Caste	e
						Nu	mber of Studen	its			
Sl. No.	State	Name of the Board	Total Nur	nber of Students	s Passed	Out of the Tota	nl, Number of Stu with marks	idents passed	Percentage of	Students passed	with marks
							60% & above			60% & above	
			Boys	Girls	Total	Boys	Girls	Total	Boys	Girls	Total
22	Maharashtra	Maharashtra State Board of Secondary & Higher Secondary Education	66228	66966	133194	21291	29110	50401	32.15	43.47	37.84
23	Manipur	Council of Higher Secondary Education, Manipur									
24	Meghalaya	Meghalaya Board of School Education									
25 26	Mizoram Nagaland	Mizoram Board of School Education	1	1	2	0	0	0	0.00	0.00	0.00
26	·	Nagaland Board of School Education Rashtriya Sanskrit Sansthan New delhi	5	5	10	5	5	10	100.00	100.00	100.00
28	New Delhi	Delhi Board of School Education (DBSE)	3	3	10	3	3	10	100.00	100.00	100.00
29	Odisha	Council of Higher Secondary Education, Odisha									
30	Punjab	Punjab School Education Board	4652	3491	8143	3241	3105	6346	69.67	88.94	77.93
31		Board of Secondary Education, Rajasthan									
32	Rajasthan	Banasthali Vidyapith , Rajasthan#									
33	Tamil Nadu	State Board of School Education, Tamil Nadu	15678	24332	40010	7967	17445	25412	50.82	71.70	63.51
34	Telangana	Telangana State Board of Intermediate Education	5671	15101	20772	4592	14365	18957	80.97	95.13	91.26
35	Tripura	Tripura Board of Secondary Education **									
36		Madhyamik Shiksha Parishad Uttar Pradesh	77532	66953	144485	29226	30082	59308	37.70	44.93	41.05
37		Aligarh Muslim University Board of Secondary &									
	Uttar Pradesh	Sr.Secondary Education									
38		U.P. Dayalbag Education Institute	14	33	47	0	22	22	0.00	66.67	46.81
39		UP Board of Secondary Sanskrit Education	707	397	1104	126	105	231	17.82	26.45	20.92
40 41		U.P. Board of Madrasa Education (mats) Uttarakhand Board of School Education	2718	3138	5856	1170	1914	3084	43.05	60.99	52.66
42	Uttarakhand	Uttarakhand Sanskriti Shiksha Parishad	23	15	3836	4	1914	5084	17.39	6.67	13.16
43		Madarsa Education Board, Dehradun	23	13	56	- 1	1	5	17.37	3.07	15.10
44	Mark David	West Bengal council of Higher Secondary Education	75412	63750	139162	28036	21139	49175	37.18	33.16	35.34
45	West Bengal	West Bengal Board of Madrasah Education									
<u> </u>		Total	291813	293193	585006	114302	144700	259002	39.17	49.35	44.27

[#] The Institute is mainly meant for Women, Boys enrolment pertains to wards of the staff.

						RESU	LTS OF HIGH	ER SECONDA	RY EXAMINA	TION- 2024				
				Table 1	7 - Exami	nation Re	sults -Priv	ate Un-Ai	led Sched	uled Caste	hool -Sch	eduled (Caste	
							N	lumber of S	udents					
Sl. No.	State	Name of the Board		Registered			Appeared				Passed	ı		
			(Re	gular +Priva	te)	(Re	gular +Priva	te)	Annual (inc	cluding suppl	ementary)	Pa	iss Percent	tage
			Boys	Girls	Total	Boys	Girls	Total	Boys	Girls	Total	Boys	Girls	Total
1	G . 1	Central Board of Secondary Education, New Delhi	46231	33883	80114	45778	33715	79493	36315	29428	65743	79.33	87.28	82.70
2	Central	Council for the Indian School Certificate Examinations,New Delhi	2879	2321	5200	2857	2303	5160	2785	2257	5042	97.48	98.00	97.71
3	Andhra Pradesh	Andhra Pradesh, Board of Intermediate Education	30798	29957	60755	30798	29957	60755	21887	23198	45085	71.07	77.44	74.21
4	Assam	Assam Higher Secondary Education Council	2052	1961	4013	1991	1921	3912	1828	1769	3597	91.81	92.09	91.95
5		Bihar School Examination Board, Patna	7420	6115	13535	6546	5399	11945	5425	4634	10059	82.88	85.83	84.21
6	Bihar	Bihar State Madrasa Education Board, Vidyapati Marg, Patna	1	5	6	1	5	6	0	4	4	0.00	80.00	66.67
7		Chhattisgarh Board of Secondary Education	4124	4000	8124	4071	3967	8038	2756	3132	5888	67.70	78.95	73.25
8	Chhattisgarh	Chhattisgarh Madarsa Board, Raipur												
9		Chhattisgarh Sanskriti Vidya Mandalam, Raipur	60	42	102	60	42	102	59	40	99	98.33	95.24	97.06
10	Goa	Goa Board of Secondary & Higher Secondary Education	2	2	4	2	2	4	2	2	4	100.00	100.00	100.00
11	Gujarat	Gujarat Secondary & Higher Secondary Education Board	6300	5227	11527	6272	5204	11476	5521	4801	10322	88.03	92.26	89.94
12	Haryana	Board of School Education Haryana	8662	5865	14527	8434	5732	14166	6694	4906	11600	79.37	85.59	81.89
13	Himachal Pradesh	Himachal Pradesh Board of School Education	1272	999	2271	1265	998	2263	1022	899	1921	80.79	90.08	84.89
14	Jammu and Kashmir	Jammu and Kashmir Board of School Education	901	735	1636	901	735	1636	703	623	1326	78.02	84.76	81.05
15	Jharkhand	Jharkhand Academic Council, Ranchi	2321	1650	3971	2019	1471	3490	1587	1307	2894	78.60	88.85	82.92
16	Karnataka	Karnataka School Examination And Assessment Board	26113	27315	53428	25223	26657	51880	22149	24768	46917	87.81	92.91	90.43
17		Kerala Higher Secondary Board	109	108	217	109	108	217	83	95	178	76.15	87.96	82.03
18	Kerala	State Board of Vocational Higher Secondary, Kerala												
19		Board of Secondary Education Madhya Pradesh, Bhopal	21388	14211	35599	20855	13974	34829	11880	9313	21193	56.96	66.65	60.85
20	Madhya Pradesh	Maharshi Patanjali Sanskrit Sansthan,Bhopal(Madhya Pradesh)	341	210	551	308	196	504	261	164	425	84.74	83.67	84.33
21		Maharshi Sandipani Rashtriya veda Sanskrit Shiksha Board, Ujjain												

	State	Name of the Board	Table 17 - Examination Results -Private Un-Aided Scheduled Castehool -Scheduled Caste Number of Students											
Sl. No.														
			Annual (including supplementary)			Pass Percentage								
						Boys	Girls	Total	Boys	Girls	Total	Boys	Girls	Total
22	Maharashtra	Maharashtra State Board of Secondary & Higher Secondary Education	27878	22103	49981	27618	21922	49540	24002	19997	43999	86.91	91.22	88.82
23	Manipur	Council of Higher Secondary Education, Manipur	544	534	1078	541	532	1073	541	529	1070	100.00	99.44	99.72
24	Meghalaya	Meghalaya Board of School Education												
25	Mizoram	Mizoram Board of School Education	0	3	3	0	3	3	0	3	3		100.00	100.00
26	Nagaland	Nagaland Board of School Education	86	95	181	86	93	179	69	80	149		86.02	83.24
27	New Delhi	Rashtriya Sanskrit Sansthan New delhi	10	11	21	10	11	21	8	10	18	80.00	90.91	85.71
28		Delhi Board of School Education (DBSE)												
29	Odisha	Council of Higher Secondary Education, Odisha												
30	Punjab	Punjab School Education Board	8352	7132	15484	8086	7013	15099	7207	6715	13922	89.13	95.75	92.20
31		Board of Secondary Education, Rajasthan	29767	17785	47552	29257	17592	46849	28172	17255	45427	96.29	98.08	96.96
32	Rajasthan	Banasthali Vidyapith , Rajasthan#	1	17	18	1	17	18	1	17	18	100.00	100.00	100.00
33	Tamil Nadu	State Board of School Education, Tamil Nadu	16738	13921	30659	16664	13878	30542	16146	13709	29855	96.89	98.78	97.75
34	Telangana	Telangana State Board of Intermediate Education	27046	21345	48391	23652	19764	43416	14185	15132	29317	59.97	76.56	67.53
35	Tripura	Tripura Board of Secondary Education **												
36	Uttar Pradesh	Madhyamik Shiksha Parishad Uttar Pradesh	174646	141516	316162	161663	136004	297667	119371	116036	235407	73.84	85.32	79.08
37		Aligarh Muslim University Board of Secondary & Sr.Secondary Education												
38		U.P. Dayalbag Education Institute	1	0	1	1	0	1	1	0	1	100.00		100.00
39		UP Board of Secondary Sanskrit Education	265	120	385	265	120	385	206	81	287	77.74	67.50	74.55
40		U.P. Board of Madrasa Education (mats)												
41	Uttarakhand	Uttarakhand Board of School Education	2694	1933	4627	2555	1879	4434	2052	1659	3711	80.31	88.29	83.69
42		Uttarakhand Sanskriti Shiksha Parishad	1	0	1	1	0	1	1	0	1	100.00		100.00
43		Madarsa Education Board, Dehradun												
44	West Bengal	West Bengal council of Higher Secondary Education	313	380	693	311	378	689	301	359	660	96.78	94.97	95.79
45		West Bengal Board of Madrasah Education												
Total			449316	361501	810817	428201	351592	779793	333220	302922	636142	77.82	86.16	81.58

[#] The Institute is mainly meant for Women, Boys enrolment pertains to wards of the staff.

					RES	ULTS OF HIGHE	R SECONDARY E	XAMINATION- 2	024		
			7	Γable 18- Ex	amination Re	esults - Priva	te Un-Aided	Scheduled Ca	astehool -Sch	eduled Caste	
						Nu	mber of Stude	nts			
Sl. No.	State	Name of the Board	Total Nu	mber of Student	s Passed	Out of the Tot	al, Number of St with marks	udents passed	Percentage o	f Students passed	l with marks
							60% & above			60% & above	
			Boys	Girls	Total	Boys	Girls	Total	Boys	Girls	Total
1	G. water 1	Central Board of Secondary Education, New Delhi	36315	29428	65743	27961	25761	53722	77.00	87.54	81.72
2	Central	Council for the Indian School Certificate Examinations,New Delhi	2785	2257	5042	2196	1960	4156	78.85	86.84	82.43
3	Andhra Pradesh	Andhra Pradesh, Board of Intermediate Education	21887	23198	45085	12499	16506	29005	57.11	71.15	64.33
4	Assam	Assam Higher Secondary Education Council	1828	1769	3597	723	836	1559	39.55	47.26	43.34
5		Bihar School Examination Board, Patna	5425	4634	10059	1991	1493	3484	36.70	32.22	34.64
6	Bihar	Bihar State Madrasa Education Board, Vidyapati Marg, Patna	0	4	4	0	4	4		100.00	100.00
7		Chhattisgarh Board of Secondary Education	2756	3132	5888	1020	1548	2568	37.01	49.43	43.61
8	Chhattisgarh	Chhattisgarh Madarsa Board, Raipur									
9		Chhattisgarh Sanskriti Vidya Mandalam, Raipur	59	40	99						
10	Goa	Goa Board of Secondary & Higher Secondary Education	2	2	4	1	0	1	50.00	0.00	25.00
11	Gujarat	Gujarat Secondary & Higher Secondary Education Board	5521	4801	10322	2809	2789	5598	50.88	58.09	54.23
12	Haryana	Board of School Education Haryana	6694	4906	11600	5614	4571	10185	83.87	93.17	87.80
13	Himachal Pradesh	Himachal Pradesh Board of School Education	1022	899	1921	934	871	1805	91.39	96.89	93.96
14	Jammu and Kashmir	Jammu and Kashmir Board of School Education	703	623	1326	595	582	1177	84.64	93.42	88.76
15	Jharkhand	Jharkhand Academic Council, Ranchi	1587	1307	2894	583	595	1178	36.74	45.52	40.70
16	Karnataka	Karnataka School Examination And Assessment Board	22149	24768	46917	16913	21381	38294	76.36	86.33	81.62
17		Kerala Higher Secondary Board	83	95	178	77	91	168	92.77	95.79	94.38
18	Kerala	State Board of Vocational Higher Secondary, Kerala									
19		Board of Secondary Education Madhya Pradesh, Bhopal	11880	9313	21193	6925	6540	13465	58.29	70.22	63.54
20	Madhya Pradesh	Maharshi Patanjali Sanskrit Sansthan,Bhopal(Madhya Pradesh)	261	164	425	121	86	207	46.36	52.44	48.71
21		Maharshi Sandipani Rashtriya veda Sanskrit Shiksha Board, Ujjain									

					RES	SULTS OF HIGHE	R SECONDARY EX	KAMINATION- 20)24		
			Т	able 18- Exa	mination R	esults - Priva	te Un-Aided	Scheduled Ca	stehool -Sch	eduled Caste	
						Nu	mber of Studer	its			
Sl. No.	State	Name of the Board	Total Nun	nber of Students	s Passed	Out of the Tota	al, Number of Stu with marks	idents passed	Percentage of	Students passed	with marks
							60% & above			60% & above	
			Boys	Girls	Total	Boys	Girls	Total	Boys	Girls	Total
22	Maharashtra	Maharashtra State Board of Secondary & Higher Secondary Education	24002	19997	43999	10167	10412	20579	42.36	52.07	46.77
23	Manipur	Council of Higher Secondary Education, Manipur	541	529	1070	443	460	903	81.89	86.96	84.39
24	Meghalaya	Meghalaya Board of School Education									
25	Mizoram	Mizoram Board of School Education	0	3	3	0	0	0		0.00	0.00
26	Nagaland	Nagaland Board of School Education	69	80	149	32	54	86	46.38	67.50	57.72
27	New Delhi	Rashtriya Sanskrit Sansthan New delhi	8	10	18	8	10	18	100.00	100.00	100.00
28		Delhi Board of School Education (DBSE)									
29	Odisha	Council of Higher Secondary Education, Odisha									
30	Punjab	Punjab School Education Board	7207	6715	13922	6121	6360	12481	84.93	94.71	89.65
31		Board of Secondary Education, Rajasthan	28172	17255	45427	21088	14797	35885	74.85	85.75	78.99
32	Rajasthan	Banasthali Vidyapith , Rajasthan#	1	17	18	1	5	6	100.00	29.41	33.33
33	Tamil Nadu	State Board of School Education, Tamil Nadu	16146	13709	29855	11783	11820	23603	72.98	86.22	79.06
34	Telangana	Telangana State Board of Intermediate Education	14185	15132	29317	10233	13635	23868	72.14	90.11	81.41
35	Tripura	Tripura Board of Secondary Education **									
36		Madhyamik Shiksha Parishad Uttar Pradesh	119371	116036	235407	49214	63204	112418	41.23	54.47	47.75
37		Aligarh Muslim University Board of Secondary &									
	Uttar Pradesh	Sr.Secondary Education									
38	ottar i radesir	U.P. Dayalbag Education Institute	1	0	1	0	0	0	0.00		0.00
39		UP Board of Secondary Sanskrit Education	206	81	287	80	37	117	38.83	45.68	40.77
40		U.P. Board of Madrasa Education (mats)									
41		Uttarakhand Board of School Education	2052	1659	3711	839	1047	1886	40.89	63.11	50.82
42	Uttarakhand	Uttarakhand Sanskriti Shiksha Parishad	1	0	1	0	0	0	0.00		0.00
43		Madarsa Education Board, Dehradun									
44	West Bengal	West Bengal council of Higher Secondary Education	301	359	660	246	278	524	81.73	77.44	79.39
45	- 3.4	West Bengal Board of Madrasah Education									
		Total	333220	302922	636142	191217	207733	398950	57.38	68.58	62.71

[#] The Institute is mainly meant for Women, Boys enrolment pertains to wards of the staff.

						RESU	LTS OF HIGH	IER SECONDA	ARY EXAMINA	TION- 2024				
					Т	able 19 -	Examinati	ion Result	s -Others -	Schedule	d Caste			
							N	Number of S	tudents					
Sl. No.	State	Name of the Board		Registered			Appeared				Passe	d		
			(Re	egular +Priva	ite)	(Re	gular +Priva	ite)	Annual (inc	uding supp	lementary)	Pas	s Percenta	зе
			Boys	Girls	Total	Boys	Girls	Total	Boys	Girls	Total	Boys	Girls	Total
1	0 . 1	Central Board of Secondary Education, New Delhi	13734	10883	24617	13505	10806	24311	12480	10244	22724	92.41	94.80	93.47
2	Central	Council for the Indian School Certificate Examinations,New Delhi												
3	Andhra Pradesh	Andhra Pradesh, Board of Intermediate Education												
4	Assam	Assam Higher Secondary Education Council												
5		Bihar School Examination Board, Patna												
6	Bihar	Bihar State Madrasa Education Board, Vidyapati Marg, Patna												
7		Chhattisgarh Board of Secondary Education												
8	Chhattisgarh	Chhattisgarh Madarsa Board, Raipur												
9		Chhattisgarh Sanskriti Vidya Mandalam, Raipur												
10	Goa	Goa Board of Secondary & Higher Secondary Education												
11	Gujarat	Gujarat Secondary & Higher Secondary Education Board	38	12	50	38	12	50	27	12	39	71.05	100.00	78.00
12	Haryana	Board of School Education Haryana												
13	Himachal Pradesh	Himachal Pradesh Board of School Education												
14	Jammu and Kashmir	Jammu and Kashmir Board of School Education												
15	Jharkhand	Jharkhand Academic Council, Ranchi	66	5	71	64	5	69	40	5	45	62.50	100.00	65.22
16	Karnataka	Karnataka School Examination And Assessment Board												
17		Kerala Higher Secondary Board	262	172	434	230	160	390	36	41	77	15.65	25.63	19.74
18	Kerala	State Board of Vocational Higher Secondary, Kerala												
19		Board of Secondary Education Madhya Pradesh, Bhopal												
20	Madhya Pradesh	Maharshi Patanjali Sanskrit Sansthan,Bhopal(Madhya Pradesh)												
21		Maharshi Sandipani Rashtriya veda Sanskrit Shiksha Board, Ujjain												

						RESU	LTS OF HIGH	HER SECONDA	ARY EXAMINA	TION- 2024	ļ			
					Ta	able 19 - 1	Examinat	ion Result	s -Others -	Schedule	d Caste			
								Number of S	tudents					
Sl. No.	State	Name of the Board		Registered			Appeared				Passe	d		
			(Reg	gular +Priva	ite)	(Re	gular +Priva	ate)	Annual (inc	luding supp	lementary)	Pass	s Percenta	је
			Boys	Girls	Total	Boys	Girls	Total	Boys	Girls	Total	Boys	Girls	Total
22	Maharashtra	Maharashtra State Board of Secondary & Higher Secondary Education												
23	Manipur	Council of Higher Secondary Education, Manipur												
24	Meghalaya	Meghalaya Board of School Education												
25	Mizoram	Mizoram Board of School Education	5	4	9	5	4	9	5	4	. 9	100.00	100.00	100.00
26	Nagaland	Nagaland Board of School Education												
27	New Delhi	Rashtriya Sanskrit Sansthan New delhi Delhi Board of School Education (DBSE)												
29	Odisha	Council of Higher Secondary Education, Odisha												
30	Punjab	Punjab School Education Board												
31		Board of Secondary Education, Rajasthan	1605	325	1930	1471	298	1769	653	164	817	44.39	55.03	46.18
32	Rajasthan	Banasthali Vidyapith , Rajasthan#												
33	Tamil Nadu	State Board of School Education, Tamil Nadu												
34	Telangana	Telangana State Board of Intermediate Education												
35	Tripura	Tripura Board of Secondary Education **												
36		Madhyamik Shiksha Parishad Uttar Pradesh	17091	10453	27544	15357	9484	24841	12949	8429	21378	84.32	88.88	86.06
37		Aligarh Muslim University Board of Secondary &	35	27	62	35	27	62	32	27	59	91.43	100.00	95.16
	Uttar Pradesh	Sr.Secondary Education	33	21	02	33	21	02	32	21		71.13	100.00	75.10
38		U.P. Dayalbag Education Institute												
39		UP Board of Secondary Sanskrit Education												الكروع
40		U.P. Board of Madrasa Education (mats)												الروي
41	Uttarakhand	Uttarakhand Board of School Education Uttarakhand Sanskriti Shiksha Parishad												
43	ottai akiiailu	Madarsa Education Board, Dehradun												
+3														
44	West Bengal	West Bengal council of Higher Secondary Education												
45		West Bengal Board of Madrasah Education												
		Total	32836	21881	54717	30705	20796	51501	26222	18926	45148	85.40	91.01	87.66

[#] The Institute is mainly meant for Women, Boys enrolment pertains to wards of the staff.

					RESU	ILTS OF HIGHER	R SECONDARY E	XAMINATION-	2024		
					Table 20-	Examination	Results - O	thers -Sche	duled Caste		
						Nu	mber of Stude	nts			
Sl. No.	State	Name of the Board	Total Nu	mber of Studen	ts Passed	Out of the Tota	ll, Number of St with marks	udents passed	Percentage of	Students passed	with marks
							60% & above			60% & above	
			Boys	Girls	Total	Boys	Girls	Total	Boys	Girls	Total
1	Central	Central Board of Secondary Education, New Delhi	12480	10244	22724	10667	9195	19862	85.47	89.76	87.41
2	Central	Council for the Indian School Certificate Examinations,New Delhi									
3	Andhra Pradesh	Andhra Pradesh, Board of Intermediate Education									
4	Assam	Assam Higher Secondary Education Council									
5		Bihar School Examination Board, Patna									
6	Bihar	Bihar State Madrasa Education Board, Vidyapati Marg, Patna									
7		Chhattisgarh Board of Secondary Education									
8	Chhattisgarh	Chhattisgarh Madarsa Board, Raipur									
9		Chhattisgarh Sanskriti Vidya Mandalam, Raipur									
10	Goa	Goa Board of Secondary & Higher Secondary Education									
11	Gujarat	Gujarat Secondary & Higher Secondary Education Board	27	12	39	9	4	13	33.33	33.33	33.33
12	Haryana	Board of School Education Haryana									
13	Himachal Pradesh	Himachal Pradesh Board of School Education									
14	Jammu and Kashmir	Jammu and Kashmir Board of School Education									
15	Jharkhand	Jharkhand Academic Council, Ranchi	40	5	45	23	5	28	57.50	100.00	62.22
16	Karnataka	Karnataka School Examination And Assessment Board									
17		Kerala Higher Secondary Board	36	41	77	18	25	43	50.00	60.98	55.84
18	Kerala	State Board of Vocational Higher Secondary, Kerala									
19		Board of Secondary Education Madhya Pradesh, Bhopal									
20	Madhya Pradesh	Maharshi Patanjali Sanskrit Sansthan,Bhopal(Madhya Pradesh)									
21		Maharshi Sandipani Rashtriya veda Sanskrit Shiksha Board, Ujjain									

					RESU	JLTS OF HIGHEI	R SECONDARY E	XAMINATION-	2024		
					Table 20-	Examination	n Results - O	thers -Sche	duled Caste		
						Nu	mber of Stude	nts			
Sl. No.	State	Name of the Board	Total Nur	nber of Studer	nts Passed	Out of the Tota	al, Number of St with marks	udents passed	Percentage o	f Students passe	d with marks
			n	C! I	m 1	n	60% & above	m. r. l	D	60% & above	m l
		Maharashtra State Board of Secondary & Higher	Boys	Girls	Total	Boys	Girls	Total	Boys	Girls	Total
22	Maharashtra	Secondary Education									
23	Manipur	Council of Higher Secondary Education, Manipur									
24	Meghalaya	Meghalaya Board of School Education									
25	Mizoram	Mizoram Board of School Education	5	4	9	2	2	4	40.00	50.00	44.44
26	Nagaland	Nagaland Board of School Education									
27	New Delhi	Rashtriya Sanskrit Sansthan New delhi									
28		Delhi Board of School Education (DBSE)									
29	Odisha	Council of Higher Secondary Education, Odisha									
30	Punjab	Punjab School Education Board									
31		Board of Secondary Education, Rajasthan	653	164	817	17	26	43	2.60	15.85	5.26
32	Rajasthan	Banasthali Vidyapith , Rajasthan#									
33	Tamil Nadu	State Board of School Education, Tamil Nadu									
34	Telangana	Telangana State Board of Intermediate Education									
35	Tripura	Tripura Board of Secondary Education **									
36		Madhyamik Shiksha Parishad Uttar Pradesh	12949	8429	21378	9076	6004	15080	70.09	71.23	70.54
37		Aligarh Muslim University Board of Secondary &	32	27	59	28	25	53	87.50	92.59	89.83
	Uttar Pradesh	Sr.Secondary Education	32	2,		20	20	55	07.50	72107	03.03
38		U.P. Dayalbag Education Institute									
39 40		UP Board of Secondary Sanskrit Education U.P. Board of Madrasa Education (mats)									
41		Uttarakhand Board of School Education									
42	Uttarakhand	Uttarakhand Sanskriti Shiksha Parishad									
43		Madarsa Education Board, Dehradun									
44	Most Deve-1	West Bengal council of Higher Secondary Education									
45	West Bengal	West Bengal Board of Madrasah Education									
		Total	26222	18926	45148	19840	15286	35126	75.66	80.77	77.80

[#] The Institute is mainly meant for Women, Boys enrolment pertains to wards of the staff.

						RESU	LTS OF HIG	HER SECOND	ARY EXAM	INATION- 2	024			
				Tab	le 21- Exa	minatio				ement wi	ise - Sche	duled Tri	be	
		-						Number of	Students					
Sl. No.	State	Name of the Board	Re	egistered			Appeared				Pa	ssed		
			(Regu	lar +Priva	te)	(Re	gular +Priv	rate)		nual (includ		Pa	ss Percentag	10
		-	Boys	Girls	Total	Boys	Girls	Total	Boys Su	pplementar Girls	ry) Total	Boys	Girls	Total
1		Central Board of Secondary Education, New Delhi	34527	36189	70716	33879	35794	69673	25954	28206	54160	76.61	78.80	77.73
2	Central	Council for the Indian School Certificate Examinations,New Delhi	1808	1822	3630	1784	1816	3600	1700	1791	3491	95.29	98.62	96.97
3	Andhra Pradesh	Andhra Pradesh, Board of Intermediate Education	13790	15199	28989	13790	15199	28989	10281	12019	22300	74.55	79.08	76.93
4	Assam	Assam Higher Secondary Education Council **	26742	28513	55255	25772	27872	53644	22041	24381	46422	85.52	87.47	86.54
5		Bihar School Examination Board, Patna	11610	11619	23229	10255	10645	20900	8940	9737	18677	87.18	91.47	89.36
6	Bihar	Bihar State Madrasa Education Board, Vidyapati Marg, Patna												
7		Chhattisgarh Board of Secondary Education	29685	41718	71403	29130	41362	70492	23765	35647	59412	81.58	86.18	84.28
8	Chhattisgarh	Chhattisgarh Madarsa Board, Raipur												
9		Chhattisgarh Sanskriti Vidya Mandalam, Raipur	71	68	139	71	68	139	69	66	135	97.18	97.06	97.12
10	Goa	Goa Board of Secondary & Higher Secondary Education	916	1047	1963	916	1047	1963	795	965	1760	86.79	92.17	89.66
11	Gujarat	Gujarat Secondary & Higher Secondary Education Board	34757	40743	75500	34483	40421	74904	30675	37748	68423	88.96	93.39	91.35
12	Haryana	Board of School Education Haryana												
13	Himachal Pradesh	Himachal Pradesh Board of School Education	2719	2673	5392	2711	2670	5381	1763	1992	3755	65.03	74.61	69.78
14	Jammu and Kashmir	Jammu and Kashmir Board of School Education	3613	2893	6506	3612	2893	6505	2455	2041	4496	67.97	70.55	69.12
15	Jharkhand	Jharkhand Academic Council, Ranchi	26792	30280	57072	23083	27478	50561	20088	25126	45214	87.03	91.44	89.42
16	Karnataka	Karnataka School Examination And Assessment Board	20469	23732	44201	19568	22917	42485	15179	19887	35066	77.57	86.78	82.54
17	771.	Kerala Higher Secondary Board	3003	3279	6282	2823	3131	5954	1445	2130	3575	51.19	68.03	60.04
18	Kerala	State Board of Vocational Higher Secondary, Kerala	120	122	242	117	120	237	52	80	132	44.44	66.67	55.70
19		Board of Secondary Education Madhya Pradesh, Bhopal	59255	63447	122702	57102	62057	119159	29194	36064	65258	51.13	58.11	54.77
20	Madhya Pradesh	Maharshi Patanjali Sanskrit Sansthan,Bhopal(Madhya Pradesh)	130	117	247	112	99	211	91	75	166	81.25	75.76	78.67
21		Maharshi Sandipani Rashtriya veda Sanskrit Shiksha Board, Ujjain												

						RESUI	LTS OF HIGH	HER SECOND	ARY EXAM	INATION- 2	024			
				Tab	le 21- Exa	minatior	ı Results	- Over AL	L Manag	ement wi	se - Sche	duled Tril	be	
]	Number of S	Students					
Sl. No.	State	Name of the Board		egistered lar +Priva	te)	(Re:	Appeared gular +Priv	ate) -				ssed		
			(.8.		,		9	,		nual (includ	-	Pas	ss Percentag	e
			Boys	Girls	Total	Boys	Girls	Total	Boys	Girls	Total	Boys	Girls	Total
22	Maharashtra	Maharashtra State Board of Secondary & Higher Secondary Education	63490	53498	116988	62731	52955	115686	53718	48310	102028	85.63	91.23	88.19
23	Manipur	Council of Higher Secondary Education, Manipur	4694	4891	9585	4626	4844	9470	4333	4551	8884	93.67	93.95	93.81
24	Meghalaya	Meghalaya Board of School Education	12539	19405	31944	12208	18999	31207	9442	15802	25244	77.34	83.17	80.89
25	Mizoram	Mizoram Board of School Education	5495	6369	11864	5395	6301	11696	4232	4906	9138	78.44	77.86	78.13
26	Nagaland	Nagaland Board of School Education	7405	8830	16235	7293	8750	16043	5794	7534	13328	79.45	86.10	83.08
27	New Delhi	Rashtriya Sanskrit Sansthan New delhi	11	12	23	11	12	23	10		22	90.91	100.00	95.65
28		Delhi Board of School Education (DBSE)	29	18	47	29	18	47	29	18	47	100.00	100.00	100.00
29	Odisha	Council of Higher Secondary Education, Odisha	38542	44238	82780	37744	43661	81405	27000	35994	62994	71.53	82.44	77.38
30	Punjab	Punjab School Education Board	35	25	60	31	25	56	29	25	54	93.55	100.00	96.43
31		Board of Secondary Education, Rajasthan	59359	53748	113107	57887	52733	110620	55587	51375	106962	96.03	97.42	96.69
32	Rajasthan	Banasthali Vidyapith , Rajasthan#		13	13		13	13	0	13	13		100.00	100.00
33	Tamil Nadu	State Board of School Education, Tamil Nadu	3455	4083	7538	3281	3886	7167	2914	3568	6482	88.81	91.82	90.44
34	Telangana	Telangana State Board of Intermediate Education	28422	26454	54876	24520	23991	48511	17730	19787	37517	72.31	82.48	77.34
35	Tripura	Tripura Board of Secondary Education **	3477	4102	7579	3477	4102	7579	3000	3636	6636	86.28	88.64	87.56
36		Madhyamik Shiksha Parishad Uttar Pradesh	10021	7992	18013	9254	7659	16913	6495	6441	12936	70.19	84.10	76.49
37	Uttar Pradesh	Aligarh Muslim University Board of Secondary & Sr.Secondary Education	7	5	12	7	5	12	6	5	11	85.71	100.00	91.67
38	ottur i ruucsii	U.P. Dayalbag Education Institute	7	2	9	7	2	9	7	2	9	100.00	100.00	100.00
39		UP Board of Secondary Sanskrit Education	59	31	90	59	31	90	32	24	56	54.24	77.42	62.22
40		U.P. Board of Madrasa Education (mats)		1,570	2022	12	1.40.1	2027		12=0	25	06.0-1	00.01	20.05
41	Uttarakhand	Uttarakhand Board of School Education	1413	1510	2923	1341	1484	2825	1166	1378	2544	86.95	92.86	90.05
42	บและสหมสกิน	Uttarakhand Sanskriti Shiksha Parishad Madarsa Education Board, Dehradun	1	0	1	I	0	1	I	0	1	100.00		100.00
44		West Bengal council of Higher Secondary Education	19568	14519	34087	19161	14289	33450	14558	12030	26588	75.98	84.19	79.49
45	West Bengal	West Bengal Board of Madrasah Education												
	l	Total	528036	553206	1081242	508271	539349	1047620	400570	453366	853936	78.81	84.06	81.51

[#] The Institute is mainly meant for Women, Boys enrolment pertains to wards of the

								XAMINATION- 2			
				Table 22-	Examination		Over ALL Ma mber of Stude		ise - Schedu	led Tribe	
Sl. No.	State	Name of the Board	Total Nu	mber of Student	ts Passed		al, Number of St with marks		Percentage of	Students passe	d with marks
							60% & above			60% & above	
			Boys	Girls	Total	Boys	Girls	Total	Boys	Girls	Total
1	Central	Central Board of Secondary Education, New Delhi	25954	28206	54160	16330	19102	35432	62.92	67.72	65.42
2	Centrai	Council for the Indian School Certificate Examinations,New Delhi	1700	1791	3491	1123	1501	2624	66.06	83.81	75.16
3	Andhra Pradesh	Andhra Pradesh, Board of Intermediate Education	10281	12019	22300	5458	7672	13130	53.09	63.83	58.88
4	Assam	Assam Higher Secondary Education Council **	22041	24381	46422	3814	5582	9396	17.30	22.89	20.24
5	D'I	Bihar School Examination Board, Patna	8940	9737	18677	3291	3906	7197	36.81	40.12	38.53
6	Bihar	Bihar State Madrasa Education Board, Vidyapati Marg, Patna									
7		Chhattisgarh Board of Secondary Education	23765	35647	59412	7260	13525	20785	30.55	37.94	34.98
8	Chhattisgarh	Chhattisgarh Madarsa Board, Raipur									
9		Chhattisgarh Sanskriti Vidya Mandalam, Raipur	69	66	135						
10	Goa	Goa Board of Secondary & Higher Secondary Education	795	965	1760	301	501	802	37.86	51.92	45.57
11	Gujarat	Gujarat Secondary & Higher Secondary Education Board	30675	37748	68423	13032	22370	35402	42.48	59.26	51.74
12	Haryana	Board of School Education Haryana									
13	Himachal Pradesh	Himachal Pradesh Board of School Education	1763	1992	3755	1239	1658	2897	70.28	83.23	77.15
14	Jammu and Kashmir	Jammu and Kashmir Board of School Education	2455	2041	4496	1646	1539	3185	67.05	75.40	70.84
15	Jharkhand	Jharkhand Academic Council, Ranchi	20088	25126	45214	9389	15693	25082	46.74	62.46	55.47
16	Karnataka	Karnataka School Examination And Assessment Board	15179	19887	35066	9478	15113	24591	62.44	75.99	70.13
17		Kerala Higher Secondary Board	1445	2130	3575	957	1837	2794	66.23	86.24	78.15
18	Kerala	State Board of Vocational Higher Secondary, Kerala	52	80	132	24	54	78	46.15	67.50	59.09
19		Board of Secondary Education Madhya Pradesh, Bhopal	29194	36064	65258	12776	18863	31639	43.76	52.30	48.48
20	Madhya Pradesh	Maharshi Patanjali Sanskrit Sansthan,Bhopal(Madhya Pradesh)	91	75	166	47	40	87	51.65	53.33	52.41
21		Maharshi Sandipani Rashtriya veda Sanskrit Shiksha Board, Ujjain									

						ULTS OF HIGHER					
				Table 22-	Examination	on Results - C	over ALL Mai mber of Studer		ise - Schedu	led Tribe	
Sl. No.	State	Name of the Board	Total Nur	nber of Student	s Passed		ll, Number of Studen with marks		Percentage of	Students passed	l with marks
							60% & above			60% & above	
			Boys	Girls	Total	Boys	Girls	Total	Boys	Girls	Total
22	Maharashtra	Maharashtra State Board of Secondary & Higher Secondary Education	53718	48310	102028	17862	21605	39467	33.25	44.72	38.68
23	Manipur	Council of Higher Secondary Education, Manipur	4333	4551	8884	1737	2760	4497	40.09	60.65	50.62
24	Meghalaya	Meghalaya Board of School Education	9442	15802	25244	829	1531	2360	8.78	9.69	9.35
25	Mizoram	Mizoram Board of School Education	4232	4906	9138	1726	2245	3971	40.78	45.76	43.46
26	Nagaland	Nagaland Board of School Education	5794	7534	13328	2472	4293	6765	42.66	56.98	50.76
27	New Delhi	Rashtriya Sanskrit Sansthan New delhi	10	12	22	10	12	22	100.00	100.00	100.00
28		Delhi Board of School Education (DBSE)	29	18	47	29	18	47	100.00	100.00	100.00
29	Odisha	Council of Higher Secondary Education, Odisha	27000	35994	62994	3395	5119	8514	12.57	14.22	13.52
30	Punjab	Punjab School Education Board	29	25	54	23	23	46	79.31	92.00	85.19
31		Board of Secondary Education, Rajasthan	55587	51375	106962	30705	31981	62685	55.24	62.25	58.60
32	Rajasthan	Banasthali Vidyapith , Rajasthan#	0	13	13	0	8	8		61.54	61.54
33	Tamil Nadu	State Board of School Education, Tamil Nadu	2914	3568	6482	1330	1982	3312	45.64	55.55	51.10
34	Telangana	Telangana State Board of Intermediate Education	17730	19787	37517	13309	17717	31026	75.06	89.54	82.70
35	Tripura	Tripura Board of Secondary Education **	3000	3636	6636	271	328	599	9.03	9.02	9.03
36		Madhyamik Shiksha Parishad Uttar Pradesh	6495	6441	12936	2705	3439	6144	41.65	53.39	47.50
37	Uttar Pradesh	Aligarh Muslim University Board of Secondary & Sr.Secondary Education	6	5	11	3	5	8	50.00	100.00	72.73
38	Ottai i i aucsii	U.P. Dayalbag Education Institute	7	2	9						
39		UP Board of Secondary Sanskrit Education	32	24	56	15	11	26	46.88	45.83	46.43
40		U.P. Board of Madrasa Education (mats)									
41	***************************************	Uttarakhand Board of School Education	1166	1378	2544	603	846	1449	51.72	61.39	56.96
42	Uttarakhand	Uttarakhand Sanskriti Shiksha Parishad	l	0	1						
43		Madarsa Education Board, Dehradun									
44	West Pons-1	West Bengal council of Higher Secondary Education	14558	12030	26588	3709	2584	6293	25.48	21.48	23.67
45	West Bengal	West Bengal Board of Madrasah Education									
		Total	400570	453366	853936	166898	225463	392360	41.67	49.73	45.95

[#] The Institute is mainly meant for Women, Boys enrolment pertains to wards of the

						RESUL	rs of highe	R SECONDAR	Y EXAMINA	TION- 2024				
					Table 23 ·	- Examina		lts -Gover		chool -Sch	neduled T	ribe		
						I	Nu	mber of Stu	dents					
Sl. No.	State	Name of the Board	(Da	Registered gular +Priva	ta)	(D)	Appeared	uto)			Passe	d		
			(Me	guiai +i iiva	tej	(M	eguiai +111va	itej		nual (includ pplementai		Pas	s Percenta	ige
			Boys	Girls	Total	Boys	Girls	Total	Boys	Girls	Total	Boys	Girls	Total
1	Central	Central Board of Secondary Education, New Delhi	13153	17500	30653	12891	17305	30196	8790	12129	20919	68.19	70.09	69.28
2	Centrar	Council for the Indian School Certificate Examinations,New Delhi	13	65	78	13	65	78	13	65	78	100.00	100.00	100.00
3	Andhra Pradesh	Andhra Pradesh, Board of Intermediate Education	6727	8827	15554	6727	8827	15554	5072	7078	12150	75.40	80.19	78.11
4	Assam	Assam Higher Secondary Education Council **	2514	2214	4728	2454	2182	4636	1987	1879	3866	80.97	86.11	83.39
5		Bihar School Examination Board, Patna	8748	9288	18036	7739	8550	16289	6781	7847	14628	87.62	91.78	89.80
6	Bihar	Bihar State Madrasa Education Board, Vidyapati Marg, Patna												
7		Chhattisgarh Board of Secondary Education	25385	37223	62608	24914	36907	61821	20602	31847	52449	82.69	86.29	84.84
8	Chhattisgarh	Chhattisgarh Madarsa Board, Raipur												
9		Chhattisgarh Sanskriti Vidya Mandalam, Raipur												
10	Goa	Goa Board of Secondary & Higher Secondary Education	124	133	257	124	133	257	102	116	218	82.26	87.22	84.82
11	Gujarat	Gujarat Secondary & Higher Secondary Education Board	3716	5724	9440	3681	5700	9381	3300	5343	8643	89.65	93.74	92.13
12	Haryana	Board of School Education Haryana												
13	Himachal Pradesh	Himachal Pradesh Board of School Education	2200	2293	4493	2196	2291	4487	1371	1653	3024	62.43	72.15	67.39
14	Jammu and Kashmir	Jammu and Kashmir Board of School Education	2967	2378	5345	2967	2378	5345	1969	1624	3593	66.36	68.29	67.22
15	Jharkhand	Jharkhand Academic Council, Ranchi	9627	14031	23658	8314	12791	21105	7551	12057	19608	90.82	94.26	92.91
16	Karnataka	Karnataka School Examination And Assessment Board	6409	10150	16559	6186	9747	15933	4228	7812	12040	68.35	80.15	75.57
17		Kerala Higher Secondary Board	1712	1863	3575	1568	1756	3324	766	1166	1932	48.85	66.40	58.12
18	Kerala	State Board of Vocational Higher Secondary, Kerala	98	105	203	95	103	198	40	70	110	42.11	67.96	55.56
19		Board of Secondary Education Madhya Pradesh, Bhopal	51462	57658	109120	49601	56433	106034	25246	32840	58086	50.90	58.19	54.78
20	Madhya Pradesh	Maharshi Patanjali Sanskrit Sansthan,Bhopal(Madhya Pradesh)	2	12	14	1	10	11	1	8	9	100.00	80.00	81.82
21		Maharshi Sandipani Rashtriya veda Sanskrit Shiksha Board, Ujjain												

						RESULT	S OF HIGHE	R SECONDAR	Y EXAMINAT	TION- 2024				
					Table 23 -	Examina	tion Resu	lts -Goveri	nment Sc	hool -Sch	eduled T	ribe		
							Nu	mber of Stu	dents					
Sl. No.	State	Name of the Board		Registered Jular +Privat	te)	(Re	Appeared gular +Priva	te) -	Δnn	ual (includ	Passe	d		
										plementar		Pas	Percenta	ge
			Boys	Girls	Total	Boys	Girls	Total	Boys	Girls	Total	Boys	Girls	Total
22	Maharashtra	Maharashtra State Board of Secondary & Higher Secondary Education	6465	7148	13613	6392	7094	13486	6023	6858	12881	94.23	96.67	95.51
23	Manipur	Council of Higher Secondary Education, Manipur	1006	1077	2083	993	1070	2063	861	936	1797	86.71	87.48	87.11
24	Meghalaya	Meghalaya Board of School Education												
25	Mizoram	Mizoram Board of School Education	1470	1798	3268	1452	1781	3233	1006	1235	2241	69.28	69.34	69.32
26	Nagaland	Nagaland Board of School Education	1822	2495	4317	1800	2464	4264	1310	1964	3274	72.78	79.71	76.78
27	New Delhi	Rashtriya Sanskrit Sansthan New delhi	10	11	21	10	11	21	9	11	20	90.00	100.00	95.24
28		Delhi Board of School Education (DBSE)	29	18	47	29	18	47	29	18	47	100.00	100.00	100.00
29	Odisha	Council of Higher Secondary Education, Odisha												
30	Punjab	Punjab School Education Board	11	9	20	11	9	20	11	9	20	100.00	100.00	100.00
31		Board of Secondary Education, Rajasthan	40560	44495	85055	39426	43575	83001	38095	42427	80522	96.62	97.37	97.01
32	Rajasthan	Banasthali Vidyapith , Rajasthan#												
33	Tamil Nadu	State Board of School Education, Tamil Nadu	2408	2981	5389	2268	2810	5078	1953	2526	4479	86.11	89.89	88.20
34	Telangana	Telangana State Board of Intermediate Education	7479	5362	12841	5633	4310	9943	3844	3224	7068	68.24	74.80	71.09
35	Tripura	Tripura Board of Secondary Education **	3477	4102	7579	3477	4102	7579	3000	3636	6636	86.28	88.64	87.56
36		Madhyamik Shiksha Parishad Uttar Pradesh	356	491	847	344	479	823	280	431	711	81.40	89.98	86.39
37		Aligarh Muslim University Board of Secondary &												
	Uttar Pradesh	Sr.Secondary Education												
38		U.P. Dayalbag Education Institute												
39		UP Board of Secondary Sanskrit Education												
40		U.P. Board of Madrasa Education (mats)	450	015	1272	42.7	902	1220	257	720	1007	01.60	01.02	07.72
41	Uttarakhand	Uttarakhand Board of School Education Uttarakhand Sanskriti Shiksha Parishad	458	815	1273	437	802	1239	357	730	1087	81.69	91.02	87.73
43	Juaiakiiallu	Madarsa Education Board, Dehradun												
		West Bengal council of Higher Secondary												
44	Wost Pancel	Education	385	239	624	385	239	624	357	225	582	92.73	94.14	93.27
45	West Bengal	West Bengal Board of Madrasah Education												
		Total	200793	240505	441298	192128	233942	426070	144954	187764	332718	75.45	80.26	78.09
N.4. 44 D.		are not provided. Hence Appreared condidates are												

[#] The Institute is mainly meant for Women, Boys enrolment pertains to wards of the

				Table		LTS OF HIGHER				Tuibo	
				rabie	24- Examin	ation Result	ts - Governn mber of Stude		- Scneaulea	Tribe	
Sl. No.	State	Name of the Board	Total Nur	nber of Studen	ts Passed		al, Number of St with marks		Percentage of	f Students passe	d with marks
							60% & above			60% & above	
			Boys	Girls	Total	Boys	Girls	Total	Boys	Girls	Total
1	Central	Central Board of Secondary Education, New Delhi	8790	12129	20919	3612	5683	9295	41.09	46.85	44.43
2	Central	Council for the Indian School Certificate Examinations,New Delhi	13	65	78	12	65	77	92.31	100.00	98.72
3	Andhra Pradesh	Andhra Pradesh, Board of Intermediate Education	5072	7078	12150	2257	4138	6395	44.50	58.46	52.63
4	Assam	Assam Higher Secondary Education Council **	1987	1879	3866	296	323	619	14.90	17.19	16.01
5		Bihar School Examination Board, Patna	6781	7847	14628	2554	3174	5728	37.66	40.45	39.16
6	Bihar	Bihar State Madrasa Education Board, Vidyapati Marg, Patna									
7		Chhattisgarh Board of Secondary Education	20602	31847	52449	6122	11695	17817	29.72	36.72	33.97
8	Chhattisgarh	Chhattisgarh Madarsa Board, Raipur									
9		Chhattisgarh Sanskriti Vidya Mandalam, Raipur									
10	Goa	Goa Board of Secondary & Higher Secondary Education	102	116	218	36	47	83	35.29	40.52	38.07
11	Gujarat	Gujarat Secondary & Higher Secondary Education Board	3300	5343	8643	1420	3253	4673	43.03	60.88	54.07
12	Haryana	Board of School Education Haryana									
13	Himachal Pradesh	Himachal Pradesh Board of School Education	1371	1653	3024	880	1328	2208	64.19	80.34	73.02
14	Jammu and Kashmir	Jammu and Kashmir Board of School Education	1969	1624	3593	1235	1155	2390	62.72	71.12	66.52
15	Jharkhand	Jharkhand Academic Council, Ranchi	7551	12057	19608	3908	7636	11544	51.75	63.33	58.87
16	Karnataka	Karnataka School Examination And Assessment Board	4228	7812	12040	1909	4934	6843	45.15	63.16	56.84
17		Kerala Higher Secondary Board	766	1166	1932	519	1017	1536	67.75	87.22	79.50
18	Kerala	State Board of Vocational Higher Secondary, Kerala	40	70	110	19	47	66	47.50	67.14	60.00
19		Board of Secondary Education Madhya Pradesh, Bhopal	25246	32840	58086	10591	16845	27436	41.95	51.29	47.23
20	Madhya Pradesh	Maharshi Patanjali Sanskrit Sansthan,Bhopal(Madhya Pradesh)	1	8	9	1	4	5	100.00	50.00	55.56
21		Maharshi Sandipani Rashtriya veda Sanskrit Shiksha Board, Ujjain									

Total Number of Students Passed 60% & above 60% & above	ts passed with marks above rls Total 54.26 47.68
Sl. No. State Name of the Board Total Number of Students Passed With marks Percentage of Students Passed 60% & above 60% & 60%	above rls Total
Total Number of Students Passed Total Number of Students Passed With marks Percentage of Students	above rls Total
Boys Girls Total Boys G	rls Total
22 Maharashtra Maharashtra State Board of Secondary & Higher 6023 6858 12881 2421 3721 6142 40.20	
	54.26 47.68
23 Manipur Council of Higher Secondary Education, Manipur 861 936 1797 173 358 531 20.09	38.25 29.55
24 Meghalaya Meghalaya Board of School Education	
25 Mizoram Mizoram Board of School Education 1006 1235 2241 294 449 743 29.22	36.36 33.15
26 Nagaland Nagaland Board of School Education 1310 1964 3274 422 833 1255 32.21	42.41 38.33
New Delhi Rashtriya Sanskrit Sansthan New delhi 9 11 20 9 11 20 100.00	100.00 100.00
28 Delhi Board of School Education (DBSE) 29 18 47 29 18 47 100.00	100.00 100.00
29 Odisha Council of Higher Secondary Education, Odisha	
30 Punjab Punjab School Education Board 11 9 20 8 9 17 72.73	100.00 85.00
31 Board of Secondary Education, Rajasthan 38095 42427 80522 18008 24303 42310 47.27	57.28 52.54
Rajasthan Banasthali Vidyapith , Rajasthan#	
33 Tamil Nadu State Board of School Education, Tamil Nadu 1953 2526 4479 725 1236 1961 37.12	48.93 43.78
34 Telangana Telangana State Board of Intermediate Education 3844 3224 7068 2078 2321 4399 54.06	71.99 62.24
35 Tripura Tripura Board of Secondary Education ** 3000 3636 6636 271 328 599 9.03	9.02 9.03
36 Madhyamik Shiksha Parishad Uttar Pradesh 280 431 711 130 230 360 46.43	53.36 50.63
Aligarh Muslim University Board of Secondary &	
Uttar Pradesh Sr. Secondary Education Sr	
U.P. Dayalbag Education Institute	
UP Board of Secondary Sanskrit Education	
40 U.P. Board of Madrasa Education (mats) 41 Uttarakhand Board of School Education 357 730 1087 139 353 492 38.94	48.36 45.26
41 Uttarakhand Uttarakhand Sanskriti Shiksha Parishad Uttarakhand Sanskriti Shiksha Parishad	43.20
43 Madarsa Education Board, Dehradun	
West Bongal council of Higher Secondary	
44 West Bengal West Bengal	72.89 64.78
45 West Bengal Board of Madrasah Education	
Total 144954 187764 332718 60291 95678 155968 41.59	50.96 46.88

[#] The Institute is mainly meant for Women, Boys enrolment pertains to wards of the

										MINATION- 2				
				Tab	le 25 - E	xaminati				ided Scho	ool - Sche	duled Tr	ibe	
								Number of	Students					
Sl. No.	State	Name of the Board		Registered			Appeared				Pas	sed		
			(Re	gular +Priva	ite)	(Reg	gular +Priva	ite)		nual (includ		Pa	ss Percentag	ge
			Boys	Girls	Total	Boys	Girls	Total	Boys	pplementar Girls	y) Total	Boys	Girls	Total
1		Central Board of Secondary Education, New Delhi	151	178	329	150	178	328	125	161	286	83.33	90.45	87.20
2	Central	Council for the Indian School Certificate Examinations,New Delhi	60	31	91	60	31	91	60	31	91	100.00	100.00	100.00
3	Andhra Pradesh	Andhra Pradesh, Board of Intermediate Education	329	349	678	329	349	678	212	225	437	64.44	64.47	64.45
4	Assam	Assam Higher Secondary Education Council **	16766	18421	35187	16114	18001	34115	13620	15516	29136	84.52	86.20	85.41
5		Bihar School Examination Board, Patna	1918	1423	3341	1686	1267	2953	1455	1144	2599	86.30	90.29	88.01
6	Bihar	Bihar State Madrasa Education Board, Vidyapati Marg, Patna												
7		Chhattisgarh Board of Secondary Education												
8	Chhattisgarh	Chhattisgarh Madarsa Board, Raipur												
9	Ciliattisgai ii	Chhattisgarh Sanskriti Vidya Mandalam, Raipur	25	33	58	25	33	58	25	32	57	100.00	96.97	98.28
10	Goa	Goa Board of Secondary & Higher Secondary Education	791	911	1702	791	911	1702	692	846	1538	87.48	92.86	90.36
11	Gujarat	Gujarat Secondary & Higher Secondary Education Board	26180	30051	56231	25972	29773	55745	23390	28049	51439	90.06	94.21	92.28
12	Haryana	Board of School Education Haryana												
13	Himachal Pradesh	Himachal Pradesh Board of School Education												
14	Jammu and Kashmir	Jammu and Kashmir Board of School Education												
15	Jharkhand	Jharkhand Academic Council, Ranchi	8086	9195	17281	7019	8396	15415	6356	7744	14100	90.55	92.23	91.47
16	Karnataka	Karnataka School Examination And Assessment Board	3925	3766	7691	3679	3575	7254	2787	3102	5889	75.75	86.77	81.18
17		Kerala Higher Secondary Board	726	880	1606	702	851	1553	428	613	1041	60.97	72.03	67.03
18	Kerala	State Board of Vocational Higher Secondary, Kerala	22	17	39	22	17	39	12	10	22	54.55	58.82	56.41
19		Board of Secondary Education Madhya Pradesh, Bhopal												
20	Madhya Pradesh	Maharshi Patanjali Sanskrit Sansthan,Bhopal(Madhya Pradesh)												
21		Maharshi Sandipani Rashtriya veda Sanskrit Shiksha Board, Ujjain												

						RESU	LTS OF HIG	HER SECON	DARY EXAN	INATION-	2024			
				Tab	le 25 - E	xaminati	on Result	ts -Gover	nment A	ided Scho	ool - Sche	duled Tri	be	
								Number of	Students					
Sl. No.	State	Name of the Board		Registered gular +Priva	ıte)		Appeared Jular +Priva	ute)			Pas	sed		
			(Ite)		itej	(Iteg	,			ıual (includ pplementar	U	Pas	s Percentag	;e
			Boys	Girls	Total	Boys	Girls	Total	Boys	Girls	Total	Boys	Girls	Total
22	Maharashtra	Maharashtra State Board of Secondary & Higher Secondary Education	46156	38191	84347	45599	37758	83357	38222	33963	72185	83.82	89.95	86.60
23	Manipur	Council of Higher Secondary Education, Manipur												
24	Meghalaya	Meghalaya Board of School Education												
25	Mizoram	Mizoram Board of School Education	255	329	584	253	325	578	199	266	465	78.66	81.85	80.45
26	Nagaland	Nagaland Board of School Education												
27	New Delhi	Rashtriya Sanskrit Sansthan New delhi	1	0	1	1	0	1	1	0	1	100.00		100.00
28	beim	Delhi Board of School Education (DBSE)												الروي
29	Odisha	Council of Higher Secondary Education, Odisha												
30	Punjab	Punjab School Education Board	7	7	14	4	7	11	4	7	11	100.00	100.00	100.00
31		Board of Secondary Education, Rajasthan												
32	Rajasthan	Banasthali Vidyapith , Rajasthan#												
33	Tamil Nadu	State Board of School Education, Tamil Nadu	462	620	1082	433	601	1034	394	575	969	90.99	95.67	93.71
34	Telangana	Telangana State Board of Intermediate Education	4789	10475	15264	4487	9987	14474	3805	8886	12691	84.80	88.98	87.68
35	Tripura	Tripura Board of Secondary Education **												
36		Madhyamik Shiksha Parishad Uttar Pradesh	2922	2193	5115	2844	2159	5003	1899	1714	3613	66.77	79.39	72.22
37	Uttar Pradesh	Aligarh Muslim University Board of Secondary & Sr.Secondary Education												
38	Ottai i i auesii	U.P. Dayalbag Education Institute	1	0	1	1	0	1	1	0		100.00		100.00
39		UP Board of Secondary Sanskrit Education	34	20	54	34	20	54	23	15	38	67.65	75.00	70.37
40		U.P. Board of Madrasa Education (mats)												
41	** 11	Uttarakhand Board of School Education	411	348	759	392	343	735	357	333	690	91.07	97.08	93.88
42	Uttarakhand	Uttarakhand Sanskriti Shiksha Parishad	1	0	1	1	0	1	1	0	1	100.00		100.00
43		Madarsa Education Board, Dehradun												
44		West Bengal council of Higher Secondary Education	18983	14059	33042	18579	13833	32412	14017	11595	25612	75.45	83.82	79.02
45	West Bengal	West Bengal Board of Madrasah Education												
		Total	133001	131497	264498	129177	128415	257592	108085	114827	222912	83.67	89.42	86.54

[#] The Institute is mainly meant for Women, Boys enrolment pertains to wards of the

					RES	ULTS OF HIGHE	R SECONDARY E	XAMINATION- 2	2024		
					Table 26- I		Results - Go		ided School		
							mber of Stude				
Sl. No.	State	Name of the Board	Total Nu	mber of Student	s Passed	Out of the Tota	al, Number of St with marks	udents passed	Percentage of	Students passe	d with marks
							60% & above			60% & above	
			Boys	Girls	Total	Boys	Girls	Total	Boys	Girls	Total
1	- Central	Central Board of Secondary Education, New Delhi	125	161	286	84	126	210	67.20	78.26	73.43
2	Centrar	Council for the Indian School Certificate Examinations,New Delhi	60	31	91	57	31	88	95.00	100.00	96.70
3	Andhra Pradesh	Andhra Pradesh, Board of Intermediate Education	212	225	437	54	137	191	25.47	60.89	43.71
4	Assam	Assam Higher Secondary Education Council **	13620	15516	29136	1656	2613	4269	12.16	16.84	14.65
5		Bihar School Examination Board, Patna	1455	1144	2599	471	354	825	32.37	30.94	31.74
6	Bihar	Bihar State Madrasa Education Board, Vidyapati Marg, Patna									
7		Chhattisgarh Board of Secondary Education									
8	Chhattisgarh	Chhattisgarh Madarsa Board, Raipur									
9		Chhattisgarh Sanskriti Vidya Mandalam, Raipur	25	32	57						
10	Goa	Goa Board of Secondary & Higher Secondary Education	692	846	1538	264	452	716	38.15	53.43	46.55
11	Gujarat	Gujarat Secondary & Higher Secondary Education Board	23390	28049	51439	9958	16953	26911	42.57	60.44	52.32
12	Haryana	Board of School Education Haryana									
13	Himachal Pradesh	Himachal Pradesh Board of School Education									
14	Jammu and Kashmir	Jammu and Kashmir Board of School Education									
15	Jharkhand	Jharkhand Academic Council, Ranchi	6356	7744	14100	3050	5217	8267	47.99	67.37	58.63
16	Karnataka	Karnataka School Examination And Assessment Board	2787	3102	5889	1377	2251	3628	49.41	72.57	61.61
17		Kerala Higher Secondary Board	428	613	1041	284	538	822	66.36	87.77	78.96
18	Kerala	State Board of Vocational Higher Secondary, Kerala	12	10	22	5	7	12	41.67	70.00	54.55
19		Board of Secondary Education Madhya Pradesh, Bhopal									
20	Madhya Pradesh	Maharshi Patanjali Sanskrit Sansthan,Bhopal(Madhya Pradesh)									
21	1	Maharshi Sandipani Rashtriya veda Sanskrit Shiksha Board, Ujjain									
	•										

							R SECONDARY E				
					Table 26- I		Results - Go		ided School		
						Nu	mber of Stude	ıts	<u> </u>		
Sl. No.	State	Name of the Board	Total Nur	nber of Student	s Passed	Out of the Tota	al, Number of St with marks	idents passed	Percentage of	f Students passe	d with marks
							60% & above			60% & above	
			Boys	Girls	Total	Boys	Girls	Total	Boys	Girls	Total
22	Maharashtra	Maharashtra State Board of Secondary & Higher Secondary Education	38222	33963	72185	12053	14614	26667	31.53	43.03	36.94
23	Manipur	Council of Higher Secondary Education, Manipur									
24	Meghalaya	Meghalaya Board of School Education									
25	Mizoram	Mizoram Board of School Education	199	266	465	50	82	132	25.13	30.83	28.39
26	Nagaland	Nagaland Board of School Education									
27	New Delhi	Rashtriya Sanskrit Sansthan New delhi	1	0	1	1	0	1	100.00		100.00
28	New Beini	Delhi Board of School Education (DBSE)									
29	Odisha	Council of Higher Secondary Education, Odisha									
30	Punjab	Punjab School Education Board	4	7	11	4	6	10	100.00	85.71	90.91
31		Board of Secondary Education, Rajasthan									
32	Rajasthan	Banasthali Vidyapith , Rajasthan#									
33	Tamil Nadu	State Board of School Education, Tamil Nadu	394	575	969	199	360	559	50.51	62.61	57.69
34	Telangana	Telangana State Board of Intermediate Education	3805	8886	12691	3112	8483	11595	81.79	95.46	91.36
35	Tripura	Tripura Board of Secondary Education **									
36		Madhyamik Shiksha Parishad Uttar Pradesh	1899	1714	3613	739	815	1554	38.92	47.55	43.01
37	Uttar Pradesh	Aligarh Muslim University Board of Secondary & Sr.Secondary Education									
38	77440011	U.P. Dayalbag Education Institute	1	0	1						
39		UP Board of Secondary Sanskrit Education	23	15	38	11	4	15	47.83	26.67	39.47
40		U.P. Board of Madrasa Education (mats)	2.5-	222	/^^		2	4.0	47.50	72.C-	50.15
41	Uttarakhand	Uttarakhand Board of School Education	357	333	690	166	244	410	46.50	73.27	59.42
42	ouaraknand	Uttarakhand Sanskriti Shiksha Parishad	I	0							
43		Madarsa Education Board, Dehradun West Bengal council of Higher Secondary									
44	West Bengal	Education	14017	11595	25612	3420	2327	5747	24.40	20.07	22.44
45	west bengal	West Bengal Board of Madrasah Education									
	1	Total	108085	114827	222912	37015	55614	92629	34.25	48.43	41.55
		4 11 177 4 1 1914		v=,						,	

[#] The Institute is mainly meant for Women, Boys enrolment pertains to wards of the

						RESU	JLTS OF HIG	HER SECON	DARY EXAM	INATION- 2	2024			
				Ta	able 27 -	Examina	tion Resu			ded Scho	ol -Sched	uled Trib	e	
								Number o	Students					
Sl. No.	State	Name of the Board		Registered			Appeared				Pas	sed		
			(Re	gular +Priva	ite)	(Re	gular +Priva	ate)		nual (includ		Pas	ss Percentag	ze .
			Boys	Girls	Total	Boys	Girls	Total	Boys Su	pplementar Girls	y) Total	Boys	Girls	Total
1		Central Board of Secondary Education, New Delhi	14266	12350	26616	14035	12255	26290	11024	10416	21440	78.55	84.99	81.55
2	Central	Council for the Indian School Certificate Examinations,New Delhi	1735	1726	3461	1711	1720	3431	1627	1695	3322	95.09	98.55	96.82
3	Andhra Pradesh	Andhra Pradesh, Board of Intermediate Education	6734	6023	12757	6734	6023	12757	4997	4716	9713	74.21	78.30	76.14
4	Assam	Assam Higher Secondary Education Council **	7462	7878	15340	7204	7689	14893	6434	6986	13420	89.31	90.86	90.11
5		Bihar School Examination Board, Patna	944	908	1852	830	828	1658	704	746	1450	84.82	90.10	87.45
6	Bihar	Bihar State Madrasa Education Board, Vidyapati Marg, Patna												
7		Chhattisgarh Board of Secondary Education	4300	4495	8795	4216	4455	8671	3163	3800	6963	75.02	85.30	80.30
8	Chhattisgarh	Chhattisgarh Madarsa Board, Raipur												
9		Chhattisgarh Sanskriti Vidya Mandalam, Raipur	46	35	81	46	35	81	44	34	78	95.65	97.14	96.30
10	Goa	Goa Board of Secondary & Higher Secondary Education	1	3	4	1	3	4	1	3	4	100.00	100.00	100.00
11	Gujarat	Gujarat Secondary & Higher Secondary Education Board	4647	4660	9307	4617	4641	9258	3791	4058	7849	82.11	87.44	84.78
12	Haryana	Board of School Education Haryana												
13	Himachal Pradesh	Himachal Pradesh Board of School Education	519	380	899	515	379	894	392	339	731	76.12	89.45	81.77
14	Jammu and Kashmir	Jammu and Kashmir Board of School Education	646	515	1161	645	515	1160	486	417	903	75.35	80.97	77.84
15	Jharkhand	Jharkhand Academic Council, Ranchi	8825	6604	15429	7503	5854	13357	5975	4899	10874	79.63	83.69	81.41
16	Karnataka	Karnataka School Examination And Assessment Board	10135	9816	19951	9703	9595	19298	8164	8973	17137	84.14	93.52	88.80
17		Kerala Higher Secondary Board	495	466	961	488	463	951	238	328	566	48.77	70.84	59.52
18	Kerala	State Board of Vocational Higher Secondary, Kerala												
19		Board of Secondary Education Madhya Pradesh, Bhopal	7793	5789	13582	7501	5624	13125	3948	3224	7172	52.63	57.33	54.64
20	Madhya Pradesh	Maharshi Patanjali Sanskrit Sansthan,Bhopal(Madhya Pradesh)	128	105	233	111	89	200	90	67	157	81.08	75.28	78.50
21		Maharshi Sandipani Rashtriya veda Sanskrit Shiksha Board, Ujjain												

						RESU	LTS OF HIG	HER SECON	DARY EXAM	INATION- 2	2024			
				Ta	ble 27 -	Examinat	ion Resu	lts -Priva	te Un-Ai	ded Scho	ol -Sched	uled Trib	e	
								Number of	Students					
Sl. No.	State	Name of the Board		Registered gular +Priva	te)		Appeared ular +Priva	ıte)	Δni	nual (includ	Pas			
										pplementar		Pas	ss Percentag	ge
			Boys	Girls	Total	Boys	Girls	Total	Boys	Girls	Total	Boys	Girls	Total
22	Maharashtra	Maharashtra State Board of Secondary & Higher Secondary Education	10869	8159	19028	10740	8103	18843	9473	7489	16962	88.20	92.42	90.02
23	Manipur	Council of Higher Secondary Education, Manipur	3688	3814	7502	3633	3774	7407	3472	3615	7087	95.57	95.79	95.68
24	Meghalaya	Meghalaya Board of School Education												
25	Mizoram	Mizoram Board of School Education	2335	2585	4920	2273	2556	4829	1927	2077	4004	84.78	81.26	82.92
26	Nagaland	Nagaland Board of School Education	5583	6335	11918	5493	6286	11779	4484	5570	10054	81.63	88.61	85.36
27	New Delhi	Rashtriya Sanskrit Sansthan New delhi	0	1	1	0	1	1	0	1	1		100.00	100.00
28	New Delin	Delhi Board of School Education (DBSE)												
29	Odisha	Council of Higher Secondary Education, Odisha												
30	Punjab	Punjab School Education Board	17	9	26	16	9	25	14	9	23	87.50	100.00	92.00
31		Board of Secondary Education, Rajasthan	18406	9186	27592	18100	9104	27204	17319	8914	26233	95.69	97.91	96.43
32	Rajasthan	Banasthali Vidyapith , Rajasthan#		13	13		13	13		13	13		100.00	100.00
33	Tamil Nadu	State Board of School Education, Tamil Nadu	585	482	1067	580	475	1055	567	467	1034	97.76	98.32	98.01
34	Telangana	Telangana State Board of Intermediate Education	16154	10617	26771	14400	9694	24094	10081	7677	17758	70.01	79.19	73.70
35	Tripura	Tripura Board of Secondary Education **												
36		Madhyamik Shiksha Parishad Uttar Pradesh	6294	5001	11295	5662	4752	10414	3969	4050	8019	70.10	85.23	77.00
37	Uttar Pradesh	Aligarh Muslim University Board of Secondary & Sr.Secondary Education												
38	Ottal Flauesii	U.P. Dayalbag Education Institute	6	2	8	6	2	8	6	2	8	100.00	100.00	100.00
39		UP Board of Secondary Sanskrit Education	25	11	36	25	11	36	9	9	18	36.00	81.82	50.00
40		U.P. Board of Madrasa Education (mats)												
41		Uttarakhand Board of School Education	544	347	891	512	339	851	452	315	767	88.28	92.92	90.13
42	Uttarakhand	Uttarakhand Sanskriti Shiksha Parishad												
43		Madarsa Education Board, Dehradun												
44		West Bengal council of Higher Secondary Education	200	221	421	197	217	414	184	210	394	93.40	96.77	95.17
45	West Bengal	West Bengal Board of Madrasah Education												
		Total	133382	108536	241918	127497	105504	233001	103035	91119	194154	80.81	86.37	83.33

[#] The Institute is mainly meant for Women, Boys enrolment pertains to wards of the

				Table				XAMINATION- 2		l Tuile e	
		-		1 abie 2	28- Examina		mber of Stude	-Aided Schoo	oi -Scheauled	1 I ribe	
Sl. No.	State	Name of the Board	Total Nu	mber of Student	s Passed		al, Number of St with marks		Percentage o	f Students passed	d with marks
							60% & above			60% & above	
			Boys	Girls	Total	Boys	Girls	Total	Boys	Girls	Total
1	Central	Central Board of Secondary Education, New Delhi	11024	10416	21440	7691	8411	16102	69.77	80.75	75.10
2	Central	Council for the Indian School Certificate Examinations,New Delhi	1627	1695	3322	1054	1405	2459	64.78	82.89	74.02
3	Andhra Pradesh	Andhra Pradesh, Board of Intermediate Education	4997	4716	9713	3147	3397	6544	62.98	72.03	67.37
4	Assam	Assam Higher Secondary Education Council **	6434	6986	13420	1862	2646	4508	28.94	37.88	33.59
5		Bihar School Examination Board, Patna	704	746	1450	266	378	644	37.78	50.67	44.41
6	Bihar	Bihar State Madrasa Education Board, Vidyapati Marg, Patna									
7		Chhattisgarh Board of Secondary Education	3163	3800	6963	1138	1830	2968	35.98	48.16	42.63
8	Chhattisgarh	Chhattisgarh Madarsa Board, Raipur									
9		Chhattisgarh Sanskriti Vidya Mandalam, Raipur	44	34	78						
10	Goa	Goa Board of Secondary & Higher Secondary Education	1	3	4	1	2	3	100.00	66.67	75.00
11	Gujarat	Gujarat Secondary & Higher Secondary Education Board	3791	4058	7849	1549	1925	3474	40.86	47.44	44.26
12	Haryana	Board of School Education Haryana									
13	Himachal Pradesh	Himachal Pradesh Board of School Education	392	339	731	359	330	689	91.58	97.35	94.25
14	Jammu and Kashmir	Jammu and Kashmir Board of School Education	486	417	903	411	384	795	84.57	92.09	88.04
15	Jharkhand	Jharkhand Academic Council, Ranchi	5975	4899	10874	2285	2473	4758	38.24	50.48	43.76
16	Karnataka	Karnataka School Examination And Assessment Board	8164	8973	17137	6192	7928	14120	75.85	88.35	82.39
17		Kerala Higher Secondary Board	238	328	566	150	263	413	63.03	80.18	72.97
18	Kerala	State Board of Vocational Higher Secondary, Kerala									
19		Board of Secondary Education Madhya Pradesh, Bhopal	3948	3224	7172	2185	2018	4203	55.34	62.59	58.60
20	Madhya Pradesh	Maharshi Patanjali Sanskrit Sansthan,Bhopal(Madhya Pradesh)	90	67	157	46	36	82	51.11	53.73	52.23
21		Maharshi Sandipani Rashtriya veda Sanskrit Shiksha Board, Ujjain									

		_					R SECONDARY EX				
		-		Table 2	28- Examina		- Private Un		ol -Scheduled	l Tribe	
Sl. No.	State	Name of the Board	Total Nur	nber of Student	s Passed		al, Number of Studer al, Number of Studer with marks		Percentage of	Students passed	l with marks
							60% & above			60% & above	
			Boys	Girls	Total	Boys	Girls	Total	Boys	Girls	Total
22	Maharashtra	Maharashtra State Board of Secondary & Higher Secondary Education	9473	7489	16962	3388	3270	6658	35.76	43.66	39.25
23	Manipur	Council of Higher Secondary Education, Manipur	3472	3615	7087	1564	2402	3966	45.05	66.45	55.96
24	Meghalaya	Meghalaya Board of School Education									
25	Mizoram	Mizoram Board of School Education	1927	2077	4004	979	1100	2079	50.80	52.96	51.92
26	Nagaland	Nagaland Board of School Education	4484	5570	10054	2050	3460	5510	45.72	62.12	54.80
27	New Delhi	Rashtriya Sanskrit Sansthan New delhi	0	1	1	0	1	1		100.00	100.00
28		Delhi Board of School Education (DBSE)									
29	Odisha	Council of Higher Secondary Education, Odisha									
30	Punjab	Punjab School Education Board	14	9	23	11	8	19	78.57	88.89	82.61
31		Board of Secondary Education, Rajasthan	17319	8914	26233	12685	7670	20355	73.24	86.04	77.59
32	Rajasthan	Banasthali Vidyapith , Rajasthan#		13	13		8	8		61.54	61.54
33	Tamil Nadu	State Board of School Education, Tamil Nadu	567	467	1034	406	386	792	71.60	82.66	76.60
34	Telangana	Telangana State Board of Intermediate Education	10081	7677	17758	8119	6913	15032	80.54	90.05	84.65
35	Tripura	Tripura Board of Secondary Education **									
36		Madhyamik Shiksha Parishad Uttar Pradesh	3969	4050	8019	1572	2221	3793	39.61	54.84	47.30
37	Uttar Pradesh	Aligarh Muslim University Board of Secondary & Sr.Secondary Education									
38	Ottai i i auesii	U.P. Dayalbag Education Institute	6	2	8		0	0		0.00	0.00
39		UP Board of Secondary Sanskrit Education	9	9	18	4	7	11	44.44	77.78	61.11
40		U.P. Board of Madrasa Education (mats)									
41	1144l-bd	Uttarakhand Board of School Education	452	315	767	298	249	547	65.93	79.05	71.32
42	Uttarakhand	Uttarakhand Sanskriti Shiksha Parishad									
43		Madarsa Education Board, Dehradun West Bengal council of Higher Secondary									
44	West Pong-1	Education	184	210	394	76	93	169	41.30	44.29	42.89
45	West Bengal	West Bengal Board of Madrasah Education									
		Total	103035	91119	194154	59488	61214	120702	57.74	67.18	62.17

[#] The Institute is mainly meant for Women, Boys enrolment pertains to wards of the

								HER SECON						
					Та	ble 29 - 1		ion Resul		s - Sched	uled Tri	be		
GL N	0							Number of	Students					
Sl. No.	State	Name of the Board		Registered			Appeared				Pas	sed		
			(Reg	gular +Priva	ate)	(Reg	gular +Priva	ite)		ual (includ		Pas	s Percentag	e
			Boys	Girls	Total	Boys	Girls	Total	Boys	oplementar Girls	Total	Boys	Girls	Total
1	Central	Central Board of Secondary Education, New Delhi	6957	6161	13118	6803	6056	12859	6015	5500	11515	88.42	90.82	89.55
2	Central	Council for the Indian School Certificate Examinations,New Delhi												
3	Andhra Pradesh	Andhra Pradesh, Board of Intermediate Education												
4	Assam	Assam Higher Secondary Education Council **												
5	D'I	Bihar School Examination Board, Patna												
6	Bihar	Bihar State Madrasa Education Board, Vidyapati Marg, Patna												
7		Chhattisgarh Board of Secondary Education												
8	Chhattisgarh	Chhattisgarh Madarsa Board, Raipur												
9		Chhattisgarh Sanskriti Vidya Mandalam, Raipur												
10	Goa	Goa Board of Secondary & Higher Secondary Education												
11	Gujarat	Gujarat Secondary & Higher Secondary Education Board	214	308	522	213	307	520	194	298	492	91.08	97.07	94.62
12	Haryana	Board of School Education Haryana												
13	Himachal Pradesh	Himachal Pradesh Board of School Education												
14	Jammu and Kashmir	Jammu and Kashmir Board of School Education												
15	Jharkhand	Jharkhand Academic Council, Ranchi	254	450	704	247	437	684	206	426	632	83.40	97.48	92.40
16	Karnataka	Karnataka School Examination And Assessment Board												
17	,	Kerala Higher Secondary Board	70	70	140	65	61	126	13	23	36	20.00	37.70	28.57
18	Kerala	State Board of Vocational Higher Secondary, Kerala												
19		Board of Secondary Education Madhya Pradesh, Bhopal												
20	Madhya Pradosh	Maharshi Patanjali Sanskrit Sansthan,Bhopal(Madhya Pradesh)												
21		Maharshi Sandipani Rashtriya veda Sanskrit Shiksha Board, Ujjain												

						RESU	LTS OF HIGH	HER SECON	DARY EXAM	IINATION- 2	2024			
					Ta	ble 29 - I	Examinat	ion Resu	lts -Other	rs - Sched	uled Trib	e		
								Number o	Students					
Sl. No.	State	Name of the Board		Registered Jular +Priva	ta)		Appeared ular +Priva	to)			Pass	sed		
			(Keg	ulai T FIIVa	lej	(Keg	ulai ŦFIIVa	te)		ual (includi		Pas	s Percentag	e
			Boys	Girls	Total	Bovs	Girls	Total	Bovs	oplementar Girls	Total	Boys	Girls	Total
22	Maharashtra	Maharashtra State Board of Secondary & Higher Secondary Education	J						J.					
23	Manipur	Council of Higher Secondary Education, Manipur												
24	Meghalaya	Meghalaya Board of School Education												
25	Mizoram	Mizoram Board of School Education	1435	1657	3092	1417	1639	3056	1100	1328	2428	77.63	81.03	79.45
26	Nagaland	Nagaland Board of School Education												
27	New Delhi	Rashtriya Sanskrit Sansthan New delhi												
28	New Dellii	Delhi Board of School Education (DBSE)												
29	Odisha	Council of Higher Secondary Education, Odisha												
30	Punjab	Punjab School Education Board												
31		Board of Secondary Education, Rajasthan	393	67	460	361	54	415	173	34	207	47.92	62.96	49.88
32	Rajasthan	Banasthali Vidyapith , Rajasthan#												
33	Tamil Nadu	State Board of School Education, Tamil Nadu												
34	Telangana	Telangana State Board of Intermediate Education												
35	Tripura	Tripura Board of Secondary Education **												
36		Madhyamik Shiksha Parishad Uttar Pradesh	449	307	756	404	269	673	347	246	593	85.89	91.45	88.11
37	Hatan Dood oak	Aligarh Muslim University Board of Secondary & Sr.Secondary Education	7	5	12	7	5	12	6	5	11	85.71	100.00	91.67
38	Uttar Pradesh	U.P. Dayalbag Education Institute												
39		UP Board of Secondary Sanskrit Education												
40		U.P. Board of Madrasa Education (mats)												
41		Uttarakhand Board of School Education												
42	Uttarakhand	Uttarakhand Sanskriti Shiksha Parishad												
43		Madarsa Education Board, Dehradun												
44		West Bengal council of Higher Secondary												
	Wast Daniel	Education												
45	West Bengal	West Bengal Board of Madrasah Education												
		Total	9779	9025	18804	9517	8828	18345	8054	7860	15914	84.63	89.03	86.75

[#] The Institute is mainly meant for Women, Boys enrolment pertains to wards of the

						ULTS OF HIGHEI					
					Table 30-	Examination			luled Tribe		
							mber of Stude				
Sl. No.	State	Name of the Board	Total Nur	mber of Student	s Passed	Out of the Tota	al, Number of St with marks	udents passed	Percentage of	Students passed	with marks
							60% & above			60% & above	
			Boys	Girls	Total	Boys	Girls	Total	Boys	Girls	Total
1	Central	Central Board of Secondary Education, New Delhi	6015	5500	11515	4943	4882	9825	82.18	88.76	85.32
2	central	Council for the Indian School Certificate Examinations,New Delhi									
3	Andhra Pradesh	Andhra Pradesh, Board of Intermediate Education									
4	Assam	Assam Higher Secondary Education Council **									
5		Bihar School Examination Board, Patna									
6	Bihar	Bihar State Madrasa Education Board, Vidyapati Marg, Patna									
7		Chhattisgarh Board of Secondary Education									
8	Chhattisgarh	Chhattisgarh Madarsa Board, Raipur									
9		Chhattisgarh Sanskriti Vidya Mandalam, Raipur									
10	Goa	Goa Board of Secondary & Higher Secondary Education									
11	Gujarat	Gujarat Secondary & Higher Secondary Education Board	194	298	492	105	239	344	54.12	80.20	69.92
12	Haryana	Board of School Education Haryana									
13	Himachal Pradesh	Himachal Pradesh Board of School Education									
14	Jammu and Kashmir	Jammu and Kashmir Board of School Education									
15	Jharkhand	Jharkhand Academic Council, Ranchi	206	426	632	146	367	513	70.87	86.15	81.17
16	Karnataka	Karnataka School Examination And Assessment Board									
17		Kerala Higher Secondary Board	13	23	36	4	19	23	30.77	82.61	63.89
18	Kerala	State Board of Vocational Higher Secondary, Kerala									
19		Board of Secondary Education Madhya Pradesh, Bhopal									
20	Madhya Pradesh	Maharshi Patanjali Sanskrit Sansthan,Bhopal(Madhya Pradesh)									
21		Maharshi Sandipani Rashtriya veda Sanskrit Shiksha Board, Ujjain									

					RES	ULTS OF HIGHEI	R SECONDARY E	XAMINATION- 2	2024		
					Table 30-	Examination	Results - Ot	hers - Sched	luled Tribe		
						Nu	mber of Stude	nts			
Sl. No.	State	Name of the Board	Total Nu	mber of Students	s Passed	Out of the Tota	al, Number of St with marks	udents passed	Percentage of	Students passe	d with marks
							60% & above			60% & above	
			Boys	Girls	Total	Boys	Girls	Total	Boys	Girls	Total
22	Maharashtra	Maharashtra State Board of Secondary & Higher Secondary Education									
23	Manipur	Council of Higher Secondary Education, Manipur									
24	Meghalaya	Meghalaya Board of School Education									
25	Mizoram	Mizoram Board of School Education	1100	1328	2428	403	614	1017	36.64	46.23	41.89
26	Nagaland	Nagaland Board of School Education									
27	New Delhi	Rashtriya Sanskrit Sansthan New delhi									
28	New Delin	Delhi Board of School Education (DBSE)									
29	Odisha	Council of Higher Secondary Education, Odisha									
30	Punjab	Punjab School Education Board									
31		Board of Secondary Education, Rajasthan	173	34	207	12	8	20	6.94	23.53	9.66
32	Rajasthan	Banasthali Vidyapith , Rajasthan#									
33	Tamil Nadu	State Board of School Education, Tamil Nadu									
34	Telangana	Telangana State Board of Intermediate Education									
35	Tripura	Tripura Board of Secondary Education **									
36		Madhyamik Shiksha Parishad Uttar Pradesh	347	246	593	264	173	437	76.08	70.33	73.69
37	Uttar Pradesh	Aligarh Muslim University Board of Secondary & Sr.Secondary Education	6	5	11	3	5	8	50.00	100.00	72.73
38	ottai i i auesii	U.P. Dayalbag Education Institute									
39		UP Board of Secondary Sanskrit Education									
40		U.P. Board of Madrasa Education (mats)									
41		Uttarakhand Board of School Education									
42	Uttarakhand	Uttarakhand Sanskriti Shiksha Parishad									
43		Madarsa Education Board, Dehradun									
44		West Bengal council of Higher Secondary									
	West Bengal	Education									
45	west bengal	West Bengal Board of Madrasah Education									
		Total	8054	7860	15914	5880	6307	12187	73.01	80.24	76.58

[#] The Institute is mainly meant for Women, Boys enrolment pertains to wards of the

					Table3	1 -Stream	-wise Resu	ılts Annua		ementary -	-	and Privat	e Students	s - All Cat	egories		
CL N-	Chaha	Name of the Parent			1				Number	of Student							
Sl. No.	State	Name of the Board	A	All Stream	s		Arts			Commerce	Stre	ams	Science		•	Vocationa	
			Boys	Girls	Total	Boys	Girls	Total	Boys	Girls	Total	Boys	Girls	Total	Boys	Girls	Total
1	Control	Central Board of Secondary Education, New Delhi	762171	664249	1426420	137814	175353	313167	181294	143799	325093	443063	345097	788160			
2	Central	Council for the Indian School Certificate Examinations,New Delhi	51466	46628	98094	2823	6734	9557	19326	16493	35819	29056	23266	52322	261	135	396
3	Andhra Pradesh	Andhra Pradesh, Board of Intermediate Education	207479	225489	432968	3903	4307	8210	22680	23968	46648	166961	178700	345661	13935	18514	32449
4	Assam	Assam Higher Secondary Education Council **	119014	128437	247451	78441	102430	180871	11073	4690	15763	29046	21058	50104	454	259	713
5	Bihar	Bihar School Examination Board, Patna	536820	526547	1063367	194622	323636	518258	23973	12689	36662	318095	190185	508280	130	37	167
6	Dinai	Bihar State Madrasa Education Board, Vidyapati Marg, Patna	9747	18785	28532	7764	15990	23754	59	64	123	1924	2731	4655			
7		Chhattisgarh Board of Secondary Education	90382	125587	215969	38841	49860	88701	19379	19493	38872	32162	56234	88396			
8	Chhattisgarh	Chhattisgarh Madarsa Board, Raipur	47	48	95	22	31	53	6	3	9	19	14	33			
9		Chhattisgarh Sanskriti Vidya Mandalam, Raipur	329	262	591	329	262	591									
10	Goa	Goa Board of Secondary & Higher Secondary Education	7322	8650	15972	1116	2692	3808	2593	2343	4936	2202	2942	5144	1411	673	2084
11	Gujarat	Gujarat Secondary & Higher Secondary Education Board	236136	241874	478010	184269	195839	380108				51867	46035	97902			
12	Haryana	Board of School Education Haryana	92754	95810	188564	62260	66654	128914	9592	11600	21192	20902	17556	38458			
13	Himachal Pradesh	Himachal Pradesh Board of School Education	30846	32829	63675	15892	18608	34500	4247	3175	7422	10707	11046	21753			
14	Jammu and Kashmir	Jammu and Kashmir Board of School Education	46566	46813	93379	16175	19835	36010	3465	1548	5013	26926	25430	52356			
15	Jharkhand	Jharkhand Academic Council, Ranchi	134058	155608	289666	81638	120128	201766	12292	10196	22488	40128	25284	65412			
16	Karnataka	Karnataka School Examination And Assessment Board	257479	317492	574971	60914	74019	134933	80943	100106	181049	115622	143367	258989			
17		Kerala Higher Secondary Board	146386	184184	330570	26844	38857	65701	51876	42223	94099	67666	103104	170770			
18	Kerala	State Board of Vocational Higher Secondary, Kerala	12088	9220	21308										12088	9220	21308
19		Board of Secondary Education Madhya Pradesh, Bhopal	235967	254678	490645	63284	86603	149887	39089	34002	73091	112728	121453	234181	20866	12620	33486
20	Madhya Pradesh	Maharshi Patanjali Sanskrit Sansthan,Bhopal(Madhya Pradesh)	2349	1129	3478	616	154	770	71	18	89	1662	957	2619			
21		Maharshi Sandipani Rashtriya veda Sanskrit Shiksha Board, Ujjain	474	0	474	474	0	474									

					Table3	1 -Stream	-wise Resu	ılts Annua	ıl & Suppl	ementary	- Regular	and Privat	e Students	s - All Cat	egories		
									Number	of Studen							
Sl. No.	State	Name of the Board	A	All Stream	s		A4	-		C	Stre	ams	C-!			Vocationa	
			Boys	Girls	Total	Boys	Arts Girls	Total	Boys	Commerco Girls	Total	Boys	Science Girls	Total	Boys	Girls	Total
22	Maharashtra	Maharashtra State Board of Secondary & Higher Secondary Education	740701	652164	1392865	165087	159223	324310	155472	145306	300778	393311	338575	731886	26831	9060	35891
23	Manipur	Council of Higher Secondary Education, Manipur	15358	14928	30286	3969	3561	7530	305	270	575	11084	11097	22181			
24	Meghalaya	Meghalaya Board of School Education	10270	16725	26995	7947	13888	21835	1004	935	1939	1312	1898	3210	7	4	11
25	Mizoram	Mizoram Board of School Education	4284	4961	9245	3225	3536	6761	227	210	437	832	1215	2047			
26	Nagaland	Nagaland Board of School Education	6395	8257	14652	5078	6703	11781	482	350	832	835	1204	2039			
27	New Delhi	Rashtriya Sanskrit Sansthan New delhi	657	332	989	657	332	989									
28		Delhi Board of School Education (DBSE)	501	235	736							501	235	736			
29	Odisha	Council of Higher Secondary Education, Odisha	142952	172150	315102	75841	114383	190224	13168	8008	21176	52151	47808	99959	1792	1951	3743
30	Punjab	Punjab School Education Board	140182	125849	266031	92781	78431	171212	18918	18808	37726	22622	25299	47921	5861	3311	9172
31	Rajasthan	Board of Secondary Education, Rajasthan	441764	393625	835389	263072	293052	556124	17121	9128	26249	161571	91445	253016			
32		Banasthali Vidyapith , Rajasthan#	11	920	931	8	249	257	0	180	180	3	491	494			
33	Tamil Nadu	State Board of School Education, Tamil Nadu	325305	393891	719196	3909	6016	9925	99127	112418	211545	205662	263515	469177	16607	11942	28549
34	Telangana	Telangana State Board of Intermediate Education	182194	207053	389247	3093	3116	6209	36158	39920	76078	127529	144364	271893	15414	19653	35067
35	Tripura	Tripura Board of Secondary Education **	10720	12689	23409	8930	10961	19891	429	153	582	1361	1575	2936			
36		Madhyamik Shiksha Parishad Uttar Pradesh	1043289	982778	2026067	230448	453292	683740	29560	17520	47080	769169	499529	1268698	14112	12437	26549
37	Uttar Pradesh	Aligarh Muslim University Board of Secondary & Sr.Secondary Education	1623	1265	2888	189	236	425	281	140	421	1153	889	2042			
38		U.P. Dayalbag Education Institute	87	124	211	0	47	47	34	41	75	53	36	89			
39		UP Board of Secondary Sanskrit Education	7387	2639	10026	6440	2221	8661	0	1	1	947	417	1364			
40		U.P. Board of Madrasa Education (mats)	8691	9838	18529	8691	9838	18529									
41		Uttarakhand Board of School Education	38513	45130	83643	18149	29816	47965	2285	1402	3687	18079	13912	31991			
42	Uttarakhand	Uttarakhand Sanskriti Shiksha Parishad	615	53	668	615	53	668									
43		Madarsa Education Board, Dehradun	84	164	248	84	164	248									
44	West Bengal	West Bengal council of Higher Secondary Education	380759	311454	692213	318685	229855	548540	12325	25963	38288	49749	55636	105385			
45		West Bengal Board of Madrasah Education	2964	2657	5621	2964	2657	5621									
		Total	6485186	6444200	12929386	2197903	2723622	4921525	868854	807163	1676017	3288660	2813599	6102259	129769	99816	229585

				Tal	ole 32: Share	of Pass Out	Students in	Different St	treams-Regu	lar and Priv	ate Students	-All Categor	ries	
Sl. No.	State	Name of the Board						Stre	eams					
			Boys	Arts Girls	Total	Bovs	Commerce Girls	Total	Boys	Science Girls	Total	Boys	Vocational Girls	Total
1	G l	Central Board of Secondary Education, New Delhi	18.08	26.40	21.95	23.79	21.65	22.79	58.13	51.95	55.25	Doys	Giris	Total
2	Central	Council for the Indian School Certificate Examinations,New Delhi	5.49	14.44	9.74	37.55	35.37	36.51	56.46	49.90	53.34	0.51	0.29	0.40
3	Andhra Pradesh	Andhra Pradesh, Board of Intermediate Education	1.88	1.91	1.90	10.93	10.63	10.77	80.47	79.25	79.84	6.72	8.21	7.49
4	Assam	Assam Higher Secondary Education Council **	65.91	79.75	73.09	9.30	3.65	6.37	24.41	16.40	20.25	0.38	0.20	0.29
5	Bihar	Bihar School Examination Board, Patna	36.25	61.46	48.74	4.47	2.41	3.45	59.26	36.12	47.80	0.02	0.01	0.02
6	Dillai	Bihar State Madrasa Education Board, Vidyapati Marg, Patna	79.66	85.12	83.25	0.61	0.34	0.43	19.74	14.54	16.32			
7		Chhattisgarh Board of Secondary Education	42.97	39.70	41.07	21.44	15.52	18.00	35.58	44.78	40.93			
8	Chhattisgarh	Chhattisgarh Madarsa Board, Raipur	46.81	64.58	55.79	12.77	6.25	9.47	40.43	29.17	34.74			
9		Chhattisgarh Sanskriti Vidya Mandalam, Raipur	100.00	100.00	100.00									
10	Goa	Goa Board of Secondary & Higher Secondary Education	15.24	31.12	23.84	35.41	27.09	30.90	30.07	34.01	32.21	19.27	7.78	13.05
11	Gujarat	Gujarat Secondary & Higher Secondary Education Board	78.04	80.97	79.52	0.00	0.00	0.00	21.96	19.03	20.48			
12	Haryana	Board of School Education Haryana	67.12	69.57	68.37	10.34	12.11	11.24	22.53	18.32	20.40			
13	Himachal Pradesh	Himachal Pradesh Board of School Education	51.52	56.68	54.18	13.77	9.67	11.66	34.71	33.65	34.16			
14	Jammu and Kashmir	Jammu and Kashmir Board of School Education	34.74	42.37	38.56	7.44	3.31	5.37	57.82	54.32	56.07			
15	Jharkhand	Jharkhand Academic Council, Ranchi	60.90	77.20	69.65	9.17	6.55	7.76	29.93	16.25	22.58			
16	Karnataka	Karnataka School Examination And Assessment Board	23.66	23.31	23.47	31.44	31.53	31.49	44.91	45.16	45.04			
17		Kerala Higher Secondary Board	18.34	21.10	19.88	35.44	22.92	28.47	46.22	55.98	51.66			
18	Kerala	State Board of Vocational Higher Secondary, Kerala										100.00	100.00	100.00
19		Board of Secondary Education Madhya Pradesh, Bhopal	26.82	34.00	30.55	16.57	13.35	14.90	47.77	47.69	47.73	8.84	4.96	6.82
20	Madhya Pradesh	Maharshi Patanjali Sanskrit Sansthan,Bhopal(Madhya Pradesh)	26.22	13.64	22.14	3.02	1.59	2.56	70.75	84.77	75.30			
21		Maharshi Sandipani Rashtriya veda Sanskrit Shiksha Board, Ujjain	100.00		100.00									

				Tal	ble 32: Share	of Pass Out	Students in	Different St	reams-Regu	lar and Priv	ate Students	-All Catego	ries	
Sl. No.	State	Name of the Board						Stre	ams					
			ъ .	Arts	70 . I	n	Commerce	TD ()	n l	Science	70. 4. 1	n 1	Vocational	70. 4.1
22	Maharashtra	Maharashtra State Board of Secondary & Higher Secondary Education	Boys 22.29	Girls 24.41	Total 23.28	Boys 20.99	Girls 22.28	Total 21.59	Boys 53.10	Girls 51.92	Total 52.55	3.62	Girls 1.39	Total 2.58
23	Manipur	Council of Higher Secondary Education, Manipur	25.84	23.85	24.86	1.99	1.81	1.90	72.17	74.34	73.24			
24	Meghalaya	Meghalaya Board of School Education	77.38	83.04	80.89	9.78	5.59	7.18	12.78	11.35	11.89	0.07	0.02	0.04
25	Mizoram	Mizoram Board of School Education	75.28	71.28	73.13	5.30	4.23	4.73	19.42	24.49	22.14			
26	Nagaland	Nagaland Board of School Education	79.41	81.18	80.41	7.54	4.24	5.68	13.06	14.58	13.92			
27	New Delhi	Rashtriya Sanskrit Sansthan New delhi	100.00	100.00	100.00				400	400	400			
28		Delhi Board of School Education (DBSE)							100.00	100.00	100.00			
29	Odisha	Council of Higher Secondary Education, Odisha	53.05	66.44	60.37	9.21	4.65	6.72	36.48	27.77	31.72	1.25	1.13	1.19
30	Punjab	Punjab School Education Board	66.19	62.32	64.36	13.50	14.94	14.18	16.14	20.10	18.01	4.18	2.63	3.45
31	Rajasthan	Board of Secondary Education, Rajasthan	59.55	74.45	66.57	3.88	2.32	3.14	36.57	23.23	30.29			
32		Banasthali Vidyapith , Rajasthan#	72.73	27.07	27.60	0.00	19.57	19.33	27.27	53.37	53.06			
33	Tamil Nadu	State Board of School Education, Tamil Nadu	1.20	1.53	1.38	30.47	28.54	29.41	63.22	66.90	65.24	5.11	3.03	3.97
34	Telangana	Telangana State Board of Intermediate Education	1.70	1.50	1.60	19.85	19.28	19.54	70.00	69.72	69.85	8.46	9.49	9.01
35	Tripura	Tripura Board of Secondary Education **	83.30	86.38	84.97	4.00	1.21	2.49	12.70	12.41	12.54			
36		Madhyamik Shiksha Parishad Uttar Pradesh	22.09	46.12	33.75	2.83	1.78	2.32	73.73	50.83	62.62	1.35	1.27	1.31
37	Uttar Pradesh	Aligarh Muslim University Board of Secondary & Sr.Secondary Education	11.65	18.66	14.72	17.31	11.07	14.58	71.04	70.28	70.71			
38		U.P. Dayalbag Education Institute	0.00	37.90	22.27	39.08	33.06	35.55	60.92	29.03	42.18			
39		UP Board of Secondary Sanskrit Education	87.18	84.16	86.39	0.00	0.04	0.01	12.82	15.80	13.60			
40		U.P. Board of Madrasa Education (mats)	100.00	100.00	100.00									
41		Uttarakhand Board of School Education	47.12	66.07	57.34	5.93	3.11	4.41	46.94	30.83	38.25			
42	Uttarakhand	Uttarakhand Sanskriti Shiksha Parishad	100.00	100.00	100.00									
43		Madarsa Education Board, Dehradun	100.00	100.00	100.00									
44	West Bengal	West Bengal council of Higher Secondary Education	83.70	73.80	79.24	3.24	8.34	5.53	13.07	17.86	15.22			
45		West Bengal Board of Madrasah Education	100.00	100.00	100.00									
		Total	33.89	42.26	38.06	13.40	12.53	12.96	50.71	43.66	47.20	2.00	1.55	1.78

					Table	33 -Strear	n-wise Re	sults Annu		olementary		and Priva	ate Studen	ts - SC Stu	idents		
Sl. No.	State	Name of the Board			1				Number	of Student	s Passed Stre	2 200 6					
31. NO.	State	Name of the Board	A	All Stream	s		Arts			Commerce		ams	Science	I	,	Vocational	1
			Boys	Girls	Total	Boys	Girls	Total	Boys	Girls	Total	Boys	Girls	Total	Boys	Girls	Total
1	Central	Central Board of Secondary Education, New Delhi	66380	60808	127188	18582	23001	41583	12299	9718	22017	35499	28089	63588			
2	Central	Council for the Indian School Certificate Examinations,New Delhi	2798	2279	5077	183	265	448	727	567	1294	1876	1442	3318	12	5	17
3	Andhra Pradesh	Andhra Pradesh, Board of Intermediate Education	33435	43696	77131	973	1013	1986	5450	5489	10939	22419	31124	53543	4593	6070	10663
4	Assam	Assam Higher Secondary Education Council **	9112	9809	18921	6674	8311	14985	852	426	1278	1537	1061	2598	49	11	60
5	Bihar	Bihar School Examination Board, Patna	80610	74940	155550	36550	51240	87790	2012	931	2943	42033	22764	64797	15	5	20
6	Dillai	Bihar State Madrasa Education Board, Vidyapati Marg, Patna	3	12	15	2	9	11	0	0	0	1	3	4			
7		Chhattisgarh Board of Secondary Education	11935	16745	28680	5181	6749	11930	2257	2208	4465	4497	7788	12285			
8	Chhattisgarh	Chhattisgarh Madarsa Board, Raipur	0	0	0												
9		Chhattisgarh Sanskriti Vidya Mandalam, Raipur	62	42	104	62	42	104									
10	Goa	Goa Board of Secondary & Higher Secondary Education	148	204	352	29	68	97	57	74	131	31	45	76	31	17	48
11	Gujarat	Gujarat Secondary & Higher Secondary Education Board	16829	19233	36062	13261	15839	29100				3568	3394	6962			
12	Haryana	Board of School Education Haryana	22506	27606	50112	17451	22016	39467	1781	2406	4187	3274	3184	6458			
13	Himachal Pradesh	Himachal Pradesh Board of School Education	7834	8956	16790	4887	5955	10842	975	815	1790	1972	2186	4158			
14	Jammu and Kashmir	Jammu and Kashmir Board of School Education	2132	2614	4746	695	1224	1919	216	135	351	1221	1255	2476			
15	Jharkhand	Jharkhand Academic Council, Ranchi	6051	6065	12116	3837	4817	8654	330	317	647	1884	931	2815			
16	Karnataka	Karnataka School Examination And Assessment Board	41556	54093	95649	15215	18277	33492	11534	15553	27087	14807	20263	35070			İ
17		Kerala Higher Secondary Board	9139	13517	22656	2185	3522	5707	3426	3306	6732	3528	6689	10217			
18	Kerala	State Board of Vocational Higher Secondary, Kerala	891	815	1706										891	815	1706
19		Board of Secondary Education Madhya Pradesh, Bhopal	36212	37863	74075	12278	15186	27464	5111	4373	9484	16027	16585	32612	2796	1719	4515
20	Madhya Pradesh	Maharshi Patanjali Sanskrit Sansthan,Bhopal(Madhya Pradesh)	265	175	440	22	21	43	4	0	4	239	154	393			
21		Maharshi Sandipani Rashtriya veda Sanskrit Shiksha Board, Ujjain	0	0	0												

					Table	33 -Stream	n-wise Re	sults Annu	ıal & Supp	olementary	- Regular	and Priva	ite Studen	ts - SC Stu	ıdents		
									Number	of Studen							
Sl. No.	State	Name of the Board	A	All Stream	s		Arts	1		Commerce	Stre	ams	Science		,	Vocationa	
			Boys	Girls	Total	Boys	Girls	Total	Boys	Girls	Total	Boys	Girls	Total	Boys	Girls	Total
22	Maharashtra	Maharashtra State Board of Secondary & Higher Secondary Education	92431	88964	181395	29813	28700	58513	15454	15919	31373	42242	42254	84496	4922	2091	7013
23	Manipur	Council of Higher Secondary Education, Manipur	811	821	1632	131	123	254	8	15	23	672	683	1355			
24	Meghalaya	Meghalaya Board of School Education	53	60	113	53	60	113									
25	Mizoram	Mizoram Board of School Education	7	9	16	5	6	11	0	2	2	2	1	3			
26	Nagaland	Nagaland Board of School Education	75	96	171	43	61	104	21	21	42	11	14	25			
27	New Delhi	Rashtriya Sanskrit Sansthan New delhi	22	33	55	22	33	55									
28		Delhi Board of School Education (DBSE)	83	51	134							83	51	134			
29	Odisha	Council of Higher Secondary Education, Odisha	22287	29103	51390	13890	21478	35368	1522	939	2461	6579	6354	12933	296	332	628
30	Punjab	Punjab School Education Board	55947	57161	113108	41485	40786	82271	4586	5739	10325	6495	8658	15153	3381	1978	5359
31	Rajasthan	Board of Secondary Education, Rajasthan	82193	74414	156607	57061	60280	117341	1575	857	2432	23557	13277	36834			
32		Banasthali Vidyapith , Rajasthan#	1	17	18	1	8	9				0	9	9			
33	Tamil Nadu	State Board of School Education, Tamil Nadu	67139	89672	156811	1496	2158	3654	22026	24797	46823	39179	59176	98355	4438	3541	7979
34	Telangana	Telangana State Board of Intermediate Education	25856	35389	61245	670	443	1113	5376	6011	11387	15540	22851	38391	4270	6084	10354
35	Tripura	Tripura Board of Secondary Education **	2484	2773	5257	2057	2390	4447	91	32	123	336	351	687			
36		Madhyamik Shiksha Parishad Uttar Pradesh	217194	204453	421647	56097	103171	159268	4844	2913	7757	152648	94958	247606	3605	3411	7016
37	Uttar Pradesh	Aligarh Muslim University Board of Secondary & Sr.Secondary Education	32	27	59	5	5	10	2	2	4	25	20	45			
38		U.P. Dayalbag Education Institute	15	33	48	0	22	22	7	7	14	8	4	12			
39		UP Board of Secondary Sanskrit Education	915	479	1394	755	425	1180				160	54	214			
40		U.P. Board of Madrasa Education (mats)	0	0	0												
41		Uttarakhand Board of School Education	9448	11756	21204	5269	8681	13950	389	239	628	3790	2836	6626			
42	Uttarakhand	Uttarakhand Sanskriti Shiksha Parishad	27	16	43	27	16	43									
43		Madarsa Education Board, Dehradun	0	0	0												
44	West Bengal	West Bengal council of Higher Secondary Education	76194	64596	140790	67960	53494	121454	1125	2797	3922	7109	8305	15414			
45		West Bengal Board of Madrasah Education	0	0	0												
		Total	1001112	1039395	2040507	414907	499895	914802	104057	106608	210665	452849	406813	859662	29299	26079	55378

						Table 34: S	Share of Pass	Out Studen	ts in Differen	t Streams- S	C Students			
Sl. No.	State	Name of the Board						Stre	eams					
			n	Arts	7F. 4. I	D.	Commerce	TD 4.1	D	Science	TD 4.1	n l	Vocational	T. 4.1
		C. (a) D. (a) C. (b) Florida N	Boys	Girls	Total	Boys	Girls	Total	Boys	Girls	Total	Boys	Girls	Total
1	Central	Central Board of Secondary Education, New Delhi	27.99	37.83	32.69	18.53	15.98	17.31	53.48	46.19	50.00			
2	Contract	Council for the Indian School Certificate Examinations,New Delhi	6.54	11.63	8.82	25.98	24.88	25.49	67.05	63.27	65.35	0.43	0.22	0.33
3	Andhra Pradesh	Andhra Pradesh, Board of Intermediate Education	2.91	2.32	2.57	16.30	12.56	14.18	67.05	71.23	69.42	13.74	13.89	13.82
4	Assam	Assam Higher Secondary Education Council **	73.24	84.73	79.20	9.35	4.34	6.75	16.87	10.82	13.73	0.54	0.11	0.32
5	Bihar	Bihar School Examination Board, Patna	45.34	68.37	56.44	2.50	1.24	1.89	52.14	30.38	41.66	0.02	0.01	0.01
6	Dillia	Bihar State Madrasa Education Board, Vidyapati Marg, Patna	66.67	75.00	73.33	0.00	0.00	0.00	33.33	25.00	26.67			
7		Chhattisgarh Board of Secondary Education	43.41	40.30	41.60	18.91	13.19	15.57	37.68	46.51	42.83			
8	Chhattisgarh	Chhattisgarh Madarsa Board, Raipur												
9		Chhattisgarh Sanskriti Vidya Mandalam, Raipur	100.00	100.00	100.00									
10	Goa	Goa Board of Secondary & Higher Secondary Education	19.59	33.33	27.56	38.51	36.27	37.22	20.95	22.06	21.59	20.95	8.33	13.64
11	Gujarat	Gujarat Secondary & Higher Secondary Education Board	78.80	82.35	80.69				21.20	17.65	19.31			
12	Haryana	Board of School Education Haryana	77.54	79.75	78.76	7.91	8.72	8.36	14.55	11.53	12.89			
13	Himachal Pradesh	Himachal Pradesh Board of School Education	62.38	66.49	64.57	12.45	9.10	10.66	25.17	24.41	24.76			
14	Jammu and Kashmir	Jammu and Kashmir Board of School Education	32.60	46.82	40.43	10.13	5.16	7.40	57.27	48.01	52.17			
15	Jharkhand	Jharkhand Academic Council, Ranchi	63.41	79.42	71.43	5.45	5.23	5.34	31.14	15.35	23.23			
16	Karnataka	Karnataka School Examination And Assessment Board	36.61	33.79	35.02	27.76	28.75	28.32	35.63	37.46	36.67			
17		Kerala Higher Secondary Board	23.91	26.06	25.19	37.49	24.46	29.71	38.60	49.49	45.10			
18	Kerala	State Board of Vocational Higher Secondary, Kerala										100.00	100.00	100.00
19		Board of Secondary Education Madhya Pradesh, Bhopal	33.91	40.11	37.08	14.11	11.55	12.80	44.26	43.80	44.03	7.72	4.54	6.10
20	Madhya Pradesh	Maharshi Patanjali Sanskrit Sansthan,Bhopal(Madhya Pradesh)	8.30	12.00	9.77	1.51	0.00	0.91	90.19	88.00	89.32			
21		Maharshi Sandipani Rashtriya veda Sanskrit Shiksha Board, Ujjain												

						Table 34: S	hare of Pass	Out Student	ts in Differen	t Streams- S	C Students			
Sl. No.	State	Name of the Board					_	Stre	ams					
			Boys	Arts Girls	Total	Bovs	Commerce Girls	Total	Boys	Science Girls	Total	Bovs	Vocational Girls	Total
22	Maharashtra	Maharashtra State Board of Secondary & Higher Secondary Education	32.25	32.26	32.26	16.72	17.89	17.30	45.70	47.50	46.58	5.33	2.35	3.87
23	Manipur	Council of Higher Secondary Education, Manipur	16.15	14.98	15.56	0.99	1.83	1.41	82.86	83.19	83.03			
24	Meghalaya	Meghalaya Board of School Education	100.00	100.00	100.00									
25	Mizoram	Mizoram Board of School Education	71.43	66.67	68.75	0.00	22.22	12.50	28.57	11.11	18.75			
26	Nagaland	Nagaland Board of School Education	57.33	63.54	60.82	28.00	21.88	24.56	14.67	14.58	14.62			
27	New Delhi	Rashtriya Sanskrit Sansthan New delhi	100.00	100.00	100.00									
28		Delhi Board of School Education (DBSE)							100.00	100.00	100.00			
29	Odisha	Council of Higher Secondary Education, Odisha	62.32	73.80	68.82	6.83	3.23	4.79	29.52	21.83	25.17	1.33	1.14	1.22
30	Punjab	Punjab School Education Board	74.15	71.35	72.74	8.20	10.04	9.13	11.61	15.15	13.40	6.04	3.46	4.74
31	Rajasthan	Board of Secondary Education, Rajasthan	69.42	81.01	74.93	1.92	1.15	1.55	28.66	17.84	23.52			
32		Banasthali Vidyapith , Rajasthan#	100.00	47.06	50.00				0.00	52.94	50.00			
33	Tamil Nadu	State Board of School Education, Tamil Nadu	2.23	2.41	2.33	32.81	27.65	29.86	58.36	65.99	62.72	6.61	3.95	5.09
34	Telangana	Telangana State Board of Intermediate Education	2.59	1.25	1.82	20.79	16.99	18.59	60.10	64.57	62.68	16.51	17.19	16.91
35	Tripura	Tripura Board of Secondary Education **	82.81	86.19	84.59	3.66	1.15	2.34	13.53	12.66	13.07			
36		Madhyamik Shiksha Parishad Uttar Pradesh	25.83	50.46	37.77	2.23	1.42	1.84	70.28	46.44	58.72	1.66	1.67	1.66
37	Uttar Pradesh	Aligarh Muslim University Board of Secondary & Sr.Secondary Education	15.63	18.52	16.95	6.25	7.41	6.78	78.13	74.07	76.27			
38		U.P. Dayalbag Education Institute	0.00	66.67	45.83	46.67	21.21	29.17	53.33	12.12	25.00			
39		UP Board of Secondary Sanskrit Education	82.51	88.73	84.65				17.49	11.27	15.35			
40		U.P. Board of Madrasa Education (mats)												
41		Uttarakhand Board of School Education	55.77	73.84	65.79	4.12	2.03	2.96	40.11	24.12	31.25			
42	Uttarakhand	Uttarakhand Sanskriti Shiksha Parishad	100.00	100.00	100.00									
43		Madarsa Education Board, Dehradun												
44	West Bengal	West Bengal council of Higher Secondary Education	89.19	82.81	86.27	1.48	4.33	2.79	9.33	12.86	10.95			
45		West Bengal Board of Madrasah Education												
		Total	41.44	48.09	44.83	10.39	10.26	10.32	45.23	39.14	42.13	2.93	2.51	2.71

					Table 35	5 -Stream-	wise Resi	ults Annu		olementary	- 0	r and Pri	vate Stude	ents - ST S	Students		
CI N	g	y ca p							Number	of Studen							
Sl. No.	State	Name of the Board	A	All Stream	s		Arts			Commerce	Stre	ams	Science		•	ocational	
			Boys	Girls	Total	Boys	Girls	Total	Boys	Girls	Total	Boys	Girls	Total	Boys	Girls	Total
1	Control	Central Board of Secondary Education, New Delhi	25954	28206	54160	10321	11465	21786	2968	2242	5210	12665	14499	27164			
2	Central	Council for the Indian School Certificate Examinations,New Delhi	1700	1791	3491	499	717	1216	417	258	675	775	810	1585	9	6	15
3	Andhra Pradesh	Andhra Pradesh, Board of Intermediate Education	10281	12019	22300	1057	927	1984	1531	1427	2958	5390	6991	12381	2303	2674	4977
4	Assam	Assam Higher Secondary Education Council **	22041	24381	46422	16707	19861	36568	1329	706	2035	3940	3770	7710	65	44	109
5	Bihar	Bihar School Examination Board, Patna	8940	9737	18677	4783	6989	11772	224	117	341	3933	2631	6564			
6	Dina	Bihar State Madrasa Education Board, Vidyapati Marg, Patna	0	0	0												
7		Chhattisgarh Board of Secondary Education	23765	35647	59412	12478	16426	28904	3482	3579	7061	7805	15642	23447			
8	Chhattisgarh	Chhattisgarh Madarsa Board, Raipur	0	0	0												
9		Chhattisgarh Sanskriti Vidya Mandalam, Raipur	69	66	135	69	66	135									
10	Goa	Goa Board of Secondary & Higher Secondary Education	795	965	1760	161	356	517	247	223	470	178	267	445	209	119	328
11	Gujarat	Gujarat Secondary & Higher Secondary Education Board	30675	37748	68423	26382	31774	58156				4293	5974	10267			
12	Haryana	Board of School Education Haryana															
13	Himachal Pradesh	Himachal Pradesh Board of School Education	1763	1992	3755	1031	1251	2282	198	161	359	534	580	1114			
14	Jammu and Kashmir	Jammu and Kashmir Board of School Education	2455	2041	4496	1039	842	1881	45	30	75	1371	1169	2540			
15	Jharkhand	Jharkhand Academic Council, Ranchi	20088	25126	45214	15054	21150	36204	2393	1550	3943	2641	2426	5067			
16	Karnataka	Karnataka School Examination And Assessment Board	15179	19887	35066	6563	7812	14375	3712	5070	8782	4904	7005	11909			
17		Kerala Higher Secondary Board	1445	2130	3575	597	886	1483	464	436	900	384	808	1192			
18	Kerala	State Board of Vocational Higher Secondary, Kerala	52	80	132	0	0	0	0	0	0	0	0	0	52	80	132
19		Board of Secondary Education Madhya Pradesh, Bhopal	29194	36064	65258	13035	16050	29085	2357	1828	4185	10069	15170	25239	3733	3016	6749
20	Madhya Pradesh	Maharshi Patanjali Sanskrit Sansthan,Bhopal(Madhya Pradesh)	91	75	166	26	26	52	4	1	5	61	48	109			
21		Maharshi Sandipani Rashtriya veda Sanskrit Shiksha Board, Ujjain	0	0	0												

					Table 35	S-Stream	-wise Resu	ılts Annua				r and Pri	vate Stude	ents - ST S	Students		
a	g								Number	of Student							
Sl. No.	State	Name of the Board	A	All Stream	s		Arts			Commerce	Stre	ams	Science		,	Vocationa	1
			Boys	Girls	Total	Boys	Girls	Total	Boys	Girls	Total	Boys	Girls	Total	Boys	Girls	Total
22	Maharashtra	Maharashtra State Board of Secondary & Higher Secondary Education	53718	48310	102028	26995	23006	50001	4327	4316	8643	20583	20312	40895	1813	676	2489
23	Manipur	Council of Higher Secondary Education, Manipur	4333	4551	8884	2557	2151	4708	129	101	230	1647	2299	3946			
24	Meghalaya	Meghalaya Board of School Education	9442	15802	25244	9442	15802	25244									
25	Mizoram	Mizoram Board of School Education	4232	4906	9138	3197	3504	6701	223	206	429	812	1196	2008			
26	Nagaland	Nagaland Board of School Education	5794	7534	13328	4803	6279	11082	258	152	410	733	1103	1836			
27	New Delhi	Rashtriya Sanskrit Sansthan New delhi	10	12	22	10	12	22									
28		Delhi Board of School Education (DBSE)	29	18	47							29	18	47			
29	Odisha	Council of Higher Secondary Education, Odisha	27000	35994	62994	18137	26324	44461	2348	1549	3897	6177	7719	13896	338	402	
30	Punjab	Punjab School Education Board	29	25	54	12	12	24	6	5	11	9	8	17	2	0	2
31	Rajasthan	Board of Secondary Education, Rajasthan	55587	51375	106962	36540	39250	75790	397	170	567	18650	11955	30605			
32		Banasthali Vidyapith , Rajasthan#	0	13	13	0	6	6				0	7	7			
33	Tamil Nadu	State Board of School Education, Tamil Nadu	2914	3568	6482	44	65	109	811	829	1640	1945	2559	4504	114	115	229
34	Telangana	Telangana State Board of Intermediate Education	17730	19787	37517	799	611	1410	2881	2906	5787	11684	12515	24199	2366	3755	6121
35	Tripura	Tripura Board of Secondary Education **	3000	3636	6636	2789	3415	6204	103	36	139	108	185	293			
36		Madhyamik Shiksha Parishad Uttar Pradesh	6495	6441	12936	1677	3272	4949	144	60	204	4591	3060	7651	83	49	132
37	Uttar Pradesh	Aligarh Muslim University Board of Secondary & Sr.Secondary Education	6	5	11	1	1	2	1	1	2	4	3	7			
38		U.P. Dayalbag Education Institute	7	2	9				1	1	2	6	1	7			
39		UP Board of Secondary Sanskrit Education	32	24	56	18	14	32				14	10	24			
40		U.P. Board of Madrasa Education (mats)	0	0	0												
41		Uttarakhand Board of School Education	1166	1378	2544	568	880	1448	44	18	62	554	480	1034			
42	Uttarakhand	Uttarakhand Sanskriti Shiksha Parishad	1	0	1	1	0	1									
43		Madarsa Education Board, Dehradun	0	0	0												
44	West Bengal	West Bengal council of Higher Secondary Education	14558	12030	26588	13648	10988	24636	132	253	385	778	789	1567			
45		West Bengal Board of Madrasah Education															
		Total	400570	453366	853936	231040	272190	503230	31176	28231	59407	127071	141974	269045	11087	10936	22023

						Table 36: Si	hare of Pass	Out Student	ts in Differen	t Streams - S	ST Students			
Sl. No.	State	Name of the Board						Stre	eams					
			n 1	Arts	T . 1	D.	Commerce	T 1	n n	Science	TD 4.1	ъ 1	Vocational	7D 4 1
			Boys	Girls	Total	Boys	Girls	Total	Boys	Girls	Total	Boys	Girls	Total
1	Central	Central Board of Secondary Education, New Delhi	39.77	40.65	40.23	11.44	7.95	9.62	48.80	51.40	50.16			
2	Central	Council for the Indian School Certificate Examinations,New Delhi	29.35	40.03	34.83	24.53	14.41	19.34	45.59	45.23	45.40	0.53	0.34	0.43
3	Andhra Pradesh	Andhra Pradesh, Board of Intermediate Education	10.28	7.71	8.90	14.89	11.87	13.26	52.43	58.17	55.52	22.40	22.25	22.32
4	Assam	Assam Higher Secondary Education Council **	75.80	81.46	78.77	6.03	2.90	4.38	17.88	15.46	16.61	0.29	0.18	0.23
5	Bihar	Bihar School Examination Board, Patna	53.50	71.78	63.03	2.51	1.20	1.83	43.99	27.02	35.14			
6	Dillai	Bihar State Madrasa Education Board, Vidyapati Marg, Patna												
7		Chhattisgarh Board of Secondary Education	52.51	46.08	48.65	14.65	10.04	11.88	32.84	43.88	39.47			
8	Chhattisgarh	Chhattisgarh Madarsa Board, Raipur												
9		Chhattisgarh Sanskriti Vidya Mandalam, Raipur	100.00	100.00	100.00									
10	Goa	Goa Board of Secondary & Higher Secondary Education	20.25	36.89	29.38	31.07	23.11	26.70	22.39	27.67	25.28	26.29	12.33	18.64
11	Gujarat	Gujarat Secondary & Higher Secondary Education Board	86.00	84.17	84.99				14.00	15.83	15.01			
12	Haryana	Board of School Education Haryana												
13	Himachal Pradesh	Himachal Pradesh Board of School Education	58.48	62.80	60.77	11.23	8.08	9.56	30.29	29.12	29.67			
14	Jammu and Kashmir	Jammu and Kashmir Board of School Education	42.32	41.25	41.84	1.83	1.47	1.67	55.85	57.28	56.49			
15	Jharkhand	Jharkhand Academic Council, Ranchi	74.94	84.18	80.07	11.91	6.17	8.72	13.15	9.66	11.21			
16	Karnataka	Karnataka School Examination And Assessment Board	43.24	39.28	40.99	24.45	25.49	25.04	32.31	35.22	33.96			
17		Kerala Higher Secondary Board	41.31	41.60	41.48	32.11	20.47	25.17	26.57	37.93	33.34			
18	Kerala	State Board of Vocational Higher Secondary, Kerala	0.00	0.00	0.00	0.00	0.00	0.00	0.00	0.00	0.00	100.00	100.00	100.00
19		Board of Secondary Education Madhya Pradesh, Bhopal	44.65	44.50	44.57	8.07	5.07	6.41	34.49	42.06	38.68	12.79	8.36	10.34
20	Madhya Pradesh	Maharshi Patanjali Sanskrit Sansthan,Bhopal(Madhya Pradesh)	28.57	34.67	31.33	4.40	1.33	3.01	67.03	64.00	65.66			
21		Maharshi Sandipani Rashtriya veda Sanskrit Shiksha Board, Ujjain												

						Table 36: Sl	hare of Pass	Out Student	ts in Differen	t Streams - S	ST Students			
Sl. No.	State	Name of the Board						Stre	ams					
			-	Arts			Commerce		-	Science		-	Vocational	
		Maharashtra State Board of Secondary &	Boys	Girls	Total	Boys	Girls	Total	Boys	Girls	Total	Boys	Girls	Total
22	Maharashtra	Higher Secondary Education	50.25	47.62	49.01	8.06	8.93	8.47	38.32	42.05	40.08	3.38	1.40	2.44
23	Manipur	Council of Higher Secondary Education, Manipur	59.01	47.26	52.99	2.98	2.22	2.59	38.01	50.52	44.42			
24	Meghalaya	Meghalaya Board of School Education	100.00	100.00	100.00									
25	Mizoram	Mizoram Board of School Education	75.54	71.42	73.33	5.27	4.20	4.69	19.19	24.38	21.97			
26	Nagaland	Nagaland Board of School Education	82.90	83.34	83.15	4.45	2.02	3.08	12.65	14.64	13.78			
27	New Delhi	Rashtriya Sanskrit Sansthan New delhi	100.00	100.00	100.00									
28		Delhi Board of School Education (DBSE)							100.00	100.00	100.00			
29	Odisha	Council of Higher Secondary Education, Odisha	67.17	73.13	70.58	8.70	4.30	6.19	22.88	21.45	22.06	1.25	1.12	1.17
30	Punjab	Punjab School Education Board	41.38	48.00	44.44	20.69	20.00	20.37	31.03	32.00	31.48	6.90	0.00	3.70
31	Rajasthan	Board of Secondary Education, Rajasthan	65.73	76.40	70.86	0.71	0.33	0.53	33.55	23.27	28.61			
32	Ů	Banasthali Vidyapith , Rajasthan#		46.15	46.15		0.00	0.00		53.85	53.85			
33	Tamil Nadu	State Board of School Education, Tamil Nadu	1.51	1.82	1.68	27.83	23.23	25.30	66.75	71.72	69.48	3.91	3.22	3.53
34	Telangana	Telangana State Board of Intermediate Education	4.51	3.09	3.76	16.25	14.69	15.43	65.90	63.25	64.50	13.34	18.98	16.32
35	Tripura	Tripura Board of Secondary Education **	92.97	93.92	93.49	3.43	0.99	2.09	3.60	5.09	4.42			
36		Madhyamik Shiksha Parishad Uttar Pradesh	25.82	50.80	38.26	2.22	0.93	1.58	70.69	47.51	59.15	1.28	0.76	1.02
37	Uttar Pradesh	Aligarh Muslim University Board of Secondary & Sr.Secondary Education	16.67	20.00	18.18	16.67	20.00	18.18	66.67	60.00	63.64			
38		U.P. Dayalbag Education Institute				14.29	50.00	22.22	85.71	50.00	77.78			
39		UP Board of Secondary Sanskrit Education	56.25	58.33	57.14				43.75	41.67	42.86			
40		U.P. Board of Madrasa Education (mats)												
41		Uttarakhand Board of School Education	48.71	63.86	56.92	3.77	1.31	2.44	47.51	34.83	40.64			
42	Uttarakhand	Uttarakhand Sanskriti Shiksha Parishad	100.00		100.00									
43		Madarsa Education Board, Dehradun												
44	West Bengal	West Bengal council of Higher Secondary Education	93.75	91.34	92.66	0.91	2.10	1.45	5.34	6.56	5.89			
45		West Bengal Board of Madrasah Education												
		Total	57.68	60.04	58.93	7.78	6.23	6.96	31.72	31.32	31.51	2.77	2.41	2.58

						RESUL	TS OF HIG	All Cate HER SECONI		MINATION	- 2024			
							Tab	le 37 - Open Number of		ard				
Sl. No.	State	Name of the Board	1	Registere	d		Appeared		<u>stauents</u>		Passe	d		
				J						Annual		Pass	Percent	age
			Boys	Girls	Total	Boys	Girls	Total	Boys	Girls	Total	Boys	Girls	Total
1	Central	National Institute of Open Schooling	236714	117177	353891	201436	101125	302561	125483	63273	188756	62.29	62.57	62.39
2	Andhra Pradesh	Andhra Pradesh Open School Society	65821	38732	104553	63523	37306	100829	42027	25265	67292	66.16	67.72	66.74
3	Assam	Assam State Open School	5842	5541	11383	4330	4260	8590	1434	1178	2612	33.12	27.65	30.41
4	Chhattisgarh	Chhattisgarh State Open School	29840	25650	55490	26614	22618	49232	17298	15263	32561	65.00	67.48	66.14
5	Madhya Pradesh	MP State Open School Education board, Bhopal	88064	70084	158148	79257	63075	142332	26220	22595	48815	33.08	35.82	34.30
6	Punjab	Open School Board, Punjab	10253	6252	16505	9617	5979	15596	7121	4913	12034	74.05	82.17	77.16
7	Rajasthan	Rajasthan State Open School	27171	35735	62906	26876	35442	62318	9673	12022	21695	35.99	33.92	34.81
8	Telangana	Telangana Open School Society, Hyderabad	37504	21336	58840	35079	20086	55165	17894	11513	29407	51.01	57.32	53.31
9	West Bengal	West Bengal Council of Rabindra Open Schooling	5890	10135	16025	5636	10001	15637	4790	7802	12592	84.99	78.01	80.53
10	Haryana	Haryana Board of Open Schooling	20913	11013	31926	18102	9846	27948	7289	4393	11682	40.27	44.62	41.80
11	Sikkim	Board of Open Schooling and Skill Education, Sikkim	14344	5304	19648	13723	5059	18782	12931	4760	17691	94.23	94.09	94.19
12	Himachal pradesh	Himachal Pradesh state open school	5261	2975	8236	5261	2975	8236	3105	1570	4675	59.02	52.77	56.76
		Γotal	547617	349934	897551	489454	317772	807226	275265	174547	449812	56.24	54.93	55.72

					RESULT	TS OF HIGHER Table 3	All Categories SECONDARY B - Open Scho mber of Stude	EXAMINATION Board	DN- 2024		
Sl. No.	State	Name of the Board	Total Numl	per of Stude	nts Passed	pas	otal, Number ssed with man	rks		of Students p marks	
			Davis	Girls	Total	Boys	60% & above Girls	Total		60% & above Girls	Total
1	Central	National Institute of Open Schooling	Boys 125483	63273	188756	88472	45832	134304	Boys 70.51	72.44	
2	Andhra Pradesh	Andhra Pradesh Open School Society	42027	25265	67292	19063	12409	31472	45.36	49.12	46.77
3	Assam	Assam State Open School	1434	1178	2612	167	158	325	11.65	13.41	12.44
4	Chhattisgarh	Chhattisgarh State Open School	17298	15263	32561						
5	Madhya Pradesh	MP State Open School Education board, Bhopal	26220	22595	48815	4109	3613	7722	15.67	15.99	15.82
6	Punjab	Open School Board, Punjab	7121	4913	12034	3850	3581	7431	54.07	72.89	61.75
7	Rajasthan	Rajasthan State Open School	9673	12022	21695	1885	3060	4945	19.49	25.45	22.79
8	Telangana	Telangana Open School Society, Hyderabad	17894	11513	29407	3036	3004	6040	16.97	26.09	20.54
9	West Bengal	West Bengal Council of Rabindra Open Schooling	4790	7802	12592	2212	3037	5249	46.18	38.93	41.69
10	Haryana	Haryana Board of Open Schooling	7289	4393	11682						
11	Sikkim	Board of Open Schooling and Skill Education, Sikkim	12931	4760	17691						
12	Himachal pradesh	Himachal Pradesh state open school	3105	1570	4675	1491	739	2230	48.02	47.07	47.70
	-	Гotal	275265	174547	449812	124285	75433	199718	45.15	43.22	44.40

]	RESULTS	OF HIGHEI	Scheduled R SECONDA 19 - Open S	ARY EXAM		- 2024			
							Nu	ımber of S	tudents					
Sl. No.	State	Name of the Board	1	Registered			Appeared	ı			Passe	ed		
										Annual		Pass	Percent	tage
			Boys	Girls	Total	Boys	Girls	Total	Boys	Girls	Total	Boys	Girls	Total
1	Central	National Institute of Open Schooling	19978	9828	29806	16561	8389	24950	9202	4741	13943	55.56	56.51	55.88
2	Andhra Pradesh	Andhra Pradesh Open School Society	13015	7087	20102	12590	6836	19426	8254	4596	12850	65.56	67.23	66.15
3	Assam	Assam State Open School	438	394	832	326	311	637	104	82	186	31.90	26.37	29.20
4	Chhattisgarh	Chhattisgarh State Open School	4735	4028	8763	4244	3556	7800	2716	2310	5026	64.00	64.96	64.44
5	Madhya Pradesh	MP State Open School Education board, Bhopal	18305	14104	32409	16474	12693	29167	4878	4368	9246	29.61	34.41	31.70
6	Punjab	Open School Board, Punjab	2676	1911	4587	2545	1842	4387	1813	1478	3291	71.24	80.24	75.02
7	Rajasthan	Rajasthan State Open School	4563	4110	8673	4526	4078	8604	1491	1384	2875	32.94	33.94	33.41
8	Telangana	Telangana Open School Society, Hyderabad	6579	3740	10319	6118	3529	9647	3282	1968	5250	53.64	55.77	54.42
9	West Bengal	West Bengal Council of Rabindra Open Schooling	790	777	1567	782	761	1543	677	574	1251	86.57	75.43	81.08
10	Haryana	Haryana Board of Open Schooling	5445	3501	8946	4765	3190	7955	1583	1199	2782	33.22	37.59	34.97
11	Sikkim	Board of Open Schooling and Skill Education, Sikkim	756	325	1081	730	313	1043	684	289	973	93.70	92.33	93.29
12	Himachal pradesh	Himachal Pradesh state open school	1011	775	1786	1011	775	1786	509	371	880	50.35	47.87	49.27
		Гotal	78291	50580	128871	70672	46273	116945	35193	23360	58553	49.80	50.48	50.07

					RESULTS	OF HIGHER S Table 40 -	eduled Caste ECONDARY E Open School ber of Studen	KAMINATION Board	- 2024		
Sl. No.	State	Name of the Board	Total Num	nber of Stude	nts Passed		otal, Number ssed with ma		Percenta	ge of Studer with marks	- 1
							60% & above			60% & abov	
			Boys	Girls	Total	Boys	Girls	Total	Boys	Girls	Total
1	Central	National Institute of Open Schooling	9202	4741	13943	6072	3099	9171	65.99	65.37	65.77
2	Andhra Pradesh	Andhra Pradesh Open School Society	8254	4596	12850	3359	2150	5509	40.70	46.78	42.87
3	Assam	Assam State Open School	104	82	186	8	10	18	7.69	12.20	9.68
4	Chhattisgarh	Chhattisgarh State Open School	2716	2310	5026						
5	Madhya Pradesh	MP State Open School Education board, Bhopal	4878	4368	9246	680	656	1336	13.94	15.02	14.45
6	Punjab	Open School Board, Punjab	1813	1478	3291	971	1066	2037	53.56	72.12	61.90
7	Rajasthan	Rajasthan State Open School	1491	1384	2875	253	303	556	16.97	21.89	19.34
8	Telangana	Telangana Open School Society, Hyderabad	3282	1968	5250	524	424	948	15.97	21.54	18.06
9	West Bengal	West Bengal Council of Rabindra Open Schooling	677	574	1251	320	328	648	47.27	57.14	51.80
10	Haryana	Haryana Board of Open Schooling	1583	1199	2782						
11	Sikkim	Board of Open Schooling and Skill Education, Sikkim	684	289	973						
12	Himachal pradesh	Himachal Pradesh state open school	509	371	880	179	141	320	35.17	38.01	36.36
		Total	35193	23360	58553	12366	8177	20543	35.14	35.00	35.08

					70			neduled T		· A TON	2024			
					R	ESULTS OF	HIGHER S Table 41				2024			
							Num	ber of Stu	dents					
Sl. No.	State	Name of the Board]	Registered	l		Appeared				Pass	ed		
				Ü						Annual		Pass	Percent	age
			Boys	Girls	Total	Boys	Girls	Total	Boys	Girls	Total	Boys	Girls	Total
1	Central	National Institute of Open Schooling	11945	10541	22486	9598	9073	18671	5653	5589	11242	58.90	61.60	60.21
2	Andhra Pradesh	Andhra Pradesh Open School Society	2764	1724	4488	2681	1646	4327	1846	1120	2966	68.85	68.04	68.55
3	Assam	Assam State Open School	761	979	1740	515	732	1247	170	175	345	33.01	23.91	27.67
4	Chhattisgarh	Chhattisgarh State Open School	6727	7139	13866	5928	6351	12279	4138	4588	8726	69.80	72.24	71.06
5	Madhya Pradesh	MP State Open School Education board, Bhopal	17287	13319	30606	15558	11987	27545	3369	4028	7397	21.65	33.60	26.85
6	Punjab	Open School Board, Punjab	5	0	5	3	0	3	2	0	2	66.67		66.67
7	Rajasthan	Rajasthan State Open School	2806	2304	5110	2774	2260	5034	786	577	1363	28.33	25.53	27.08
8	Telangana	Telangana Open School Society, Hyderabad	2970	1793	4763	2778	1701	4479	1503	910	2413	54.10	53.50	53.87
9	West Bengal	West Bengal Council of Rabindra Open Schooling	228	287	515	204	274	478	170	210	380	83.33	76.64	79.50
10	Haryana	Haryana Board of Open Schooling												
11	Sikkim	Board of Open Schooling and Skill Education, Sikkim	296	249	545	285	236	521	260	220	540	91.23	93.22	103.65
12	Himachal pradesh	Himachal Pradesh state open school	265	175	440	265	175	440	122	69	191	46.04	39.43	43.41
		Гotal	46054	38510	84564	40589	34435	75024	18019	17486	35565	44.39	50.78	47.40

					RESULTS	OF HIGHER S Table 42	eduled Tribe ECONDARY E Open School ber of Studen	XAMINATION Board	- 2024		
Sl. No.	State	Name of the Board	Total Nun	nber of Stude	nts Passed		otal, Number ssed with ma			e of Student with marks	s passed
							60% & above			0% & above	
			Boys	Girls	Total	Boys	Girls	Total	Boys	Girls	Total
1	Central	National Institute of Open Schooling	5653	5589	11242	3930	3901	7831	69.52	69.80	69.66
2	Andhra Pradesh	Andhra Pradesh Open School Society	1846	1120	2966	669	502	1171	36.24	44.82	39.48
3	Assam	Assam State Open School	170	175	345	33	46	79	19.41	26.29	22.90
4	Chhattisgarh	Chhattisgarh State Open School	4138	4588	8726						
5	Madhya Pradesh	MP State Open School Education board, Bhopal	3369	4028	7397	388	462	850	11.52	11.47	11.49
6	Punjab	Open School Board, Punjab	2	0	2	2	0	2	100.00		100.00
7	Rajasthan	Rajasthan State Open School	786	577	1363	120	89	209	15.27	15.42	15.33
8	Telangana	Telangana Open School Society, Hyderabad	1503	910	2413	351	211	562	23.35	23.19	23.29
9	West Bengal	West Bengal Council of Rabindra Open Schooling	170	210	380	127	149	276	74.71	70.95	72.63
10	Haryana	Haryana Board of Open Schooling									
11	Sikkim	Board of Open Schooling and Skill Education, Sikkim	260	220	540						
12	Himachal pradesh	Himachal Pradesh state open school	122	69	191	41	24	65	33.61	34.78	34.03
	7	Гotal	18019	17486	35565	5661	5384	11045	31.42	30.79	31.06

			7	Гable 43 -	HIGHER	SECONDA	ARY EXAM	INATION	RESULT	S DURIN	G 2014 -	2024 (C	ENTRAL	/STATE	BOARD	S)			
									Nu	mber of Stud	ents								
Year	Coverag e (No. of			All Cate	egories					Schedule	ed Caste					Schedule	d Tribe		
Teal	Boards)		Appeared			Passed			Appeared			Passed			Appeared			Passed	
		Boys	Girls	Total	Boys	Girls	Total	Boys	Girls	Total	Boys	Girls	Total	Boys	Girls	Total	Boys	Girls	Total
2014	34	79,32,354	64,44,520	1,43,76,874	61,12,192	54,60,867	1,15,73,059	12,82,949	10,54,549	23,39,062	9,27,913	8,49,262	17,77,948	4,82,540	4,22,862	9,06,629	3,28,723	3,14,744	6,44,023
2015	34	79,51,803	65,88,245	1,45,40,048	60,84,077	55,64,741	1,16,48,818	12,77,994	10,70,562	23,48,556	9,32,537	8,55,168	17,87,705	5,27,536	4,96,119	10,23,655	3,45,669	3,56,715	7,02,384
2016	41	82,08,808	67,50,127	1,49,58,935	60,96,443	55,50,770	1,16,47,213	13,39,325	11,10,733	24,50,058	9,45,954	8,64,119	18,10,073	5,31,727	4,58,484	9,90,211	3,48,344	3,27,269	6,75,613
2017	41	78,33,015	67,84,407	1,46,17,422	56,96,250	53,93,357	1,10,89,607	12,54,641	10,97,520	23,97,346	8,51,626	8,41,939	17,32,895	4,69,148	4,20,482	9,38,329	3,22,397	3,11,887	6,74,686
2018	41	77,81,980	66,75,415	1,48,17,647	57,44,727	55,54,812	1,12,99,539	12,67,085	11,06,939	24,34,041	8,57,886	8,44,555	17,40,653	4,62,575	4,26,278	9,54,071	3,22,458	3,21,682	6,82,742
2019	41	77,93,948	68,11,143	1,46,05,091	59,10,174	56,98,561	1,16,08,735	12,61,956	11,30,149	23,92,105	9,02,097	8,89,941	17,92,038	4,97,050	4,71,312	9,68,362	3,49,705	3,61,364	7,11,069
2020	41	77,87,885	68,80,181	1,46,68,066	61,75,952	59,79,052	1,21,55,004	12,77,903	11,51,460	24,29,363	9,68,677	9,54,845	19,23,522	4,93,237	4,77,632	9,70,869	3,67,394	3,84,068	7,51,462
2021	41	78,93,479	70,84,951	1,49,78,430	75,56,759	69,00,018	1,44,56,777	13,04,472	11,95,876	25,00,348	12,51,602	11,64,686	24,16,288	4,96,150	4,92,962	9,89,112	4,72,773	4,77,034	9,49,807
2022	41	74,45,355	68,83,952	1,43,29,307	62,90,956	61,74,679	1,24,65,635	12,20,571	11,47,093	23,67,664	9,79,242	9,85,317	19,64,559	4,38,451	4,48,840	8,87,291	3,58,777	3,84,036	7,42,813
2023	41	80,20,787	74,81,004	1,55,01,791	63,34,239	64,50,789	1,27,85,028	13,52,256	13,04,091	26,56,347	10,00,652	10,63,266	20,63,918	5,53,995	5,84,719	11,38,714	4,06,888	4,62,358	8,69,246
2024	44	77,76,606	71,68,498	1,49,45,104	64,85,186	64,44,200	1,29,29,386	12,62,982	12,03,908	24,66,890	10,01,112	10,39,395	20,40,507	5,08,271	5,39,349	10,47,620	4,00,570	4,53,366	8,53,936

				Table 44	- HIGHE	R SECONI	DARY EXA	MINATIO	ON RESU	LTS DURI	NG 2014	I - 2024 (OPEN SC	HOOL I	BOARDS)			
									Nu	mber of Stude	ents								
Year	Coverag e (No. of			All Cate	egories					Schedule	d Caste					Schedule	d Tribe		
1 cai	Boards)		Appeared			Passed			Appeared			Passed			Appeared			Passed	
	,	Boys	Girls	Total	Boys	Girls	Total	Boys	Girls	Total	Boys	Girls	Total	Boys	Girls	Total	Boys	Girls	Total
2014	7	3,71,263	2,27,722	5,98,985	1,74,756	1,07,480	2,82,236	50,180	27,431	77,611	23,073	13,910	36,983	31,443	29,625	61,068	14,392	13,931	28,323
2015	7	2,35,315	1,51,108	3,86,423	1,42,123	96,883	2,39,006	34,060	20,599	54,659	21,268	14,015	35,283	22,595	19,896	42,491	15,025	13,343	28,368
2016	8	2,54,953	1,79,055	4,34,008	1,09,491	86,270	1,95,761	41,232	28,674	69,906	19,037	13,897	32,934	31,151	25,197	56,348	14,499	11,561	26,060
2017	8	4,43,827	2,47,693	6,91,520	1,75,640	1,13,067	2,88,707	60,203	34,995	95,198	24,724	16,826	41,550	39,633	36,253	75,886	18,686	18,277	36,963
2018	9	4,04,413	2,44,488	6,48,901	1,80,958	1,22,558	3,03,516	55,564	31,783	87,347	25,981	17,412	43,393	37,913	30,782	68,695	18,754	17,002	35,756
2019	9	4,29,244	2,71,298	7,00,542	1,93,721	1,21,938	3,15,659	54,173	32,324	86,497	33,643	17,037	50,680	37,785	35,152	72,937	17,672	16,835	34,507
2020	9	4,55,059	2,89,298	7,44,357	2,76,317	1,66,753	4,43,070	63,019	38,764	1,01,783	37,022	23,343	60,365	38,530	35,178	73,708	22,992	20,990	43,982
2021	9	2,83,855	1,85,799	4,69,654	2,17,443	1,31,590	3,49,033	37,554	22,940	60,494	29,153	16,968	46,121	20,335	17,505	37,840	14,987	12,734	27,721
2022	9	3,02,292	2,08,858	5,11,150	1,53,639	1,15,460	2,69,099	37,649	30,661	68,310	19,798	15,336	35,134	24,273	23,632	47,905	12,155	12,722	24,877
2023	9	3,62,967	2,54,060	6,17,027	1,87,623	1,40,222	3,27,845	57,069	39,422	96,491	28,955	21,777	50,732	34,599	32,069	66,668	17,293	16,688	33,981
2024	12	4,89,454	3,17,772	8,07,226	2,75,265	1,74,547	4,49,812	70,672	46,273	1,16,945	35,193	23,360	58,553	40,589	34,435	75,024	18,019	17,486	35,565

Table 45 - HIGHER SECONDARY EXAMINATION RESULTS DURING 2014 - 2024 (ALL BOARDS)

					10 10 11		100HD7HC								,				
									Nu	mber of Stud	ents								
Year	e (No. of			All Cate	egories					Schedule	ed Caste					Schedule	d Tribe		
Teal	Boards)		Appeared			Passed			Appeared			Passed			Appeared			Passed	
		Boys	Girls	Total	Boys	Girls	Total	Boys	Girls	Total	Boys	Girls	Total	Boys	Girls	Total	Boys	Girls	Total
2014	41	83,03,617	66,72,242	1,49,75,859	62,86,948	55,68,347	1,18,55,295	13,33,129	10,81,980	24,16,673	9,50,986	8,63,172	18,14,931	5,13,983	4,52,487	9,67,697	3,43,115	3,28,675	6,72,346
2015	41	81,87,118						13,12,054	10,91,161	24,03,215	9,53,805	8,69,183	18,22,988	5,50,131	5,16,015	10,66,146	3,60,694	3,70,058	7,30,752
2016	49	84,63,761	69,29,182 1,53,92,943 62,05,934 56,37,040 1,18,42,				1,18,42,974	13,80,557	11,39,407	25,19,964	9,64,991	8,78,016	18,43,007	5,62,878	4,83,681	10,46,559	3,62,843	3,38,830	7,01,673
2017	49	82,76,842	342 70,32,100 1,53,08,942 58,71,890 55,06,424 1,13,78,3				1,13,78,314	13,14,844	11,32,515	24,92,544	8,76,350	8,58,765	17,74,445	5,08,781	4,56,735	10,14,215	3,41,083	3,30,164	7,11,649
2018	50	81,86,393	69,19,903	1,54,66,548	59,25,685	56,77,370	1,16,03,055	13,22,649	11,38,722	25,21,388	8,83,867	8,61,967	17,84,046	5,00,488	4,57,060	10,22,766	3,41,212	3,38,684	7,18,498
2019	50	82,23,192	70,82,441	1,53,05,633	61,03,895	58,20,499	1,19,24,394	13,16,129	11,62,473	24,78,602	9,35,740	9,06,978	18,42,718	5,34,835	5,06,464	10,41,299	3,67,377	3,78,199	7,45,576
2020	50	82,42,944	71,69,479	1,54,12,423	64,52,269	61,45,805	1,25,98,074	13,40,922	11,90,224	25,31,146	10,05,699	9,78,188	19,83,887	5,31,767	5,12,810	10,44,577	3,90,386	4,05,058	7,95,444
2021	50	81,77,334	72,70,750	1,54,48,084	77,74,202	70,31,608	1,48,05,810	13,42,026	12,18,816	25,60,842	12,80,755	11,81,654	24,62,409	5,16,485	5,10,467	10,26,952	4,87,760	4,89,768	9,77,528
2022	50	77,47,647	70,92,810					12,58,220	11,77,754	24,35,974	9,99,040	10,00,653	19,99,693	4,62,724	4,72,472	9,35,196	3,70,932	3,96,758	7,67,690
2023	50	83,83,754	77,35,064	1,61,18,818	65,21,862	65,91,011	1,31,12,873	14,09,325	13,43,513	27,52,838	10,29,607	10,85,043	21,14,650	5,88,594	6,16,788	12,05,382	4,24,181	4,79,046	9,03,227
2024	56	82,66,060	74,86,270	1,57,52,330	67,60,451	66,18,747	1,33,79,198	13,33,654	12,50,181	25,83,835	10,36,305	10,62,755	20,99,060	5,48,860	5,73,784	11,22,644	4,18,589	4,70,852	8,89,501

Team of officers associated with the Publication
Shri Sanjay Kumar
Secretary
Shri Venkatramana R.Hegde
Deputy Director General
Shri Vikram Tanwar
Director
Shri Sagar Choudhary
Deputy Director
Shri Animeshi Kumar
Assistant Director
Ms. Chandertara Das
Senior Statistical Officer
Shri Santan Singh
Senior Statistical Officer
Chri landiah Kumar
Shri Jagdish Kumar Senior Statistical Officer
Seriior Statistical Officer
Ms. Geetanjali
Senior Statistical Officer
Schol Statistical Officer
Mr. Vinay Kumar
Junior Statistical Officer
Mr. Gaurav Kumar Meena
Junior Statistical Officer