RESULTS OF SECONDARY AND HIGHER SECONDARY EXAMINATIONS, 2023



GOVERNMENT OF INDIA MINISTRY OF EDUCATION DEPARTMENT OF SCHOOL EDUCATION & LITERACY STATISTICS DIVISION NEW DELHI PUBLICATION YEAR: 2024

PREFACE

India has one of the largest proportions of *population* in the younger *age groups* in the world. Approximately, one third of population of the country accounts for persons of less than 18 years of age.

- 2. The publication titled 'Results of Secondary and Higher Secondary Examinations' is the collective effort of Department of School Education and Literacy, Ministry of Education along with all the Central and State Secondary and Higher Secondary Examination Boards of the country, both regular and open. The information is disseminated with a view of having a holistic dataset reflecting the Board Examination Results for both Secondary and Higher Secondary levels covering all the education board of the country.
- 3. In this current year's publication, more than 50 tables have been updated in tabular form for the year 2023 covering Annual and Supplementary Examination Results including Regular and Private Students as well as results of Open Boards for All Social Groups, Schedule Castes and Schedule Tribes. This edition contains information on total number of students appeared in examination, number of students passed and number of students passed with 60% or above marks.
- 4. Importance of having a comprehensive database on Examination results for all boards is much more needed. With this in view, it is expected that the results would be useful for the planners, policy makers, researchers, educationalists, academicians, student and general public.
- 5. Suggestions for improvement of the publication in content and quality will be highly appreciated and duly acknowledged.

New Delhi

April, 2024

	CONTENT	
SI.	Subject	Page
No.		No.
1	Summary Finding of the Report on 'Results of Secondary and	1-5
	Higher Secondary Examinations	
2	Data Highlights	6-34
	Section A	
	Examination Result 2023 for Secondary level	
	Table 1: Annual and Supplementary Examination Results – Regular	35-36
3	& Private Students - All Categories-Overall Management wise-All	
	Table2: Annual and Supplementary Examination Results-	37-38
	Percentage-wise- Regular and Private- All Categories- Overall	
4	Management wise-All	
	Table 3: Annual and Supplementary Examination Results – Regular	39-40
5	& Private Students - All Categories-Government School	
	Table 4: Annual and Supplementary Examination Results-	41-42
6	Percentage-wise- Regular and Private- All Categories- Government School	
0	Table 5: Annual and Supplementary Examination Results – Regular	43-44
7	& Private Students - All Categories-Government Aided School	43-44
- 1	Table 6: Annual and Supplementary Examination Results-	45-46
	Percentage-wise- Regular and Private- All Categories- Government	70-70
8	Aided School	
	Table 7: Annual and Supplementary Examination Results – Regular	47-48
9	& Private Students - All Categories-Private Un-Aided School	
	Table 8: Annual and Supplementary Examination Results-	49-50
	Percentage-wise- Regular and Private- All Categories- Private Un-	
10	Aided School	
	Table 9: Annual and Supplementary Examination Results – Regular	51-52
11	& Private Students - All Categories-Others	
	Table 10: Annual and Supplementary Examination Results-	53-54
12	Percentage-wise- Regular and Private- All Categories- Others	
40	Table 11: Annual and Supplementary Examination Results -	55-56
13	Regular and Private- SC Students-Overall Management wise-All	57-58
	Table12: Annual and Supplementary Examination Results- Percentage-wise- Regular and Private SC Students- Overall	57-50
14	Management wise-All	
1-7	Table 13: Annual and Supplementary Examination Results –	59-60
15	Regular & Private Students – SC Students-Government School	
	Table 14: Annual and Supplementary Examination Results-	61-62
	Percentage-wise- Regular and Private- SC Students-Government	
16	School	
	Table 15: Annual and Supplementary Examination Results –	63-64
	Regular & Private Students - SC Students - Government Aided	
17	School	
	Table 16: Annual and Supplementary Examination Results-	65-66
	Percentage-wise- Regular and Private- SC Students - Government	
18	Aided School	

	CONTENT							
SI. No.	Subject	Page No.						
	Table 17: Annual and Supplementary Examination Results –	67-68						
19	Regular & Private Students - SC Students - Private Un-Aided School	69-70						
20	Table 18: Annual and Supplementary Examination Results- Percentage-wise- Regular and Private- SC Students - Private Un- Aided School							
21	Table 19: Annual and Supplementary Examination Results – Regular & Private Students - SC Students - Others							
22	Table 20: Annual and Supplementary Examination Results- Percentage-wise- Regular and Private- SC Students - Others	73-74						
23	Table 21: Annual and Supplementary Examination Results - Regular ST Students-Overall Management wise-All	75-76						
24	Table22: Annual and Supplementary Examination Results- Percentage-wise-Regular & Private-ST Students- Overall Management wise-All	77-78						
25	Table 23: Annual and Supplementary Examination Results – Regular & Private Students – ST Students-Government School	79-80						
26	Table 24: Annual and Supplementary Examination Results- Percentage-wise- Regular and Private- ST Students-Government School	81-82						
27	Table 25: Annual and Supplementary Examination Results – Regular & Private Students - ST Students -Government Aided School	83-84						
28	Table 26: Annual and Supplementary Examination Results- Percentage-wise- Regular and Private- ST Students - Government Aided School	85-86						
29	Table 27: Annual and Supplementary Examination Results – Regular & Private Students - ST Students - Private Un-Aided School	87-88						
30	Table 28: Annual and Supplementary Examination Results- Percentage-wise- Regular and Private- ST Students - Private Un- Aided School	89-90						
31	Table 29: Annual and Supplementary Examination Results – Regular & Private Students - ST Students -Others	91-92						
32	Table 30: Annual and Supplementary Examination Results- Percentage-wise- Regular and Private- ST Students - Others	93-94						
33	Table 31: Open School Board -All categories	95						
34	Table 32: Open School Board - Percentage-wise number of students- All Categories	96						
35	Table 33: Open School Board -Scheduled Caste	97						
36	Table 34: Open School Board - Percentage-wise number of students - Schedule Caste	98						
37	Table 35: Open School Board - Scheduled Tribe	99						
38	Table 36: Open School Board - Percentage-wise number of students - Schedule Tribe	100						
39	Table 37: Secondary Examination results during 2013 - 2023 (Central/State Boards)	101						

	CONTENT	
SI. No.	Subject	Page No.
40	Table 38: Secondary Examination results during 2013 - 2023 (Open School Boards)	101
41	Table 39: Secondary Examination results during 2013 - 2023 (All Boards)	101
	Section B	•
	Examination Result 2023 for Higher Secondary Level	
42	Table 1: Annual and Supplementary Examination Results – Regular & Private Students - All Categories-Overall Management wise-All	102-103
43	Table2: Annual and Supplementary Examination Results- Percentage-wise- Regular and Private- All Categories- Overall Management wise-All	104-105
44	Table 3: Annual and Supplementary Examination Results – Regular & Private Students - All Categories-Government School	106-107
45	Table 4: Annual and Supplementary Examination Results- Percentage-wise- Regular and Private- All Categories- Government School	108-109
46	Table 5: Annual and Supplementary Examination Results – Regular & Private Students - All Categories-Government Aided School	110-111
47	Table 6: Annual and Supplementary Examination Results- Percentage-wise- Regular and Private- All Categories- Government Aided School	112-113
48	Table 7: Annual and Supplementary Examination Results – Regular & Private Students - All Categories-Private Un-Aided School	114-115
49	Table 8: Annual and Supplementary Examination Results- Percentage-wise- Regular and Private- All Categories- Private Un- Aided School	116-117
50	Table 9: Annual and Supplementary Examination Results – Regular & Private Students - All Categories-Others	118-119
51	Table 10: Annual and Supplementary Examination Results- Percentage-wise- Regular and Private- All Categories- Others	120-121
52	Table 11: Annual and Supplementary Examination Results - Regular and Private- SC Students-Overall Management wise-All	122-123
53	Table12: Annual and Supplementary Examination Results- Percentage-wise- Regular and Private SC Students- Overall Management wise-All	124-125
54	Table 13: Annual and Supplementary Examination Results – Regular & Private Students – SC Students-Government School	126-127
55	Table 14: Annual and Supplementary Examination Results- Percentage-wise- Regular and Private- SC Students-Government School	128-129
56	Table 15: Annual and Supplementary Examination Results – Regular & Private Students - SC Students -Government Aided School	130-131
57	Table 16: Annual and Supplementary Examination Results- Percentage-wise- Regular and Private- SC Students - Government Aided School	132-133

	CONTENT	
SI. No.	Subject	Page No.
58	Table 17: Annual and Supplementary Examination Results – Regular & Private Students - SC Students - Private Un-Aided School	134-135
59	Table 18: Annual and Supplementary Examination Results- Percentage-wise- Regular and Private- SC Students - Private Un- Aided School	136-137
60	Table 19: Annual and Supplementary Examination Results – Regular & Private Students - SC Students - Others	138-139
61	Table 20: Annual and Supplementary Examination Results- Percentage-wise- Regular and Private- SC Students - Others	140-141
62	Table 21: Annual and Supplementary Examination Results - Regular ST Students-Overall Management wise-All	142-143
63	Table22: Annual and Supplementary Examination Results- Percentage-wise-Regular & Private-ST Students- Overall Management wise-All	144-145
64	Table 23: Annual and Supplementary Examination Results – Regular & Private Students – ST Students-Government School	146-147
65	Table 24: Annual and Supplementary Examination Results- Percentage-wise- Regular and Private- ST Students-Government School	148-149
66	Table 25: Annual and Supplementary Examination Results – Regular & Private Students - ST Students -Government Aided School	150-151
67	Table 26: Annual and Supplementary Examination Results- Percentage-wise- Regular and Private- ST Students - Government Aided School	152-153
68	Table 27: Annual and Supplementary Examination Results – Regular & Private Students - ST Students - Private Un-Aided School	154-155
69	Table 28: Annual and Supplementary Examination Results- Percentage-wise- Regular and Private- ST Students - Private Un- Aided School	156-157
70	Table 29: Annual and Supplementary Examination Results – Regular & Private Students - ST Students -Others	158-159
71	Table 30: Annual and Supplementary Examination Results- Percentage-wise- Regular and Private- ST Students - Others	160-161
72	Table 31: Stream-wise Results Annual & Supplementary- Regular and Private Students - All Categories	162-163
73	Table 32: Share of Pass Out Students in Different Streams-Regular and Private Students -All Categories	164-165
74	Table 33: Stream-wise Results Annual & Supplementary - Regular and Private Students - SC Students	166-167
75	Table 34: Share of Pass Out Students in Different Streams- SC Students	168-169
76	Table 35: Stream-wise Results Annual & Supplementary - Regular and Private Students - ST Students	170-171
77	Table 36: Share of Pass Out Students in Different Streams - ST Students	172-173

	CONTENT					
SI. No.	Subject	Page No.				
78	Table 37: Open School Board -All categories	174				
79	Table 38: Open School Board - Percentage-wise number of students- All Categories	175				
80	Table 39: Open School Board -Scheduled Caste	176				
81	Table 40: Open School Board - Percentage-wise number of students - Schedule Caste	177				
82	Table 41: Open School Board - Scheduled Tribe	178				
83	Table 42: Open School Board - Percentage-wise number of students - Schedule Tribe	179				
84	Table 43: Secondary Examination results during 2013 - 2023 (Central/State Boards)	180				
85	Table 44: Secondary Examination results during 2013 - 2023 (Open School Boards)	180				
86	Table 45: Secondary Examination results during 2013 - 2023 (All Boards)	180				

Summary Finding of the Report on 'Results of Secondary and Higher Secondary Examinations

I. BOARD DETAILS

Table 1: Examination Board Details in the Year 2023								
Category	Regular Examination Board		Open Examination Board			Total Examination		
	Center	State	Total	Centre	State	Total	Boards	
Common Examination Board (Higher Secondary & Secondary)	02	31	33	01	07	08	41	
Secondary	-	09	09	-	-	-	09	
Higher Secondary	-	08	08	-	01	01	09	
Total Examination Board	02	48	50	01	08	09	59	

II. STUDENTS DETAILS

Table 2:	Total Number of St	tudents Registere	d, appeared and Pa	ssed in Examina	ition Board, Yea	r, 2023		
		Secondary			Higher Secondary			
	Student Registered			Student	Students	Students Passed		
	Registered	Appeared		Registered	Appeared	rasseu		
Regular	Board including Pri	ivate (Annual & Su	ipplementary)					
	In Lakh	In Lakh	In Lakh	In Lakh	In Lakh	In Lakh		
Boys	100	96	80	83	80	63		
Girls	91	89	77	77	75	65		
Total	191	185	157	160	155	128		
Open Bo	oard including Priva	ate						
Boys	2	2	1	4	4	2		
Girls	2	2	1	3	2	1		
Total	4	4	2	7	6	3		
Regular	& Open Board incl	uding Private (Anr	ual & Supplement	ary)				
Boys	102	98	81	87	84	65		
Girls	93	91	78	80	77	66		
Total	195	189	159	167	161	131		

III. Ratios of Appeared to Registered and Pass to Appeared Details for all Examination Boards

Table 3- Ratio Table for Appeared to Registered & Passed to Appeared Ratios for the Year, 2023 - Over All Management wise (In Lakh)

At the Level	Total Registered Students (Regular +Private)	Total Appeared Students (Regular +Private)	Total Passed Annual (including supplementary)	Ratios of Appeared to Registered	Ratios Passed to Appeared
Secondary Level	191	185	157	0.97	0.85
Higher Secondary	160	155	128	0.97	0.83

Table 4: Ratio Table for Appeared to Registered & Passed to Appeared Ratios at Secondary level Exam Board, Year, 2023 - Over All Management wise

Sl. No.	State	Name of the Board	Registered (Regular	Appeared (Regular	Passed Annual (including	Ratio s of Appeared to	Ratios Passed to
1		Central Board of Secondary Education,	+Private) 2184117	+Private) 2165805	supplementary) 2016779	Registered 0.992	Appeared 0.931
2	Central	New Delhi Council for the Indian School Certificate Examinations, New Delhi	238498	237631	235117	0.996	0.989
3	Andhra Pradesh	Andhra Pradesh, Board of Secondary Education	821320	811224	555792	0.988	0.685
4	Assam	Board of Secondary Education, Assam	422203	415324	322410	0.984	0.776
5		State Madrassa Education Board, Assam *		4 6 4 4 4 6	1.0.0.0.0	1 000	
6		Bihar School Examination Board, Patna	1637416	1637416	1305938	1.000	0.798
7	Bihar	Bihar Sanskrit Shiksha Board, Patna	18172	16972	13840	0.934	0.815
8		Bihar State Madrasa Education Board, Vidyapati Marg, Patna	58364	53546	52906	0.917	0.988
9		Chhattisgarh Board of Secondary Education	337569	330379	254423	0.979	0.770
10	Chhattisgarh	Chhattisgarh Madarsa Board, Raipur	170	154	150	0.906	0.974
11	5	Chhattisgarh Sanskrit Vidya Mandalam, Raipur	651	627	622	0.963	0.992
12	Goa	Goa Board of Secondary & Higher Secondary Education	20672	20625	19616	0.998	0.951
13	Gujarat	Gujarat Secondary & Higher Secondary Education Board	859023	842678	503490	0.981	0.597
14	Haryana	Board of School Education Haryana	294341	286577	191017	0.974	0.667
15	Himachal Pradesh	Himachal Pradesh Board of School Education	90639	90306	81215	0.996	0.899
16	Jammu and Kashmir	Jammu and Kashmir Board of School Education	148701	148701	119014	1.000	0.800
17	Jharkhand	Jharkhand Academic Council, Ranchi	483342	417452	400089	0.864	0.958
18	Karnataka	Karnataka School Examination and Assessment Board	983965	946882	749957	0.962	0.792
19	Kerala	Kerala Board for Public Examination	419368	419208	418827	1.000	0.999
20	Madhya	Board of Secondary Education Madhya Pradesh, Bhopal	965736	946997	604434	0.981	0.638
21	Pradesh	Maharshi Patanjali Sanskrit Sansthan, Bhopal (Madhya Pradesh)	3449	3315	2344	0.961	0.707
22	Maharashtra	Maharashtra State Board of Secondary & Higher Secondary Education	1577207	1563625	1457212	0.991	0.932
23	Manipur	Board of Secondary Education, Manipur	38127	37870	31337	0.993	0.827
24	Meghalaya	Meghalaya Board of School Education	52700	51280	26633	0.973	0.519
25	Mizoram	Mizoram Board of School Education	18708	18102	12881	0.968	0.712
26	Nagaland	Nagaland Board of School Education	25232	24358	17129	0.965	0.703
27	New Delhi	Rashtriya Sanskrit Sansthan New Delhi	578	539	494	0.933	0.917
28	Odisha	Board of Secondary Education, Odisha	531375	520141	510812	0.979	0.982
29	Punjab	Punjab School Education Board	299893	295003	284600	0.984	0.965
30	Rajasthan	Board of Secondary Education, Rajasthan	1066265	1042700	942660	0.978	0.904
31	Tamil Nadu	Banasthali Vidyapith, Rajasthan State Board of School Education Tamil	938285	914320	835614	0.996	0.986 0.914
33	Telangana	Nadu Directorate of Government Examination,	494504	491862	422795	0.995	0.860
		Telangana					
34	Tripura	Tripura Board of Secondary Education	37930	37930	35035	1.000	0.924
35		Madhyamik Shiksha Parishad Uttar Pradesh	3112708	2860263	2569027	0.919	0.898
36	Uttar Pradesh	Aligarh Muslim University Board of Secondary & Sr. Secondary Education	1506	1506	1436	1.000	0.954
37		U.P. Dayalbag Education Institute	240	239	234	0.996	0.979
38		UP Board of Secondary Sanskrit Education	18445	18445	14173	1.000	0.768
39	Uttarakhand	Uttarakhand Board of School Education	132114	127844	117693	0.968	0.921
40		Uttarakhand Sanskrit Shiksha Parishad	634	634	568	1.000	0.896
41	West Bengal	West Bengal Board of Secondary Education	697212	682321	565428	0.979	0.829
42		West Bengal Board of Madrasah Education	49538	46853	40900	0.946	0.873
*E	xam not conduct	Total	19081407	18528142	15735122	0.971	0.849

^{*}Exam not conducted

	Table5: Ratio Table for Appeared to Registered & Passed to Appeared Ratios Higher Secondary Examination- 2023 Over ALL Management wise									
Sl.		N CIL D I	Registered	Appeared	Passed Annual	Ratio s of	Ratios			
N o.	State	Name of the Board	(Regular +Private)	(Regular +Private)	(including supplementary)	Appeared to Registered	Passed to Appeared			
1	Central	Central Board of Secondary Education, New Delhi	1680256	1660511	1450175	0.99	0.87			
2	Central	Council for the Indian School Certificate Examinations, New Delhi	99214	98505	95490	0.99	0.97			
3	Andhra Pradesh	Andhra Pradesh, Board of Intermediate Education	519821	519821	382059	1.00	0.73			
4	Assam	Assam Higher Secondary Education Council	328031	328031	238840	1.00	0.73			
5		Bihar School Examination Board, Patna	1292256	1199646	1023519	0.93	0.85			
6	Bihar	Bihar State Madrasa Education Board, Vidyapati Marg, Patna	37721	35379	34924	0.94	0.99			
7		Chhattisgarh Board of Secondary Education	328121	323316	266245	0.99	0.82			
8	Chhattisgarh	Chhattisgarh Madarsa Board, Raipur	105	97	91	0.92	0.94			
9		Chhattisgarh Sanskrit Vidya Mandalam, Raipur	770	750	738	0.97	0.98			
10	Goa	Goa Board of Secondary & Higher Secondary Education	19939	19878	18875	1.00	0.95			
11	Gujarat	Gujarat Secondary & Higher Secondary Education Board	624387	619740	457564	0.99	0.74			
12	Haryana	Board of School Education Haryana	261230	259229	176217	0.99	0.68			
13	Himachal Pradesh	Himachal Pradesh Board of School Education	103932	103602	82860	1.00	0.80			
14	Jammu and Kashmir	Jammu and Kashmir Board of School Education	179781	179781	107290	1.00	0.60			
15	Jharkhand	Jharkhand Academic Council, Ranchi	370014	319507	296580	0.86	0.93			
16	Karnataka	Karnataka School Examination and Assessment Board	657328	632174	527287	0.96	0.83			
17 18	Kerala	Kerala Higher Secondary Board State Board of Vocational Higher	416177	412667	347906	0.99	0.84			
19	Kerala	Secondary, Kerala Board of Secondary Education	30293	30070	23117	0.99	0.77			
	Madhya	Madhya Pradesh, Bhopal	857559	843647	508994	0.98	0.60			
20	Pradesh	Maharshi Patanjali Sanskrit Sansthan, Bhopal (Madhya Pradesh)	3624	3199	2605	0.88	0.81			
21	Maharashtra	Maharashtra State Board of Secondary & Higher Secondary Education	1456001	1444071	1306199	0.99	0.90			
22	Manipur	Council of Higher Secondary Education, Manipur	39201	36208	32062	0.92	0.89			
23	Meghalaya	Meghalaya Board of School Education	32002	31463	25201	0.98	0.80			
24 25	Mizoram Nagaland	Mizoram Board of School Education Nagaland Board of School Education	14376 16300	14091 16082	11088 13428	0.98 0.99	0.79 0.83			
26	New Delhi	Rashtriya Sanskrit Sansthan New Delhi	1542	1468	1374	0.95	0.94			
27	Odisha	Council of Higher Secondary Education, Odisha	357780	353297	284203	0.99	0.80			
28 29	Punjab	Punjab School Education Board	300042	296684	274586	0.99	0.93			
29	Rajasthan	Board of Secondary Education, Rajasthan	1029041	1013878	945145	0.99	0.93			
30	,	Banasthali Vidyapith, Rajasthan	759	759	748	1.00	0.99			
31	Tamil Nadu	State Board of School Education Tamil Nadu	851298	803385	755451	0.94	0.94			
32	Telangana	Telangana State Board of Intermediate Education	469778	469778	361749	1.00	0.77			
33 34	Tripura	Tripura Board of Secondary Education Madhyamik Shiksha Parishad Uttar	33452	33452	31214	1.00	0.93			
		Pradesh	2598423	2422902	1834128	0.93	0.76			
35	Uttar Pradesh	Aligarh Muslim University Board of Secondary & Sr. Secondary Education	2801	2801	2746	1.00	0.98			
36 37		U.P. Dayalbag Education Institute UP Board of Secondary Sanskrit	318	318	318	1.00	1.00			
		Education	15709	15709	12351	1.00	0.79			
38	Uttarakhand	Uttarakhand Board of School Education	127324	123945	107321	0.97	0.87			
39 40		Uttarakhand Sanskrit Shiksha Parishad West Bengal council of Higher	945	944	824	1.00	0.87			
41	West Bengal	Secondary Education	853049	825178	738204	0.97	0.89			
41		West Bengal Board of Madrasah Education	6667	5828	5312	0.87	0.91			
		Total	16017367	15501791	12785028	0.97	0.82			

IV. Stream-wise Students passed at Higher Secondary level in Examination, 2023 & 2022

Table 6: Stream-Wise Passed Students at Higher Secondary level in Examination ,2023									
	Boy	ys	Giı	rls	Tot	al			
	(In Numbers)	(In Percent)			(In Numbers)	(In Percent)			
All Stream Total Passed	63,34,239	100	64,50,789	100	1,27,85,028	100			
ARTs	22,04,036	35	29,61,253	46	51,65,289	40			
Commerce	9,10,022	14	8,16,950	13	17,26,972	14			
Science	30,61,257	48	25,58,489	39	56,19,746	44			
Vocational	1,58,924	3	1,14,097	2	2,73,021	2			

Table 7: Stream-Wise Passed Students at Higher Secondary level in Examination, 2022									
	Boy	/s	Gir	ls	Tot	al			
	(In Numbers)	(In Percent)	(In Numbers)	(In Percent)	(In Numbers)	(In Percent)			
All Stream Total Passed *	62,90,956	100	61,74,679	100	1,24,65,635	100			
ARTs	21,80,944	34	28,22,118	44	50,03,062	39			
Commerce	9,44,585	15	8,54,312	13	17,98,897	14			
Science	29,11,944	46	23,25,805	36	52,37,749	41			
Vocational	2,20,442	3	1,67,243	3	3,87,685	3			
*Bifurcated data for stream from few boards not received									

Data Highlights

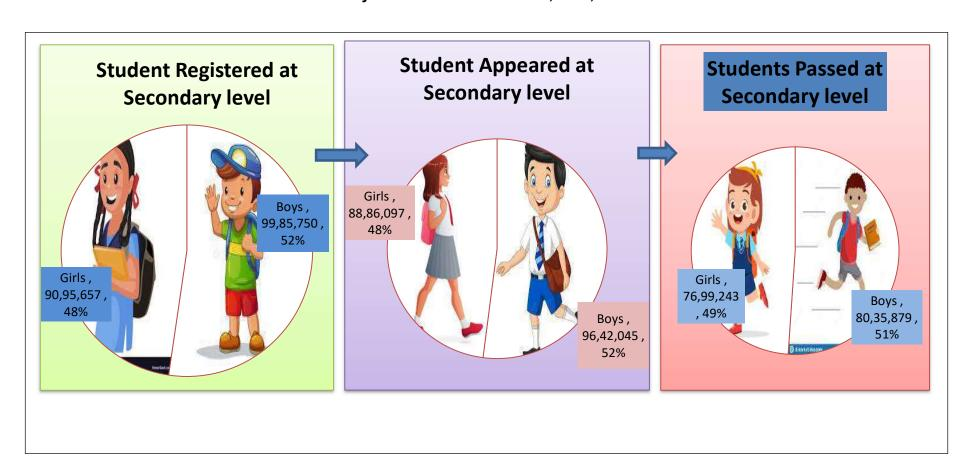
The Department of School Education and Literacy assimilates data received from the examination boards of the country and brings out the publication titled 'Results of Secondary and Higher Secondary Examinations' with a view of having a holistic dataset reflecting the Board Examination Results for both secondary and higher secondary levels covering all the education boards of the country.

- 2. In the current publication, more than 50 tables have been updated in tabular form for the year 2022 covering Annual and Supplementary Examination Results-Regular and Private Students for All Social Groups, Scheduled Castes and Scheduled Tribes. Results of Open Boards including National Institute of Open Schooling (NIOS) of Centre, 07 Secondary Open Boards of States and 08 Higher Secondary Open Boards of States have also been incorporated as before.
- 3. Karnataka secondary education examination board and department of Pre-University education, Karnataka has been merged with one board named Karnataka School Examination and Assessment Board.
- 4. The summary data includes information in tabular and graphical format on varieties of details viz. number of students appeared in examination, number of students passed and number of Students passed with 60% or above marks etc.
- 5. Some of the data highlights are presented below:

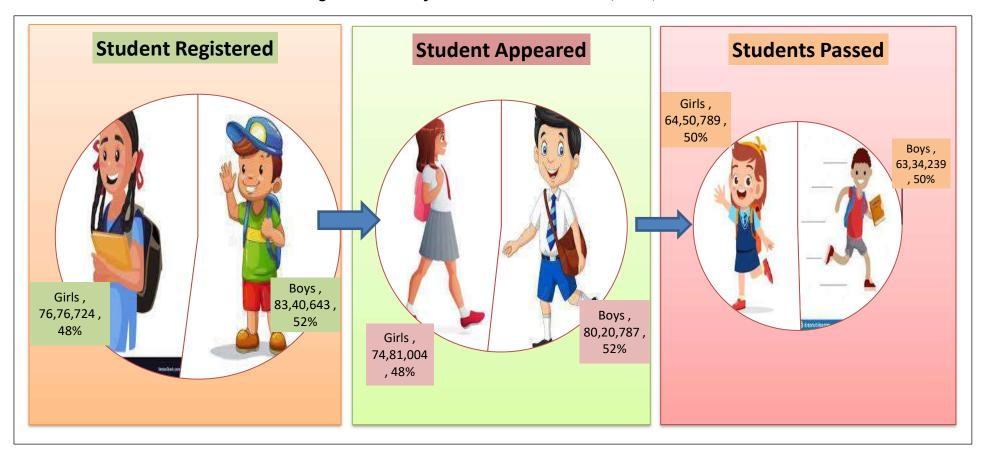
	Table 1: Examination Board Details in the Year 2023												
Category Regular Examination Open Examination Board Total Examination Boards													
	Centre	State	Total	Centre	State	Total							
Secondary	02	40	42	01	07	08	50						
Higher Secondary	02	39	41	01	80	09	50						

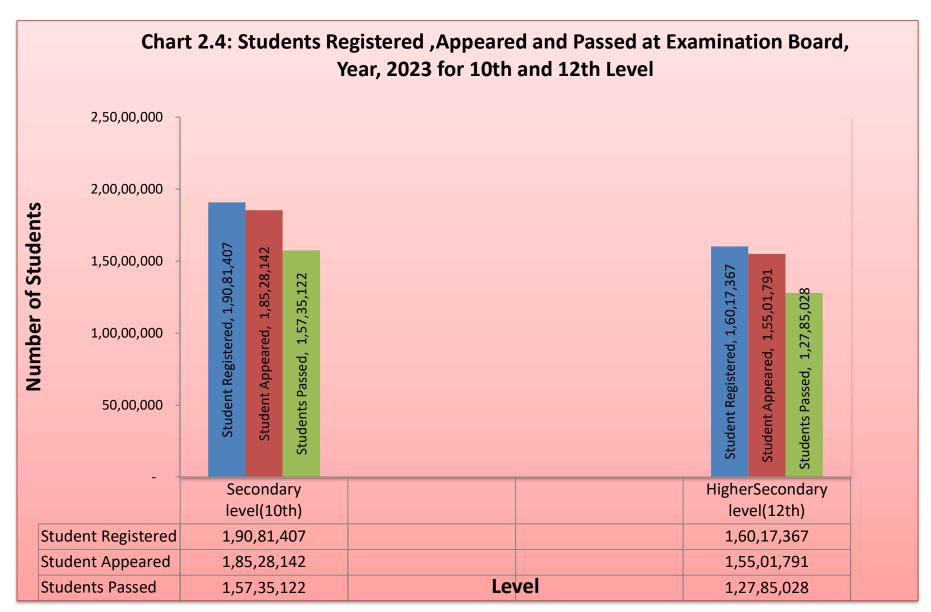
Table 2: Total Number of Students Registered, appeared and Passed in Examination Board, Year, 2023 Secondary **Higher Secondary** Students Student Student Students Student Students Registered Appeared Passed Registered **Appeared Passed** Regular Board including Private (Annual & Supplementary) In Lakh Percent Lakh Percent Lakh Percent Lakh Percent Lakh Percent Lakh Percent 100 52% 96 52% 51% 83 52% 50% Boys 80 80 52% 63 Girls 91 48% 89 48% 77 49% 77 48% 75 48% 65 50% Total 191 100 % 185 100% 157 100% 160 100% 155 100% 128 100% **Open Board including Private Boys** 56% 57% 54% 58% 4 59% 2 57% Girls 2 44% 2 43% 1 46% 3 42% 2 41% 1 43% Total 4 100% 4 100% 2 100% 7 100% 6 100% 3 100% Regular & Open Board including Private (Annual & Supplementary) 52% 52% 52% 84 52% 65 50% Boys 102 98 81 51% 87 Girls 93 48% 91 48% 78 49% 80 48% 77 48% 66 50% Total 195 100% 189 100% 159 100% 167 100% 161 100% 131 100%

- 2.1 The Gender –Wise Details for Registered, Appeared and Passed Students at various exam boards for Secondary (10th) and Higher Secondary level (12th), for the year 2023 are represented in below graphs and charts
- 2.2 Gender Wise Distribution at Secondary level Examination Board, Year, 2023

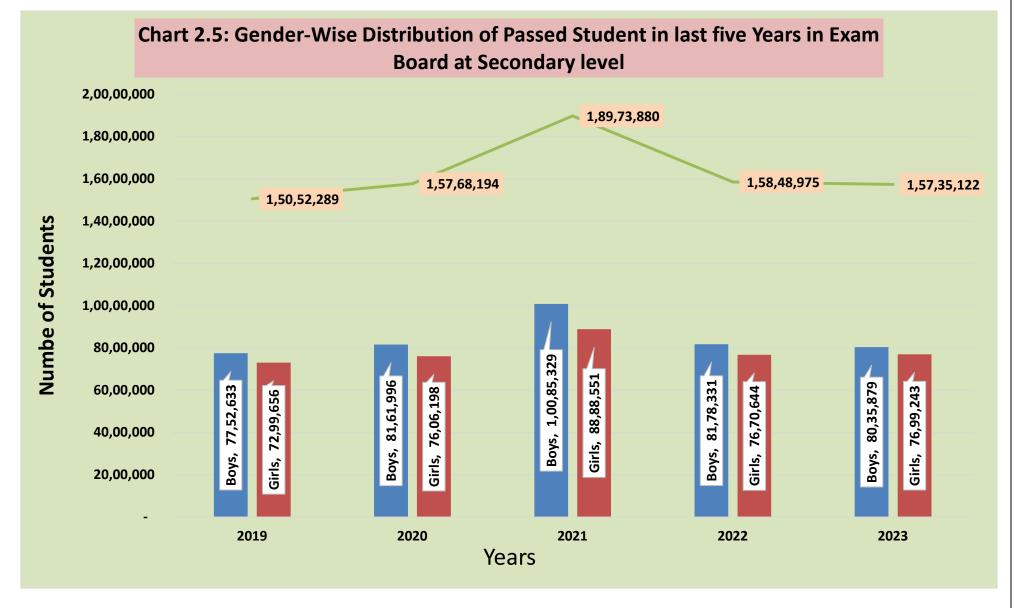


2.3 Gender Wise Distribution at Higher Secondary level Examination Board, Year, 2023

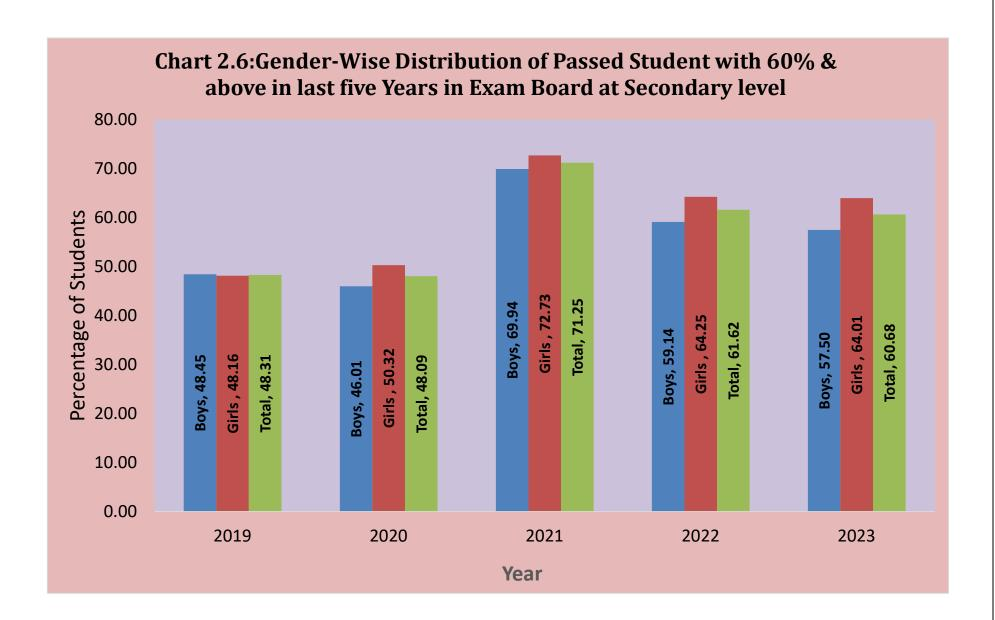




Page **10**



Page **11**



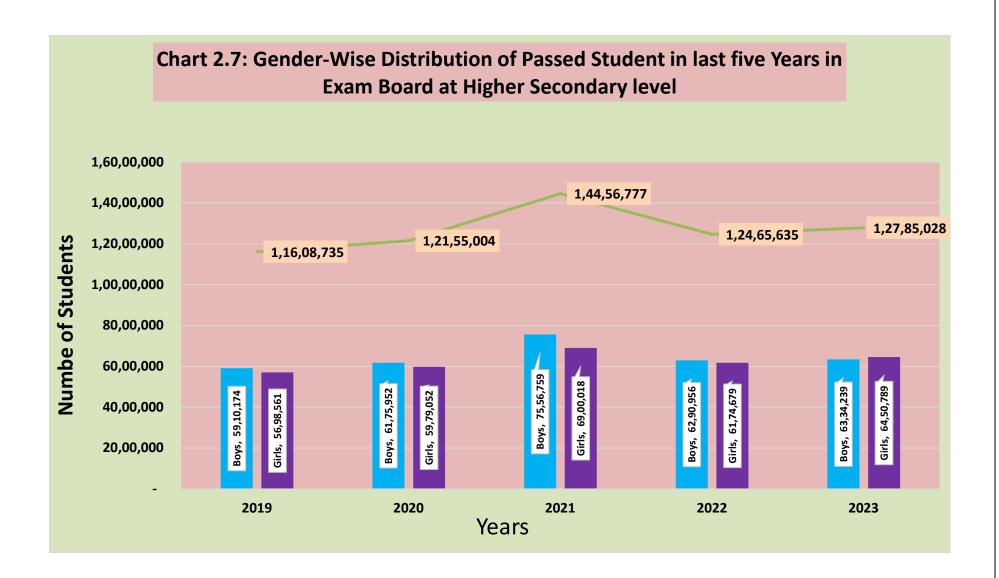


Chart 2.8:Gender-Wise Distribution of Passed Student with 60% & above in last five Years in Exam Board at Higher Secondary level 80.00 70.00 Percentage of Students 60.00 50.00 Girls, 69.04 Total, 69.54 40.00 Boys, 66.26 Girls, 66.06 Total, 61.71 Boys, 57.44 Girls, 56.09 Total, 56.10 Total, 52.09 Girls, 51.92 Boys, 51.99 Boys, 48.22 Total, 47.84 30.00 Boys, 44.01 20.00 10.00 0.00 2019 2020 2021 2022 2023 Year

Table 3.1: Top 5 Examination Boards with maximum number of Regular a	nd Private students
appearing in All categories in Examination Board Year, 2023	

	Secondar	у	Higher Secon	dary		
Sr. No.	Name of Board	Number of Students appeared	Name of Board	Number of Students appeared		
1	Madhyamik Shiksha Parishad Uttar Pradesh	28,60,263 (15.44%)	Madhyamik Shiksha Parishad Uttar Pradesh	24,22,902 (15.63%)		
2	Central Board of Secondary Education, New Delhi	21,65,805 (11.69%)	Central Board of Secondary Education, New Delhi	16,60,511 (10.71%)		
3	Bihar School Examination Board, Patna	, ,	Maharashtra State Board of Secondary & Higher Secondary Education	14,44,071 (9.32%)		
4	Maharashtra State Board of Secondary & Higher Secondary Education	15,63,625 (8.84%)	Bihar School Examination Board, Patna	11,99,646 (7.74%)		
5	Board of Secondary Education, Rajasthan		Board of Secondary Education, Rajasthan	10,13,878 (6.54%)		

Table 3.2: Top 5 Examination Boards with maximum number of Regular and Privatestudents Passed in Examination Board, Year, 2023 for All categories

	Secondar	у	Higher Seconda	ıry
Sr. No.	Name of Board	Number of Students Passed	Name of Board	Number of Students Passed
1	Madhyamik Shiksha Parishad Uttar Pradesh	25,69,027 (16.32%)	Madhyamik Shiksha Parishad Uttar Pradesh	18,34,128 (14.35%)
2	Central Board of Secondary Education, New Delhi	20,16,779 (12.82%)	Central Board of Secondary Education, New Delhi	14,50,175 (11.34%)
3	Maharashtra State Board of Secondary & Higher Secondary Education	14,57,212 (9.26%)	Maharashtra State Board of Secondary & Higher Secondary Education	13,06,199 (10.22%)
4	Bihar School Examination Board, Patna	13,05,938 (8.30%)	Bihar School Examination Board, Patna	10,23,519 (8.01%)
5	Board of Secondary Education, Rajasthan	9,42,660 (6.00%)	Board of Secondary Education Rajasthan, Rajasthan	9,45,145 (7.39%)

Table 3.3: Top 5 Examination Boards with best pass percentage of students passed with 60% and above marks in Examination Board year, 2023

	Secondary		Higher Seconda	ary
Sr. No.	Name of Board	Percentage of students passed with 60% and above marks	Name of Board	Percentage of students passed with 60% and above marks
1	UP Board of Secondary Sanskrit Education	95.72	Punjab School Education Board	91.83
2	Directorate of Government Examination, Telangana	95.37	Aligarh Muslim University Board of Secondary & Sr. Secondary Education	90.31
3	Council for the Indian School Certificate Examinations, New Delhi	90.57	Council for the Indian School Certificate Examinations, New Delhi	87.28
4	Kerala Board of public Examination	87.43	U.P. Dayalbagh Education Institute	85.85
5	Himachal Pradesh Board of School Education	85.09	Kerala Higher Secondary Board	85.18

Table 3.4: Top 5 Boards with best pass percentage of Girls passed with 60% and above marks in Examination Board year, 2023

	Second ary		Higher Secondar	ry
Sr. No.	Name of Board	Percentage of Girls passed with 60% andabove marks	Name of Board	Percentage of Girls passed with 60% and above marks
1	UP Board of Secondary Sanskrit Education	97.32	Punjab School Education Board	95.99
2	Telangana State Board of Secondary Education	97.23	Aligarh Muslim University Board of Secondary & Sr. Secondary Education	93.39
3	Council for the Indian School Certificate Examinations, New Delhi	93.28	Kerala Higher Secondary Board	93.30
4	Kerala Board of public Examination	91.82	Council for the Indian School Certificate Examinations, New Delhi	91.28
5	Himachal Pradesh Board of School Education	89.48	Himachal Pradesh Board of School Education	89.47

Table 3.5: Top two open Board schools with maximum number of Students Appeared in Examination Year, 2023

	Second	lary	Higher Sec	ondary
Sr. No.	Name of Board	Percentage of students passed	Name of Board	Percentage of students passed
1	MP State Open School Education board, Bhopal	1,06,199 (26.65%)	MP State Open School Education board, Bhopal	1,76,040 (28.53%)
2	National Institute of Open Schooling	1,04,080 (26.12%)	National Institute of Open Schooling	1,57,225 (25.48%)

Table 3.6: Top two open Board schools with maximum number of pass percentage in Examination Year, 2023

	Second	dary	Higher Seco	ondary
Sr. No.	Name of Board	Percentage of students passed	Name of Board	Percentage of students passed
1	West Bengal Council of Rabindra Open Schooling	73.41	Open School Board, Punjab	77.18
2	Open School Board, Punjab	71.44	Chhattisgarh State Open School	65.50

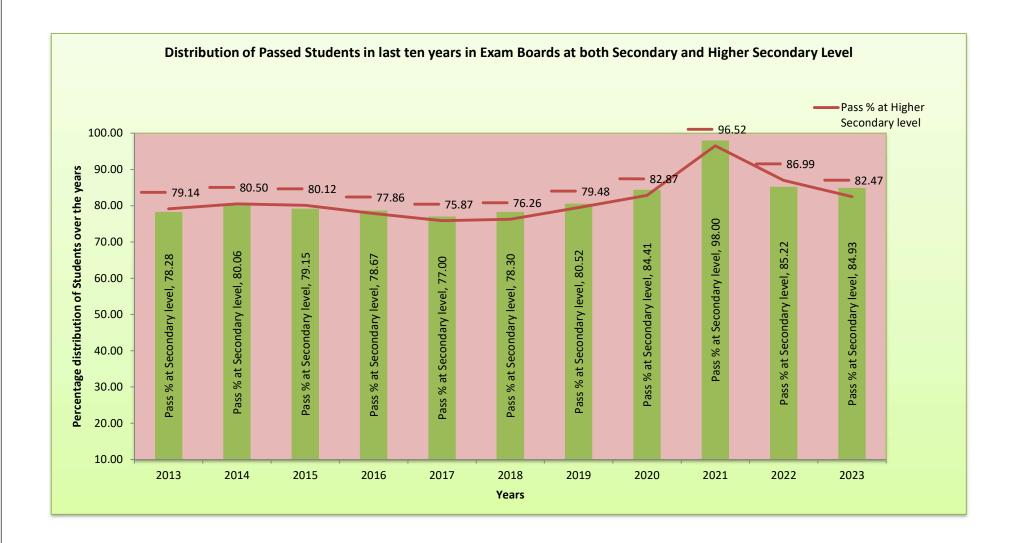
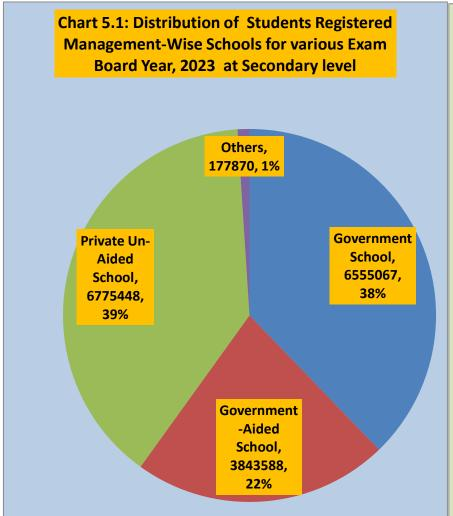
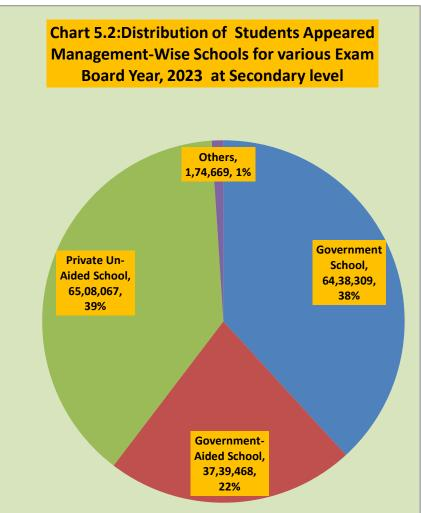


Table 5: Management-wise School under Exam Board, Year, 2023 Registered, Appeared and Passed Students at Secondary Level

		D. J. L. J.			A				Passed			
Management- wise School under Exam	(Ro	Registered egular +Priv		(Re	Appeared egular +Priv			nual (includ upplementa	Pass Percentage			
Boards	Boys	Girls	Total	Boys	Girls	Total	Boys	Girls	Total	Boys	Girls	Total
Government School	31,99,788	33,55,279 65,55,067		31,30,530	33,07,779	64,38,309	24,07,577	26,64,985	50,72,562	76.91	80.57	78.79
Government- Aided School	20,14,093	18,29,495	38,43,588	19,66,370	17,96,152	37,39,468	16,02,005	15,68,229	31,70,234	81.47	87.31	84.78
Private Un- Aided School	38,58,696	29,16,752	67,75,448	36,73,161	28,34,906	65,08,067	32,55,684	26,54,211	59,09,895	88.63	93.63	90.81
Others	98,667	79,203	1,77,870	96,520	78,149	1,74,669	90,971	74,929	1,65,900	94.25	95.88	94.98
Total Student Exam Board	91,71,244	81,80,729	1,73,51,973	88,66,581	80,16,986	1,68,60,513	73,56,237	69,62,354	1,43,18,591	82.97	86.85	84.92





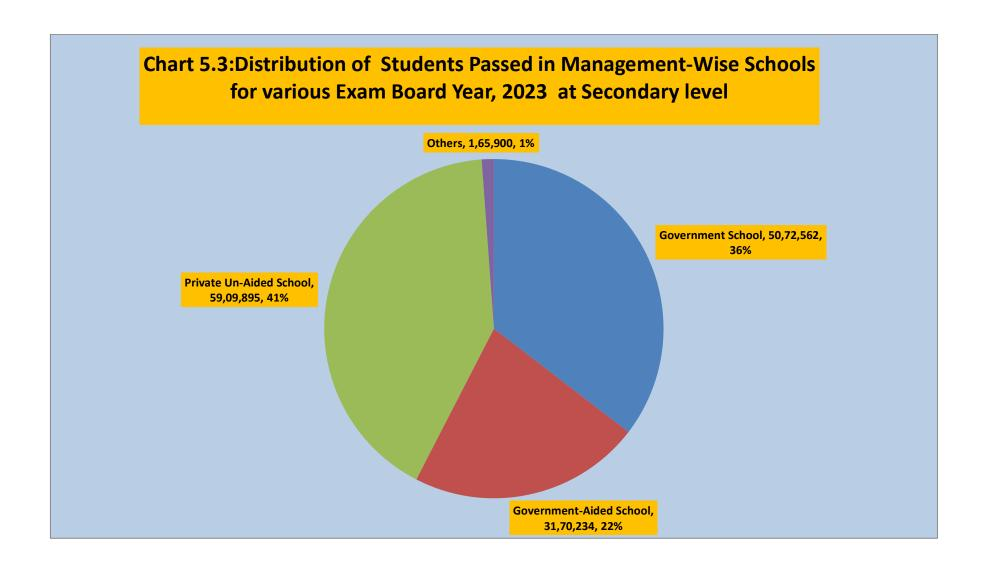


Table 5.4: Management-wise School under Exam Board, Year, 2023 Registered, Appeared and Passed Students at Higher Secondary Level

Management-		Registere	d		Appeared		Passed							
wise School under Exam	(Re	egular +Pri	vate)	(Re	egular +Priv	ate)		nual (includ applementa	Pass Percentage					
Boards	Boys	Girls	Total	tal Boys Girls		Total	Boys	Girls	Total	Boys	Girls	Total		
Government School	22,15,613	23,77,177	45,92,790	21,31,968	23,15,943	44,47,911	16,51,978	19,39,365	35,91,343	77.49	83.74	80.74		
Government- Aided School	20,90,432	20,54,505	41,44,937	20,31,325	20,02,303	40,33,628	16,58,903	17,57,673	34,16,576	81.67	87.78	84.70		
Private Un- Aided School	35,59,330	27,72,288	63,31,618	34,13,984	27,14,641	61,28,625	26,70,954	23,74,379	50,45,333	78.24	87.47	82.32		
Others	1,26,620	88,449	2,15,069	1,22,638	87,090	2,09,728	92,682	75,636	1,68,318	75.57	86.85	80.26		
Total Student Exam Board	79,91,995	72,92,419	1,52,84,414	76,99,915	71,19,977	1,48,19,892	60,74,517	61,47,053	1,22,21,570	78.89	86.34	82.47		

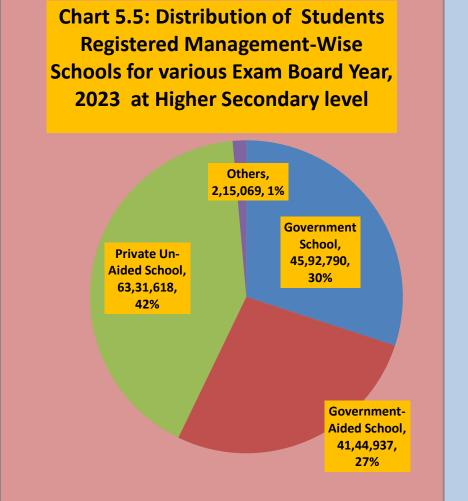
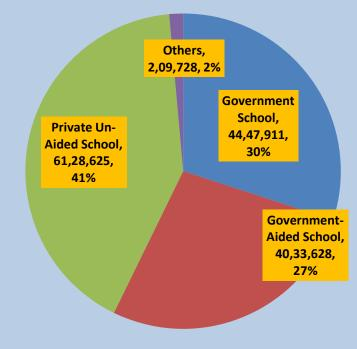
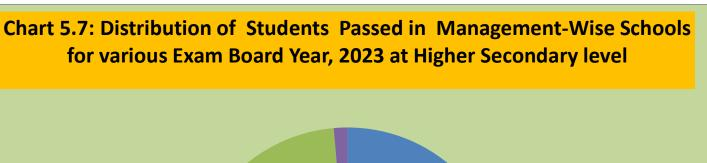


Chart 5.6: Distribution of Students
Appeared Management-Wise
Schools for various Exam Board
Year, 2023 at Higher Secondary level





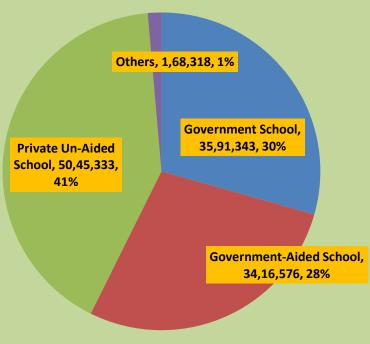


Chart 6.1: Exam Board wise % of Appeared to Registered Students & % of Passed to Appeared in Year, 2023 at Higher Secondary Level

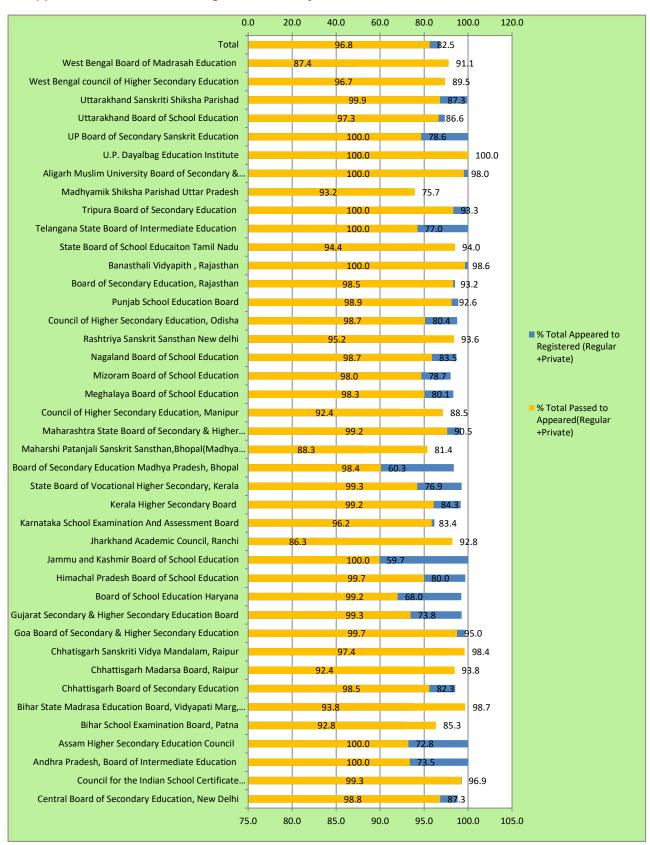


Chart 6.2: Exam Board wise % of Appeared to Registered Students & % of Passed to Appeared in Year, 2023 at Secondary Level

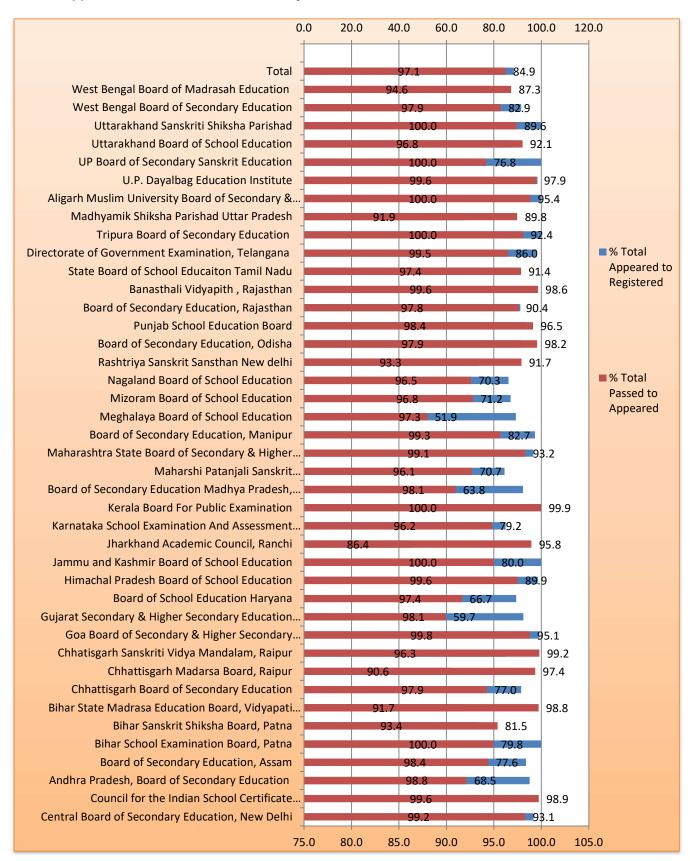


Table 6.3: Ratio Table for Appeared to Registered & Passed to Appeared Ratios Secondary Examination- 2022 Over All Management wise - All Categories

								Number o	f Students					Rat	tios		
Sl. No.	State	Name of the Board	Registered (Regular +Private)		(Reg	Appeared gular +Priv			assed Annu ing supplei		Appear Registe +Privat	red (Reg	ular	Passed to Appeared (Regular +Private)			
			Boys	Girls	Total	Boys	Girls	Total	Boys	Girls	Total	Boys	Girls	Total	Boys	Girls	Total
1		Central Board of Secondary Education, New Delhi	1245604	938513	2184117	1233715	932090	2165805	1138293	878486	2016779	0.990	0.993	0.992	0.923	0.942	0.931
2	Central	Council for the Indian School Certificate Examinations, New Delhi	128746	109752	238498	128131	109500	237631	126476	108641	235117	0.995	0.998	0.996	0.987	0.992	0.989
3	Andhra Pradesh	Andhra Pradesh, Board of Secondary Education	434960	386360	821320	429435	381789	811224	279614	276178	555792	0.987	0.988	0.988	0.651	0.723	0.685
4		Board of Secondary Education, Assam	194063	228140	422203	190765	224559	415324	150680	171730	322410	0.983	0.984	0.984	0.790	0.765	0.776
5	Assam	State Madrassa Education Board, Assam															
6		Bihar School Examination Board, Patna	806201	831215	1637416	806201	831215	1637416	661892	644046	1305938	1.000	1.000	1.000	0.821	0.775	0.798
7	Bihar	Bihar Sanskrit Shiksha Board, Patna	8775	9397	18172	8234	8738	16972	6519	7321	13840	0.938	0.930	0.934	0.792	0.838	0.815
8		Bihar State Madrasa Education Board, Vidyapati Marg, Patna	19600	38764	58364	17197	36349	53546	16934	35972	52906	0.877	0.938	0.917	0.985	0.990	0.988
9		Chhattisgarh Board of Secondary Education	157466	180103	337569	152653	177726	330379	110360	144063	254423	0.969	0.987	0.979	0.723	0.811	0.770
10	Chhattisgarh	Chhattisgarh Madarsa Board, Raipur	96	74	170	83	71	154	79	71	150	0.865	0.959	0.906	0.952	1.000	0.974
11		Chhattisgarh Sanskrit Vidya Mandalam, Raipur	362	289	651	348	279	627	343	279	622	0.961	0.965	0.963	0.986	1.000	0.992

						Number of Students Ratios									tios		
Sl. No.	State	Name of the Board	Registered (Regular +Private)				Appeared (Regular +Private)			assed Annu ing supplei		Appeared to Registered (Regular +Private)			Passed to Appeared (Regular +Private)		
			Boys	Girls	Total	Boys	Girls	Total	Boys	Girls	Total	Boys	Girls	Total	Boys	Girls	Total
12	Goa	Goa Board of Secondary & Higher Secondary Education	10520	10152	20672	10498	10127	20625	9908	9708	19616	0.998	0.998	0.998	0.944	0.959	0.951
13	Gujarat	Gujarat Secondary & Higher Secondary Education Board	467131	391892	859023	460380	382298	842678	253727	249763	503490	0.986	0.976	0.981	0.551	0.653	0.597
14	Haryana	Board of School Education Haryana	154002	140339	294341	149552	137025	286577	93838	97179	191017	0.971	0.976	0.974	0.627	0.709	0.667
15	Himachal Pradesh	Himachal Pradesh Board of School Education	46886	43753	90639	46696	43610	90306	41047	40168	81215	0.996	0.997	0.996	0.879	0.921	0.899
16	Jammu and Kashmir	Jammu and Kashmir Board of School Education	77420	71281	148701	77420	71281	148701	60701	58313	119014	1.000	1.000	1.000	0.784	0.818	0.800
17	Jharkhand	Jharkhand Academic Council, Ranchi	231105	252237	483342	198149	219303	417452	189569	210520	400089	0.857	0.869	0.864	0.957	0.960	0.958
18	Karnataka	Karnataka School Examination and Assessment Board	518938	465027	983965	497102	449780	946882	370640	379317	749957	0.958	0.967	0.962	0.746	0.843	0.792
19	Kerala	Kerala Board for Public Examination	213798	205570	419368	213703	205505	419208	213461	205366	418827	1.000	1.000	1.000	0.999	0.999	0.999
20	- Madhya	Board of Secondary Education Madhya Pradesh, Bhopal	510983	454753	965736	498313	448684	946997	299235	305199	604434	0.975	0.987	0.981	0.600	0.680	0.638
21	Pradesh	Maharshi Patanjali Sanskrit Sansthan, Bhopal (Madhya Pradesh)	2496	953	3449	2391	924	3315	1691	653	2344	0.958	0.970	0.961	0.707	0.707	0.707
22	Maharashtra	Maharashtra State Board of Secondary & Higher Secondary Education	844473	732734	1577207	836488	727137	1563625	762865	694347	1457212	0.991	0.992	0.991	0.912	0.955	0.932

	State	Name of the Board				Number of Students						Ratios					
Sl. No.			Registered (Regular +Private)			Appeared (Regular +Private)			Passed Annual (Including supplementary)			Appeared to Registered (Regular +Private)			Passed to Appeared (Regular +Private)		
			Boys	Girls	Total	Boys	Girls	Total	Boys	Girls	Total	Boys	Girls	Total	Boys	Girls	Total
23	Manipur	Board of Secondary Education, Manipur	18882	19245	38127	18721	19149	37870	15592	15745	31337	0.991	0.995	0.993	0.833	0.822	0.827
24	Meghalaya	Meghalaya Board of School Education	22495	30205	52700	21794	29486	51280	11115	15518	26633	0.969	0.976	0.973	0.510	0.526	0.519
25	Mizoram	Mizoram Board of School Education	8762	9946	18708	8451	9651	18102	6085	6796	12881	0.965	0.970	0.968	0.720	0.704	0.712
26	Nagaland	Nagaland Board of School Education	11692	13540	25232	11197	13161	24358	7778	9351	17129	0.958	0.972	0.965	0.695	0.711	0.703
27	New Delhi	Rashtriya Sanskrit Sansthan New Delhi	403	175	578	376	163	539	341	153	494	0.933	0.931	0.933	0.907	0.939	0.917
28	Odisha	Board of Secondary Education, Odisha	264837	266538	531375	258263	261878	520141	252711	258101	510812	0.975	0.983	0.979	0.979	0.986	0.982
29	Punjab	Punjab School Education Board	161557	138336	299893	158423	136580	295003	151074	133526	284600	0.981	0.987	0.984	0.954	0.978	0.965
30	Rajasthan	Board of Secondary Education, Rajasthan	575397	490868	1066265	559766	482934	1042700	501932	440728	942660	0.973	0.984	0.978	0.897	0.913	0.904
31		Banasthali Vidyapith, Rajasthan	30	460	490	30	458	488	30	451	481	1.000	0.996	0.996	1.000	0.985	0.986
32	Tamil Nadu	State Board of School Education Tamil Nadu	474674	463611	938285	459303	455017	914320	404904	430710	835614	0.968	0.981	0.974	0.882	0.947	0.914
33	Telangana	Directorate of Government Examination, Telangana	249690	244814	494504	248348	243514	491862	208153	214642	422795	0.995	0.995	0.995	0.838	0.881	0.860
34	Tripura	Tripura Board of Secondary Education	17797	20133	37930	17797	20133	37930	16383	18652	35035	1.000	1.000	1.000	0.921	0.926	0.924

								Number o	f Students					Rat	tios		
Sl. No.	State	Name of the Board		Registered gular +Priv		(Re	Appeared gular +Priv			assed Annu ing supplei		Appear Registe +Privat	red (Reg	ular		to Appe ar +Priva	
			Boys	Girls	Total	Boys	Girls	Total	Boys	Girls	Total	Boys	Girls	Total	Boys	Girls	Total
35		Madhyamik Shiksha Parishad Uttar Pradesh	1695755	1416953	3112708	1519650	1340613	2860263	1317313	1251714	2569027	0.896	0.946	0.919	0.867	0.934	0.898
36	Uttar Pradesh	Aligarh Muslim University Board of Secondary & Sr. Secondary Education	837	669	1506	837	669	1506	795	641	1436	1.000	1.000	1.000	0.950	0.958	0.954
37		U.P. Dayalbag Education Institute	97	143	240	96	143	239	92	142	234	0.990	1.000	0.996	0.958	0.993	0.979
38		UP Board of Secondary Sanskrit Education	13420	5025	18445	13420	5025	18445	10254	3919	14173	1.000	1.000	1.000	0.764	0.780	0.768
39	Httawalthawd	Uttarakhand Board of School Education	67364	64750	132114	64611	63233	127844	57803	59890	117693	0.959	0.977	0.968	0.895	0.947	0.921
40	Uttarakhand	Uttarakhand Sanskrit Shiksha Parishad	578	56	634	578	56	634	521	47	568	1.000	1.000	1.000	0.901	0.839	0.896
41	MD	West Bengal Board of Secondary Education	310283	386929	697212	306253	376068	682321	269931	295497	565428	0.987	0.972	0.979	0.881	0.786	0.829
42	West Bengal	West Bengal Board of Madrasah Education	17575	31963	49538	16677	30176	46853	15200	25700	40900	0.949	0.944	0.946	0.911	0.852	0.873
	·	Total	9985750	9095657	19081407	9642045	8886097	18528142	8035879	7699243	15735122	0.966	0.977	0.971	0.833	0.866	0.849

Table 6.4: Ratio Table for Appeared to Registered & Passed to Appeared Ratios at Higher Secondary level Exam Board, Year, 2023 - Over ALL Management wise - ALL Categories

								Number o	f Students					Rat	tios		
SI. No	State	Name of the Board	(Reg	Registered gular +Priv	vate)	`	Appeared gular +Priv	vate)	su	Annual (i	ary)	(Reg	red to Reg gular +Pri	vate)	(Reg	ed to Appe gular +Priv	rate)
		C . ID I C	Boys	Girls	Total	Boys	Girls	Total	Boys	Girls	Total	Boys	Girls	Total	Boys	Girls	Total
1		Central Board of Secondary Education, New Delhi	938200	742056	1680256	924739	735772	1660511	782952	667223	1450175	0.986	0.992	0.988	0.847	0.907	0.873
2	Central	Council for the Indian School Certificate Examinations, New Delhi	52299	46915	99214	51781	46724	98505	49689	45801	95490	0.990	0.996	0.993	0.960	0.980	0.969
3	Andhra Pradesh	Andhra Pradesh, Board of Intermediate Education	259598	260223	519821	259598	260223	519821	179892	202167	382059	1.000	1.000	1.000	0.693	0.777	0.735
4	Assam	Assam Higher Secondary Education Council	153912	174119	328031	153912	174119	328031	108921	129919	238840	1.000	1.000	1.000	0.708	0.746	0.728
5	Dile are	Bihar School Examination Board, Patna	664686	627570	1292256	610651	588995	1199646	511390	512129	1023519	0.919	0.939	0.928	0.837	0.869	0.853
6	- Bihar	Bihar State Madrasa Education Board, Vidyapati Marg, Patna	11684	26037	37721	10700	24679	35379	10536	24388	34924	0.916	0.948	0.938	0.985	0.988	0.987
7		Chhattisgarh Board of Secondary Education	146693	181428	328121	143722	179594	323316	112279	153966	266245	0.980	0.990	0.985	0.781	0.857	0.823
8	Chhattisgarh	Chhattisgarh Madarsa Board, Raipur	60	45	105	55	42	97	49	42	91	0.917	0.933	0.924	0.891	1.000	0.938
9		Chhattisgarh Sanskrit Vidya Mandalam, Raipur	452	318	770	440	310	750	429	309	738	0.973	0.975	0.974	0.975	0.997	0.984

						Number of Students								Ra	tios		
Sl. No	State	Name of the Board		Registered gular +Priv Girls		(Re	Appeared gular +Priv Girls			l Annual (in			red to Regular +Pri			ed to Appo gular +Priv Girls	
		Goa Board of	Doys	ullis	Total	Боуз	UIIIS	Total	Боуз	uli is	Total	Doys	UIIIS	Total	Doys	GIIIS	Total
	Goa	Secondary & Higher										0.997	0.997	0.997	0.943	0.956	0.950
10	doa	Secondary Education	9992	9947	19939	9961	9917	19878	9396	9479	18875	0.557	0.557	0.777	0.743	0.750	0.730
10		Gujarat Secondary &	3332	3347	13333	3301	3317	13076	3330	3473	10075						
	Gujarat	Higher Secondary										0.993	0.992	0.993	0.688	0.797	0.738
11	dujarat	Education Board	336049	288338	624387	333628	286112	619740	229475	228089	457564	0.773	0.772	0.773	0.000	0.7 77	0.730
11		Board of School	330043	200330	024367	333028	200112	013740	223473	220003	437304						
12	Haryana	Education Haryana	134089	127141	261230	132889	126340	259229	82757	93460	176217	0.991	0.994	0.992	0.623	0.740	0.680
12		Himachal Pradesh	134003	12/141	201230	132003	120340	233223	02737	33400	170217						
	Himachal	Board of School										0.996	0.998	0.997	0.768	0.834	0.800
13	Pradesh	Education	54330	49602	103932	54124	49478	103602	41576	41284	82860	0.550	0.770	0.557	0.700	0.054	0.000
13		Jammu and Kashmir	34330	43002	103332	34124	43476	103002	41370	41204	82800						
	Jammu and	Board of School										1.000	1.000	1.000	0.560	0.639	0.597
14	Kashmir	Education	96154	83627	179781	96154	83627	179781	53837	53453	107290	1.000	1.000	1.000	0.500	0.057	0.577
17		Jharkhand Academic	30134	03027	173701	30134	03027	173701	33037	33433	107230						
15	Jharkhand	Council, Ranchi	179836	190178	370014	152355	167152	319507	139390	157190	296580	0.847	0.879	0.863	0.915	0.940	0.928
13		Karnataka School	173030	130170	370011	132333	107132	313307	133330	137130	230300						
	Karnataka	Examination and										0.955	0.968	0.962	0.792	0.874	0.834
16	Rainataka	Assessment Board	320983	336345	657328	306572	325602	632174	242818	284469	527287	0.700	0.500	0.702	0.752	0.071	0.001
10		Kerala Higher	320303	330313	037320	300372	323002	032171	212010	201103	32,20,						
17		Secondary Board	206686	209491	416177	204196	208471	412667	158581	189325	347906	0.988	0.995	0.992	0.777	0.908	0.843
1,	Kerala	State Board of	20000	200 102	.101//	20.250	200172	112007	155551	105010	3.7300						
	1101 010	Vocational Higher										0.991	0.995	0.993	0.717	0.854	0.769
18		Secondary, Kerala	18860	11433	30293	18699	11371	30070	13401	9716	23117	0.551	0.550	0.550	0.7.27	0.001	0.707
		Board of Secondary						222.0		2.20							
		Education Madhya										0.980	0.988	0.984	0.563	0.649	0.603
19		Pradesh, Bhopal	454320	403239	857559	445370	398277	843647	250615	258379	508994	0.700	0.500	".,"	0.000	""	0.000
	Madhya	Maharshi Patanjali			22.000		2232	2.00.7			2 3 3 3 3 1						
	Pradesh	Sanskrit Sansthan,															
		Bhopal (Madhya										0.893	0.860	0.883	0.808	0.828	0.814
20		Pradesh)	2470	1154	3624	2206	993	3199	1783	822	2605						
	l	11446511)	2170	1154	3024	2200	333	3133	1,00	ULL	2003	<u> </u>	<u> </u>	<u> </u>			<u> </u>

								Number o	f Students					Ra	tios		
Sl. No	State	Name of the Board		Registered gular +Priv Girls		(Re	Appeared gular +Priv Girls			l Annual (in	U		red to Reg gular +Priv Girls	•		ed to Appe gular +Priv Girls	
21	Maharasht ra	Maharashtra State Board of Secondary & Higher Secondary Education	792198	663803	1456001	785360	658711	1444071	692816	613383	1306199	0.991	0.992	0.992	0.882	0.931	0.905
22	Manipur	Council of Higher Secondary Education, Manipur	19877	19324	39201	18063	18145	36208	15949	16113	32062	0.909	0.939	0.924	0.883	0.888	0.885
23	Meghalaya	Meghalaya Board of School Education	13264	18738	32002	12974	18489	31463	9826	15375	25201	0.978	0.987	0.983	0.757	0.832	0.801
24	Mizoram	Mizoram Board of School Education	6525	7851	14376	6386	7705	14091	5102	5986	11088	0.979	0.981	0.980	0.799	0.777	0.787
25	Nagaland	Nagaland Board of School Education	7756	8544	16300	7611	8471	16082	6044	7384	13428	0.981	0.991	0.987	0.794	0.872	0.835
26	New Delhi	Rashtriya Sanskrit Sansthan New Delhi	1069	473	1542	1017	451	1468	943	431	1374	0.951	0.953	0.952	0.927	0.956	0.936
27	Odisha	Council of Higher Secondary Education, Odisha	173512	184268	357780	170869	182428	353297	128476	155727	284203	0.985	0.990	0.987	0.752	0.854	0.804
28	Punjab	Punjab School Education Board	164102	135940	300042	161870	134814	296684	146221	128365	274586	0.986	0.992	0.989	0.903	0.952	0.926
29	Rajasthan	Board of Secondary Education, Rajasthan Banasthali Vidyapith,	565328	463713	1029041	554784	459094	1013878	510239	434906	945145	0.981	0.990	0.985	0.920	0.947	0.932
30		Rajasthan#	9	750	759	9	750	759	9	739	748	1.000	1.000	1.000	1.000	0.985	0.986
31	Tamil Nadu	State Board of School Education Tamil Nadu	410132	441166	851298	382371	421014	803385	349697	405754	755451	0.932	0.954	0.944	0.915	0.964	0.940
32	Telangana	Telangana State Board of Intermediate Education	238115	231663	469778	238115	231663	469778	169149	192600	361749	1.000	1.000	1.000	0.710	0.831	0.770
33	Tripura	Tripura Board of Secondary Education	15592	17860	33452	15592	17860	33452	14402	16812	31214	1.000	1.000	1.000	0.924	0.941	0.933

								Number o	f Students					Ra	tios		
Sl. No	State	Name of the Board		Registered gular +Priv		(Re	Appeared gular +Pri			l Annual (i ipplement			red to Reg gular +Pri	-		ed to Appe Jular +Priv	
			Boys	Girls	Total	Boys	Girls	Total	Boys	Girls	Total	Boys	Girls	Total	Boys	Girls	Total
34		Madhyamik Shiksha Parishad Uttar Pradesh	1447131	1151292	2598423	1319882	1103020	2422902	912897	921231	1834128	0.912	0.958	0.932	0.692	0.835	0.757
35	Uttar Pradesh	Aligarh Muslim University Board of Secondary & Sr. Secondary Education	1576	1225	2801	1576	1225	2801	1536	1210	2746	1.000	1.000	1.000	0.975	0.988	0.980
36	Tradesii	U.P. Dayalbag Education Institute	124	194	318	124	194	318	124	194	318	1.000	1.000	1.000	1.000	1.000	1.000
37		UP Board of Secondary Sanskrit Education	11555	4154	15709	11555	4154	15709	9055	3296	12351	1.000	1.000	1.000	0.784	0.793	0.786
38	Uttarakhand	Uttarakhand Board of School Education	64275	63049	127324	62070	61875	123945	52047	55274	107321	0.966	0.981	0.973	0.839	0.893	0.866
39	Juaraknanu	Uttarakhand Sanskrit Shiksha Parishad	871	74	945	870	74	944	769	55	824	0.999	1.000	0.999	0.884	0.743	0.873
40	West	West Bengal council of Higher Secondary Education	363174	489875	853049	355086	470092	825178	326435	411769	738204	0.978	0.960	0.967	0.919	0.876	0.895
41	Bengal	West Bengal Board of Madrasah Education	3105	3562	6667	2851	2977	5828	2737	2575	5312	0.918	0.836	0.874	0.960	0.865	0.911
		Total	8340643	7676724	16017367	8020787	7481004	15501791	6334239	6450789	12785028	0.962	0.975	0.968	0.790	0.862	0.825

Section A **Examination Result 2023** For Secondary Level

				Tak	olo 1. Evo			ECONDARY E Over ALL			o - All Cat	egories	2	
				Ial	ne 1- Exai	IIIIIativii		umber of St		Hent wis	e - All Cal	egorie:	<u> </u>	
Sl. No.	State	Name of the Board	(Re	Registered		(Re	Appeared				Passed			
			Boys	Girls	Total	Boys	Girls	Total	Bovs	nual (inclu Girls	ding Total	Pas Bovs	s Percenta Girls	rge Total
1		Central Board of Secondary Education, New Delhi	1245604	938513	2184117	1233715	932090	2165805	1138293	878486	2016779	92.27	94.25	93.12
1	Central	•	1243004	930313	2104117	1233/13	932090	2103003	1130293	0/0400	2010//9	92.27	94.23	93.12
2		Council for the Indian School Certificate Examinations,New Delhi	128746	109752	238498	128131	109500	237631	126476	108641	235117	98.71	99.22	98.94
3	Andhra Pradesh	Andhra Pradesh, Board of Secondary Education	434960	386360	821320	429435	381789	811224	279614	276178	555792	65.11	72.34	68.51
4	Assam	Board of Secondary Education, Assam	194063	228140	422203	190765	224559	415324	150680	171730	322410	78.99	76.47	77.63
5		Bihar School Examination Board, Patna	806201	831215	1637416	806201	831215	1637416	661892	644046	1305938	82.10	77.48	79.76
6	Bihar	Bihar Sanskrit Shiksha Board, Patna	8775	9397	18172	8234	8738	16972	6519	7321	13840	79.17	83.78	81.55
7		Bihar State Madrasa Education Board, Vidyapati Marg, Patna	19600	38764	58364	17197	36349	53546	16934	35972	52906	98.47	98.96	98.80
8	,	Chhattisgarh Board of Secondary Education	157466	180103	337569	152653	177726	330379	110360	144063	254423	72.29	81.06	77.01
9	Chhattisgarh	Chhattisgarh Madarsa Board, Raipur	96	74	170	83	71	154	79	71	150	95.18	100.00	97.40
10		Chhatisgarh Sanskriti Vidya Mandalam, Raipur	362	289	651	348	279	627	343	279	622	98.56	100.00	99.20
11	Goa	Goa Board of Secondary & Higher Secondary Education	10520	10152	20672	10498	10127	20625	9908	9708	19616	94.38	95.86	95.11
12	Gujarat	Gujarat Secondary & Higher Secondary Education Board	467131	391892	859023	460380	382298	842678	253727	249763	503490	55.11	65.33	59.75
13	Haryana	Board of School Education Haryana	154002	140339	294341	149552	137025	286577	93838	97179	191017	62.75	70.92	66.65
14	Himachal Pradesh	Himachal Pradesh Board of School Education	46886	43753	90639	46696	43610	90306	41047	40168	81215	87.90	92.11	89.93
15	Jammu and Kashmir	Jammu and Kashmir Board of School Education	77420	71281	148701	77420	71281	148701	60701	58313	119014	78.40	81.81	80.04
16	Jharkhand	Jharkhand Academic Council, Ranchi	231105	252237	483342	198149	219303	417452	189569	210520	400089	95.67	96.00	95.84
17	Karnataka	Karnataka School Examination And Assessment Board	518938	465027	983965	497102	449780	946882	370640	379317	749957	74.56	84.33	79.20
18	Kerala	Kerala Board For Public Examination	213798	205570	419368	213703	205505	419208	213461	205366	418827	99.89	99.93	99.91
19	Madhya Pradesh	Board of Secondary Education Madhya Pradesh, Bhopal	510983	454753	965736	498313	448684	946997	299235	305199	604434	60.05	68.02	63.83
20	Maunya Fraucsii	Maharshi Patanjali Sanskrit Sansthan,Bhopal(Madhya Pradesh)	2496	953	3449	2391	924	3315	1691	653	2344	70.72	70.67	70.71
21	Maharashtra	Maharashtra State Board of Secondary & Higher Secondary Education	844473	732734	1577207	836488	727137	1563625	762865	694347	1457212	91.20	95.49	93.19

						RES	SULTS OF SE	CONDARY E	XAMINATIO	DN- 2023				
				Tal	ole 1- Exa	mination		Over ALL umber of St		nent wis	e - All Cat	tegories	S	
Sl. No.	State	Name of the Board			<u> </u>				uuents			•		
			(Re	Registered gular +Priv		(Re	Appeared gular +Priv				Passed			
			Bovs	Girls	Total	Bovs	Girls	Total	Bovs	nual (inclu Girls	ding Total	Pas Bovs	s Percenta Girls	ige Total
22	Manipur	Board of Secondary Education, Manipur	18882	19245	38127	18721	19149	37870	15592	15745	31337	83.29	82.22	82.75
23	Meghalaya	Meghalaya Board of School Education	22495	30205	52700	21794	29486	51280	11115	15518	26633	51.00	52.63	51.94
24	Mizoram	Mizoram Board of School Education	8762	9946	18708	8451	9651	18102	6085	6796	12881	72.00	70.42	71.16
25	Nagaland	Nagaland Board of School Education	11692	13540	25232	11197	13161	24358	7778	9351	17129	69.47	71.05	70.32
26	New Delhi	Rashtriya Sanskrit Sansthan New delhi	403	175	578	376	163	539	341	153	494	90.69	93.87	91.65
27	Odisha	Board of Secondary Education, Odisha	264837	266538	531375	258263	261878	520141	252711	258101	510812	97.85	98.56	98.21
28	Punjab	Punjab School Education Board	161557	138336	299893	158423	136580	295003	151074	133526	284600	95.36	97.76	96.47
29	Rajasthan	Board of Secondary Education, Rajasthan	575397	490868	1066265	559766	482934	1042700	501932	440728	942660	89.67	91.26	90.41
30	Rajastilali	Banasthali Vidyapith , Rajasthan#	30	460	490	30	458	488	30	451	481	100.00	98.47	98.57
31	Tamil Nadu	State Board of School Educaiton Tamil Nadu	474674	463611	938285	459303	455017	914320	404904	430710	835614	88.16	94.66	91.39
32	Telangana	Directorate of Government Examination, Telangana	249690	244814	494504	248348	243514	491862	208153	214642	422795	83.82	88.14	85.96
33	Tripura	Tripura Board of Secondary Education **	17797	20133	37930	17797	20133	37930	16383	18652	35035	92.05	92.64	92.37
34		Madhyamik Shiksha Parishad Uttar Pradesh	1695755	1416953	3112708	1519650	1340613	2860263	1317313	1251714	2569027	86.69	93.37	89.82
35	Uttar Pradesh	Aligarh Muslim University Board of Secondary & Sr.Secondary Education	837	669	1506	837	669	1506	795	641	1436	94.98	95.81	95.35
36		U.P. Dayalbag Education Institute	97	143	240	96	143	239	92	142	234	95.83	99.30	97.91
37		UP Board of Secondary Sanskrit Education	13420	5025	18445	13420	5025	18445	10254	3919	14173	76.41	77.99	76.84
38	Uttarakhand	Uttarakhand Board of School Education	67364	64750	132114	64611	63233	127844	57803	59890	117693	89.46	94.71	92.06
39	Ottai akiiailu	Uttarakhand Sanskriti Shiksha Parishad	578	56	634	578	56	634	521	47	568	90.14	83.93	89.59
40	West Dong-1	West Bengal Board of Secondary Education	310283	386929	697212	306253	376068	682321	269931	295497	565428	88.14	78.58	82.87
41	West Bengal	West Bengal Board of Madrasah Education ##	17575	31963	49538	16677	30176	46853	15200	25700	40900	91.14	85.17	87.29
		9985750	9095657	19081407	9642045	8886097	18528142	8035879	7699243	15735122	83.34	86.64	84.93	

Note ** Registered candidates are not provided , Hence Apppeared candidates are treated as Registered ## Figures pertains to 'ALIM' and 'High Madarsa' as both are equivalent to High School Examination. # The Institute is mainly meant for Women, Boys enrolment pertains to wards of the staff.

							ONDARY EXAM				
				Table 2- E	xamination		Over ALL Manber of Stude		wise - All	Categories	
Sl. No.	State	Name of the Board	Total Nun	nber of Studen	ts Passed	Out of the T	Cotal, Number of Students Stud	of Students		e of Students p marks 60% & above	assed with
			Boys	Girls	Total	Boys	Girls	Total	Boys	Girls	Total
1	0 1	Central Board of Secondary Education, New Delhi	1138293	878486	2016779	723031	634109	1357140	63.52	72.18	67.29
2	Central	Council for the Indian School Certificate Examinations,New Delhi	126476	108641	235117	111613	101342	212955	88.25	93.28	90.57
3	Andhra Pradesh	Andhra Pradesh, Board of Secondary Education	279614	276178	555792	161064	183288	344352	57.60	66.37	61.96
4	Assam	Board of Secondary Education, Assam	150680	171730	322410	46494	48538	95032	30.86	28.26	29.48
5		Bihar School Examination Board, Patna	661892	644046	1305938	274087	200827	474914	41.41	31.18	36.37
6	Bihar	Bihar Sanskrit Shiksha Board, Patna	6519	7321	13840	2534	1942	4476	38.87	26.53	32.34
7	Dillai	Bihar State Madrasa Education Board, Vidyapati Marg, Patna	16934	35972	52906	5993	10800	16793	35.39	30.02	31.74
8		Chhattisgarh Board of Secondary Education	110360	144063	254423	42407	68033	110440	38.43	47.22	43.41
9	Chhattisgarh	Chhattisgarh Madarsa Board, Raipur	79	71	150	22	39	61	27.85	54.93	40.67
10	omatusgar n	Chhatisgarh Sanskriti Vidya Mandalam, Raipur	343	279	622	207	190	397	60.35	68.10	63.83
11	Goa	Goa Board of Secondary & Higher Secondary Education	9908	9708	19616	6442	7532	13974	65.02	77.59	71.24
12	Gujarat	Gujarat Secondary & Higher Secondary Education Board	253727	249763	503490	127112	143734	270846	50.10	57.55	53.79
13	Haryana	Board of School Education Haryana	93838	97179	191017	67890	79038	146928	72.35	81.33	76.92
14	Himachal Pradesh	Himachal Pradesh Board of School Education	41047	40168	81215	33161	35944	69105	80.79	89.48	85.09
15	Jammu and Kashmir	Jammu and Kashmir Board of School Education	60701	58313	119014	41990	43398	85388	69.18	74.42	71.75
16	Jharkhand	Jharkhand Academic Council, Ranchi	189569	210520	400089	129827	138315	268142	68.49	65.70	67.02
17	Karnataka	Karnataka School Examination And Assessment Board	370640	379317	749957	254647	308241	562888	68.70	81.26	75.06
18	Kerala	Kerala Board For Public Examination	213461	205366	418827	177629	188564	366193	83.21	91.82	87.43
19	Madhya Pradesh	Board of Secondary Education Madhya Pradesh, Bhopal	299235	305199	604434	161754	189232	350986	54.06	62.00	58.07
20	Maunya Frauesh	Maharshi Patanjali Sanskrit Sansthan,Bhopal(Madhya Pradesh)	1691	653	2344	1189	546	1735	70.31	83.61	74.02
21	Maharashtra	Maharashtra State Board of Secondary & Higher Secondary Education	762865	694347	1457212	495153	525201	1020354	64.91	75.64	70.02

				Table 2 E		ESULTS OF SEC				Catagories	
				Table 2- E	xammatio		nber of Stude		wise - All	categories	
Sl. No.	State	Name of the Board	Total Nun	nber of Studen	ts Passed	pa	otal, Number ssed with mar 60% & above		Percentage	e of Students p marks 60% & above	assed with
			Boys	Girls	Total	Boys	Girls	Total	Boys	Girls	Total
22	Manipur	Board of Secondary Education, Manipur	15592	15745	31337	10288	11102	21390	65.98	70.51	68.26
23	Meghalaya	Meghalaya Board of School Education	11115	15518	26633	2021	3036	5057	18.18	19.56	18.99
24	Mizoram	Mizoram Board of School Education	6085	6796	12881	2107	2684	4791	34.63	39.49	37.19
25	Nagaland	Nagaland Board of School Education	7778	9351	17129	4273	5640	9913	54.94	60.31	57.87
26	New Delhi	Rashtriya Sanskrit Sansthan New delhi	341	153	494	110	55	165	32.26	35.95	33.40
27	Odisha	Board of Secondary Education, Odisha	252711	258101	510812	105739	124921	230660	41.84	48.40	45.16
28	Punjab	Punjab School Education Board	151074	133526	284600	88248	103528	191776	58.41	77.53	67.38
29	Rajasthan	Board of Secondary Education, Rajasthan	501932	440728	942660	209540	212303	421843	41.75	48.17	44.75
30	Najastiiaii	Banasthali Vidyapith , Rajasthan#	30	451	481	15	312	327	50.00	69.18	67.98
31	Tamil Nadu	State Board of School Educaiton Tamil Nadu	404904	430710	835614	216278	301629	517907	53.41	70.03	61.98
32	Telangana	Directorate of Government Examination, Telangana	208153	214642	422795	194536	208692	403228	93.46	97.23	95.37
33	Tripura	Tripura Board of Secondary Education **	16383	18652	35035	3275	4300	7575	19.99	23.05	21.62
34		Madhyamik Shiksha Parishad Uttar Pradesh	1317313	1251714	2569027	844761	966157	1810918	64.13	77.19	70.49
35	Uttar Pradesh	Aligarh Muslim University Board of Secondary & Sr.Secondary Education	795	641	1436	556	476	1032	69.94	74.26	71.87
36		U.P. Dayalbag Education Institute	92	142	234	60	107	167	65.22	75.35	71.37
37		UP Board of Secondary Sanskrit Education	10254	3919	14173	9752	3814	13566	95.10	97.32	95.72
38	Uttarakhand	Uttarakhand Board of School Education	57803	59890	117693	16965	26935	43900	29.35	44.97	37.30
39	оцагакпапа	Uttarakhand Sanskriti Shiksha Parishad	521	47	568	159	10	169	30.52	21.28	29.75
40	W . P .	West Bengal Board of Secondary Education	269931	295497	565428	45525	40953	86478	16.87	13.86	15.29
41	West Bengal West Bengal Board of Madrasah Education ##		15200	25700	40900	2165	2605	4770	14.24	10.14	11.66
		Total	8035879	7699243	15735122	4620619	4928112	9548731	57.50	64.01	60.68

								ECONDARY						
					Table 3	- Examin		sults -Gov Jumber of S		t School -	· All Categ	ories		
Sl. No.	State	Name of the Board		Registered gular +Priva	ıte)	(Re	Appeared				Passe	ed		
					,			-		nual (includ			ss Percent	
			Boys	Girls	Total	Boys	Girls	Total	Boys	Girls	Total	Boys	Girls	Total
1	Central	Central Board of Secondary Education, New Delhi	165047	160929	325976	161742	158505	320247	126496	130915	257411	78.21	82.59	80.38
2	Central	Council for the Indian School Certificate Examinations,New Delhi	158	306	464	148	302	450	132	290	422	89.19	96.03	93.78
3	Andhra Pradesh	Andhra Pradesh, Board of Secondary Education	289202	275460	564662	284650	271649	556299	158696	178643	337339	55.75	65.76	60.64
4	Assam	Board of Secondary Education, Assam	106290	131258	237548	105146	129550	234696	81663	98326	179989	77.67	75.90	76.69
5		Bihar School Examination Board, Patna	740157	778618	1518775	740157	778618	1518775	606979	602408	1209387	82.01	77.37	79.63
6	Bihar	Bihar Sanskrit Shiksha Board, Patna												
7		Bihar State Madrasa Education Board, Vidyapati Marg, Patna												
8		Chhattisgarh Board of Secondary Education	122986	151023	274009	118854	148907	267761	86437	120163	206600	72.73	80.70	77.16
9	Chhattisgarh	Chhattisgarh Madarsa Board, Raipur												
10	g	Chhatisgarh Sanskriti Vidya Mandalam, Raipur	5	0	5	5	0	5	5	0	5	100.00		100.00
11	Goa	Goa Board of Secondary & Higher Secondary Education	848	891	1739	847	887	1734	818	851	1669	96.58	95.94	96.25
12	Gujarat	Gujarat Secondary & Higher Secondary Education Board	29116	32225	61341	28311	30976	59287	13548	19351	32899	47.85	62.47	55.49
13	Haryana	Board of School Education Haryana	76476	87370	163846	75874	86760	162634	39757	54344	94101	52.40	62.64	57.86
14	Himachal Pradesh	Himachal Pradesh Board of School Education	35121	34590	69711	34968	34464	69432	29709	31143	60852	84.96	90.36	87.64
15	Jammu and Kashmir	Jammu and Kashmir Board of School Education	44084	43991	88075	44084	43991	88075	30612	32645	63257	69.44	74.21	71.82
16	Jharkhand	Jharkhand Academic Council, Ranchi												
17	Karnataka	Karnataka School Examination And Assessment Board	217909	213342	431251	205586	203924	409510	146903	168199	315102	71.46	82.48	76.95
18	Kerala	Kerala Board For Public Examination	72032	68676	140708	71990	68640	140630	71871	68584	140455	99.83	99.92	99.88
19	Madhya Pradesh	Board of Secondary Education Madhya Pradesh, Bhopal	322903	326858	649761	313328	322131	635459	178349	209113	387462	56.92	64.92	60.97
20	maunya riauesh	Maharshi Patanjali Sanskrit Sansthan,Bhopal(Madhya Pradesh)	247	92	339	240	91	331	106	38	144	44.17	41.76	43.50
21	Maharashtra	Maharashtra State Board of Secondary & Higher Secondary Education	50051	50470	100521	49211	49860	99071	42039	45926	87965	85.43	92.11	88.79

							ESULTS OF S							
					Table 3	- Examin		sults -Gov lumber of		t School -	All Categ	ories		
Sl. No.	State	Name of the Board					- N	umber of	Students					
31. 140.	State	Nume of the Board		Registered		(D)	Appeared				Passe	ed		
			(ке	gular +Priva	itej	(Re	gular +Priva	atej	Anı	nual (includ	ing	Pas	s Percent	age
			Boys	Girls	Total	Boys	Girls	Total	Boys	Girls	Total	Boys	Girls	Total
22	Manipur	Board of Secondary Education, Manipur	3942	4238	8180	3878	4187	8065	2632	2764	5396	67.87	66.01	66.91
23	Meghalaya	Meghalaya Board of School Education												
24	Mizoram	Mizoram Board of School Education	3161	3719	6880	3006	3573	6579	1761	2037	3798	58.58	57.01	57.73
25	Nagaland	Nagaland Board of School Education	3266	4644	7910	3057	4452	7509	1160	1790	2950	37.95	40.21	39.29
26	New Delhi	Rashtriya Sanskrit Sansthan New delhi												
27	Odisha	Board of Secondary Education, Odisha	165687	167479	333166	161452	164741	326193	157760	162381	320141	97.71	98.57	98.14
28	Punjab	Punjab School Education Board	99231	92754	191985	98032	91764	189796	94551	90089	184640	96.45	98.17	97.28
29	Rajasthan	Board of Secondary Education, Rajasthan	300637	328409	629046	290300	322241	612541	254509	288636	543145	87.67	89.57	88.67
30		Banasthali Vidyapith , Rajasthan#												
31	Tamil Nadu	State Board of School Educaiton Tamil Nadu	224586	232370	456956	213753	225722	439475	176984	207341	384325	82.80	91.86	87.45
32	Telangana	Directorate of Government Examination, Telangana												
33	Tripura	Tripura Board of Secondary Education **	17797	20133	37930	17797	20133	37930	16383	18652	35035	92.05	92.64	92.37
34		Madhyamik Shiksha Parishad Uttar Pradesh	75285	107002	182287	71723	104132	175855	59137	94998	154135	82.45	91.23	87.65
35	Uttar Pradesh	Aligarh Muslim University Board of Secondary & Sr.Secondary Education												
36		U.P. Dayalbag Education Institute												
37		UP Board of Secondary Sanskrit Education	6	1	7	6	1	7	6	1	7	100.00	100.00	100.00
38	Uttarakhand	Uttarakhand Board of School Education	33520	38411	71931	32347	37558	69905	28539	35338	63877	88.23	94.09	91.38
39	Uttai akiiaiiU	Uttarakhand Sanskriti Shiksha Parishad	7	1	8	7	1	8	4	0	4	57.14	0.00	50.00
40	147 . D	West Bengal Board of Secondary Education												
41	West Bengal	West Bengal Board of Madrasah Education ##	31	19	50	31	19	50	31	19	50	100.00	100.00	100.00
		3199788	3355279	6555067	3130530	3307779	6438309	2407577	2664985	5072562	76.91	80.57	78.79	

Note ** Registered candidates are not provided, Hence Apppeared candidates are treated as Registered ## Figures pertains to 'ALIM' and 'High Madarsa' as both are equivalent to High School Examination. # The Institute is mainly meant for Women, Boys enrolment pertains to wards of the staff.

								INATION- 202			
				Table	4- Examin		ts - Governi nber of Stude	ment Schoo	ol - All Cate	gories	
Sl. No.	State	Name of the Board	Total Nun	nber of Studen	ts Passed	Out of the T	otal, Number of state	of Students		e of Students p marks 60% & above	assed with
			Boys	Girls	Total	Boys	Girls	Total	Boys	Girls	Total
1	C 1	Central Board of Secondary Education, New Delhi	126496	130915	257411	38544	48521	87065	30.47	37.06	33.82
2	Central	Council for the Indian School Certificate Examinations,New Delhi	132	290	422	99	243	342	75.00	83.79	81.04
3	Andhra Pradesh	Andhra Pradesh, Board of Secondary Education	158696	178643	337339	65463	97961	163424	41.25	54.84	48.45
4	Assam	Board of Secondary Education, Assam	81663	98326	179989	20061	22697	42758	24.57	23.08	23.76
5		Bihar School Examination Board, Patna	606979	602408	1209387	244625	185171	429796	40.30	30.74	35.54
6	Bihar	Bihar Sanskrit Shiksha Board, Patna									
7	Billar	Bihar State Madrasa Education Board, Vidyapati Marg, Patna									
8		Chhattisgarh Board of Secondary Education	86437	120163	206600	30014	52349	82363	34.72	43.56	39.87
9	Chhattisgarh	Chhattisgarh Madarsa Board, Raipur									
10	omatusgar n	Chhatisgarh Sanskriti Vidya Mandalam, Raipur	5	0	5	5	0	5	100.00		100.00
11	Goa	Goa Board of Secondary & Higher Secondary Education	818	851	1669	438	613	1051	53.55	72.03	62.97
12	Gujarat	Gujarat Secondary & Higher Secondary Education Board	13548	19351	32899	5249	9515	14764	38.74	49.17	44.88
13	Haryana	Board of School Education Haryana	39757	54344	94101	22255	39170	61425	55.98	72.08	65.28
14	Himachal Pradesh	Himachal Pradesh Board of School Education	29709	31143	60852	22524	27072	49596	75.82	86.93	81.50
15	Jammu and Kashmir	Jammu and Kashmir Board of School Education	30612	32645	63257	16720	19686	36406	54.62	60.30	57.55
16	Jharkhand	Jharkhand Academic Council, Ranchi									
17	Karnataka	Karnataka School Examination And Assessment Board	146903	168199	315102	95829	132512	228341	65.23	78.78	72.47
18	Kerala	Kerala Board For Public Examination	71871	68584	140455	56591	61126	117717	78.74	89.13	83.81
19	Madhya Pradesh	Board of Secondary Education Madhya Pradesh, Bhopal	178349	209113	387462	84155	116480	200635	47.19	55.70	51.78
20	maunya i rauesii	Maharshi Patanjali Sanskrit Sansthan,Bhopal(Madhya Pradesh)	106	38	144	14	23	37	13.21	60.53	25.69
21	Maharashtra	Maharashtra State Board of Secondary & Higher Secondary Education	42039	45926	87965	22118	29320	51438	52.61	63.84	58.48

				Table		ESULTS OF SEC				morios	
				Tabic	T- LAGIIIII		nber of Stude		n - All Gate	501103	
Sl. No.	State	Name of the Board	Total Nun	nber of Studen	ts Passed	pa	otal, Number o			of Students pa marks	assed with
			Boys	Girls	Total	Bovs	60% & above Girls	Total	Boys	60% & above Girls	Total
22	Manipur	Board of Secondary Education, Manipur	2632	2764	5396	1395	1478	2873	53.00	53.47	53.24
23	Meghalaya	Meghalaya Board of School Education									
24	Mizoram	Mizoram Board of School Education	1761	2037	3798	292	485	777	16.58	23.81	20.46
25	Nagaland	Nagaland Board of School Education	1160	1790	2950	285	467	752	24.57	26.09	25.49
26	New Delhi	Rashtriya Sanskrit Sansthan New delhi									
27	Odisha	Board of Secondary Education, Odisha	157760	162381	320141	62043	76199	138242	39.33	46.93	43.18
28	Punjab	Punjab School Education Board	94551	90089	184640	52693	69032	121725	55.73	76.63	65.93
29 30	Rajasthan	Board of Secondary Education, Rajasthan Banasthali Vidyapith , Rajasthan#	254509	288636	543145	73385	107634	181019	28.83	37.29	33.33
31	Tamil Nadu	State Board of School Educaiton Tamil Nadu	176984	207341	384325	69276	122150	191426	39.14	58.91	49.81
32	Telangana	Directorate of Government Examination, Telangana									
33	Tripura	Tripura Board of Secondary Education **	16383	18652	35035	3275	4300	7575	19.99	23.05	21.62
34		Madhyamik Shiksha Parishad Uttar Pradesh	59137	94998	154135	30370	61963	92333	51.36	65.23	59.90
35	Uttar Pradesh	Aligarh Muslim University Board of Secondary & Sr.Secondary Education									
36		U.P. Dayalbag Education Institute									
37		UP Board of Secondary Sanskrit Education	6	1	7	6	1	7	100.00	100.00	100.00
38	Uttarakhand	Uttarakhand Board of School Education	28539	35338	63877	7504	14899	22403	26.29	42.16	35.07
39	Uttaraknanu	Uttarakhand Sanskriti Shiksha Parishad	4	0	4	0	0	0	0.00		0.00
40	Most Deve-1	West Bengal Board of Secondary Education									
41	west Bengal	West Bengal Board of Madrasah Education ##		19	50	19	13	32	61.29	68.42	64.00
		Total	2407577	2664985	5072562	1025247	1301080	2326327	42.58	48.82	45.86

								SECONDARY						
				T	able 5 - E	xaminati				ided Scho	ol - All Ca	ategories	6	
Sl. No.	State	Name of the Board						Number of	Students			•		
				Registered gular +Priva	1		Appeared gular +Priva	ate)			Pass			
								1		nual (includ	_		s Percent	
			Boys	Girls	Total	Boys	Girls	Total	Boys	Girls	Total	Boys	Girls	Total
1	Central	Central Board of Secondary Education, New Delhi	9601	8531	18132	9489	8458	17947	7469	7171	14640	78.71	84.78	81.57
2	Central	Council for the Indian School Certificate Examinations,New Delhi	363	383	746	355	377	732	339	377	716	95.49	100.00	97.81
3	Andhra Pradesh	Andhra Pradesh, Board of Secondary Education	9321	10591	19912	9077	10370	19447	4640	6587	11227	51.12	63.52	57.73
4	Assam	Board of Secondary Education, Assam	46130	58348	104478	44566	56849	101415	32667	40327	72994	73.30	70.94	71.98
5		Bihar School Examination Board, Patna	66044	52597	118641	66044	52597	118641	54913	41638	96551	83.15	79.16	81.38
6	Bihar	Bihar Sanskrit Shiksha Board, Patna	8775	9397	18172	8234	8738	16972	6519	7321	13840	79.17	83.78	81.55
7		Bihar State Madrasa Education Board, Vidyapati Marg, Patna	8576	16374	24950	7560	15494	s	7424	15324	22748	98.20	98.90	#VALUE!
8		Chhattisgarh Board of Secondary Education												
9	Chhattisgarh	Chhattisgarh Madarsa Board, Raipur												
10		Chhatisgarh Sanskriti Vidya Mandalam, Raipur	65	45	110	59	45	104	58	45	103	98.31	100.00	99.04
11	Goa	Goa Board of Secondary & Higher Secondary Education	9511	9156	18667	9490	9136	18626	8973	8762	17735	94.55	95.91	95.22
12	Gujarat	Gujarat Secondary & Higher Secondary Education Board	285736	258895	544631	280746	251431	532177	132845	151187	284032	47.32	60.13	53.37
13	Haryana	Board of School Education Haryana												
14	Himachal Pradesh	Himachal Pradesh Board of School Education												
15	Jammu and Kashmir	Jammu and Kashmir Board of School Education												
16	Jharkhand	Jharkhand Academic Council, Ranchi												
17	Karnataka	Karnataka School Examination And Assessment Board	137044	125452	262496	130420	121397	251817	93456	100267	193723	71.66	82.59	76.93
18	Kerala	Kerala Board For Public Examination	127663	123905	251568	127615	123878	251493	127501	123797	251298	99.91	99.93	99.92
19	Madhya Pradesh	Board of Secondary Education Madhya Pradesh, Bhopal												
20	Maunya Fraucsii	Maharshi Patanjali Sanskrit Sansthan,Bhopal(Madhya Pradesh)												
21	Maharashtra	Maharashtra State Board of Secondary & Higher Secondary Education	560818	505068	1065886	555329	501209	1056538	504356	478554	982910	90.82	95.48	93.03

							ESULTS OF S							
				T	able 5 - E	xaminati		ts -Gover Jumber of		ded Scho	ol - All Ca	tegories		
Sl. No.	State	Name of the Board		Registered			Appeared	vuiliber of	Students		Pass	o.d		
				gular +Priv			Appeareu gular +Priva	ite)						
			Boys	Girls	Total	Bovs	Girls	Total	Bovs	ual (includ Girls	ing Total	Bovs Pas	s Percent Girls	age Total
22	Manipur	Board of Secondary Education, Manipur	757	713	1470	743	710	1453	612	573	1185	82.37	80.70	81.56
23	Meghalaya	Meghalaya Board of School Education												
24	Mizoram	Mizoram Board of School Education	1231	1570	2801	1168	1516	2684	841	1019	1860	72.00	67.22	69.30
25	Nagaland	Nagaland Board of School Education												
26	New Delhi	Rashtriya Sanskrit Sansthan New delhi												
27	Odisha	Board of Secondary Education, Odisha	82177	84190	166367	80266	82806	163072	78645	81610	160255	97.98	98.56	98.27
28	Punjab	Punjab School Education Board	12126	9324	21450	11836	9148	20984	10699	8696	19395	90.39	95.06	92.43
29 30	Rajasthan	Board of Secondary Education, Rajasthan Banasthali Vidyapith , Rajasthan#												
31	Tamil Nadu	State Board of School Educaiton Tamil Nadu	106577	115345	221922	102456	113609	216065	90020	109268	199288	87.86	96.18	92.24
32	Telangana	Directorate of Government Examination, Telangana												
33	Tripura	Tripura Board of Secondary Education **												
34		Madhyamik Shiksha Parishad Uttar Pradesh	500250	391858	892108	480950	382689	863639	405471	345954	751425	84.31	90.40	87.01
35	Uttar Pradesh	Aligarh Muslim University Board of Secondary & Sr.Secondary Education												
36		U.P. Dayalbag Education Institute	59	106	165	59	106	165	59	105	164	100.00	99.06	99.39
37		UP Board of Secondary Sanskrit Education	10368	3828	14196	10368	3828	14196	7961	3017	10978	76.78	78.81	77.33
38	Uttarakhand	Uttarakhand Board of School Education	13155	11918	25073	12631	11625	24256	11123	10968	22091	88.06	94.35	91.07
39	ottaraknanu	Uttarakhand Sanskriti Shiksha Parishad	505	51	556	505	51	556	459	43	502	90.89	84.31	90.29
40	West Dong-1	West Bengal Board of Secondary Education												
41	west Bengal	West Bengal West Bengal Board of Madrasah Education ##		31850	49091	16404	30085	46489	14955	25619	40574	91.17	85.16	87.28
		Total	2014093	1829495	3843588	1966370	1796152	3739468	1602005	1568229	3170234	81.47	87.31	84.78

Note ** Registered candidates are not provided, Hence Apppeared candidates are treated as Registered ## Figures pertains to 'ALIM' and 'High Madarsa' as both are equivalent to High School Examination.

The Institute is mainly meant for Women, Boys enrolment pertains to wards of the staff.

					RI	ESULTS OF SEC	ONDARY EXAM	INATION- 202	3		
				Table 6-	Examination			nt Aided Sch	100l - All Ca	tegories	
CL N	Ct t	No constitue Possel					nber of Stude			40.	
Sl. No.	State	Name of the Board	Tatal Name	ıber of Studen	4- Dd		otal, Number of ssed with mar		Percentage	e of Students pa marks	assed with
			I Otal Null	iber of Studen	is Passeu	pa	60% & above	KS		60% & above	
			Boys	Girls	Total	Boys	Girls	Total	Boys	Girls	Total
1		Central Board of Secondary Education, New Delhi	7469	7171	14640	3276	4087	7363	43.86		50.29
	Central	Council for the Indian School Certificate	, 10)	, 1, 1	11010	32,0	1007	7 5 6 5	15.66	30.77	
2		Examinations,New Delhi	339	377	716	254	345	599	74.93	91.51	83.66
3	Andhra Pradesh	Andhra Pradesh, Board of Secondary Education	4640	6587	11227	1836	3578	5414	39.57	54.32	48.22
4	Assam	Board of Secondary Education, Assam	32667	40327	72994	6806	7860	14666	20.83	19.49	20.09
5		Bihar School Examination Board, Patna	54913	41638	96551	29462	15656	45118	53.65	37.60	46.73
6	Bihar	Bihar Sanskrit Shiksha Board, Patna	6519	7321	13840	2534	1942	4476	38.87	26.53	32.34
7	Billar	Bihar State Madrasa Education Board, Vidyapati Marg, Patna	7424	15324	22748	2777	4862	7639	37.41	31.73	33.58
8		Chhattisgarh Board of Secondary Education									
9	Chhattisgarh	Chhattisgarh Madarsa Board, Raipur									
10	omatusgarn	Chhatisgarh Sanskriti Vidya Mandalam, Raipur	58	45	103	40	38	78	68.97	84.44	75.73
11	Goa	Goa Board of Secondary & Higher Secondary Education	8973	8762	17735	5935	6840	12775	66.14	78.06	72.03
12	Gujarat	Gujarat Secondary & Higher Secondary Education Board	132845	151187	284032	52560	76025	128585	39.56	50.29	45.27
13	Haryana	Board of School Education Haryana									
14	Himachal Pradesh	Himachal Pradesh Board of School Education									
15	Jammu and Kashmir	Jammu and Kashmir Board of School Education									
16	Jharkhand	Jharkhand Academic Council, Ranchi									
17	Karnataka	Karnataka School Examination And Assessment Board	93456	100267	193723	57420	77877	135297	61.44	77.67	69.84
18	Kerala	Kerala Board For Public Examination	127501	123797	251298	107632	114704	222336	84.42	92.65	88.48
19	Madhya Pradesh	Board of Secondary Education Madhya Pradesh, Bhopal									
20	Maunya i rauesii	Maharshi Patanjali Sanskrit Sansthan,Bhopal(Madhya Pradesh)									
21	Maharashtra	Maharashtra State Board of Secondary & Higher Secondary Education	504356	478554	982910	318318	361898	680216	63.11	75.62	69.20

					RI	ESULTS OF SEC	ONDARY EXAN	/INATION- 202	3		
				Table 6-	Examination		Governments	nt Aided Sch	<u>100l - All Ca</u>	tegories	
Sl. No.	State	Name of the Board	Total Nun	nber of Studen	ts Passed	Out of the T	Total, Number ssed with mar 60% & above	of Students		e of Students pa marks 60% & above	assed with
			Boys	Girls	Total	Boys	Girls	Total	Boys	Girls	Total
22	Manipur	Board of Secondary Education, Manipur	612	573	1185	368	387	755	60.13	67.54	63.71
23	Meghalaya	Meghalaya Board of School Education									
24	Mizoram	Mizoram Board of School Education	841	1019	1860	145	255	400	17.24	25.02	21.51
25	Nagaland	Nagaland Board of School Education									
26	New Delhi	Rashtriya Sanskrit Sansthan New delhi									
27	Odisha	Board of Secondary Education, Odisha	78645	81610	160255	32892	38806	71698	41.82	47.55	44.74
28	Punjab	Punjab School Education Board	10699	8696	19395	4500	5446	9946	42.06	62.63	51.28
29 30	Rajasthan	Board of Secondary Education, Rajasthan Banasthali Vidyapith , Rajasthan#									
31	Tamil Nadu	State Board of School Educaiton Tamil Nadu	90020	109268	199288	43647	78120	121767	48.49	71.49	61.10
32	Telangana	Directorate of Government Examination, Telangana									
33	Tripura	Tripura Board of Secondary Education **									
34		Madhyamik Shiksha Parishad Uttar Pradesh	405471	345954	751425	218382	230274	448656	53.86	66.56	59.71
35	Uttar Pradesh	Aligarh Muslim University Board of Secondary & Sr.Secondary Education									
36		U.P. Dayalbag Education Institute	59	105	164	43	88	131	72.88	83.81	79.88
37		UP Board of Secondary Sanskrit Education	7961	3017	10978	7573	2933	10506	95.13	97.22	95.70
38	Uttarakhand	Uttarakhand Board of School Education	11123	10968	22091	2599	4405	7004	23.37	40.16	31.71
39	Ottaraknand	Uttarakhand Sanskriti Shiksha Parishad	459	43	502	143	10	153	31.15	23.26	30.48
40	, , , , , , , , , , , , , , , , , , ,	West Bengal Board of Secondary Education									
41	West Bengal	West Bengal Board of Madrasah Education ##	14955	25619	40574	2130	2584	4714	14.24	10.09	11.62
		Total	1602005	1568229	3170234	901272	1039020	1940292	56.26	66.25	61.20

								ECONDARY						
				T	<u>able 7 - 1</u>	Examinat		ts -Privat umber of S		ed Schoo	l - All Cat	egories		
Sl. No.	State	Name of the Board		Registered gular +Priva	nte)		Appeared				Passe			
				Girls			Girls	-	Anı Bovs	nual (includ Girls	ing Total	Pas Bovs	s Percent Girls	
			Boys		Total	Boys		Total	,			, i		Total
1	Central	Central Board of Secondary Education, New Delhi	983582	697543	1681125	975805	694034	1669839	920062	670723	1590785	94.29	96.64	95.27
2	Central	Council for the Indian School Certificate Examinations,New Delhi	128225	109063	237288	127628	108821	236449	126005	107974	233979	98.73	99.22	98.96
3	Andhra Pradesh	Andhra Pradesh, Board of Secondary Education	136437	100309	236746	135708	99770	235478	116278	90948	207226	85.68	91.16	88.00
4		Board of Secondary Education, Assam	41643	38534	80177	41053	38160	79213	36350	33077	69427	88.54	86.68	87.65
5		Bihar School Examination Board, Patna												
6	Bihar	Bihar Sanskrit Shiksha Board, Patna												
7		Bihar State Madrasa Education Board, Vidyapati Marg, Patna	11024	22390	33414	9637	20855	30492	9510	20648	30158	98.68	99.01	98.90
8	1	Chhattisgarh Board of Secondary Education	34480	29080	63560	33799	28819	62618	23923	23900	47823	70.78	82.93	76.37
9	Chhattisgarh	Chhattisgarh Madarsa Board, Raipur												
10		Chhatisgarh Sanskriti Vidya Mandalam, Raipur	292	244	536	284	234	518	280	234	514	98.59	100.00	99.23
11	Goa	Goa Board of Secondary & Higher Secondary Education	75	85	160	75	84	159	75	84	159	100.00	100.00	100.00
12	Gujarat	Gujarat Secondary & Higher Secondary Education Board	151111	99361	250472	150180	98515	248695	106589	78280	184869	70.97	79.46	74.34
13	Haryana	Board of School Education Haryana	77526	52969	130495	73678	50265	123943	54081	42835	96916	73.40	85.22	78.19
14	Himachal Pradesh	Himachal Pradesh Board of School Education	11765	9163	20928	11728	9146	20874	11338	9025	20363	96.67	98.68	97.55
15	Jammu and Kashmir	Jammu and Kashmir Board of School Education	33336	27290	60626	33336	27290	60626	30089	25668	55757	90.26	94.06	91.97
16	Jharkhand	Jharkhand Academic Council, Ranchi												
17	I Karnataka	Karnataka School Examination And Assessment Board	163985	126233	290218	161096	124459	285555	130281	110851	241132	80.87	89.07	84.44
18	Kerala	Kerala Board For Public Examination	14103	12989	27092	14098	12987	27085	14089	12985	27074	99.94	99.98	99.96
19	Madhya Dradash	Board of Secondary Education Madhya Pradesh, Bhopal	188080	127895	315975	184985	126553	311538	120886	96086	216972	65.35	75.93	69.65
20	_	Maharshi Patanjali Sanskrit Sansthan,Bhopal(Madhya Pradesh)	2249	861	3110	2151	833	2984	1585	615	2200	73.69	73.83	73.73
21	I Maharachtra	Maharashtra State Board of Secondary & Higher Secondary Education	232387	176475	408862	230766	175362	406128	215379	169200	384579	93.33	96.49	94.69

						RE	SULTS OF S	ECONDARY	EXAMINAT	ION- 2023				
				T	able 7 - 1	Examinat				led Schoo	l - All Cat	egories		
Sl. No.	State	Name of the Board					N	umber of S	students					
31. 140.	State	Nume of the Board		Registered gular +Priva	, ta)	(Do	Appeared	,to)			Passe	d		
			(Re		itej	(Ke	gular +Priva	itej		nual (includ			s Percenta	<u> </u>
			Boys	Girls	Total	Boys	Girls	Total	Boys	Girls	Total	Boys	Girls	Total
22	Manipur	Board of Secondary Education, Manipur	14183	14294	28477	14100	14252	28352	12348	12408	24756	87.57	87.06	87.32
23	Meghalaya	Meghalaya Board of School Education												
24	Mizoram	Mizoram Board of School Education	3319	3383	6702	3251	3330	6581	2711	2785	5496	83.39	83.63	83.51
25	Nagaland	Nagaland Board of School Education	8426	8896	17322	8140	8709	16849	6618	7561	14179	81.30	86.82	84.15
26	New Delhi	Rashtriya Sanskrit Sansthan New delhi	403	175	578	376	163	539	341	153	494	90.69	93.87	91.65
27	Odisha	Board of Secondary Education, Odisha	16973	14869	31842	16545	14331	30876	16306	14110	30416	98.56	98.46	98.51
28	Punjab	Punjab School Education Board	48351	34574	82925	46947	34162	81109	44558	33392	77950	94.91	97.75	96.11
29	Rajasthan	Board of Secondary Education, Rajasthan	273588	161673	435261	268502	160015	428517	247137	151875	399012	92.04	94.91	93.11
30	Rajastilali	Banasthali Vidyapith , Rajasthan#	30	460	490	30	458	488	30	451	481	100.00	98.47	98.57
31	Tamil Nadu	State Board of School Educaiton Tamil Nadu	143511	115896	259407	143094	115686	258780	137900	114101	252001	96.37	98.63	97.38
32	Telangana	Directorate of Government Examination, Telangana												
33	Tripura	Tripura Board of Secondary Education **												
34		Madhyamik Shiksha Parishad Uttar Pradesh	1115470	916296	2031766	963145	852254	1815399	850202	809654	1659856	88.27	95.00	91.43
35	Uttar Pradesh	Aligarh Muslim University Board of Secondary & Sr.Secondary Education												
36		U.P. Dayalbag Education Institute	38	37	75	37	37	74	33	37	70	89.19	100.00	94.59
37		UP Board of Secondary Sanskrit Education	3046	1196	4242	3046	1196	4242	2287	901	3188	75.08	75.33	75.15
38	Uttarakhand	Uttarakhand Board of School Education	20689	14421	35110	19633	14050	33683	18141	13584	31725	92.40	96.68	94.19
39	Uttaraknanu	Uttarakhand Sanskriti Shiksha Parishad	66	4	70	66	4	70	58	4	62	87.88	100.00	88.57
40		West Bengal Board of Secondary Education												
41	West Bengal	West Bengal Board of Madrasah Education ##	303	94	397	242	72	314	214	62	276	88.43	86.11	87.90
		Total	3858696	2916752	6775448	3673161	2834906	6508067	3255684	2654211	5909895	88.63	93.63	90.81

Note ** Registered candidates are not provided, Hence Apppeared candidates are treated as Registered ## Figures pertains to 'ALIM' and 'High Madarsa' as both are equivalent to High School Examination. # The Institute is mainly meant for Women, Boys enrolment pertains to wards of the staff.

								INATION- 202			
					Table 8- Ex		Results - Pr mber of Stude	rivate Un-Ai	<u>ded School</u>		
Sl. No.	State	Name of the Board	Total Nun	nber of Studen	ts Passed	Out of the T	Total, Number assed with mar 60% & above	of Students	Percentage	e of Students pa marks 60% & above	assed with
			Boys	Girls	Total	Boys	Girls	Total	Boys	Girls	Total
1	C 1	Central Board of Secondary Education, New Delhi	920062	670723	1590785	622065	528178	1150243	67.61	78.75	72.31
2	Central	Council for the Indian School Certificate Examinations,New Delhi	126005	107974	233979	111260	100754	212014	88.30	93.31	90.61
3	Andhra Pradesh	Andhra Pradesh, Board of Secondary Education	116278	90948	207226	93765	81749	175514	80.64	89.89	84.70
4	Assam	Board of Secondary Education, Assam	36350	33077	69427	19627	17981	37608	53.99	54.36	54.17
5		Bihar School Examination Board, Patna									
6	Bihar	Bihar Sanskrit Shiksha Board, Patna									
7	Dillai	Bihar State Madrasa Education Board, Vidyapati Marg, Patna	9510	20648	30158	3216	5938	9154	33.82	28.76	30.35
8		Chhattisgarh Board of Secondary Education	23923	23900	47823	12393	15684	28077	51.80	65.62	58.71
9	Chhattisgarh	Chhattisgarh Madarsa Board, Raipur									
10	Cilliatusgai ii	Chhatisgarh Sanskriti Vidya Mandalam, Raipur	280	234	514	162	152	314	57.86	64.96	61.09
11	Goa	Goa Board of Secondary & Higher Secondary Education	75	84	159	66	77	143	88.00	91.67	89.94
12	Gujarat	Gujarat Secondary & Higher Secondary Education Board	106589	78280	184869	68910	57661	126571	64.65	73.66	68.47
13	Haryana	Board of School Education Haryana	54081	42835	96916	45635	39868	85503	84.38	93.07	88.22
14	Himachal Pradesh	Himachal Pradesh Board of School Education	11338	9025	20363	10637	8872	19509	93.82	98.30	95.81
15	Jammu and Kashmir	Jammu and Kashmir Board of School Education	30089	25668	55757	25270	23712	48982	83.98	92.38	87.85
16	Jharkhand	Jharkhand Academic Council, Ranchi									
17	Karnataka	Karnataka School Examination And Assessment Board	130281	110851	241132	101398	97852	199250	77.83	88.27	82.63
18	Kerala	Kerala Board For Public Examination	14089	12985	27074	13406	12734	26140	95.15	98.07	96.55
19	Madhya Pradesh	Board of Secondary Education Madhya Pradesh, Bhopal	120886	96086	216972	77599	72752	150351	64.19	75.72	69.30
20	Maunya Frauesh	Maharshi Patanjali Sanskrit Sansthan,Bhopal(Madhya Pradesh)	1585	615	2200	1175	523	1698	74.13	85.04	77.18
21	Maharashtra	Maharashtra State Board of Secondary & Higher Secondary Education	215379	169200	384579	154192	133575	287767	71.59	78.95	74.83

					RI	ESULTS OF SEC	ONDARY EXAM	MINATION- 202	3		
					Table 8- Ex			ivate Un-Ai	ded School		
							nber of Stude				
Sl. No.	State	Name of the Board	Total Nun	nber of Studen	ts Passed		Total, Number ssed with mar		Percentage	e of Students pa marks	assed with
							60% & above			60% & above	
			Boys	Girls	Total	Boys	Girls	Total	Boys	Girls	Total
22	Manipur	Board of Secondary Education, Manipur	12348	12408	24756	8525	9237	17762	69.04	74.44	71.75
23	Meghalaya	Meghalaya Board of School Education									
24	Mizoram	Mizoram Board of School Education	2711	2785	5496	1330	1454	2784	49.06	52.21	50.66
25	Nagaland	Nagaland Board of School Education	6618	7561	14179	3988	5173	9161	60.26	68.42	64.61
26	New Delhi	Rashtriya Sanskrit Sansthan New delhi	341	153	494	110	55	165	32.26	35.95	33.40
27	Odisha	Board of Secondary Education, Odisha	16306	14110	30416	10804	9916	20720	66.26	70.28	68.12
28	Punjab	Punjab School Education Board	44558	33392	77950	30544	28161	58705	68.55	84.33	75.31
29	Data ath an	Board of Secondary Education, Rajasthan	247137	151875	399012	136120	104638	240758	55.08	68.90	60.34
30	Rajasthan	Banasthali Vidyapith , Rajasthan#	30	451	481	15	312	327	50.00	69.18	67.98
31	Tamil Nadu	State Board of School Educaiton Tamil Nadu	137900	114101	252001	103355	101359	204714	74.95	88.83	81.24
32	Telangana	Directorate of Government Examination, Telangana									
33	Tripura	Tripura Board of Secondary Education **									
34		Madhyamik Shiksha Parishad Uttar Pradesh	850202	809654	1659856	595154	673474	1268628	70.00	83.18	76.43
35	Uttar Pradesh	Aligarh Muslim University Board of Secondary & Sr.Secondary Education									
36		U.P. Dayalbag Education Institute	33	37	70	17	19	36	51.52	51.35	51.43
37		UP Board of Secondary Sanskrit Education	2287	901	3188	2173	880	3053	95.02	97.67	95.77
38	Uttarakhand	Uttarakhand Board of School Education	18141	13584	31725	6862	7631	14493	37.83	56.18	45.68
39	Uttaraknanu	Uttarakhand Sanskriti Shiksha Parishad	58	4	62	16	0	16	27.59	0.00	25.81
40		West Bengal Board of Secondary Education									
41	West Bengal	West Bengal Board of Madrasah Education ##	214	62	276	16	8	24	7.48	12.90	8.70
		Total	3255684	2654211	5909895	2259805	2140379	4400184	69.41	80.64	74.45

					T		SULTS OF SI Examinati	on Resul	ts -Other		tegories			
Sl. No.	State	Name of the Board		Registered gular +Priva	nte)		Appeared gular +Priva	umber of S nte)		nual (includ	Passe		s Percenta	σo
			Boys	Girls	Total	Boys	Girls	Total	Boys	Girls	Total	Boys	Girls	Total
1		Central Board of Secondary Education, New Delhi	87374	71510	158884	86679	71093	157772	84266	69677	153943	97.22	98.01	97.57
2	Central	Council for the Indian School Certificate Examinations,New Delhi												
3	Andhra Pradesh	Andhra Pradesh, Board of Secondary Education												
4		Board of Secondary Education, Assam												
5		Bihar School Examination Board, Patna												
6	l Rihar	Bihar Sanskrit Shiksha Board, Patna												
7		Bihar State Madrasa Education Board, Vidyapati Marg, Patna												
8		Chhattisgarh Board of Secondary Education												
9	Chhattisgarh	Chhattisgarh Madarsa Board, Raipur												
10	l o	Chhatisgarh Sanskriti Vidya Mandalam, Raipur												
11	Goa	Goa Board of Secondary & Higher Secondary Education	86	20	106	86	20	106	42	11	53	48.84	55.00	50.00
12		Gujarat Secondary & Higher Secondary Education Board	1168	1411	2579	1143	1376	2519	745	945	1690	65.18	68.68	67.09
13	Haryana	Board of School Education Haryana												
14	Himachal Pradesh	Himachal Pradesh Board of School Education												
15	Jammu and Kashmir	Jammu and Kashmir Board of School Education												
16	ŕ	Jharkhand Academic Council, Ranchi												
17	l Karnataka	Karnataka School Examination And Assessment Board												
18	Kerala	Kerala Board For Public Examination												
19	Madhya Dradach	Board of Secondary Education Madhya Pradesh, Bhopal												
20		Maharshi Patanjali Sanskrit Sansthan,Bhopal(Madhya Pradesh)												
21		Maharashtra State Board of Secondary & Higher Secondary Education	1217	721	1938	1182	706	1888	1091	667	1758	92.30	94.48	93.11

							SULTS OF S							
					T	able 9 - E	<u>Xaminati</u> N	on Resul umber of S		s - All Cat	egories			
Sl. No.	State	Name of the Board		Registered			Appeared	uniber or s	ruuciits		Passe	.d		
				gular +Priva	te)		appeareu gular +Priva	ıte)						
			Boys	Girls	Total	Boys	Girls	Total	Bovs	ual (includ Girls	Total	Bovs	s Percenta Girls	ge Total
22	Manipur	Board of Secondary Education, Manipur				J						,		
23	Meghalaya	Meghalaya Board of School Education												
24	Mizoram	Mizoram Board of School Education	1051	1274	2325	1026	1232	2258	772	955	1727	75.24	77.52	76.48
25	Nagaland	Nagaland Board of School Education												
26	New Delhi	Rashtriya Sanskrit Sansthan New delhi												
27	Odisha	Board of Secondary Education, Odisha												
28	Punjab	Punjab School Education Board	1849	1684	3533	1608	1506	3114	1266	1349	2615	78.73	89.58	83.98
29 30	Rajasthan	Board of Secondary Education, Rajasthan Banasthali Vidyapith , Rajasthan#	1172	786	1958	964	678	1642	286	217	503	29.67	32.01	30.63
31	Tamil Nadu	State Board of School Educaiton Tamil Nadu												
32	Telangana	Directorate of Government Examination, Telangana												
33	Tripura	Tripura Board of Secondary Education **												
34		Madhyamik Shiksha Parishad Uttar Pradesh	4750	1797	6547	3832	1538	5370	2503	1108	3611	65.32	72.04	67.24
35	Uttar Pradesh	Aligarh Muslim University Board of Secondary & Sr.Secondary Education												
36		U.P. Dayalbag Education Institute												
37		UP Board of Secondary Sanskrit Education												
38	Uttarakhand	Uttarakhand Board of School Education												
39	Ottaraknanu	Uttarakhand Sanskriti Shiksha Parishad												
40	M D.	West Bengal Board of Secondary Education												
41	West Bengal	West Bengal West Bengal Board of Madrasah Education ##												
		Total	98667	79203	177870	96520	78149	174669	90971	74929	165900	94.25	95.88	94.98

Note ** Registered candidates are not provided, Hence Apppeared candidates are treated as Registered ## Figures pertains to 'ALIM' and 'High Madarsa' as both are equivalent to High School Examination. # The Institute is mainly meant for Women, Boys enrolment pertains to wards of the staff.

						ESULTS OF SEC					
					Table 10- 1		nber of Stude		Categories		
Sl. No.	State	Name of the Board	Total Nun	nber of Studen	ts Passed	pa	otal, Number ssed with mar 60% & above			e of Students p marks 60% & above	assed with
			Boys	Girls	Total	Boys	Girls	Total	Boys	Girls	Total
1	0 . 1	Central Board of Secondary Education, New Delhi	84266	69677	153943	59146	53323	112469	70.19	76.53	73.06
2	Central	Council for the Indian School Certificate Examinations,New Delhi									
3	Andhra Pradesh	Andhra Pradesh, Board of Secondary Education									
4	Assam	Board of Secondary Education, Assam									
5		Bihar School Examination Board, Patna									
6	Bihar	Bihar Sanskrit Shiksha Board, Patna									
7	2	Bihar State Madrasa Education Board, Vidyapati Marg, Patna									
8		Chhattisgarh Board of Secondary Education									
9	Chhattisgarh	Chhattisgarh Madarsa Board, Raipur									
10	omatusgar n	Chhatisgarh Sanskriti Vidya Mandalam, Raipur									
11	Goa	Goa Board of Secondary & Higher Secondary Education	42	11	53	3	2	5	7.14	18.18	9.43
12	Gujarat	Gujarat Secondary & Higher Secondary Education Board	745	945	1690	393	533	926	52.75	56.40	54.79
13	Haryana	Board of School Education Haryana									
14	Himachal Pradesh	Himachal Pradesh Board of School Education									
15	Jammu and Kashmir	Jammu and Kashmir Board of School Education									
16	Jharkhand	Jharkhand Academic Council, Ranchi									
17	Karnataka	Karnataka School Examination And Assessment Board									
18	Kerala	Kerala Board For Public Examination									
19	Madhya Pradesh	Board of Secondary Education Madhya Pradesh, Bhopal									
20	Mauriya Frauesii	Maharshi Patanjali Sanskrit Sansthan,Bhopal(Madhya Pradesh)									
21	Maharashtra	Maharashtra State Board of Secondary & Higher Secondary Education	1091	667	1758	525	408	933	48.12	61.17	53.07

						EXAMINATION	n Results - (Others - All			
Sl. No.	State	Name of the Board		iber of Studen		Out of the T pa	otal, Number of Stude otal, Number of Stude otal, Number of Stude otal otal otal otal otal otal otal otal	of Students ks		e of Students parants 60% & above	
22	Manipur	Board of Secondary Education, Manipur	Boys	Girls	Total	Boys	Girls	Total	Boys	Girls	Total
23	Meghalaya	Meghalaya Board of School Education									
24	Mizoram	Mizoram Board of School Education	772	955	1727	340	490	830	44.04	51.31	48.06
25	Nagaland	Nagaland Board of School Education									
26	New Delhi	Rashtriya Sanskrit Sansthan New delhi									
27	Odisha	Board of Secondary Education, Odisha									
28	Punjab	Punjab School Education Board	1266	1349	2615	511	889	1400	40.36	65.90	53.54
29 30	Rajasthan	Board of Secondary Education, Rajasthan Banasthali Vidyapith , Rajasthan#	286	217	503	35	31	66	12.24	14.29	13.12
31	Tamil Nadu	State Board of School Educaiton Tamil Nadu									
32	Telangana	Directorate of Government Examination, Telangana									
33	Tripura	Tripura Board of Secondary Education **									
34		Madhyamik Shiksha Parishad Uttar Pradesh	2503	1108	3611	855	446	1301	34.16	40.25	36.03
35	Uttar Pradesh	Aligarh Muslim University Board of Secondary & Sr.Secondary Education									
36		U.P. Dayalbag Education Institute									
37		UP Board of Secondary Sanskrit Education									
38	I later and a later and	Uttarakhand Board of School Education									
39	Uttarakhand	Uttarakhand Sanskriti Shiksha Parishad									
40		West Bengal Board of Secondary Education									
41	West Bengal	West Bengal Board of Madrasah Education ##									
		Total		74929	165900	61808	56122	117930	67.94	74.90	71.08

								CONDARY EX						
				Table	11- Exam	ination I		Over ALL I mber of Stu		ent wise -	Schedule	d Caste		
Sl. No.	State	Name of the Board	Registered		(Regular		Appeared	inder drace	acires .		Passed	 [
				+Private)		(Re	gular +Priv	ate)	Annual (inc	luding supp	lementary)	Pa	ss Percent	аде
			Boys	Girls	Total	Boys	Girls	Total	Boys	Girls	Total	Boys	Girls	Total
1	Central	Central Board of Secondary Education, New Delhi	114374	87383	201757	113072	86643	199715	100470	79325	179795	88.85	91.55	90.03
2	Central	Council for the Indian School Certificate Examinations,New Delhi	7771	6431	14202	7734	6415	14149	7592	6325	13917	98.16	98.60	98.36
3	Andhra Pradesh	Andhra Pradesh, Board of Secondary Education	95787	86464	182251	94172	85366	179538	51299	54519	105818	54.47	63.87	58.94
4	Assam	Assam Secondary Education Council	18477	21286	39763	18204	20955	39159	13357	14909	28266	73.37	71.15	72.18
5		Bihar School Examination Board, Patna	134947	139303	274250	142750	147312	290062	108925	99547	208472	76.30	67.58	71.87
6	Bihar	Bihar Sanskrit Shiksha Board	2135	2713	4848	1989	2491	4480	1641	2167	3808	82.50	86.99	85.00
7		Bihar State Madrasa Education Board, Patna	39	83	122	34	72	106	34	72	106	100.00	100.00	100.00
8		Chhattisgarh Board of Secondary Education	23042	26697	49739	22179	26189	48368	14359	19453	33812	64.74	74.28	69.91
9	Chhattisgarh	Chhattisgarh Madarsa Board, Raipur	1	0	1	1	0	1	1	0	1	100.00		100.00
10		Chhatisgarh Sanskriti Vidya Mandalam, Raipur	68	51	119	63	47	110	63	47	110	100.00	100.00	100.00
11	Goa	Goa Board of Secondary & Higher Secondary Education	129	138	267	129	138	267	118	135	253	91.47	97.83	94.76
12	Gujarat	Gujarat Secondary & Higher Secondary Education Board	33900	30990	64890	33517	30396	63913	18013	18913	36926	53.74	62.22	57.78
13	Haryana	Board of School Education Haryana	44181	45283	89464	42740	44119	86859	22428	26921	49349	52.48	61.02	56.82
14	Himachal Pradesh	H.P. Board of School Education	13969	13494	27463	13904	13435	27339	11683	11977	23660	84.03	89.15	86.54
15	Jammu and Kashmir	The Jammu & Kashmir State Board of School Education	7558	6745	14303	7558	6745	14303	5182	5015	10197	68.56	74.35	71.29
16	Jharkhand	Jharkhand Academic Council, Ranchi	9501	10245	19746	8270	8898	17168	7985	8554	16539	96.55	96.13	96.34
17	Karnataka	Karnataka Secondary Education Examination Board	111823	99704	211527	105283	95197	200480	71865	73888	145753	68.26	77.62	72.70
18	Kerala	Kerala Board of public Examinaton	20106	19381	39487	20085	19364	39449	20037	19326	39363	99.76	99.80	99.78
19		Board of Secondary Education, Madhya Pradesh	96581	83722	180303	93993	82375	176368	50087	49203	99290	53.29	59.73	56.30
20	Madhya Pradesh	Maharshi Patanjali Sanskrit Sansthan,Bhopal(Madhya Pradesh)	321	156	477	300	152	452	220	109	329	73.33	71.71	72.79

								CONDARY EX						
				Table	11- Exam	ination I		Over ALL I		ent wise -	Schedule	d Caste		
Sl. No.	State	Name of the Board							iuents					
	Suite		Registered	. Duimata)	(Regular	(De	Appeared				Passed			
				+Private)		(ке	gular +Priv	atej	Annual (inc	luding supp	lementary)	Pa	ss Percenta	age
			Boys	Girls	Total	Boys	Girls	Total	Boys	Girls	Total	Boys	Girls	Total
21	Maharashtra	Maharashtra State Board of Secondary & Higher Secondary Education	112612	101448	214060	111234	100503	211737	98094	94175	192269	88.19	93.70	90.81
22	Manipur	Board of Secondary Education, Manipur	851	936	1787	848	932	1780	752	831	1583	88.68	89.16	88.93
23	Meghalaya	Meghalaya Board of School Education	101	114	215	100	111	211	61	68	129	61.00	61.26	61.14
24	Mizoram	Mizoram Board of School Education	18	19	37	18	17	35	12	13	25	66.67	76.47	71.43
25	Nagaland	Nagaland Board of School Education	152	161	313	149	154	303	107	118	225	71.81	76.62	74.26
26	New Delhi	Rashtriya Sanskrit Sansthan New Delhi	40	52	92	33	47	80	27	42	69	81.82	89.36	86.25
27	Odisha	Board of Secondary Education, Odisha	51898	52283	104181	50023	50882	100905	48186	49518	97704	96.33	97.32	96.83
28	Punjab	Punjab School Education Board	71885	65056	136941	70470	64189	134659	66919	62711	129630	94.96	97.70	96.27
29	Rajasthan	Board of Secondary Education, Rajasthan	112345	98202	210547	108406	96132	204538	94681	85086	179767	87.34	88.51	87.89
30		Banasthali Vidyapith , Rajasthan	3	23	26	3	23	26	3	21	24	100.00	91.30	92.31
31	Tamil Nadu	State Board of School Educaiton Tamil Nadu	114619	114009	228628	109116	111100	220216	90114	101698	191812	82.59	91.54	87.10
32	Telangana	Telangana State Board of Secondary Education	43256	43586	86842	43025	43357	86382	34495	37349	71844	80.17	86.14	83.17
33	Tripura	Tripura Board of Secondary Education **	3830	4229	8059	3830	4229	8059	3520	3904	7424	91.91	92.31	92.12
34		Madhyamik Shiksha Parishad Uttar Pradesh	397669	339981	737650	356448	320330	676778	297335	289081	586416	83.42	90.24	86.65
35	Uttar Pradesh	Aligarh Muslim University Board of Secondary & Sr.Secondary Education	10	10	20	10	10	20	9	9	18	90.00	90.00	90.00
36	ottai i raacsii	U.P. Dayalbag Education Institute	14	23	37	14	23	37	14	22	36	100.00	95.65	97.30
37		UP Board of Secondary Sanskrit Education	1920	1008	2928	1920	1008	2928	1414	826	2240	73.65	81.94	76.50
38	Uttarakhand	Uttarakhand Board of School Education	19279	18563	37842	18257	18000	36257	15657	16582	32239	85.76	92.12	88.92
39	Ottai akiiailu	Uttarakhand Sanskriti Shiksha Parishad	26	19	45	26	19	45	16	16	32	61.54	84.21	71.11
40	West Pengel	West Bengal Board of Secondary Education	84356	101087	185443	83193	98598	181791	69966	73307	143273	84.10	74.35	78.81
41	41 West Bengal V	West Bengal Board of Madrasah Education	136	275	411	114	250	364	90	191	281	78.95	76.40	77.20
	Total		1749730	1621353	3371083	1683214	1586223	3269437	1326831	1305973	2632804	78.83	82.33	80.53

Note ** Registered candidates are not provided, Hence Apppeared candidates are treated as Registered

^{##} Figures pertains to 'ALIM' and 'High Madarsa' as both are equivalent to High School Examination.

[#] The Institute is mainly meant for Women, Boys enrolment pertains to wards of the staff.

					R	ESULTS OF SEC	ONDARY EXAM	INATION- 202	23		
			, , , , , , , , , , , , , , , , , , ,	Гable 12- Е	xamination				wise - Sche	duled Caste	
CI N	g	N CI D					nber of Stude				
Sl. No.	State	Name of the Board	T-4-1 N	. l 6 Ct d	t- D d		Total, Number		Percentage	of Students pa marks	issed with
			Total Null	nber of Studen	is Passeu	pa	ssed with mar	KS		60% & above	
			Boys	Girls	Total	Boys	Girls	Total	Boys	Girls	Total
1	_	Central Board of Secondary Education, New Delhi	100470	79325	179795	53492	47779	101271	53.24	60.23	56.33
2	- (entral	Council for the Indian School Certificate Examinations,New Delhi	7592	6325	13917	6371	5646	12017	83.92	89.26	86.35
3	Andhra Pradesh	Andhra Pradesh, Board of Secondary Education	51299	54519	105818	21968	29578	51546	42.82	54.25	48.71
4	Assam	Assam Secondary Education Council	13357	14909	28266	3289	3382	6671	24.62	22.68	23.60
5		Bihar School Examination Board, Patna	108925	99547	208472	36020	20885	56905	33.07	20.98	27.30
6	Bihar	Bihar Sanskrit Shiksha Board	1641	2167	3808	573	473	1046	34.92	21.83	27.47
7		Bihar State Madrasa Education Board, Patna	34	72	106	11	20	31	32.35	27.78	29.25
8		Chhattisgarh Board of Secondary Education	14359	19453	33812	5104	8494	13598	35.55	43.66	40.22
9	Chhattisgarh	Chhattisgarh Madarsa Board, Raipur	1	0	1	0	0	0	0.00		0.00
10		Chhatisgarh Sanskriti Vidya Mandalam, Raipur	63	47	110	35	25	60	55.56	53.19	54.55
11	Goa	Goa Board of Secondary & Higher Secondary Education	118	135	253	57	90	147	48.31	66.67	58.10
12	Gujarat	Gujarat Secondary & Higher Secondary Education Board	18013	18913	36926	8468	10457	18925	47.01	55.29	51.25
13	Haryana	Board of School Education Haryana	22428	26921	49349	13539	19324	32863	60.37	71.78	66.59
14	Himachal Pradesh	H.P. Board of School Education	11683	11977	23660	8865	10347	19212	75.88	86.39	81.20
15	Jammu and Kashmir	The Jammu & Kashmir State Board of School Education	5182	5015	10197	2888	3219	6107	55.73	64.19	59.89
16	Jharkhand	Jharkhand Academic Council, Ranchi	7985	8554	16539	5868	5605	11473	73.49	65.52	69.37
17	Karnataka	Karnataka Secondary Education Examination Board	71865	73888	145753	46357	55808	102165	64.51	75.53	70.09
18	Kerala	Kerala Board of public Examinaton	20037	19326	39363	13512	15792	29304	67.44	81.71	74.45
19		Board of Secondary Education, Madhya Pradesh	50087	49203	99290	25302	27742	53044	50.52	56.38	53.42
20	Madhya Pradesh	Maharshi Patanjali Sanskrit Sansthan,Bhopal(Madhya Pradesh)	220	109	329	185	95	280	84.09	87.16	85.11

					R	ESULTS OF SEC	ONDARY EXAM	MINATION- 202	23		
			,	Гable 12- Е	xamination				wise - Sche	duled Caste	
						Nur	nber of Stude	ents			
Sl. No.	State	Name of the Board					Total, Number		Percentage	of Students pa	ssed with
			Total Nun	nber of Studen	ts Passed	pa	ssed with mar	ks		marks	
					_		60% & above			60% & above	
			Boys	Girls	Total	Boys	Girls	Total	Boys	Girls	Total
21	Maharashtra	Maharashtra State Board of Secondary & Higher Secondary Education	98094	94175	192269	56165	65415	121580	57.26	69.46	63.23
22	Manipur	Board of Secondary Education, Manipur	752	831	1583	552	670	1222	73.40	80.63	77.20
23	Meghalaya	Meghalaya Board of School Education	61	68	129	24	21	45	39.34	30.88	34.88
24	Mizoram	Mizoram Board of School Education	12	13	25	4	4	8	33.33	30.77	32.00
25	Nagaland	Nagaland Board of School Education	107	118	225	67	75	142	62.62	63.56	63.11
26	New Delhi	Rashtriya Sanskrit Sansthan New Delhi	27	42	69	4	9	13	14.81	21.43	18.84
27	Odisha	Board of Secondary Education, Odisha	48186	49518	97704	15710	18426	34136	32.60	37.21	34.94
28	Punjab	Punjab School Education Board	66919	62711	129630	34700	46598	81298	51.85	74.31	62.72
29	Rajasthan	Board of Secondary Education, Rajasthan	94681	85086	179767	32633	33798	66431	34.47	39.72	36.95
30		Banasthali Vidyapith , Rajasthan	3	21	24	1	12	13	33.33	57.14	54.17
31	Tamil Nadu	State Board of School Educaiton Tamil Nadu	90114	101698	191812	37458	59892	97350	41.57	58.89	50.75
32	Telangana	Telangana State Board of Secondary Education	34495	37349	71844	31447	36149	67596	91.16	96.79	94.09
33	Tripura	Tripura Board of Secondary Education **	3520	3904	7424	678	886	1564	19.26	22.69	21.07
34		Madhyamik Shiksha Parishad Uttar Pradesh	297335	289081	586416	173574	201889	375463	58.38	69.84	64.03
35	Uttar Pradesh	Aligarh Muslim University Board of Secondary & Sr.Secondary Education	9	9	18	7	6	13	77.78	66.67	72.22
36	o tuai i ruucon	U.P. Dayalbag Education Institute	14	22	36	10	18	28	71.43	81.82	77.78
37		UP Board of Secondary Sanskrit Education	1414	826	2240	1362	805	2167	96.32	97.46	96.74
38	Uttarakhand	Uttarakhand Board of School Education	15657	16582	32239	3244	5686	8930	20.72	34.29	27.70
39	ottaraknand	Uttarakhand Sanskriti Shiksha Parishad	16	16	32	1	1	2	6.25	6.25	6.25
40	Wast Pangal	West Bengal Board of Secondary Education	69966	73307	143273	7876	6777	14653	11.26	9.24	10.23
41	1 west bengal	West Bengal Board of Madrasah Education	90	191	281	6	11	17	6.67	5.76	6.05
		1326831	1305973	2632804	647427	741909	1389336	48.79	56.81	52.77	

						RI	ESULTS OF	SECONDARY	EXAMINATI	ON- 2023				
				Table	13 - Exam	ination R				led Caste	hool - Sch	eduled C	aste	
Sl. No.	State	Name of the Board					1	Number of	Students					
31. 140.	State	Name of the Board		egistered		(2)	Appeared				Passe	ed		
			(Regu	lar +Priva	ite)	(Re	gular +Priv	ate)	Annual (inc	luding supp	lementary)	Pas	ss Percenta	ge
			Boys	Girls	Total	Boys	Girls	Total	Boys	Girls	Total	Boys	Girls	Total
1	- Central	Central Board of Secondary Education, New Delhi	24481	23087	47568	24014	22782	46796	18057	18688	36745	75.19	82.03	78.52
2	gont at	Council for the Indian School Certificate Examinations,New Delhi	12	4	16	12	4	16	11	4	15	91.67	100.00	93.75
3	Andhra Pradesh	Andhra Pradesh, Board of Secondary Education	76882	71916	148798	75457	70958	146415	37349	43035	80384	49.50	60.65	54.90
4	Assam	Assam Secondary Education Council	11355	13622	24977	11255	13451	24706	8170	9685	17855	72.59	72.00	72.27
5		Bihar School Examination Board, Patna	129519	133075	262594	133283	138682	271965	101407	93497	194904	76.08	67.42	71.67
6	Bihar	Bihar Sanskrit Shiksha Board												
7		Bihar State Madrasa Education Board, Patna												
8		Chhattisgarh Board of Secondary Education	17754	22527	40281	17030	22075	39105	11075	16297	27372	65.03	73.83	70.00
9	Chhattisgarh	Chhattisgarh Madarsa Board, Raipur												
10		Chhatisgarh Sanskriti Vidya Mandalam, Raipur												
11	Goa	Goa Board of Secondary & Higher Secondary Education	15	13	28	15	13	28	15	13	28	100.00	100.00	100.00
12	Gujarat	Gujarat Secondary & Higher Secondary Education Board	2453	2923	5376	2397	2825	5222	1212	1754	2966	50.56	62.09	56.80
13	Haryana	Board of School Education Haryana	31074	36804	67878	30804	36563	67367	14534	20920	35454	47.18	57.22	52.63
14	Himachal Pradesh	H.P. Board of School Education	11793	11910	23703	11734	11856	23590	9601	10427	20028	81.82	87.95	84.90
15	Jammu and Kashmir	The Jammu & Kashmir State Board of School Education	4953	4851	9804	4953	4851	9804	3002	3296	6298	60.61	67.94	64.24
16	Jharkhand	Jharkhand Academic Council, Ranchi												
17	Karnataka	Karnataka Secondary Education Examination Board	53846	52797	106643	50237	50055	100292	33758	38750	72508	67.20	77.41	72.30
18	Kerala	Kerala Board of public Examinaton	8293	7842	16135	8282	7832	16114	8255	7822	16077	99.67	99.87	99.77
19		Board of Secondary Education, Madhya Pradesh	66721	64329	131050	64752	63282	128034	33728	36821	70549	52.09	58.19	55.10
20	Madhya Pradesh	Maharshi Patanjali Sanskrit Sansthan,Bhopal(Madhya Pradesh)	29	20	49	27	20	47	7	8	15	25.93	40.00	31.91

						R	ESULTS OF	SECONDARY	EXAMINATI	ON- 2023				
				Table 1	13 - Exam	ination R				led Castel	nool - Sch	eduled C	aste	
Sl. No.	State	Name of the Board					Г	Number of	Stuaents					
31. NO.	State	Name of the Board		egistered		(2)	Appeared				Passe	ed		
			(Regu	lar +Priva	te)	(Re	gular +Priv	ate)	Annual (inc	luding supp	lementary)	Pa	ss Percenta	ge
			Boys	Girls	Total	Boys	Girls	Total	Boys	Girls	Total	Boys	Girls	Total
21	Maharashtra	Maharashtra State Board of Secondary & Higher Secondary Education	7594	7624	15218	7494	7531	15025	6220	6796	13016	83.00	90.24	86.63
22	Manipur	Board of Secondary Education, Manipur	154	187	341	152	186	338	94	121	215	61.84	65.05	63.61
23	Meghalaya	Meghalaya Board of School Education												
24	Mizoram	Mizoram Board of School Education	7	2	9	7	1	8		1	4		100.00	50.00
25	Nagaland	Nagaland Board of School Education	44	43	87	43	41	84	20	22	42	46.51	53.66	50.00
26	New Delhi	Rashtriya Sanskrit Sansthan New Delhi												
27	Odisha	Board of Secondary Education, Odisha	33728	33633	67361	32475	32816	65291	31235	31933	63168	96.18	97.31	96.75
28	Punjab	Punjab School Education Board	56715	54009	110724	55930	53375	109305	53645	52317	105962	95.91	98.02	96.94
29	Rajasthan	Board of Secondary Education, Rajasthan	74139	76555	150694	71248	74871	146119	61957	65664	127621	86.96	87.70	87.34
30		Banasthali Vidyapith , Rajasthan												
31	Tamil Nadu	State Board of School Educaiton Tamil Nadu	68213	68959	137172	64236	66655	130891	50543	59329	109872	78.68	89.01	83.94
32	Telangana	Telangana State Board of Secondary Education												
33	Tripura	Tripura Board of Secondary Education **	3830	4229	8059	3830	4229	8059	3520	3904	7424	91.91	92.31	92.12
34		Madhyamik Shiksha Parishad Uttar Pradesh	23706	32048	55754	22365	31030	53395	17991	27536	45527	80.44	88.74	85.26
35		Aligarh Muslim University Board of												
36	Uttar Pradesh	Secondary & Sr.Secondary Education U.P. Dayalbag Education Institute												
37		UP Board of Secondary Sanskrit Education	3	1	4	3	1	4	3	1	4	100.00	100.00	100.00
38	Httanal-band	Uttarakhand Board of School Education	11067	12024	23091	10466	11656	22122	8900	10684	19584	85.04	91.66	88.53
39	Uttarakhand -	Uttarakhand Sanskriti Shiksha Parishad	1	0	1	1	0	1	1	0	1	100.00		100.00
40	W. J. P.	West Bengal Board of Secondary Education												
41	West Bengal E	West Bengal Board of Madrasah Education												
		718381	735034	1453415	702502	727641	1430143	514313	559325	1073638	73.21	76.87	75.07	

Note ** Registered candidates are not provided , Hence Apppeared candidates are treated as Registered

^{##} Figures pertains to 'ALIM' and 'High Madarsa' as both are equivalent to High School Examination.

[#] The Institute is mainly meant for Women, Boys enrolment pertains to wards of the staff.

					R	ESULTS OF SEC	ONDARY EXAM	INATION- 202	23		
			Tab	ole 14- Exa	mination Re				istehool - So	cheduled Ca	ste
CL N	G	N CH D					nber of Stude				
Sl. No.	State	Name of the Board	Tatal Name		t- D d		otal, Number of ssed with mar		Percentage	of Students pa marks	issed with
			i otai Nun	nber of Studen	is Passeu	pa	60% & above	KS		60% & above	
			Boys	Girls	Total	Boys	Girls	Total	Boys	Girls	Total
1	Control	Central Board of Secondary Education, New Delhi	18057	18688	36745	4796	6242	11038	·	33.40	30.04
2	- Central	Council for the Indian School Certificate Examinations,New Delhi	11	4	15	8	3	11	72.73	75.00	73.33
3	Andhra Pradesh	Andhra Pradesh, Board of Secondary Education	37349	43035	80384	12326	20584	32910	33.00	47.83	40.94
4	Assam	Assam Secondary Education Council	8170	9685	17855	1652	1816	3468	20.22	18.75	19.42
5		Bihar School Examination Board, Patna	101407	93497	194904	32506	19292	51798	32.05	20.63	26.58
6	Bihar	Bihar Sanskrit Shiksha Board									
7		Bihar State Madrasa Education Board, Patna									
8		Chhattisgarh Board of Secondary Education	11075	16297	27372	3530	6571	10101	31.87	40.32	36.90
9	Chhattisgarh	Chhattisgarh Madarsa Board, Raipur									
10		Chhatisgarh Sanskriti Vidya Mandalam, Raipur									
11	Goa	Goa Board of Secondary & Higher Secondary Education	15	13	28	6	10	16	40.00	76.92	57.14
12	Gujarat	Gujarat Secondary & Higher Secondary Education Board	1212	1754	2966	491	907	1398	40.51	51.71	47.13
13	Haryana	Board of School Education Haryana	14534	20920	35454	7274	13925	21199	50.05	66.56	59.79
14	Himachal Pradesh	H.P. Board of School Education	9601	10427	20028	6947	8828	15775	72.36	84.66	78.76
15	Jammu and Kashmir	The Jammu & Kashmir State Board of School Education	3002	3296	6298	1275	1713	2988	42.47	51.97	47.44
16	Jharkhand	Jharkhand Academic Council, Ranchi									
17	Karnataka	Karnataka Secondary Education Examination Board	33758	38750	72508	21601	29117	50718	63.99	75.14	69.95
18	Kerala	Kerala Board of public Examinaton	8255	7822	16077	5190	6176	11366	62.87	78.96	70.70
19		Board of Secondary Education, Madhya Pradesh	33728	36821	70549	15819	19389	35208	46.90	52.66	49.91
20	Madhya Pradesh	Maharshi Patanjali Sanskrit Sansthan,Bhopal(Madhya Pradesh)	7	8	15	1	5	6	14.29	62.50	40.00

					R	ESULTS OF SEC	ONDARY EXAM	MINATION- 202	23		
			Tab	le 14- Exa	nination R				istehool - Sc	cheduled Ca	ste
G1 31	a. .						nber of Stude				
Sl. No.	State	Name of the Board	Total Num	nber of Studen	ta Daggad		Total, Number ssed with mar		Percentage	of Students pa marks	issed with
			Total Null	iber of studen	is rasseu	pa	60% & above	N3		60% & above	
			Boys	Girls	Total	Boys	Girls	Total	Boys	Girls	Total
21	Maharashtra	Maharashtra State Board of Secondary & Higher Secondary Education	6220	6796	13016	3166	4201	7367	50.90	61.82	56.60
22	Manipur	Board of Secondary Education, Manipur	94	121	215	41	63	104	43.62	52.07	48.37
23	Meghalaya	Meghalaya Board of School Education									
24	Mizoram	Mizoram Board of School Education	3	1	4	0	0	0	0.00	0.00	0.00
25	Nagaland	Nagaland Board of School Education	20	22	42	7	4	11	35.00	18.18	26.19
26	New Delhi	Rashtriya Sanskrit Sansthan New Delhi									
27	Odisha	Board of Secondary Education, Odisha	31235	31933	63168	9654	11656	21310	30.91	36.50	33.74
28	Punjab	Punjab School Education Board	53645	52317	105962	27622	38979	66601	51.49	74.51	62.85
29	Rajasthan	Board of Secondary Education, Rajasthan	61957	65664	127621	17121	22299	39420	27.63	33.96	30.89
30		Banasthali Vidyapith , Rajasthan									
31	Tamil Nadu	State Board of School Educaiton Tamil Nadu	50543	59329	109872	16575	30100	46675	32.79	50.73	42.48
32	Telangana	Telangana State Board of Secondary Education									
33	Tripura	Tripura Board of Secondary Education **	3520	3904	7424	678	886	1564	19.26	22.69	21.07
34		Madhyamik Shiksha Parishad Uttar Pradesh	17991	27536	45527	8724	16493	25217	48.49	59.90	55.39
35	Uttar Pradesh	Aligarh Muslim University Board of Secondary & Sr.Secondary Education									
36	Ottal Frauesii	U.P. Dayalbag Education Institute									
37	- Ottai i rauesii	UP Board of Secondary Sanskrit Education	3	1	4	3	1	4	100.00	100.00	100.00
38	Hulhl	Uttarakhand Board of School Education	8900	10684	19584	1667	3553	5220	18.73	33.26	26.65
39	Uttarakhand	Uttarakhand Sanskriti Shiksha Parishad	1	0	1	0	0	0	0.00	_	0.00
40	West Bengal	West Bengal Board of Secondary Education									
41		West Bengal Board of Madrasah Education									
	·	Total	514313	559325	1073638	198680	262813	461493	38.63	46.99	42.98

									EXAMINATI					
			Ta	able 15 ·	- Examina	tion Resu		ernment A Number of		eduled Cas	stehool - S	chedule	d Caste	
Sl. No.	State	Name of the Board		egistered		(1)	Appeared				Passe	d		
			(Regu	ılar +Priva	itej	(Re	gular +Priv	atej	Annual (inc	luding supp	lementary)	Pa	ss Percenta	ge
			Boys	Girls	Total	Boys	Girls	Total	Boys	Girls	Total	Boys	Girls	Total
1	Central	Central Board of Secondary Education, New Delhi	1471	1624	3095	1458	1607	3065	1021	1267	2288	70.03	78.84	74.65
2		Council for the Indian School Certificate Examinations,New Delhi	11	15	26	11	15	26	11	15	26	100.00	100.00	100.00
3	Andhra Pradesh	Andhra Pradesh, Board of Secondary Education	3156	3277	6433	3072	3215	6287	1406	1850	3256	45.77	57.54	51.79
4	Assam	Assam Secondary Education Council	4254	5180	9434	4117	5053	9170	2752	3163	5915	66.84	62.60	64.50
5		Bihar School Examination Board, Patna	5428	6228	11656	9467	8630	18097	7518	6050	13568	79.41	70.10	74.97
6	Bihar	Bihar Sanskrit Shiksha Board	2135	2713	4848	1989	2491	4480	1641	2167	3808	82.50	86.99	85.00
7		Bihar State Madrasa Education Board, Patna	16	23	39	14	20	34	14	20	34	100.00	100.00	100.00
8		Chhattisgarh Board of Secondary Education												
9	Chhattisgarh	Chhattisgarh Madarsa Board, Raipur												
10		Chhatisgarh Sanskriti Vidya Mandalam, Raipur	3	3	6	3	3	6	3	3	6	100.00	100.00	100.00
11	Goa	Goa Board of Secondary & Higher Secondary Education	112	124	236	112	124	236	101	121	222	90.18	97.58	94.07
12	Gujarat	Gujarat Secondary & Higher Secondary Education Board	22964	22271	45235	22694	21828	44522	11281	12994	24275	49.71	59.53	54.52
13	Haryana	Board of School Education Haryana												
14	Himachal Pradesh	H.P. Board of School Education												
15	Jammu and Kashmir	The Jammu & Kashmir State Board of School Education												
16	Jharkhand	Jharkhand Academic Council, Ranchi												
17	Karnataka	Karnataka Secondary Education Examination Board	33155	28955	62110	30918	27593	58511	20401	20762	41163	65.98	75.24	70.35
18	Kerala	Kerala Board of public Examinaton	11443	11189	22632	11433	11183	22616	11413	11155	22568	99.83	99.75	99.79
19		Board of Secondary Education, Madhya Pradesh												
20	Madhya Pradesh Ma	Maharshi Patanjali Sanskrit Sansthan,Bhopal(Madhya Pradesh)												

						R	ESULTS OF S	SECONDARY	EXAMINATION	ON- 2023				
			Ta	ıble 15 ·	Examina	tion Resu				eduled Cas	stehool - S	chedule	d Caste	
CL N	G	N CH P I					П	Number of	Students					
Sl. No.	State	Name of the Board		egistered		(1)	Appeared				Passe	ed		
			(Regu	lar +Priva	itej	(Re	gular +Priv	atej	Annual (inc	luding supp	lementary)	Pa	ss Percenta	ge
			Boys	Girls	Total	Boys	Girls	Total	Boys	Girls	Total	Boys	Girls	Total
21	Maharashtra	Maharashtra State Board of Secondary & Higher Secondary Education	81225	75066	156291	80208	74359	154567	70385	69631	140016	87.75	93.64	90.59
22	Manipur	Board of Secondary Education, Manipur	54	59	113	54	59	113	48	55	103	88.89	93.22	91.15
23	Meghalaya	Meghalaya Board of School Education												
24	Mizoram	Mizoram Board of School Education	2	5	7	2	5	7	1	2	3	50.00	40.00	42.86
25	Nagaland	Nagaland Board of School Education												
26	New Delhi	Rashtriya Sanskrit Sansthan New Delhi												
27	Odisha	Board of Secondary Education, Odisha	16119	16771	32890	15571	16322	31893	15034	15910	30944	96.55	97.48	97.02
28	Punjab	Punjab School Education Board	4508	3552	8060	4396	3481	7877	3894	3290	7184	88.58	94.51	91.20
29	Rajasthan	Board of Secondary Education, Rajasthan												
30	Kajastnan	Banasthali Vidyapith , Rajasthan												
31	Tamil Nadu	State Board of School Educaiton Tamil Nadu	27180	29704	56884	25727	29124	54851	21476	27371	48847	83.48	93.98	89.05
32	Telangana	Telangana State Board of Secondary Education												
33	Tripura	Tripura Board of Secondary Education **												
34		Madhyamik Shiksha Parishad Uttar Pradesh	141110	110932	252042	134723	107868	242591	108936	93405	202341	80.86	86.59	83.41
35		Aligarh Muslim University Board of												
	Uttar Pradesh	Secondary & Sr.Secondary Education										100.5	07.5	0.65
36		U.P. Dayalbag Education Institute	12	21	33	12	21	33	12	20	32	100.00	95.24	96.97
37		UP Board of Secondary Sanskrit Education	1444	787	2231	1444	787	2231	1087	657	1744	75.28	83.48	78.17
38	Uttarakhand	Uttarakhand Board of School Education	4047	3655	7702	3876	3562	7438	3279	3281	6560	84.60	92.11	88.20
39	Ottai akiiafiQ	Uttarakhand Sanskriti Shiksha Parishad	24	17	41	24	17	41	15	14	29	62.50	82.35	70.73
40	Wast Pangal	West Bengal Board of Secondary Education												
41	41 West Bengal W	West Bengal Board of Madrasah Education	136	273	409	114	248	362	90	189	279	78.95	76.21	77.07
		Total	360009	322444	682453	351439	317615	669054	281819	273392	555211	80.19	86.08	82.98

Note ** Registered candidates are not provided , Hence Apppeared candidates are treated as Registered

^{##} Figures pertains to 'ALIM' and 'High Madarsa' as both are equivalent to High School Examination.

[#] The Institute is mainly meant for Women, Boys enrolment pertains to wards of the staff.

							ONDARY EXAM				
			Table	16- Examin	ation Resu		nment Aideo mber of Stude		l Castehool	- Scheduled	l Caste
Sl. No.	State	Name of the Board	Total Nun	nber of Studen	ts Passed	Out of the T	Total, Number ssed with mar	of Students	Percentage	e of Students p	assed with
			Boys	Girls	Total	Boys	60% & above Girls	Total	Boys	60% & above Girls	Total
1		Central Board of Secondary Education, New Delhi	1021	1267	2288	344	533	877	33.69	42.07	38.33
2	- Central	Council for the Indian School Certificate Examinations,New Delhi	11	15	26	8	14	22	72.73	93.33	84.62
3	Andhra Pradesh	Andhra Pradesh, Board of Secondary Education	1406	1850	3256	417	816	1233	29.66	44.11	37.87
4	Assam	Assam Secondary Education Council	2752	3163	5915	417	518	935	15.15	16.38	15.81
5		Bihar School Examination Board, Patna	7518	6050	13568	3514	1593	5107	46.74	26.33	37.64
6		Bihar Sanskrit Shiksha Board	1641	2167	3808	573	473	1046	34.92	21.83	27.47
7		Bihar State Madrasa Education Board, Patna	14	20	34	2	4	6	14.29	20.00	17.65
8		Chhattisgarh Board of Secondary Education									
9	Chhattisgarh	Chhattisgarh Madarsa Board, Raipur									
10		Chhatisgarh Sanskriti Vidya Mandalam, Raipur	3	3	6	3	3	6	100.00	100.00	100.00
11	Goa	Goa Board of Secondary & Higher Secondary Education	101	121	222	50	80	130	49.50	66.12	58.56
12		Gujarat Secondary & Higher Secondary Education Board	11281	12994	24275	4695	6695	11390	41.62	51.52	46.92
13	Haryana	Board of School Education Haryana									
14	Himachal Pradesh	H.P. Board of School Education									
15	Jammu and Kashmir	The Jammu & Kashmir State Board of School Education									
16	Jharkhand	Jharkhand Academic Council, Ranchi									
17	i Karnataka	Karnataka Secondary Education Examination Board	20401	20762	41163	11964	14837	26801	58.64	71.46	65.11
18	Kerala	Kerala Board of public Examinaton	11413	11155	22568	7976	9275	17251	69.89	83.15	76.44
19		Board of Secondary Education, Madhya Pradesh									
20	Madhya Pradesh	Maharshi Patanjali Sanskrit Sansthan,Bhopal(Madhya Pradesh)									

					RI	ESULTS OF SEC	ONDARY EXAM	INATION- 202	23		
			Table	16- Examir	ation Resu				l Castehool	 Scheduled 	Caste
							nber of Stude				
Sl. No.	State	Name of the Board					otal, Number		Percentage	of Students pa	ssed with
			Total Nun	iber of Studen	ts Passed		ssed with mar	ks		marks	
							60% & above			60% & above	
			Boys	Girls	Total	Boys	Girls	Total	Boys	Girls	Total
21	Maharashtra	Maharashtra State Board of Secondary & Higher Secondary Education	70385	69631	140016	38807	47852	86659	55.14	68.72	61.89
22	Manipur	Board of Secondary Education, Manipur	48	55	103	25	43	68	52.08	78.18	66.02
23	Meghalaya	Meghalaya Board of School Education									
24	Mizoram	Mizoram Board of School Education	1	2	3	0	0	0	0.00	0.00	0.00
25	Nagaland	Nagaland Board of School Education									
26	New Delhi	Rashtriya Sanskrit Sansthan New Delhi									
27	Odisha	Board of Secondary Education, Odisha	15034	15910	30944	4914	5758	10672	32.69	36.19	34.49
28	Punjab	Punjab School Education Board	3894	3290	7184	1312	1873	3185	33.69	56.93	44.33
29	Rajasthan	Board of Secondary Education, Rajasthan									
30		Banasthali Vidyapith , Rajasthan									
31	Tamil Nadu	State Board of School Educaiton Tamil Nadu	21476	27371	48847	8636	17114	25750	40.21	62.53	52.72
32	Telangana	Telangana State Board of Secondary Education									
33	Tripura	Tripura Board of Secondary Education **									
34		Madhyamik Shiksha Parishad Uttar Pradesh	108936	93405	202341	53407	54754	108161	49.03	58.62	53.45
35		Aligarh Muslim University Board of									
	Uttar Pradesh	Secondary & Sr.Secondary Education									
36		U.P. Dayalbag Education Institute	12	20	32	9	17	26	75.00	85.00	81.25
37		UP Board of Secondary Sanskrit Education	1087	657	1744	1045	639	1684	96.14	97.26	96.56
38	- Uttarakhand	Uttarakhand Board of School Education	3279	3281	6560	588	996	1584	17.93	30.36	24.15
39	Ottai akiiafid	Uttarakhand Sanskriti Shiksha Parishad	15	14	29	1	1	2	6.67	7.14	6.90
40	West Bengal	West Bengal Board of Secondary Education									
41	west beligal	West Bengal Board of Madrasah Education	90	189	279	6	11	17	6.67	5.82	6.09
		Total	281819	273392	555211	138713	163899	302612	49.22	59.95	54.50

						RI	ESULTS OF	SECONDARY	EXAMINATION	ON- 2023				
			7	Table 17	- Examin	ation Res				duled Cas	tehool -Sc	cheduled	Caste	
Sl. No.	State	Name of the Board						Number of	Students					
				egistered llar +Priva	ite)	(Re	Appeared gular +Priv	ate)			Passe	ed		
									,	luding supp			s Percenta	
		Central Board of Secondary Education,	Boys	Girls	Total	Boys	Girls	Total	Boys	Girls	Total	Boys	Girls	Total
1	Central	New Delhi	68909	47922	116831	68253	47600	115853	62646	45023	107669	91.78	94.59	92.94
2	3333	Council for the Indian School Certificate Examinations,New Delhi	7748	6412	14160	7711	6396	14107	7570	6306	13876	98.17	98.59	98.36
3	Andhra Pradesh	Andhra Pradesh, Board of Secondary Education	15749	11271	27020	15643	11193	26836	12544	9634	22178	80.19	86.07	82.64
4	Assam	Assam Secondary Education Council	2868	2484	5352	2832	2451	5283	2435	2061	4496	85.98	84.09	85.10
5		Bihar School Examination Board, Patna												
6	Bihar	Bihar Sanskrit Shiksha Board												
7		Bihar State Madrasa Education Board, Patna	23	60	83	20	52	72	20	52	72	100.00	100.00	100.00
8		Chhattisgarh Board of Secondary Education	5288	4170	9458	5149	4114	9263	3284	3156	6440	63.78	76.71	69.52
9	Chhattisgarh	Chhattisgarh Madarsa Board, Raipur												
10		Chhatisgarh Sanskriti Vidya Mandalam, Raipur	65	48	113	60	44	104	60	44	104	100.00	100.00	100.00
11	Goa	Goa Board of Secondary & Higher Secondary Education	1	1	2	1	1	2	1	1	2	100.00	100.00	100.00
12	Gujarat	Gujarat Secondary & Higher Secondary Education Board	8436	5746	14182	8380	5693	14073	5482	4125	9607	65.42	72.46	68.27
13	Haryana	Board of School Education Haryana	13107	8479	21586	11936	7556	19492	7894	6001	13895	66.14	79.42	71.29
14	Himachal Pradesh	H.P. Board of School Education	2176	1584	3760	2170	1579	3749	2082	1550	3632	95.94	98.16	96.88
15	Jammu and Kashmir	The Jammu & Kashmir State Board of School Education	2605	1894	4499	2605	1894	4499	2180	1719	3899	83.69	90.76	86.66
16	Jharkhand	Jharkhand Academic Council, Ranchi												
17	Karnataka	Karnataka Secondary Education Examination Board	24822	17952	42774	24128	17549	41677	17706	14376	32082	73.38	81.92	76.98
18	Kerala	Kerala Board of public Examinaton	370	350	720	370	349	719	369	349	718	99.73	100.00	99.86
19		Board of Secondary Education, Madhya Pradesh	29860	19393	49253	29241	19093	48334	16359	12382	28741	55.95	64.85	59.46
20	Madhya Pradesh	Maharshi Patanjali Sanskrit Sansthan,Bhopal(Madhya Pradesh)	292	136	428	273	132	405	213	101	314	78.02	76.52	77.53

						RI	ESULTS OF	SECONDARY	EXAMINATI	ON- 2023				
			7	Table 17	- Examin	ation Res				duled Cas	tehool -Sc	heduled	Caste	
GL N	g	N. C.I. D. I					1	Number of	Students					
Sl. No.	State	Name of the Board		egistered			Appeared				Passe	ed		
			(Regu	lar +Priva	te)	(Re	gular +Priv	ate)	Annual (inc	luding supp	lementary)	Pas	s Percenta	ge
			Boys	Girls	Total	Boys	Girls	Total	Boys	Girls	Total	Boys	Girls	Total
21	Maharashtra	Maharashtra State Board of Secondary & Higher Secondary Education	23740	18719	42459	23479	18574	42053	21446	17712	39158	91.34	95.36	93.12
22	Manipur	Board of Secondary Education, Manipur	643	690	1333	642	687	1329	610	655	1265	95.02	95.34	95.18
23	Meghalaya	Meghalaya Board of School Education												
24	Mizoram	Mizoram Board of School Education	6	10	16	6	9	15		9	14	83.33	100.00	93.33
25	Nagaland	Nagaland Board of School Education	108	118	226	106	113	219	87	96	183	82.08	84.96	83.56
26	New Delhi	Rashtriya Sanskrit Sansthan New Delhi	40	52	92	33	47	80	27	42	69	81.82	89.36	86.25
27	Odisha	Board of Secondary Education, Odisha	2051	1879	3930	1977	1744	3721	1917	1675	3592	96.97	96.04	96.53
28	Punjab	Punjab School Education Board	10070	7074	17144	9608	6951	16559	8976	6773	15749	93.42	97.44	95.11
29	Rajasthan	Board of Secondary Education, Rajasthan	37959	21509	59468	36949	21141	58090	32681	19400	52081	88.45	91.76	89.66
30		Banasthali Vidyapith , Rajasthan	3	23	26	3	23	26	3	21	24	100.00	91.30	92.31
31	Tamil Nadu	State Board of School Educaiton Tamil Nadu	19226	15346	34572	19153	15321	34474	18095	14998	33093	94.48	97.89	95.99
32	Telangana	Telangana State Board of Secondary Education												
33	Tripura	Tripura Board of Secondary Education **												
34		Madhyamik Shiksha Parishad Uttar Pradesh	231820	196496	428316	198502	181004	379506	169902	167852	337754	85.59	92.73	89.00
35		Aligarh Muslim University Board of												
36	Uttar Pradesh	Secondary & Sr.Secondary Education U.P. Dayalbag Education Institute	2.	2	4	2	2	4	2	2	4	100.00	100.00	100.00
36		U.F. Dayaidag Education Institute			4			4		2	4	100.00	100.00	100.00
37		UP Board of Secondary Sanskrit Education	473	220	693	473	220	693	324	168	492	68.50	76.36	71.00
38	Uttarakhand	Uttarakhand Board of School Education	4165	2884	7049	3915	2782	6697	3478	2617	6095	88.84	94.07	91.01
39	Ottai akilaliu	Uttarakhand Sanskriti Shiksha Parishad	1	2	3	1	2	3	0	2	2	0.00	100.00	66.67
40	West Bengal	West Bengal Board of Secondary Education												
41	west beligal	West Bengal Board of Madrasah Education	0	2	2	0	2	2	0	2	2		100.00	100.00
		Total	512626	392928	905554	473621	374318	847939	398398	338904	737302	84.12	90.54	86.95

^{##} Figures pertains to 'ALIM' and 'High Madarsa' as both are equivalent to High School Examination.

[#] The Institute is mainly meant for Women, Boys enrolment pertains to wards of the staff.

							ONDARY EXAN				
			Table	18- Exami	nation Res				Castehool -	Scheduled	Caste
Sl. No.	State	Name of the Board	Total Nun	nber of Studen	ts Passed	Out of the T	Total, Number of Stude ssed with mar	of Students	Percentage	e of Students pa marks	assed with
			Boys	Girls	Total	Boys	60% & above Girls	Total	Boys	60% & above Girls	Total
1	Central	Central Board of Secondary Education, New Delhi	62646	45023	107669	36468	31198	67666	58.21	69.29	62.85
2		Council for the Indian School Certificate Examinations,New Delhi	7570	6306	13876	6355	5629	11984	83.95	89.26	86.36
3	Andhra Pradesh	Andhra Pradesh, Board of Secondary Education	12544	9634	22178	9225	8178	17403	73.54	84.89	78.47
4	Assam	Assam Secondary Education Council	2435	2061	4496	1220	1048	2268	50.10	50.85	50.44
5		Bihar School Examination Board, Patna									
6	Bihar	Bihar Sanskrit Shiksha Board									
7		Bihar State Madrasa Education Board, Patna	20	52	72	9	16	25	45.00	30.77	34.72
8		Chhattisgarh Board of Secondary Education	3284	3156	6440	1574	1923	3497	47.93	60.93	54.30
9	Chhattisgarh	Chhattisgarh Madarsa Board, Raipur									
10		Chhatisgarh Sanskriti Vidya Mandalam, Raipur	60	44	104	32	22	54	53.33	50.00	51.92
11	Goa	Goa Board of Secondary & Higher Secondary Education	1	1	2	1	0	1	100.00	0.00	50.00
12	Gujarat	Gujarat Secondary & Higher Secondary Education Board	5482	4125	9607	3254	2826	6080	59.36	68.51	63.29
13	Haryana	Board of School Education Haryana	7894	6001	13895	6265	5399	11664	79.36	89.97	83.94
14	Himachal Pradesh	H.P. Board of School Education	2082	1550	3632	1918	1519	3437	92.12	98.00	94.63
15	Jammu and Kashmir	The Jammu & Kashmir State Board of School Education	2180	1719	3899	1613	1506	3119	73.99	87.61	79.99
16	Jharkhand	Jharkhand Academic Council, Ranchi									
17	Karnataka	Karnataka Secondary Education Examination Board	17706	14376	32082	12792	11854	24646	72.25	82.46	76.82
18	Kerala	Kerala Board of public Examinaton	369	349	718	346	341	687	93.77	97.71	95.68
19		Board of Secondary Education, Madhya Pradesh	16359	12382	28741	9483	8353	17836	57.97	67.46	62.06
20	Madhya Pradesh	Maharshi Patanjali Sanskrit Sansthan,Bhopal(Madhya Pradesh)	213	101	314	184	90	274	86.38	89.11	87.26

							ONDARY EXAM				
			Table	18- Exami	nation Res				Castehool -	Scheduled (Caste
CL N.	Chaha	Name of the Decord					nber of Stude		ъ.	66. 1 .	1 11
Sl. No.	State	Name of the Board	Total Num	ıber of Studen	te Daccad		Fotal, Number ssed with mar		Percentage	of Students pa marks	issea with
			Total Null	iber of Studen	ts i asseu	pu	60% & above	a.s		60% & above	
			Boys	Girls	Total	Boys	Girls	Total	Boys	Girls	Total
21	Maharashtra	Maharashtra State Board of Secondary & Higher Secondary Education	21446	17712	39158	14173	13339	27512	66.09	75.31	70.26
22	Manipur	Board of Secondary Education, Manipur	610	655	1265	486	564	1050	79.67	86.11	83.00
23	Meghalaya	Meghalaya Board of School Education									
24	Mizoram	Mizoram Board of School Education	5	9	14	2		5	40.00	33.33	35.71
25	Nagaland	Nagaland Board of School Education	87	96	183	60	71	131	68.97	73.96	71.58
26	New Delhi	Rashtriya Sanskrit Sansthan New Delhi	27	42	69	4	9	13	14.81	21.43	18.84
27	Odisha	Board of Secondary Education, Odisha	1917	1675	3592	1142	1012	2154	59.57	60.42	59.97
28	Punjab	Punjab School Education Board	8976	6773	15749	5638	5555	11193	62.81	82.02	71.07
29	Rajasthan	Board of Secondary Education, Rajasthan	32681	19400	52081	15507	11497	27004	47.45	59.26	51.85
30		Banasthali Vidyapith , Rajasthan	3	21	24	1	12	13	33.33	57.14	54.17
31	Tamil Nadu	State Board of School Educaiton Tamil Nadu	18095	14998	33093	12247	12678	24925	67.68	84.53	75.32
32	Telangana	Telangana State Board of Secondary Education									
33	Tripura	Tripura Board of Secondary Education **									
34		Madhyamik Shiksha Parishad Uttar Pradesh	169902	167852	337754	111299	130538	241837	65.51	77.77	71.60
35	Uttar Pradesh	Aligarh Muslim University Board of Secondary & Sr.Secondary Education									
36	ottai i i adesii	U.P. Dayalbag Education Institute	2	2	4	1	1	2	50.00	50.00	50.00
37		UP Board of Secondary Sanskrit Education	324	168	492	314	165	479	96.91	98.21	97.36
38	Uttarakhand	Uttarakhand Board of School Education	3478	2617	6095	989	1137	2126	28.44	43.45	34.88
39	ottai akiiailu	Uttarakhand Sanskriti Shiksha Parishad	0	2	2	0	0	0		0.00	0.00
40	West Bengal	West Bengal Board of Secondary Education									
41	west bengal	West Bengal Board of Madrasah Education	0	2	2	0	0	0		0.00	0.00
		Total	398398	338904	737302	252602	256483	509085	63.40	75.68	69.05

						RES	ULTS OF SEC	CONDARY E	XAMINATIO	N- 2023				
					Tal	ole 19 - Ex		n Results		Schedule	d Caste			
Sl. No.	State	Name of the Board		Registered gular +Privat	e)		Appeared gular +Priva			luding supp	Passe		ss Percenta	age
			Boys	Girls	Total	Boys	Girls	Total	Boys	Girls	Total	Boys	Girls	Total
1	Central	Central Board of Secondary Education, New Delhi Council for the Indian School Certificate	19513	14750	34263	19347	14654	34001	18746	14347	33093	96.89	97.91	97.33
2		Examinations, New Delhi												
3	Andhra Pradesh	Andhra Pradesh, Board of Secondary Education												
4	Assam	Assam Secondary Education Council												
5		Bihar School Examination Board, Patna												
6	Bihar	Bihar Sanskrit Shiksha Board												
7		Bihar State Madrasa Education Board, Patna												
8		Chhattisgarh Board of Secondary Education												
9	Chhattisgarh	Chhattisgarh Madarsa Board, Raipur												
10		Chhatisgarh Sanskriti Vidya Mandalam, Raipur												
11	Goa	Goa Board of Secondary & Higher Secondary Education	1	0	1	1	0	1	1	0	1	100.00		100.00
12	Gujarat	Gujarat Secondary & Higher Secondary Education Board	47	50	97	46	50	96	38	40	78	82.61	80.00	81.25
13	Haryana	Board of School Education Haryana												
14	Himachal Pradesh	H.P. Board of School Education												
15	Jammu and Kashmir	The Jammu & Kashmir State Board of School Education												
16	Jharkhand	Jharkhand Academic Council, Ranchi												
17	Karnataka	Karnataka Secondary Education Examination Board												
18	Kerala	Kerala Board of public Examinaton												
19		Board of Secondary Education, Madhya Pradesh												
20	Madhya Pradesh	Maharshi Patanjali Sanskrit Sansthan,Bhopal(Madhya Pradesh)												

									XAMINATION					
					Tab	le 19 - Ex		n Results mber of St		Schedule	d Caste			
Sl. No.	State	Name of the Board		Registered gular +Privat	e)		Appeared gular +Priva		Annual (inc	luding cunn	Passe		ss Percenta	aga
			Boys	Girls	Total	Boys	Girls	Total	Boys	Girls	Total	Boys	Girls	Total
21	Maharashtra	Maharashtra State Board of Secondary & Higher Secondary Education	53	39	92	53	39	92	43	36	79	81.13	92.31	85.87
22	Manipur	Board of Secondary Education, Manipur												
23	Meghalaya	Meghalaya Board of School Education												
24	Mizoram	Mizoram Board of School Education	3	2	5	3	2	5	3	1	4	100.00	50.00	80.00
25	Nagaland	Nagaland Board of School Education												
26	New Delhi	Rashtriya Sanskrit Sansthan New Delhi												
27	Odisha	Board of Secondary Education, Odisha												
28	Punjab	Punjab School Education Board	592	421	1013	536	382	918	404	331	735	75.37	86.65	80.07
29	Rajasthan	Board of Secondary Education, Rajasthan	247	138	385	209	120	329	43	22	65	20.57	18.33	19.76
30		Banasthali Vidyapith , Rajasthan												
31	Tamil Nadu	State Board of School Educaiton Tamil Nadu												
32	Telangana	Telangana State Board of Secondary Education												
33	Tripura	Tripura Board of Secondary Education **												
34		Madhyamik Shiksha Parishad Uttar Pradesh	1033	505	1538	858	428	1286	506	288	794	58.97	67.29	61.74
35	Hu D d l	Aligarh Muslim University Board of Secondary & Sr.Secondary Education												
36	Uttar Pradesh	U.P. Dayalbag Education Institute												
37		UP Board of Secondary Sanskrit Education												
38	Uttarakhand	Uttarakhand Board of School Education												
39	Uttai akiiaiid	Uttarakhand Sanskriti Shiksha Parishad												
40	Mast Dans 1	West Bengal Board of Secondary Education												
41	West Bengal	West Bengal Board of Madrasah Education												
		Total	21489	15905	37394	21053	15675	36728	19784	15065	34849	93.97	96.11	94.88

^{##} Figures pertains to 'ALIM' and 'High Madarsa' as both are equivalent to High School Examination.

[#] The Institute is mainly meant for Women, Boys enrolment pertains to wards of the staff.

					RE	SULTS OF SEC	ONDARY EXAM	MINATION- 202	23		
				Т	able 20- E		Results - 0		eduled Cast	e	
							nber of Stude				
Sl. No.	State	Name of the Board	_				Total, Number		Percentage	of Students pa	issed with
			Total Num	ber of Studen	ts Passed		ssed with mar	ks		marks	
							60% & above			60% & above	
		Central Board of Secondary Education,	Boys	Girls	Total	Boys	Girls	Total	Boys	Girls	Total
1	Central	New Delhi	18746	14347	33093	11884	9806	21690	63.39	68.35	65.54
2		Council for the Indian School Certificate Examinations,New Delhi									
3	Andhra Pradesh	Andhra Pradesh, Board of Secondary Education									
4	Assam	Assam Secondary Education Council									
5		Bihar School Examination Board, Patna									
6	Bihar	Bihar Sanskrit Shiksha Board									
7		Bihar State Madrasa Education Board, Patna									
8		Chhattisgarh Board of Secondary Education									
9	Chhattisgarh	Chhattisgarh Madarsa Board, Raipur									
10		Chhatisgarh Sanskriti Vidya Mandalam, Raipur									
11	Goa	Goa Board of Secondary & Higher Secondary Education	1	0	1	0	0	0	0.00		0.00
12	Gujarat	Gujarat Secondary & Higher Secondary Education Board	38	40	78	28	29	57	73.68	72.50	73.08
13	Haryana	Board of School Education Haryana									
14	Himachal Pradesh	H.P. Board of School Education									
15	Jammu and Kashmir	The Jammu & Kashmir State Board of School Education									
16	Jharkhand	Jharkhand Academic Council, Ranchi									
17	Karnataka	Karnataka Secondary Education Examination Board									
18	Kerala	Kerala Board of public Examinaton									
19		Board of Secondary Education, Madhya Pradesh									
20	Madhya Pradesh	Maharshi Patanjali Sanskrit Sansthan,Bhopal(Madhya Pradesh)									

					RE	SULTS OF SEC	ONDARY EXAM	MINATION- 202	23		
				Т	able 20- E		Results - O	thers -Sche	duled Cast	e	
Sl. No.	State	Name of the Board	Total Num	ber of Studen	ts Passed	Out of the T	otal, Number ssed with mar 60% & above	of Students ks		e of Students pa marks 60% & above	assed with
			Boys	Girls	Total	Boys	Girls	Total	Boys	Girls	Total
21	Maharashtra	Maharashtra State Board of Secondary & Higher Secondary Education	43	36	79	19	23	42	44.19	63.89	53.16
22	Manipur	Board of Secondary Education, Manipur									
23	Meghalaya	Meghalaya Board of School Education									
24	Mizoram	Mizoram Board of School Education	3	1	4	2	1	3	66.67	100.00	75.00
25	Nagaland	Nagaland Board of School Education									
26	New Delhi	Rashtriya Sanskrit Sansthan New Delhi									
27	Odisha	Board of Secondary Education, Odisha									
28	Punjab	Punjab School Education Board	404	331	735	128	191	319	31.68	57.70	43.40
29	Rajasthan	Board of Secondary Education, Rajasthan	43	22	65	5	2	7	11.63	9.09	10.77
30		Banasthali Vidyapith , Rajasthan									
31	Tamil Nadu	State Board of School Educaiton Tamil Nadu									
32	Telangana	Telangana State Board of Secondary Education									
33	Tripura	Tripura Board of Secondary Education **									
34		Madhyamik Shiksha Parishad Uttar Pradesh	506	288	794	144	104	248	28.46	36.11	31.23
35		Aligarh Muslim University Board of									
36	Uttar Pradesh	Secondary & Sr.Secondary Education U.P. Dayalbag Education Institute									
30		o.r. Dayaibag Education institute									
37		UP Board of Secondary Sanskrit Education									
38	Uttarakhand	Uttarakhand Board of School Education									
39	ottai akiiafiü	Uttarakhand Sanskriti Shiksha Parishad									
40	ш в.	West Bengal Board of Secondary Education									
41	West Bengal	West Bengal Board of Madrasah Education									
		Total	19784	15065	34849	12210	10156	22366	61.72	67.41	64.18

									EXAMINATIO					
				Tab	le 21- Exa	mination		- Over AL Number of		ment wise	- Schedu	led Trib	e	
Sl. No.	State	Name of the Board	Registered	Private)	(Regular	(Re	Appeared gular +Priv		students		Passe	d		
					_					luding supp	• • • •		s Percenta	
		Central Board of Secondary Education,	Boys	Girls	Total	Boys	Girls	Total	Boys	Girls	Total	Boys	Girls	Total
1	Central	New Delhi	45618	41788	87406	44734	41232	85966	36176	33478	69654	80.87	81.19	81.03
2	Central	Council for the Indian School Certificate Examinations,New Delhi	4306	4014	8320	4254	3994	8248	4096	3898	7994	96.29	97.60	96.92
3	Andhra Pradesh	Andhra Pradesh, Board of Secondary Education	24069	23448	47517	23416	22966	46382	14633	15368	30001	62.49	66.92	64.68
4	Assam	Assam Secondary Education Council	35192	38211	73403	34483	37593	72076	27701	29783	57484	80.33	79.22	79.75
5		Bihar School Examination Board, Patna	19740	20994	40734	15604	16500	32104	11988	12382	24370	76.83	75.04	75.91
6	Bihar	Bihar Sanskrit Shiksha Board	254	268	522	238	254	492	194	208	402	81.51	81.89	81.71
7		Bihar State Madrasa Education Board, Patna												
8		Chhattisgarh Board of Secondary Education	42851	50948	93799	41115	50100	91215	31592	41950	73542	76.84	83.73	80.62
9	Chhattisgarh	Chhattisgarh Madarsa Board, Raipur												
10		Chhatisgarh Sanskriti Vidya Mandalam, Raipur	95	110	205	88	106	194	84	106	190	95.45	100.00	97.94
11	Goa	Goa Board of Secondary & Higher Secondary Education	1011	1070	2081	1010	1068	2078	981	1046	2027	97.13	97.94	97.55
12	Gujarat	Gujarat Secondary & Higher Secondary Education Board	70485	67728	138213	68535	65517	134052	29127	35960	65087	42.50	54.89	48.55
13	Haryana	Board of School Education Haryana												
14	Himachal Pradesh	H.P. Board of School Education	2828	2709	5537	2820	2701	5521	2445	2456	4901	86.70	90.93	88.77
15	Jammu and Kashmir	The Jammu & Kashmir State Board of School Education	9549	7855	17404	9549	7855	17404	6331	5561	11892	66.30	70.80	68.33
16	Jharkhand	Jharkhand Academic Council, Ranchi	24250	30573	54823	20893	27200	48093	19828	26093	45921	94.90	95.93	95.48
17	Karnataka	Karnataka Secondary Education Examination Board	40915	36719	77634	38000	34586	72586	27721	28625	56346	72.95	82.76	77.63
18	Kerala	Kerala Board of public Examinaton	3783	3698	7481	3767	3684	7451	3674	3634	7308	97.53	98.64	98.08
19		Board of Secondary Education, Madhya Pradesh	84764	81829	166593	80937	79951	160888	42892	48099	90991	52.99	60.16	56.56
20	Madhya Pradesh	Maharshi Patanjali Sanskrit Sansthan,Bhopal(Madhya Pradesh)	115	112	227	111	111	222	63	51	114	56.76	45.95	51.35

						RI	ESULTS OF S	SECONDARY	EXAMINATION	DN- 2023				
				Tab	le 21- Exa	mination				nent wise	- Schedu	led Trib	9	
Sl. No.	State	Name of the Board					I	Number of	Students					
31. 140.	State	Name of the Board	Registered	.	(Regular	(7)	Appeared				Passe	d		
			-	·Private)		(Re	gular +Priv	ate)	Annual (inc	luding supp	lementary)	Pas	s Percenta	ige
			Boys	Girls	Total	Boys	Girls	Total	Boys	Girls	Total	Boys	Girls	Total
21	Maharashtra	Maharashtra State Board of Secondary & Higher Secondary Education	75876	67236	143112	73318	65628	138946	62083	59600	121683	84.68	90.81	87.58
22	Manipur	Board of Secondary Education, Manipur	6721	7315	14036	6665	7272	13937	5393	5747	11140	80.92	79.03	79.93
23	Meghalaya	Meghalaya Board of School Education	20780	28437	49217	20110	27742	47852	9925	14322	24247	49.35	51.63	50.67
24	Mizoram	Mizoram Board of School Education	8653	9829	18482	8343	9537	17880	5998	6713	12711	71.89	70.39	71.09
25	Nagaland	Nagaland Board of School Education	10482	12251	22733	10041	11925	21966	6924	8423	15347	68.96	70.63	69.87
26	New Delhi	Rashtriya Sanskrit Sansthan New Delhi	3	3	6	3	1	4	3	1	4	100.00	100.00	100.00
27	Odisha	Board of Secondary Education, Odisha	62636	68520	131156	59535	66513	126048	57917	65390	123307	97.28	98.31	97.83
28	Punjab	Punjab School Education Board	34	28	62	33	26	59	31	26	57	93.94	100.00	96.61
29	Rajasthan	Board of Secondary Education, Rajasthan	74861	68855	143716	71782	66911	138693	62159	59005	121164	86.59	88.18	87.36
30		Banasthali Vidyapith, Rajasthan	1	14	15	1	14	15	1	14	15	100.00	100.00	100.00
31	Tamil Nadu	State Board of School Educaiton Tamil Nadu	6134	6029	12163	5144	5345	10489	4061	4590	8651	78.95	85.87	82.48
32	Telangana	Telangana State Board of Secondary Education	26838	25421	52259	26646	25253	51899	21841	21194	43035	81.97	83.93	82.92
33	Tripura	Tripura Board of Secondary Education **	5665	6517	12182	5665	6517	12182	5072	5891	10963	89.53	90.39	89.99
34		Madhyamik Shiksha Parishad Uttar Pradesh	12198	10199	22397	10369	9375	19744	8596	8240	16836	82.90	87.89	85.27
35	Uttar Pradesh	Aligarh Muslim University Board of Secondary & Sr.Secondary Education												
36	ottai i iaacsii	U.P. Dayalbag Education Institute	13	22	35	13	22	35	11	22	33	84.62	100.00	94.29
37		UP Board of Secondary Sanskrit Education	73	37	110	73	37	110	49	19	68	67.12	51.35	61.82
38	Uttarakhand	Uttarakhand Board of School Education	2130	2024	4154	1994	1961	3955	1751	1850	3601	87.81	94.34	91.05
39	Ottai akiidilu	Uttarakhand Sanskriti Shiksha Parishad	4	0	4	4	0	4	4	0	4	100.00		100.00
40	West Bengal	West Bengal Board of Secondary Education	20289	26731	47020	19915	26018	45933	15475	17415	32890	77.71	66.93	71.60
41	west pengal	West Bengal Board of Madrasah Education	66	107	173	59	93	152	46	75	121	77.97	80.65	79.61
		Total	743282	751649	1494931	709267	725608	1434875	526866	567235	1094101	74.28	78.17	76.25

^{##} Figures pertains to 'ALIM' and 'High Madarsa' as both are equivalent to High School Examination.

[#] The Institute is mainly meant for Women, Boys enrolment pertains to wards of the staff.

					R	ESULTS OF SEC	ONDARY EXAM	INATION- 202	23		
			,	Гable 22- Е	xamination	Results - C	ver ALL Ma	nagement	wise - Sche	duled Tribe	!
							mber of Stude				
Sl. No.	State	Name of the Board	m . 111				Total, Number		Percentage	of Students pa	assed with
			Total Nun	nber of Studen	ts Passed	pa	ssed with mar	KS		marks 60% & above	
			Boys	Girls	Total	Boys	60% & above Girls	Total	Boys	Girls	Total
1	Control	Central Board of Secondary Education, New Delhi	36176	33478	69654	17701	17596	35297	48.93	52.56	50.67
2	Central	Council for the Indian School Certificate Examinations,New Delhi	4096	3898	7994	2899	3125	6024	70.78	80.17	75.36
3	Andhra Pradesh	Andhra Pradesh, Board of Secondary Education	14633	15368	30001	6957	8047	15004	47.54	52.36	50.01
4	Assam	Assam Secondary Education Council	27701	29783	57484	7435	8163	15598	26.84	27.41	27.13
5		Bihar School Examination Board, Patna	11988	12382	24370	3787	3214	7001	31.59	25.96	28.73
6	Bihar	Bihar Sanskrit Shiksha Board	194	208	402	46	40	86	23.71	19.23	21.39
7		Bihar State Madrasa Education Board, Patna									
8		Chhattisgarh Board of Secondary Education	31592	41950	73542	11088	18509	29597	35.10	44.12	40.25
9	Chhattisgarh	Chhattisgarh Madarsa Board, Raipur									
10		Chhatisgarh Sanskriti Vidya Mandalam, Raipur	84	106	190	66	77	143	78.57	72.64	75.26
11	Goa	Goa Board of Secondary & Higher Secondary Education	981	1046	2027	641	828	1469	65.34	79.16	72.47
12	Gujarat	Gujarat Secondary & Higher Secondary Education Board	29127	35960	65087	9540	14799	24339	32.75	41.15	37.39
13	Haryana	Board of School Education Haryana									
14	Himachal Pradesh	H.P. Board of School Education	2445	2456	4901	1858	2133	3991	75.99	86.85	81.43
15	Jammu and Kashmir	The Jammu & Kashmir State Board of School Education	6331	5561	11892	3497	3314	6811	55.24	59.59	57.27
16	Jharkhand	Jharkhand Academic Council, Ranchi	19828	26093	45921	12825	17366	30191	64.68	66.55	65.75
17	Karnataka	Karnataka Secondary Education Examination Board	27721	28625	56346	17973	22462	40435	64.84	78.47	71.76
18	Kerala	Kerala Board of public Examinaton	3674	3634	7308	1768	2218	3986	48.12	61.03	54.54
19		Board of Secondary Education, Madhya Pradesh	42892	48099	90991	15529	20892	36421	36.20	43.44	40.03
20	Madhya Pradesh	Maharshi Patanjali Sanskrit Sansthan,Bhopal(Madhya Pradesh)	63	51	114	43	40	83	68.25	78.43	72.81

					R	ESULTS OF SEC	ONDARY EXAM	MINATION- 202	23		
			,	Гable 22- Е	xamination	n Results - C	ver ALL Ma	nagement	wise - Sche	duled Tribe	<u> </u>
						Nui	nber of Stude	ents			
Sl. No.	State	Name of the Board	Total Nun	nber of Studen	ts Passed		Fotal, Number ssed with mar		Percentage	e of Students pa marks	assed with
							60% & above			60% & above	
			Boys	Girls	Total	Boys	Girls	Total	Boys	Girls	Total
21	Maharashtra	Maharashtra State Board of Secondary & Higher Secondary Education	62083	59600	121683	31912	36904	68816	51.40	61.92	56.55
22	Manipur	Board of Secondary Education, Manipur	5393	5747	11140	2978	3497	6475	55.22	60.85	58.12
23	Meghalaya	Meghalaya Board of School Education	9925	14322	24247	1639	2645	4284	16.51	18.47	17.67
24	Mizoram	Mizoram Board of School Education	5998	6713	12711	2069	2638	4707	34.49	39.30	37.03
25	Nagaland	Nagaland Board of School Education	6924	8423	15347	3734	5023	8757	53.93	59.63	57.06
26	New Delhi	Rashtriya Sanskrit Sansthan New Delhi	3	1	4	2	0	2	66.67	0.00	50.00
27	Odisha	Board of Secondary Education, Odisha	57917	65390	123307	20068	27556	47624	34.65	42.14	38.62
28	Punjab	Punjab School Education Board	31	26	57	17	22	39	54.84	84.62	68.42
29	Rajasthan	Board of Secondary Education, Rajasthan	62159	59005	121164	17535	18493	36028	28.21	31.34	29.73
30		Banasthali Vidyapith , Rajasthan	1	14	15	1	5	6	100.00	35.71	40.00
31	Tamil Nadu	State Board of School Educaiton Tamil Nadu	4061	4590	8651	1515	2129	3644	37.31	46.38	42.12
32	Telangana	Telangana State Board of Secondary Education	21841	21194	43035	20350	20425	40775	93.17	96.37	94.75
33	Tripura	Tripura Board of Secondary Education **	5072	5891	10963	512	624	1136	10.09	10.59	10.36
34		Madhyamik Shiksha Parishad Uttar Pradesh	8596	8240	16836	5107	5628	10735	59.41	68.30	63.76
35	Uttar Pradesh	Aligarh Muslim University Board of Secondary & Sr.Secondary Education									
36	Ottai i radesii	U.P. Dayalbag Education Institute	11	22	33	4	9	13	36.36	40.91	39.39
37		UP Board of Secondary Sanskrit Education	49	19	68	49	19	68	100.00	100.00	100.00
38	Uttarakhand	Uttarakhand Board of School Education	1751	1850	3601	505	760	1265	28.84	41.08	35.13
39	Uttai akiiailu	Uttarakhand Sanskriti Shiksha Parishad	4	0	4	3	0	3	75.00		75.00
40	Wast Pangal	West Bengal Board of Secondary Education	15475	17415	32890	688	630	1318	4.45	3.62	4.01
41	West Bengal	West Bengal Board of Madrasah Education	46	75	121	1	3	4	2.17	4.00	3.31
		Total	526866	567235	1094101	222342	269833	492175	42.20	47.57	44.98

						F	ESULTS OF	SECONDAR	Y EXAMINAT	ION- 2023				
					Table 23	- Examin	nation Re		vernment	School -S	Scheduled	Tribe		
Sl. No.	State	Name of the Board						Number of	Students					
31. NO.	State	Name of the Board		egistered		(De	Appeared	t.a.)			Passe	ed		
			(кеді	ılar +Priv	atej	(ке	gular +Priv	atej	Annual (inc	luding supp	lementary)	Pass	s Percentage	:
			Boys	Girls	Total	Boys	Girls	Total	Boys	Girls	Total	Boys	Girls	Total
1	Central	Central Board of Secondary Education, New Delhi	14794	17447	32241	14327	17102	31429	8432	10900	19332	58.85	63.74	61.51
2	centrar	Council for the Indian School Certificate Examinations,New Delhi	69	203	272	60	199	259	49	190	239	81.67	95.48	92.28
3	Andhra Pradesh	Andhra Pradesh, Board of Secondary Education	20397	20930	41327	19812	20516	40328	11870	13373	25243	59.91	65.18	62.59
4	Assam	Assam Secondary Education Council	17022	19563	36585	16800	19321	36121	13408	15285	28693	79.81	79.11	79.44
5		Bihar School Examination Board, Patna	18595	19872	38467	14458	15584	30042	11121	11688	22809	76.92	75.00	75.92
6	Bihar	Bihar Sanskrit Shiksha Board												
7		Bihar State Madrasa Education Board, Patna												
8		Chhattisgarh Board of Secondary Education	37393	45993	83386	35814	45199	81013	27634	37735	65369	77.16	83.49	80.69
9	Chhattisgarh	Chhattisgarh Madarsa Board, Raipur												
10		Chhatisgarh Sanskriti Vidya Mandalam, Raipur												
11	Goa	Goa Board of Secondary & Higher Secondary Education	176	214	390	176	214	390	176	212	388	100.00	99.07	99.49
12	Gujarat	Gujarat Secondary & Higher Secondary Education Board	8440	10690	19130	8127	10333	18460	4103	6566	10669	50.49	63.54	57.80
13	Haryana	Board of School Education Haryana												
14	Himachal Pradesh	H.P. Board of School Education	2185	2194	4379	2179	2186	4365	1824	1954	3778	83.71	89.39	86.55
15	Jammu and Kashmir	The Jammu & Kashmir State Board of School Education	7407	6405	13812	7407	6405	13812	4471	4253	8724	60.36	66.40	63.16
16	Jharkhand	Jharkhand Academic Council, Ranchi												
17	Karnataka	Karnataka Secondary Education Examination Board	22899	22583	45482	20986	21104	42090	14776	17243	32019	70.41	81.70	76.07
18	Kerala	Kerala Board of public Examinaton	2527	2460	4987	2516	2450	4966	2458	2413	4871	97.69	98.49	98.09
19		Board of Secondary Education, Madhya Pradesh	74066	74925	148991	70615	73212	143827	37402	43935	81337	52.97	60.01	56.55
20	Madhya Pradesh	Maharshi Patanjali Sanskrit Sansthan,Bhopal(Madhya Pradesh)	12	12	24	12	12	24	1	2	3	8.33	16.67	12.50

			RESULTS OF SECONDARY EXAMINATION- 2023 Table 23 - Examination Results -Government School -Scheduled Tribe Number of Students												
					Table 23	- Examir	nation Re			School -S	cheduled	Tribe			
G1 37	a. .							Number of	Students						
Sl. No.	State	Name of the Board	R	egistered			Appeared				Passe	ed			
			(Regi	ılar +Priv	ate)	(Re	gular +Priv	rate)	Annual (inc	luding supp	lementary)	Pass	Percentage	<u>, </u>	
			Boys	Girls	Total	Boys	Girls	Total	Boys	Girls	Total	Boys	Girls	Total	
21	Maharashtra	Maharashtra State Board of Secondary & Higher Secondary Education	12435	13439	25874	12022	13199	25221	10621	12262	22883	88.35	92.90	90.73	
22	Manipur	Board of Secondary Education, Manipur	1696	1759	3455	1665	1730	3395	1190	1152	2342	71.47	66.59	68.98	
23	Meghalaya	Meghalaya Board of School Education													
24	Mizoram	Mizoram Board of School Education	3150	3698	6848	2995	3553	6548	1756	2028	3784	58.63	57.08	57.79	
25	Nagaland	Nagaland Board of School Education	3061	4383	7444	2868	4206	7074	1082	1677	2759	37.73	39.87	39.00	
26	New Delhi	Rashtriya Sanskrit Sansthan New Delhi													
27	Odisha	Board of Secondary Education, Odisha	39456	46046	85502	37382	44752	82134	36335	44076	80411	97.20	98.49	97.90	
28	Punjab	Punjab School Education Board	7	5	12	7	5	12	7	5	12	100.00	100.00	100.00	
29	Rajasthan	Board of Secondary Education, Rajasthan	54527	58673	113200	51792	56856	108648	44144	49599	93743	85.23	87.24	86.28	
30		Banasthali Vidyapith, Rajasthan													
31	Tamil Nadu	State Board of School Educaiton Tamil Nadu	4724	4825	9549	3855	4208	8063	2927	3521	6448	75.93	83.67	79.97	
32	Telangana	Telangana State Board of Secondary Education													
33	Tripura	Tripura Board of Secondary Education **	5665	6517	12182	5665	6517	12182	5072	5891	10963	89.53	90.39	89.99	
34		Madhyamik Shiksha Parishad Uttar Pradesh	726	1021	1747	663	981	1644	493	833	1326	74.36	84.91	80.66	
35	Uttar Pradesh	Aligarh Muslim University Board of Secondary & Sr.Secondary Education													
36	ottai i raacon	U.P. Dayalbag Education Institute													
37		UP Board of Secondary Sanskrit Education													
38	Uttarakhand	Uttarakhand Board of School Education	942	1226	2168	881	1187	2068	736	1109	1845	83.54	93.43	89.22	
39	ottai akiiailu	Uttarakhand Sanskriti Shiksha Parishad													
40	West Bengal	West Bengal Board of Secondary Education													
41	west pengal	West Bengal Board of Madrasah Education													
		Total	352371	385083	737454	333084	371031	704115	242088	287902	529990	72.68	77.60	75.27	

^{##} Figures pertains to 'ALIM' and 'High Madarsa' as both are equivalent to High School Examination.

 $[\]mbox{\tt\#}$ The Institute is mainly meant for Women, Boys enrolment pertains to wards of the staff.

					R	ESULTS OF SEC	ONDARY EXAM	IINATION- 202	23		
				Table 2	4- Examina	tion Result	s - Governn	nent Schoo	l - Schedule	ed Tribe	
	_						nber of Stude				
Sl. No.	State	Name of the Board					Total, Number		Percentage	e of Students pa	ssed with
			Total Nun	iber of Studen	ts Passed	pa	ssed with mar	KS		marks	
		-	Boys	Girls	Total	Boys	60% & above Girls	Total	Boys	60% & above Girls	Total
1		Central Board of Secondary Education, New Delhi	8432	10900	19332	2202	3023	5225	·	27.73	27.03
2	Central	Council for the Indian School Certificate Examinations.New Delhi	49	190	239	40	156	196	81.63	82.11	82.01
3	Andhra Pradesh	Andhra Pradesh, Board of Secondary Education	11870	13373	25243	4937	6449	11386	41.59	48.22	45.11
4	Assam	Assam Secondary Education Council	13408	15285	28693	2748	3247	5995	20.50	21.24	20.89
5		Bihar School Examination Board, Patna	11121	11688	22809	3446	3005	6451	30.99	25.71	28.28
6	Bihar	Bihar Sanskrit Shiksha Board									
7		Bihar State Madrasa Education Board, Patna									
8		Chhattisgarh Board of Secondary Education	27634	37735	65369	9151	15830	24981	33.12	41.95	38.22
9	Chhattisgarh	Chhattisgarh Madarsa Board, Raipur									
10		Chhatisgarh Sanskriti Vidya Mandalam, Raipur									
11	Goa	Goa Board of Secondary & Higher Secondary Education	176	212	388	113	170	283	64.20	80.19	72.94
12	Gujarat	Gujarat Secondary & Higher Secondary Education Board	4103	6566	10669	1598	3108	4706	38.95	47.33	44.11
13	Haryana	Board of School Education Haryana									
14	Himachal Pradesh	H.P. Board of School Education	1824	1954	3778	1285	1636	2921	70.45	83.73	77.32
15	Jammu and Kashmir	The Jammu & Kashmir State Board of School Education	4471	4253	8724	2039	2150	4189	45.61	50.55	48.02
16	Jharkhand	Jharkhand Academic Council, Ranchi									
17	Karnataka	Karnataka Secondary Education Examination Board	14776	17243	32019	9294	13335	22629	62.90	77.34	70.67
18	Kerala	Kerala Board of public Examinaton	2458	2413	4871	1104	1407	2511	44.91	58.31	51.55
19		Board of Secondary Education, Madhya Pradesh	37402	43935	81337	12665	18298	30963	33.86	41.65	38.07
20	Madhya Pradesh	Maharshi Patanjali Sanskrit Sansthan,Bhopal(Madhya Pradesh)	1	2	3	0	2	2	0.00	100.00	66.67

					RI	ESULTS OF SEC	ONDARY EXAN	MINATION- 202	23		
				Table 2	4- Examina	tion Result	s - Governn	nent Schoo	l - Schedule	d Tribe	
						Nur	nber of Stude	ents			
Sl. No.	State	Name of the Board	Total Nun	nber of Studen	ts Passed		otal, Number ssed with mar		Percentage	of Students pa marks	assed with
							60% & above			60% & above	
			Boys	Girls	Total	Boys	Girls	Total	Boys	Girls	Total
21	Maharashtra	Maharashtra State Board of Secondary & Higher Secondary Education	10621	12262	22883	5479	7578	13057	51.59	61.80	57.06
22	Manipur	Board of Secondary Education, Manipur	1190	1152	2342	617	620	1237	51.85	53.82	52.82
23	Meghalaya	Meghalaya Board of School Education									
24	Mizoram	Mizoram Board of School Education	1756	2028	3784	292	480	772	16.63	23.67	20.40
25	Nagaland	Nagaland Board of School Education	1082	1677	2759	254	426	680	23.48	25.40	24.65
26	New Delhi	Rashtriya Sanskrit Sansthan New Delhi									
27	Odisha	Board of Secondary Education, Odisha	36335	44076	80411	12427	18960	31387	34.20	43.02	39.03
28	Punjab	Punjab School Education Board	7	5	12	3	4	7	42.86	80.00	58.33
29	Rajasthan	Board of Secondary Education, Rajasthan	44144	49599	93743	9001	12742	21743	20.39	25.69	23.19
30		Banasthali Vidyapith, Rajasthan									
31	Tamil Nadu	State Board of School Educaiton Tamil Nadu	2927	3521	6448	950	1446	2396	32.46	41.07	37.16
32	Telangana	Telangana State Board of Secondary Education									
33	Tripura	Tripura Board of Secondary Education **	5072	5891	10963	512	624	1136	10.09	10.59	10.36
34		Madhyamik Shiksha Parishad Uttar Pradesh	493	833	1326	232	517	749	47.06	62.06	56.49
35	Uttar Pradesh	Aligarh Muslim University Board of Secondary & Sr.Secondary Education									
36	Ottai i i aucsii	U.P. Dayalbag Education Institute									
37		UP Board of Secondary Sanskrit Education									
38	Uttarakhand	Uttarakhand Board of School Education	736	1109	1845	172	370	542	23.37	33.36	29.38
39	U WAI AKIIAIIU	Uttarakhand Sanskriti Shiksha Parishad									
40	West Pengel	West Bengal Board of Secondary Education									
41	West Bengal	West Bengal Board of Madrasah									
		Education									
		Total	242088	287902	529990	80561	115583	196144	33.28	40.15	37.01

									Y EXAMINAT					
				Ta	able 25 - E	Examinati				led Schoo	l - Schedu	led Tribe		
Sl. No.	State	Name of the Board						Number of	Students					
				legistered ular +Priv			Appeared gular +Priv				Passe			
					,	,			Annual (inc				Percentage	
1		Central Board of Secondary Education, New Delhi	Boys 103	Girls 108	Total 211	Boys 102	Girls 106	Total 208	Boys 90	Girls 82	Total 172	Boys 88.24	Girls 77.36	Total 82.69
2	Central	Council for the Indian School Certificate Examinations,New Delhi	75	17	92	75	17	92	74	17	91	98.67	100.00	98.91
3	Andhra Pradesh	Andhra Pradesh, Board of Secondary Education	352	413	765	325	374	699	149	202	351	45.85	54.01	50.21
4	Assam	Assam Secondary Education Council	10008	11250	21258	9642	10944	20586	7131	7990	15121	73.96	73.01	73.45
5		Bihar School Examination Board, Patna	1145	1122	2267	1146	916	2062	867	694	1561	75.65	75.76	75.70
6	Bihar	Bihar Sanskrit Shiksha Board	254	268	522	238	254	492	194	208	402	81.51	81.89	81.71
7		Bihar State Madrasa Education Board, Patna												
8		Chhattisgarh Board of Secondary Education												
9	Chhattisgarh	Chhattisgarh Madarsa Board, Raipur												
10		Chhatisgarh Sanskriti Vidya Mandalam, Raipur	45	34	79	43	34	77	41	34	75	95.35	100.00	97.40
11	Goa	Goa Board of Secondary & Higher Secondary Education	831	852	1683	830	850	1680	802	830	1632	96.63	97.65	97.14
12	Gujarat	Gujarat Secondary & Higher Secondary Education Board	54051	50498	104549	52528	48754	101282	20335	25188	45523	38.71	51.66	44.95
13	Haryana	Board of School Education Haryana												
14	Himachal Pradesh	H.P. Board of School Education												
15	Jammu and Kashmir	The Jammu & Kashmir State Board of School Education												
16	Jharkhand	Jharkhand Academic Council, Ranchi												
17	Karnataka	Karnataka Secondary Education Examination Board	10979	9455	20434	10210	8944	19154	7456	7322	14778	73.03	81.86	77.15
18	Kerala	Kerala Board of public Examinaton	1193	1189	2382	1188	1185	2373	1153	1172	2325	97.05	98.90	97.98
19		Board of Secondary Education, Madhya Pradesh											_	
20	Madhya Pradesh	Maharshi Patanjali Sanskrit Sansthan,Bhopal(Madhya Pradesh)												

						F	ESULTS OF	SECONDAR	Y EXAMINAT	ION- 2023				
				Ta	able 25 - E	xaminati	on Resu			led Schoo	l - Schedu	led Tribe		
GL N	G	V 64 5						Number of	Students					
Sl. No.	State	Name of the Board		Registered ular +Priv		(Do	Appeared gular +Priv	rata)			Passe	ed		
			(Keg		atej			atej	Annual (inc	luding supp	lementary)	Pass	Percentage	
			Boys	Girls	Total	Boys	Girls	Total	Boys	Girls	Total	Boys	Girls	Total
21	Maharashtra	Maharashtra State Board of Secondary & Higher Secondary Education	52110	43919	96029	50283	42782	93065	41910	38505	80415	83.35	90.00	86.41
22	Manipur	Board of Secondary Education, Manipur	227	202	429	223	201	424	195	182	377	87.44	90.55	88.92
23	Meghalaya	Meghalaya Board of School Education												
24	Mizoram	Mizoram Board of School Education	1217	1554	2771	1154	1500	2654	830	1010	1840	71.92	67.33	69.33
25	Nagaland	Nagaland Board of School Education												
26	New Delhi	Rashtriya Sanskrit Sansthan New Delhi												
27	Odisha	Board of Secondary Education, Odisha	19590	19279	38869	18710	18715	37425	18212	18333	36545	97.34	97.96	97.65
28	Punjab	Punjab School Education Board	3	4	7	3	4	7	2	4	6	66.67	100.00	85.71
29	Rajasthan	Board of Secondary Education, Rajasthan												
30		Banasthali Vidyapith , Rajasthan												
31	Tamil Nadu	State Board of School Educaiton Tamil Nadu	793	701	1494	682	640	1322	564	593	1157	82.70	92.66	87.52
32	Telangana	Telangana State Board of Secondary Education												
33	Tripura	Tripura Board of Secondary Education **												
34		Madhyamik Shiksha Parishad Uttar Pradesh	2764	2187	4951	2658	2123	4781	2211	1817	4028	83.18	85.59	84.25
35	Uttar Pradesh	Aligarh Muslim University Board of Secondary & Sr.Secondary Education												
36	ottai i iaucsii	U.P. Dayalbag Education Institute	0	1	1	0	1	1	0	1	1		100.00	100.00
37		UP Board of Secondary Sanskrit Education	49	20	69	49	20	69	35	11	46	71.43	55.00	66.67
38	Uttarakhand	Uttarakhand Board of School Education	345	293	638	319	281	600	280	261	541	87.77	92.88	90.17
39	ottai akiiailu	Uttarakhand Sanskriti Shiksha Parishad	4	0	4	4	0	4	4	0	4	100.00		100.00
40	West Bengal	West Bengal Board of Secondary Education												
41	west bengal	West Bengal Board of Madrasah Education	66	107	173	59	93	152	46	75	121	77.97	80.65	79.61
		Total	156204		299677		138738	289209	102581	104531	207112	68.17	75.34	71.61

Note ** Registered candidates are not provided , Hence Apppeared candidates are treated as Registered

^{##} Figures pertains to 'ALIM' and 'High Madarsa' as both are equivalent to High School Examination.

[#] The Institute is mainly meant for Women, Boys enrolment pertains to wards of the staff.

					R	ESULTS OF SEC	ONDARY EXAM	INATION- 202	23		
				T	able 26- Ex	amination	Results - Go	vernment	Aided Schoo	ol	
	_						nber of Stude				
Sl. No.	State	Name of the Board	m . 11	1 (6) 1			Total, Number		Percentage	of Students pa	ssed with
			Total Nun	iber of Studen	ts Passed	pa	ssed with mar	KS		marks 60% & above	
			Boys	Girls	Total	Boys	Girls	Total	Boys	Girls	Total
1	Central	Central Board of Secondary Education, New Delhi	90	82	172	48	57	105	·	69.51	61.05
2	Central	Council for the Indian School Certificate Examinations,New Delhi	74	17	91	71	15	86	95.95	88.24	94.51
3	Andhra Pradesh	Andhra Pradesh, Board of Secondary Education	149	202	351	45	88	133	30.20	43.56	37.89
4	Assam	Assam Secondary Education Council	7131	7990	15121	1302	1576	2878	18.26	19.72	19.03
5		Bihar School Examination Board, Patna	867	694	1561	341	209	550	39.33	30.12	35.23
6	Bihar	Bihar Sanskrit Shiksha Board	194	208	402	46	40	86	23.71	19.23	21.39
7		Bihar State Madrasa Education Board, Patna									
8		Chhattisgarh Board of Secondary Education									
9	Chhattisgarh	Chhattisgarh Madarsa Board, Raipur									
10		Chhatisgarh Sanskriti Vidya Mandalam, Raipur	41	34	75	27	23	50	65.85	67.65	66.67
11	Goa	Goa Board of Secondary & Higher Secondary Education	802	830	1632	525	654	1179	65.46	78.80	72.24
12	Gujarat	Gujarat Secondary & Higher Secondary Education Board	20335	25188	45523	5419	9134	14553	26.65	36.26	31.97
13	Haryana	Board of School Education Haryana									
14	Himachal Pradesh	H.P. Board of School Education									
15	Jammu and Kashmir	The Jammu & Kashmir State Board of School Education									
16	Jharkhand	Jharkhand Academic Council, Ranchi									
17	Karnataka	Karnataka Secondary Education Examination Board	7456	7322	14778	4484	5566	10050	60.14	76.02	68.01
18	Kerala	Kerala Board of public Examinaton	1153	1172	2325	616	770	1386	53.43	65.70	59.61
19		Board of Secondary Education, Madhya Pradesh									
20	Madhya Pradesh	Maharshi Patanjali Sanskrit Sansthan,Bhopal(Madhya Pradesh)									

					R	ESULTS OF SEC	ONDARY EXAM	MINATION- 202	23		
				T	able 26- Ex	amination	Results - Go	vernment	Aided Schoo	ol	
						Nur	nber of Stude	ents			
Sl. No.	State	Name of the Board	Total Nun	nber of Studen	ts Passed		Total, Number ssed with mar		Percentage	of Students pa marks	issed with
							60% & above			60% & above	
			Boys	Girls	Total	Boys	Girls	Total	Boys	Girls	Total
21	Maharashtra	Maharashtra State Board of Secondary & Higher Secondary Education	41910	38505	80415	21501	24277	45778	51.30	63.05	56.93
22	Manipur	Board of Secondary Education, Manipur	195	182	377	119	129	248	61.03	70.88	65.78
23	Meghalaya	Meghalaya Board of School Education									
24	Mizoram	Mizoram Board of School Education	830	1010	1840	142	252	394	17.11	24.95	21.41
25	Nagaland	Nagaland Board of School Education									
26	New Delhi	Rashtriya Sanskrit Sansthan New Delhi									
27	Odisha	Board of Secondary Education, Odisha	18212	18333	36545	6345	7244	13589	34.84	39.51	37.18
28	Punjab	Punjab School Education Board	2	4	6	1	4	5	50.00	100.00	83.33
29	Rajasthan	Board of Secondary Education, Rajasthan									
30		Banasthali Vidyapith, Rajasthan									
31	Tamil Nadu	State Board of School Educaiton Tamil Nadu	564	593	1157	192	316	508	34.04	53.29	43.91
32	Telangana	Telangana State Board of Secondary Education									
33	Tripura	Tripura Board of Secondary Education **									
34		Madhyamik Shiksha Parishad Uttar Pradesh	2211	1817	4028	1140	1090	2230	51.56	59.99	55.36
35	Uttar Pradesh	Aligarh Muslim University Board of Secondary & Sr.Secondary Education									
36	Ottai i i auesii	U.P. Dayalbag Education Institute	0	1	1	0	1	1		100.00	100.00
37		UP Board of Secondary Sanskrit Education	35	11	46	35	11	46	100.00	100.00	100.00
38	Uttarakhand	Uttarakhand Board of School Education	280	261	541	56	100	156	20.00	38.31	28.84
39	U WAI AKIIAIIU	Uttarakhand Sanskriti Shiksha Parishad	4	0	4	3	0	3	75.00		75.00
40		West Bengal Board of Secondary									
	West Bengal	Education West Bengal Board of Madrasah									
41		Education	46	75	121	1	3	4	2.17	4.00	3.31
		Total	102581	104531	207112	42459	51559	94018	41.39	49.32	45.39

						R	ESULTS OF	SECONDARY	EXAMINATI	ON- 2023				
				T	able 27 - I	Examinat				d School	Schedule	d Tribe		
Sl. No.	State	Name of the Board						Number of	Students					
				egistered llar +Priva	ite)	ſRe	Appeared gular +Priv	ate)			Passe			
			Boys	Girls	Total	Boys	Girls	Total	Annual (inc	luding supp Girls	lementary) Total	Pas Boys	s Percenta Girls	ge Total
1	Control	Central Board of Secondary Education, New Delhi	21791	16543	38334	21513	16430	37943	19365	15175	34540	90.02	92.36	91.03
2	Central	Council for the Indian School Certificate Examinations,New Delhi	4162	3794	7956	4119	3778	7897	3973	3691	7664	96.46	97.70	97.05
3	Andhra Pradesh	Andhra Pradesh, Board of Secondary Education	3320	2105	5425	3279	2076	5355	2614	1793	4407	79.72	86.37	82.30
4	Assam	Assam Secondary Education Council	8162	7398	15560	8041	7328	15369	7162	6508	13670	89.07	88.81	88.95
5		Bihar School Examination Board, Patna												
6	Bihar	Bihar Sanskrit Shiksha Board												
7		Bihar State Madrasa Education Board, Patna												
8		Chhattisgarh Board of Secondary Education	5458	4955	10413	5301	4901	10202	3958	4215	8173	74.67	86.00	80.11
9	Chhattisgarh	Chhattisgarh Madarsa Board, Raipur												
10		Chhatisgarh Sanskriti Vidya Mandalam, Raipur	50	76	126	45	72	117	43	72	115	95.56	100.00	98.29
11	Goa	Goa Board of Secondary & Higher Secondary Education	3	4	7	3	4	7	3	4	7	100.00	100.00	100.00
12	Gujarat	Gujarat Secondary & Higher Secondary Education Board	7153	5438	12591	7052	5353	12405	4155	3478	7633	58.92	64.97	61.53
13	Haryana	Board of School Education Haryana												
14	Himachal Pradesh	H.P. Board of School Education	643	515	1158	641	515	1156	621	502	1123	96.88	97.48	97.15
15	Jammu and Kashmir	The Jammu & Kashmir State Board of School Education	2142	1450	3592	2142	1450	3592	1860	1308	3168	86.83	90.21	88.20
16	Jharkhand	Jharkhand Academic Council, Ranchi												
17	Karnataka	Karnataka Secondary Education Examination Board	7037	4681	11718	6804	4538	11342	5489	4060	9549	80.67	89.47	84.19
18	Kerala	Kerala Board of public Examinaton	63	49	112	63	49	112	63	49	112	100.00	100.00	100.00
19		Board of Secondary Education, Madhya Pradesh	10698	6904	17602	10322	6739	17061	5490	4164	9654	53.19	61.79	56.59
20	Madhya Pradesh	Maharshi Patanjali Sanskrit Sansthan,Bhopal(Madhya Pradesh)	103	100	203	99	99	198	62	49	111	62.63	49.49	56.06

			RESULTS OF SECONDARY EXAMINATION- 2023 Table 27 - Examination Results -Private Un-Aided School -Scheduled Tribe Number of Students												
				T	able 27 - I	xaminat				d School	-Schedule	d Tribe			
G1 37	a. .							Number of	Students						
Sl. No.	State	Name of the Board		egistered			Appeared				Passe	ed			
			(Regu	lar +Priva	te)	(Re	gular +Priv	ate)	Annual (inc	luding supp	lementary)	Pas	s Percenta	ge	
			Boys	Girls	Total	Boys	Girls	Total	Boys	Girls	Total	Boys	Girls	Total	
21	Maharashtra	Maharashtra State Board of Secondary & Higher Secondary Education	11323	9866	21189	11005	9635	20640	9544	8821	18365	86.72	91.55	88.98	
22	Manipur	Board of Secondary Education, Manipur	4798	5354	10152	4777	5341	10118	4008	4413	8421	83.90	82.62	83.23	
23	Meghalaya	Meghalaya Board of School Education													
24	Mizoram	Mizoram Board of School Education	3262	3323	6585	3194	3272	6466	2660	2737	5397	83.28	83.65	83.47	
25	Nagaland	Nagaland Board of School Education	7421	7868	15289	7173	7719	14892	5842	6746	12588	81.44	87.39	84.53	
26	New Delhi	Rashtriya Sanskrit Sansthan New Delhi	3	3	6	3	1	4	3	1	4	100.00	100.00	100.00	
27	Odisha	Board of Secondary Education, Odisha	3590	3195	6785	3443	3046	6489	3370	2981	6351	97.88	97.87	97.87	
28	Punjab	Punjab School Education Board	24	17	41	23	16	39	22	16	38	95.65	100.00	97.44	
29	Rajasthan	Board of Secondary Education, Rajasthan	20284	10137	30421	19953	10020	29973	18012	9401	27413	90.27	93.82	91.46	
30		Banasthali Vidyapith , Rajasthan	1	14	15	1	14	15	1	14	15	100.00	100.00	100.00	
31	Tamil Nadu	State Board of School Educaiton Tamil Nadu	617	503	1120	607	497	1104	570	476	1046	93.90	95.77	94.75	
32	Telangana	Telangana State Board of Secondary Education													
33	Tripura	Tripura Board of Secondary Education **													
34		Madhyamik Shiksha Parishad Uttar Pradesh	8680	6979	15659	7029	6259	13288	5881	5585	11466	83.67	89.23	86.29	
35	Uttar Pradesh	Aligarh Muslim University Board of Secondary & Sr.Secondary Education													
36	ottai i radesii	U.P. Dayalbag Education Institute	13	21	34	13	21	34	11	21	32	84.62	100.00	94.12	
37		UP Board of Secondary Sanskrit Education	24	17	41	24	17	41	14	8	22	58.33	47.06	53.66	
38	Uttarakhand	Uttarakhand Board of School Education	843	505	1348	794	493	1287	735	480	1215	92.57	97.36	94.41	
39	Uttai dKiidiiti	Uttarakhand Sanskriti Shiksha Parishad													
40	Most Pong-1	West Bengal Board of Secondary Education													
41	West Bengal	West Bengal Board of Madrasah Education													
		Total	131668	101814	233482	127463	99683	227146	105531	86768	192299	82.79	87.04	84.66	

^{##} Figures pertains to 'ALIM' and 'High Madarsa' as both are equivalent to High School Examination.

 $[\]mbox{\tt\#}$ The Institute is mainly meant for Women, Boys enrolment pertains to wards of the staff.

					R	ESULTS OF SEC	ONDARY EXAN	MINATION- 202	23		
				Table 28-	Examinati		- Private Ur		ool -Schedu	led Tribe	
	_						nber of Stude				
Sl. No.	State	Name of the Board	T-4-1 N	. h 6 Ct d	4 - D d		Total, Number		Percentage	e of Students pa	assed with
			i otai nun	nber of Studen	ts Passea	pa	ssed with mar	KS		marks 60% & above	
			Boys	Girls	Total	Boys	Girls	Total	Boys	Girls	Total
1	0	Central Board of Secondary Education, New Delhi	19365	15175	34540	10173	9406	19579	52.53	61.98	56.69
2	Central	Council for the Indian School Certificate Examinations,New Delhi	3973	3691	7664	2788	2954	5742	70.17	80.03	74.92
3	Andhra Pradesh	Andhra Pradesh, Board of Secondary Education	2614	1793	4407	1975	1510	3485	75.55	84.22	79.08
4	Assam	Assam Secondary Education Council	7162	6508	13670	3385	3340	6725	47.26	51.32	49.20
5		Bihar School Examination Board, Patna									
6	Bihar	Bihar Sanskrit Shiksha Board									
7		Bihar State Madrasa Education Board, Patna									
8		Chhattisgarh Board of Secondary Education	3958	4215	8173	1937	2679	4616	48.94	63.56	56.48
9	Chhattisgarh	Chhattisgarh Madarsa Board, Raipur									
10		Chhatisgarh Sanskriti Vidya Mandalam, Raipur	43	72	115	39	54	93	90.70	75.00	80.87
11	Goa	Goa Board of Secondary & Higher Secondary Education	3	4	7	3	4	7	100.00	100.00	100.00
12	Gujarat	Gujarat Secondary & Higher Secondary Education Board	4155	3478	7633	2258	2159	4417	54.34	62.08	57.87
13	Haryana	Board of School Education Haryana									
14	Himachal Pradesh	H.P. Board of School Education	621	502	1123	573	497	1070	92.27	99.00	95.28
15	Jammu and Kashmir	The Jammu & Kashmir State Board of School Education	1860	1308	3168	1458	1164	2622	78.39	88.99	82.77
16	Jharkhand	Jharkhand Academic Council, Ranchi									
17	Karnataka	Karnataka Secondary Education Examination Board	5489	4060	9549	4195	3561	7756	76.43	87.71	81.22
18	Kerala	Kerala Board of public Examinaton	63	49	112	48	41	89	76.19	83.67	79.46
19		Board of Secondary Education, Madhya Pradesh	5490	4164	9654	2864	2594	5458	52.17	62.30	56.54
20	Madhya Pradesh	Maharshi Patanjali Sanskrit Sansthan,Bhopal(Madhya Pradesh)	62	49	111	43	38	81	69.35	77.55	72.97

					R	ESULTS OF SEC	ONDARY EXAM	INATION- 202	23		
				Table 28-	Examinati	on Results	- Private Un	-Aided Sch	ool -Schedu	led Tribe	
						Nur	nber of Stude	ents			
Sl. No.	State	Name of the Board	Total Nun	ıber of Studen	ts Passed		otal, Number of ssed with mar		Percentage	of Students pa marks	assed with
							60% & above			60% & above	
			Boys	Girls	Total	Boys	Girls	Total	Boys	Girls	Total
21	Maharashtra	Maharashtra State Board of Secondary & Higher Secondary Education	9544	8821	18365	4924	5039	9963	51.59	57.13	54.25
22	Manipur	Board of Secondary Education, Manipur	4008	4413	8421	2242	2748	4990	55.94	62.27	59.26
23	Meghalaya	Meghalaya Board of School Education									
24	Mizoram	Mizoram Board of School Education	2660	2737	5397	1308	1430	2738	49.17	52.25	50.73
25	Nagaland	Nagaland Board of School Education	5842	6746	12588	3480	4597	8077	59.57	68.14	64.16
26	New Delhi	Rashtriya Sanskrit Sansthan New Delhi	3	1	4	2	0	2	66.67	0.00	50.00
27	Odisha	Board of Secondary Education, Odisha	3370	2981	6351	1296	1352	2648	38.46	45.35	41.69
28	Punjab	Punjab School Education Board	22	16	38	13	14	27	59.09	87.50	71.05
29	Rajasthan	Board of Secondary Education, Rajasthan	18012	9401	27413	8534	5749	14283	47.38	61.15	52.10
30		Banasthali Vidyapith, Rajasthan	1	14	15	1	5	6	100.00	35.71	40.00
31	Tamil Nadu	State Board of School Educaiton Tamil Nadu	570	476	1046	373	367	740	65.44	77.10	70.75
32	Telangana	Telangana State Board of Secondary Education									
33	Tripura	Tripura Board of Secondary Education **									
34		Madhyamik Shiksha Parishad Uttar Pradesh	5881	5585	11466	3732	4020	7752	63.46	71.98	67.61
35	Uttar Pradesh	Aligarh Muslim University Board of Secondary & Sr.Secondary Education									
36	Ottai i rauesii	U.P. Dayalbag Education Institute	11	21	32	4	8	12	36.36	38.10	37.50
37		UP Board of Secondary Sanskrit Education	14	8	22	14	8	22	100.00	100.00	100.00
38	Uttarakhand	Uttarakhand Board of School Education	735	480	1215	277	290	567	37.69	60.42	46.67
39	Uttai akiiaiid	Uttarakhand Sanskriti Shiksha Parishad									
40	West Pengel	West Bengal Board of Secondary Education									
41	West Bengal	West Bengal Board of Madrasah									
<u> </u>		Education	405534	0.55.0	400000	EE022	FF (22	440555	F4.00		F0.25
		Total	105531	86768	192299	57939	55628	113567	54.90	64.11	59.06

								SECONDARY						
					Ta	ble 29 - 1		ion Result		- Schedu	led Tribe	!		
Sl. No.	State	Name of the Board		Registered gular +Privat	·e)	(Re	Appeared				Pass			
			Boys	Girls	Total	Boys	Girls	Total	Ann Boys	ual (includ Girls	ing Total	Pas Boys	s Percenta Girls	ge Total
1	Central	Central Board of Secondary Education, New Delhi	8930	7690	16620	8792	7594	16386	8289	7321	15610	94.28	96.41	95.26
2	Central	Council for the Indian School Certificate Examinations, New Delhi												
3	Andhra Pradesh	Andhra Pradesh, Board of Secondary Education												
4	Assam	Assam Secondary Education Council												
5		Bihar School Examination Board, Patna												
6	Bihar	Bihar Sanskrit Shiksha Board												
7		Bihar State Madrasa Education Board, Patna												
8		Chhattisgarh Board of Secondary Education												
9	Chhattisgarh	Chhattisgarh Madarsa Board, Raipur												
10		Chhatisgarh Sanskriti Vidya Mandalam, Raipur												
11	Goa	Goa Board of Secondary & Higher Secondary Education	1	0	1	1	0	1	0	0	0	0.00		0.00
12	Gujarat	Gujarat Secondary & Higher Secondary Education Board	841	1102	1943	828	1077	1905	534	728	1262	64.49	67.60	66.25
13	Haryana	Board of School Education Haryana												
14	Himachal Pradesh	H.P. Board of School Education												
15	Jammu and Kashmir	The Jammu & Kashmir State Board of School Education												
16	Jharkhand	Jharkhand Academic Council, Ranchi												
17	Karnataka	Karnataka Secondary Education Examination Board												
18	Kerala	Kerala Board of public Examinaton												
19		Board of Secondary Education, Madhya Pradesh												
20	Madhya Pradesh	Maharshi Patanjali Sanskrit Sansthan,Bhopal(Madhya Pradesh)												

						F	RESULTS OF	SECONDARY	EXAMINATI	ON- 2023				
					Ta	ble 29 - 1			ts -Others	- Schedu	led Tribe	!		
Sl. No.	State	Name of the Board					I	Number of	Students					
31. NO.	State	Name of the Board	(D.	Registered		(D.	Appeared				Pass	sed		
			(ке	gular +Priva	tej	(Re	gular +Priva	атеј	Ann	ual (includ	ing	Pas	s Percentag	ge
			Boys	Girls	Total	Boys	Girls	Total	Boys	Girls	Total	Boys	Girls	Total
21	Maharashtra	Maharashtra State Board of Secondary & Higher Secondary Education	8	12	20	8	12	20	8	12	20	100.00	100.00	100.00
22	Manipur	Board of Secondary Education, Manipur												
23	Meghalaya	Meghalaya Board of School Education												
24	Mizoram	Mizoram Board of School Education	1024	1254	2278	1000	1212	2212	752	938	1690	75.20	77.39	76.40
25	Nagaland	Nagaland Board of School Education												
26	New Delhi	Rashtriya Sanskrit Sansthan New Delhi												
27	Odisha	Board of Secondary Education, Odisha												
28	Punjab	Punjab School Education Board	0	2	2	0	1	1	0	1	1		100.00	100.00
29	Rajasthan	Board of Secondary Education, Rajasthan	50	45	95	37	35	72	3	5	8	8.11	14.29	11.11
30		Banasthali Vidyapith , Rajasthan												
31	Tamil Nadu	State Board of School Educaiton Tamil Nadu												
32	Telangana	Telangana State Board of Secondary Education												
33	Tripura	Tripura Board of Secondary Education **												
34		Madhyamik Shiksha Parishad Uttar Pradesh	28	12	40	19	12	31	11	5	16	57.89	41.67	51.61
35	Uttar Pradesh	Aligarh Muslim University Board of Secondary & Sr.Secondary Education												
36	o ttui 11uuoon	U.P. Dayalbag Education Institute												
37		UP Board of Secondary Sanskrit Education												
38	Uttarakhand	Uttarakhand Board of School Education												
39	U WAI AKIIAIIU	Uttarakhand Sanskriti Shiksha Parishad												
40	- West Bengal	West Bengal Board of Secondary Education												
41	west bengal	West Bengal Board of Madrasah Education												
		Total	10882	10117	20999	10685	9943	20628	9597	9010	18607	89.82	90.62	90.20

^{##} Figures pertains to 'ALIM' and 'High Madarsa' as both are equivalent to High School Examination.

 $[\]mbox{\tt\#}$ The Institute is mainly meant for Women, Boys enrolment pertains to wards of the staff.

					RI	SULTS OF SEC	ONDARY EXAM	MINATION- 202	23		
				T	able 30- Ex	kamination	Results - 0	thers - Sch	eduled Trib	e	
							nber of Stude				
Sl. No.	State	Name of the Board	Total Num	ber of Studen	ts Passed		otal, Number ssed with mar		Percentage	e of Students pa marks	issed with
							60% & above			60% & above	
			Boys	Girls	Total	Boys	Girls	Total	Boys	Girls	Total
1	Central	Central Board of Secondary Education, New Delhi	8289	7321	15610	5278	5110	10388	63.67	69.80	66.55
2	Central	Council for the Indian School Certificate Examinations,New Delhi									
3	Andhra Pradesh	Andhra Pradesh, Board of Secondary Education									
4	Assam	Assam Secondary Education Council									
5		Bihar School Examination Board, Patna									
6	Bihar	Bihar Sanskrit Shiksha Board									
7		Bihar State Madrasa Education Board, Patna									
8		Chhattisgarh Board of Secondary Education									
9	Chhattisgarh	Chhattisgarh Madarsa Board, Raipur									
10		Chhatisgarh Sanskriti Vidya Mandalam, Raipur									
11	Goa	Goa Board of Secondary & Higher Secondary Education									
12	Gujarat	Gujarat Secondary & Higher Secondary Education Board	534	728	1262	265	398	663	49.63	54.67	52.54
13	Haryana	Board of School Education Haryana									
14	Himachal Pradesh	H.P. Board of School Education									
15	Jammu and Kashmir	The Jammu & Kashmir State Board of School Education									
16	Jharkhand	Jharkhand Academic Council, Ranchi									
17	Karnataka	Karnataka Secondary Education Examination Board									
18	Kerala	Kerala Board of public Examinaton									
19		Board of Secondary Education, Madhya Pradesh									
20	Madhya Pradesh	Maharshi Patanjali Sanskrit Sansthan,Bhopal(Madhya Pradesh)									

					RI	ESULTS OF SEC	ONDARY EXAM	MINATION- 202	23		
				Т					eduled Trib	e	
						Nui	nber of Stude	ents			
Sl. No.	State	Name of the Board	Total Nun	nber of Studen	ts Passed		otal, Number ssed with mar		Percentage	of Students pa	assed with
						-	60% & above			60% & above	
			Boys	Girls	Total	Boys	Girls	Total	Boys	Girls	Total
21	Maharashtra	Maharashtra State Board of Secondary & Higher Secondary Education	8	12	20	8	10	18	100.00	83.33	90.00
22	Manipur	Board of Secondary Education, Manipur									
23	Meghalaya	Meghalaya Board of School Education									
24	Mizoram	Mizoram Board of School Education	752	938	1690	327	476	803	43.48	50.75	47.51
25	Nagaland	Nagaland Board of School Education									
26	New Delhi	Rashtriya Sanskrit Sansthan New Delhi									
27	Odisha	Board of Secondary Education, Odisha									
28	Punjab	Punjab School Education Board	0	1	1	0	0	0		0.00	0.00
29	Rajasthan	Board of Secondary Education, Rajasthan	3	5	8	0	2	2	0.00	40.00	25.00
30		Banasthali Vidyapith, Rajasthan									
31	Tamil Nadu	State Board of School Educaiton Tamil Nadu									
32	Telangana	Telangana State Board of Secondary Education									
33	Tripura	Tripura Board of Secondary Education **									
34		Madhyamik Shiksha Parishad Uttar Pradesh	11	5	16	3	1	4	27.27	20.00	25.00
35	Uttar Pradesh	Aligarh Muslim University Board of Secondary & Sr.Secondary Education									
36	Ottai i rauesii	U.P. Dayalbag Education Institute									
37		UP Board of Secondary Sanskrit Education									
38	Uttarakhand	Uttarakhand Board of School Education									
39	U WAI AKIIAII Û	Uttarakhand Sanskriti Shiksha Parishad									
40		West Bengal Board of Secondary									
	West Bengal	Education									
41	_	West Bengal Board of Madrasah Education									
		Total	9597	9010	18607	5881	5997	11878	61.28	66.56	63.84
		* **	,5,7,7	7010	10007	5501	5,771	110/0	01.20	00.00	05.01

									egories		2020			
						RESU		ECONDAF 231 - Oper			2023			
								Number o						
Sl. No.	State	Name of the Board	1	Registere	d		Appeared	l			Pas	sed		
										Annual		Pas	s Percent	age
			Boys	Girls	Total	Boys	Girls	Total	Boys	Girls	Total	Boys	Girls	Total
1	2	3	4	5	6	7	8	9	10	11	12	13	14	15
1	Central	National Institute of Open Schooling	65249	39690	104939	64629	39451	104080	34509	21626	56135	53.40	54.82	53.93
2	Andhra Pradesh	Andhra Pradesh Open School Society	24435	23071	47506	23088	21855	44943	11150	11947	23097	48.29	54.66	51.39
3	Chhattisgarh	Chhattisgarh State Open School	22093	15378	37471	19866	14266	34132	10347	8129	18476	52.08	56.98	54.13
4	Madhya Pradesh	MP State Open School Education board, Bhopal	62206	43993	106199	62206	43993	106199	23011	18278	41289	36.99	41.55	38.88
5	Punjab	Open School Board, Punjab	7012	3618	10630	6961	3584	10545	4668	2865	7533	67.06	79.94	71.44
6	Rajasthan	Rajasthan State Open School	32417	43834	76251	26547	35292	61839	12817	18459	31276	48.28	52.30	50.58
7	Telangana	Telangana Open School Society, Hyderabad **	19178	11386	30564	19178	11386	30564	8841	6352	15193	46.10	55.79	49.71
8	West Bengal	West Bengal Council of Rabindra Open Schooling	2844	3384	6228	2844	3384	6228	1882	2690	4572	66.17	79.49	73.41
	Tot	al	235434	184354	419788	225319	173211	398530	107225	90346	197571	47.59	52.16	49.57

						All	Categories				
					RESUL	TS OF SECON			3		
							Open School E				
						Numbe	er of Students	· · · · · · · · · · · · · · · · · · ·	ı		
Sl. No.	State	Name of the Board	Total Nun	nber of Stude	nts Passed		otal, Number		Percentage w	of Studen with marks	-
							60% & above		60	% & above	e
			Boys	Girls	Total	Boys	Girls	Total	Boys	Girls	Total
1	2	3	4	5	6	7	8	9	10	11	12
1	Central	National Institute of Open Schooling	34509	21626	56135	21240	14017	35257	61.55	64.82	62.81
2	Andhra Pradesh	Andhra Pradesh Open School Society	11150	11947	23097	3053	3981	7034	27.38	33.32	30.45
3	Chhattisgarh	Chhattisgarh State Open School	10347	8129	18476	2341	1675	4016	22.62	20.61	21.74
4	Madhya Pradesh	MP State Open School Education board, Bhopal	23011	18278	41289	895	805	1700	3.89	4.40	4.12
5	Punjab	Open School Board, Punjab	4668	2865	7533	1327	1203	2530	28.43	41.99	33.59
6	Rajasthan	Rajasthan State Open School	12817	18459	31276	2377	5087	7464	18.55	27.56	23.86
7	Telangana	Telangana Open School Society, Hyderabad **	8841	6352	15193	1963	2063	4026	22.20	32.48	26.50
8	West Bengal	West Bengal Council of Rabindra Open Schooling	1882	2690	4572	579	814	1393	30.77	30.26	30.47
	Tot	al	107225	90346	197571	33775	29645	63420	31.50	32.81	32.10

								Schedul	ed Caste					
						RESU		ECONDAF			2023			
								33 - Ope Number o						
Sl. No.	State	Name of the Board	1	Registere	d		Appeared		- Seaucite	<i>.</i>	Pas	ssed		
										Annual			e Total, N s passed	umber of with 60
			Boys	Girls	Total	Boys	Girls	Total	Boys	Girls	Total	Boys	Girls	Total
1	2	3	17	18	19	20	21	22	23	24	25	26	27	28
1	Central	National Institute of Open Schooling	5175	3038	8213	5143	3013	8156	2449	1550	3999	47.62	51.44	49.03
2	Andhra Pradesh	Andhra Pradesh Open School Society	6577	4837	11414	6339	4630	10969	2198	2286	4484	34.67	49.37	40.88
3	Chhattisgarh	Chhattisgarh State Open School	3333	2598	5931	3013	2434	5447	1535	1409	2944	50.95	57.89	54.05
4	Madhya Pradesh	MP State Open School Education board, Bhopal	13251	9672	22923	13251	9672	22923	4600	3972	8572	34.71	41.07	37.39
5	Punjab	Open School Board, Punjab	2090	1165	3255	2075	1152	3227	1370	935	2305	66.02	81.16	71.43
6	Rajasthan	Rajasthan State Open School	5454	4802	10256	4534	3921	8455	2169	2101	4270	47.84	53.58	50.50
7	Telangana	Telangana Open School Society, Hyderabad **	2980	1944	4924	2980	1944	4924	1462	1095	2557	49.06	56.33	51.93
8	West Bengal	West Bengal Council of Rabindra Open Schooling	171	157	328	171	157	328	130	135	265	76.02	85.99	80.79
	Tot	al	39031	28213	67244	37506	26923	64429	15913	13483	29396	42.43	50.08	45.63

							duled Caste				
					RESUI	TS OF SECONI			23		
							pen School B er of Students				
Sl. No.	State	Name of the Board	Total Nun	nber of Studer	nts Passed	Out of the To	otal, Number of sed with mark	of Students		ge of Studen with marks	
						6	0% & above		(60% & abov	e
			Boys	Girls	Total	Boys	Girls	Total	Boys	Girls	Total
1	2	3	4	5	6	7	8	9	10	11	12
1	Central	National Institute of Open Schooling	2449	1550	3999	1419	930	2349	57.94	60.00	58.74
2	Andhra Pradesh	Andhra Pradesh Open School Society	2198	2286	4484	588	706	1294	26.75	30.88	28.86
3	Chhattisgarh	Chhattisgarh State Open School	1535	1409	2944	293	250	543	19.09	17.74	18.44
4	Madhya Pradesh	MP State Open School Education board, Bhopal	4600	3972	8572	155	145	300	3.37	3.65	3.50
5	Punjab	Open School Board, Punjab	1370	935	2305	353	369	722	25.77	39.47	31.32
6	Rajasthan	Rajasthan State Open School	2169	2101	4270	355	466	821	16.37	22.18	19.23
7	Telangana	Telangana Open School Society, Hyderabad **	1462	1095	2557	314	320	634	21.48	29.22	24.79
8	West Bengal	West Bengal Council of Rabindra Open Schooling	130	135	265	29	38	67	22.31	28.15	25.28
	Tot	al	15913	13483	29396	3506	3224	6730	22.03	23.91	22.89

									ed Tribe					
						RESU		ECONDA			2023			
								e 35 - Ope Number o						
Sl. No.	State	Name of the Board	1	Registere	d		Appeared				Pas	ssed		
										Annual			e Total, N s passed	umber of with 60
			Boys	Girls	Total	Boys	Girls	Total	Boys	Girls	Total	Boys	Girls	Total
1	2	3	29	30	31	32	33	34	35	36	37	38	39	40
1	Central	National Institute of Open Schooling	4785	3942	8727	4766	3935	8701	2501	2079	4580	52.48	52.83	52.64
2	Andhra Pradesh	Andhra Pradesh Open School Society	2263	1677	3940	2189	1602	3791	1037	940	1977	47.37	58.68	52.15
3	Chhattisgarh	Chhattisgarh State Open School	5519	4138	9657	4747	3729	8476	2739	2264	5003	57.70	60.71	59.03
4	Madhya Pradesh	MP State Open School Education board, Bhopal	8284	7330	15614	8284	7330	15614	2383	2457	4840	28.77	33.52	31.00
5	Punjab	Open School Board, Punjab	6	2	8	6	2	8	3	1	4	50.00	50.00	50.00
6	Rajasthan	Rajasthan State Open School	3733	3463	7196	3000	2780	5780	1268	1206	2474	42.27	43.38	42.80
7	Telangana	Telangana Open School Society, Hyderabad **	2244	971	3215	2244	971	3215	1119	539	1658	49.87	55.51	51.57
8	West Bengal	West Bengal Council of Rabindra Open Schooling	45	43	88	45	43	88	27	30	57	60.00	69.77	64.77
	Tot	al	26879	21566	48445	25281	20392	45673	11077	9516	20593	43.82	46.67	45.09

						Sch	eduled Tribe	9			
					RESUL		NDARY EXAM)23		
							Open School ber of Studen				
						Nulli	ber of studen	113			
Sl. No.	State	Name of the Board	Total Num	ber of Student	ts Passed		the Total, Nu ts passed wit			ge of Studen with marks	ts passed
							60% & abov	e	6	0% & above	
			Boys	Girls	Total	Boys	Girls	Total	Boys	Girls	Total
1	2	3	4	5	6	7	8	9	10	11	12
1	Central	National Institute of Open Schooling	2501	2079	4580	1454	1298	2752	58.14	62.43	60.09
2	Andhra Pradesh	Andhra Pradesh Open School Society	1037	940	1977	216	285	501	20.83	30.32	25.34
3	Chhattisgarh	Chhattisgarh State Open School	2739	2264	5003	824	630	1454	30.08	27.83	29.06
4	Madhya Pradesh	MP State Open School Education board, Bhopal	2383	2457	4840	53	59	112	2.22	2.40	2.31
5	Punjab	Open School Board, Punjab	3	1	4	0	0	0	0.00	0.00	0.00
6	Rajasthan	Rajasthan State Open School	1268	1206	2474	150	144	294	11.83	11.94	11.88
7	Telangana	Telangana Open School Society, Hyderabad **	1119	539	1658	273	170	443	24.40	31.54	26.72
8	West Bengal	West Bengal Council of Rabindra Open Schooling	27	30	57	6	10	16	22.22	33.33	28.07
	Tot	al	11077	9516	20593	2976	2596	5572	26.87	27.28	27.06

Table 37 - SECONDARY EXAMINATION RESULTS DURING 2012-2022 (CENTRAL/STATE BOARDS)

									Nu	ımber of Studen	its								
Year	Coverage (No.			All Cate	egories					Schedule	d Caste					Schedule	d Tribe		
Year	of Boards)		Appeared			Passed			Appeared			Passed			Appeared			Passed	
		Boys	Girls	Total	Boys	Girls	Total	Boys	Girls	Total	Boys	Girls	Total	Boys	Girls	Total	Boys	Girls	Total
1	2	3	4	5	6	7	8	9	10	11	12	13	14	15	16	17	18	19	20
2013	35	1,05,07,044	86,17,208	1,91,24,252	80,37,590	69,32,924	1,49,70,514	17,65,636	14,59,662	32,25,298	12,32,058	10,76,244	23,08,302	7,45,569	6,56,963	14,02,532	4,80,652	4,26,303	9,06,955
2014	35	1,02,29,689	86,25,318	1,88,55,007	80,41,716	70,53,738	1,50,95,454	17,56,049	14,85,264	32,41,313	12,68,455	11,24,169	23,92,624	7,57,751	6,94,604	14,52,355	5,01,712	4,50,920	9,52,632
2015	35	1,00,78,588	87,08,092	1,87,86,680	78,30,993	70,38,908	1,48,69,901	17,28,900	14,95,210	32,24,110	12,44,282	11,19,501	23,63,783	7,56,299	7,11,597	14,67,896	4,91,790	4,49,720	9,41,510
2016	42	1,04,46,940	89,48,878	1,93,95,818	81,18,493	71,40,555	1,52,59,048	18,40,866	15,90,816	34,31,682	13,24,673	11,87,053	25,11,726	7,79,133	7,34,656	15,13,789	5,07,673	4,76,877	9,84,550
2017	41	1,03,48,879	89,80,409	1,93,29,288	78,75,107	70,08,989	1,48,84,096	18,21,719	16,19,061	34,40,780	12,68,786	11,63,597	24,32,383	7,60,652	7,34,458	14,95,110	5,10,976	4,93,145	10,04,121
2018#	42	1,01,89,637	89,59,443	1,91,51,834	76,50,247	69,12,784	1,49,96,277	17,86,065	15,95,029	34,25,079	12,78,347	11,61,297	24,81,517	7,46,556	7,26,811	14,81,475	5,02,088	4,93,657	10,02,800
2019	42	98,50,942	88,43,362	1,86,94,304	77,52,633	72,99,656	1,50,52,289	17,09,252	15,68,853	32,78,105	12,59,773	12,10,476	24,70,249	7,23,695	7,19,977	14,43,672	4,86,474	5,00,088	9,86,562
2020	42	98,35,651	88,43,878	1,86,79,529	81,61,996	76,06,198	1,57,68,194	17,02,003	15,77,973	32,79,976	13,60,466	13,01,579	26,62,045	7,17,816	7,16,716	14,34,532	5,17,958	5,31,278	10,49,236
2021	42	1,02,82,178	90,78,733	1,93,60,911	1,00,85,329	88,88,551	1,89,73,880	18,08,475	16,21,653	34,30,128	17,71,675	15,82,020	33,53,695	7,93,622	7,78,915	15,72,537	7,66,323	7,52,042	15,18,365
2022	42	97,66,870	88,29,794	1,85,96,664	81,78,331	76,70,644	1,58,48,975	15,89,517	14,24,046	30,13,563	12,41,431	11,73,763	24,15,194	6,19,870	6,29,833	12,49,703	4,55,978	4,92,115	9,48,093
2023	41	96,42,045	88,86,097	1,85,28,142	80,35,879	76,99,243	1,57,35,122	16,83,214	15,86,223	32,69,437	13,26,831	13,05,973	26,32,804	7,09,267	7,25,608	14,34,875	5,26,866	5,67,235	10,94,101

Table 38 -SECONDARY EXAMINATION RESULTS DURING 2012-2022 (OPEN SCHOOL BOARDS)

									Nı	ımber of Studen	its								
Year	Coverage (No.			All Cate	egories					Schedule	d Caste					Schedule	d Tribe		
rear	of Boards)		Appeared			Passed			Appeared			Passed			Appeared			Passed	
		Boys	Girls	Total	Boys	Girls	Total	Boys	Girls	Total	Boys	Girls	Total	Boys	Girls	Total	Boys	Girls	Total
1	2	3	4	5	6	7	8	9	10	11	12	13	14	15	16	17	18	19	20
2013	6	3,97,611	2,12,752	6,10,363	2,20,126	1,28,848	3,48,974	60,124	29,784	89,908	33,032	16,829	49,861	41,501	34,982	76,483	22,331	19,759	42,090
2014	6	3,72,178	2,39,081	6,11,259	1,79,739	1,18,181	2,97,920	52,681	33,237	85,918	26,293	18,021	44,314	43,762	40,573	84,335	20,411	18,876	39,287
2015	6	2,13,979	1,57,478	3,71,457	1,37,173	97,881	2,35,054	33,829	23,828	57,657	22,432	16,629	39,061	27,689	25,193	52,882	18,160	16,443	34,603
2016	7	3,73,506	2,40,632	6,14,138	1,48,004	1,05,116	2,53,120	1,17,348	65,224	1,82,572	47,203	28,752	75,955	52,907	38,349	91,256	20,222	14,997	35,219
2017	7	4,16,151	2,30,386	6,46,537	1,53,640	97,756	2,51,396	62,764	36,693	99,457	22,025	15,076	37,101	43,692	36,302	79,994	17,229	15,876	33,105
2018	8	4,64,600	2,60,884	7,25,484	2,01,532	1,26,631	3,28,163	75,174	37,986	1,13,160	30,927	19,102	50,029	44,918	37,553	82,471	20,432	17,863	38,295
2019	8	4,36,892	2,59,264	6,96,156	1,93,100	1,44,648	3,37,748	66,878	48,787	1,15,665	28,431	18,994	47,425	41,953	30,716	72,669	18,024	14,744	32,768
2020	8	3,99,666	2,44,446	6,44,112	2,62,310	1,68,490	4,30,800	62,134	41,378	1,03,512	37,408	26,221	63,629	46,654	31,420	78,074	27,436	20,579	48,015
2021	8	2,32,659	1,84,145	4,16,804	2,00,721	1,43,241	3,43,962	33,280	24,526	57,806	28,619	20,219	48,838	19,261	15,786	35,047	15,938	12,410	28,348
2022	8	2,16,891	1,77,254	3,94,145	99,454	86,242	1,85,696	37,889	28,742	66,631	15,744	12,975	28,719	23,640	21,340	44,980	9,870	9,243	19,113
2023	8	2,25,319	1,73,211	3,98,530	1,07,225	90,346	1,97,571	37,506	26,923	64,429	15,913	13,483	29,396	25,281	20,392	45,673	11,077	9,516	20,593

Table 39 - SECONDARY EXAMINATION RESULTS DURING 2012-2022 (ALL BOARDS)

									Nu	mber of Studen	ts								
Year	Coverage (No.			All Cate	egories					Schedule	d Caste					Schedule	d Tribe		
Year	of Boards)		Appeared			Passed			Appeared			Passed			Appeared			Passed	
		Boys	Girls	Total	Boys	Girls	Total	Boys	Girls	Total	Boys	Girls	Total	Boys	Girls	Total	Boys	Girls	Total
1	2	3	4	5	6	7	8	9	10	11	12	13	14	15	16	17	18	19	20
2013	41	1,09,04,655	88,29,960	1,97,34,615	82,57,716	70,61,772	1,53,19,488	18,25,760	14,89,446	33,15,206	12,65,090	10,93,073	23,58,163	7,87,070	6,91,945	14,79,015	5,02,983	4,46,062	9,49,045
2014	41	1,06,01,867	88,64,399	1,94,66,266	82,21,455	71,71,919	1,53,93,374	18,08,730	15,18,501	33,27,231	12,94,748	11,42,190	24,36,938	8,01,513	7,35,177	15,36,690	5,22,123	4,69,796	9,91,919
2015	41	1,02,92,567	88,65,570	1,91,58,137	79,68,166	71,36,789	1,51,04,955	17,62,729	15,19,038	32,81,767	12,66,714	11,36,130	24,02,844	7,83,988	7,36,790	15,20,778	5,09,950	4,66,163	9,76,113
2016	49	1,08,20,446	91,89,510	2,00,09,956	82,66,497	72,45,671	1,55,12,168	19,58,214	16,56,040	36,14,254	13,71,876	12,15,805	25,87,681	8,32,040	7,73,005	16,05,045	5,27,895	4,91,874	10,19,769
2017	48	1,07,65,030	92,10,795	1,99,75,825	80,28,747	71,06,745	1,51,35,492	18,84,483	16,55,754	35,40,237	12,90,811	11,78,673	24,69,484	8,04,344	7,70,760	15,75,104	5,28,205	5,09,021	10,37,226
2018#	50	1,06,54,237	92,20,327	1,98,77,318	78,51,779	70,39,415	1,53,24,440	18,61,239	16,33,015	35,38,239	13,09,274	11,80,399	25,31,546	7,91,474	7,64,364	15,63,946	5,22,520	5,11,520	10,41,095
2019	50	1,02,87,834	91,02,626	1,93,90,460	79,45,733	74,44,304	1,53,90,037	17,76,130	16,17,640	33,93,770	12,88,204	12,29,470	25,17,674	7,65,648	7,50,693	15,16,341	5,04,498	5,14,832	10,19,330
2020	50	1,02,35,317	90,88,324	1,93,23,641	84,24,306	77,74,688	1,61,98,994	17,64,137	16,19,351	33,83,488	13,97,874	13,27,800	27,25,674	7,64,470	7,48,136	15,12,606	5,45,394	5,51,857	10,97,251
2021	50	1,05,14,837	92,62,878	1,97,77,715	1,02,86,050	90,31,792	1,93,17,842	18,41,755	16,46,179	34,87,934	18,00,294	16,02,239	34,02,533	8,12,883	7,94,701	16,07,584	7,82,261	7,64,452	15,46,713
2022	50	99,83,761	90,07,048	1,89,90,809	82,77,785	77,56,886	1,60,34,671	16,27,406	14,52,788	30,80,194	12,57,175	11,86,738	24,43,913	6,43,510	6,51,173	12,94,683	4,65,848	5,01,358	9,67,206
2023	49	98,67,364	90,59,308	1,89,26,672	81,43,104	77,89,589	1,59,32,693	17,20,720	16,13,146	33,33,866	13,42,744	13,19,456	26,62,200	7,34,548	7,46,000	14,80,548	5,37,943	5,76,751	11,14,694

[#] Note: bifucated data of girls and boys for Kerala Board of Public Examination is not available

Section B Examination Result 2023 For Higher Secondary

RESULTS OF HIGHER SECONDARY EXAMINATION- 2023 Table 1- Examination Results - Over ALL Management wise - All Categories Number of Students														
				7	Table 1- Exa	mination				t wise - A	ll Categorie	es		
Sl. No.	State	Name of the Board	(Re	Registered egular +Priva	te)	(R	Appeared egular +Priv			cluding supp	Passed	Pas	s Percenta	age
			Boys	Girls	Total	Boys	Girls	Total	Boys	Girls	Total	Boys	Girls	Total
1		Central Board of Secondary Education, New Delhi	938200	742056	1680256	924739	735772	1660511	782952	667223	1450175	84.67	90.68	87.33
2	Central	Council for the Indian School Certificate Examinations,New Delhi	52299	46915	99214	51781	46724	98505	49689	45801	95490	95.96	98.02	96.94
3	Andhra Pradesh	Andhra Pradesh, Board of Intermediate Education	259598	260223	519821	259598	260223	519821	179892	202167	382059	69.30	77.69	73.50
4	Assam	Assam Higher Secondary Education Council **	153912	174119	328031	153912	174119	328031	108921	129919	238840	70.77	74.62	72.81
5	Bihar	Bihar School Examination Board, Patna	664686	627570	1292256	610651	588995	1199646	511390	512129	1023519	83.75	86.95	85.32
6	2mai	Bihar State Madrasa Education Board, Vidyapati Marg, Patna	11684	26037	37721	10700	24679	35379	10536	24388	34924	98.47	98.82	98.71
7		Chhattisgarh Board of Secondary Education	146693	181428	328121	143722	179594	323316	112279	153966	266245	78.12	85.73	82.35
8	Chhattisgarh	Chhattisgarh Madarsa Board, Raipur	60	45	105	55	42	97	49	42	91	89.09	100.00	93.81
9		Chhatisgarh Sanskriti Vidya Mandalam, Raipur	452	318	770	440	310	750	429	309	738	97.50	99.68	98.40
10	Goa	Goa Board of Secondary & Higher Secondary Education	9992	9947	19939	9961	9917	19878	9396	9479	18875	94.33	95.58	94.95
11	Gujarat	Gujarat Secondary & Higher Secondary Education Board	336049	288338	624387	333628	286112	619740	229475	228089	457564	68.78	79.72	73.83
12	Haryana	Board of School Education Haryana	134089	127141	261230	132889	126340	259229	82757	93460	176217	62.28	73.97	67.98
13	Himachal Pradesh	Himachal Pradesh Board of School Education	54330	49602	103932	54124	49478	103602	41576	41284	82860	76.82	83.44	79.98
14	Jammu and Kashmir	Jammu and Kashmir Board of School Education	96154	83627	179781	96154	83627	179781	53837	53453	107290	55.99	63.92	59.68
15	Jharkhand	Jharkhand Academic Council, Ranchi	179836	190178	370014	152355	167152	319507	139390	157190	296580	91.49	94.04	92.82
16	Karnataka	Karnataka School Examination And Assessment Board	320983	336345	657328	306572	325602	632174	242818	284469	527287	79.20	87.37	83.41
17		Kerala Higher Secondary Board	206686	209491	416177	204196	208471	412667	158581	189325	347906	77.66	90.82	84.31
18	Kerala	State Board of Vocational Higher Secondary, Kerala	18860	11433	30293	18699	11371	30070	13401	9716	23117	71.67	85.45	76.88
19	Madhya Pradesh	Board of Secondary Education Madhya Pradesh, Bhopal	454320	403239	857559	445370	398277	843647	250615	258379	508994	56.27	64.87	60.33
20		Maharshi Patanjali Sanskrit Sansthan,Bhopal(Madhya Pradesh)	2470	1154	3624	2206	993	3199	1783	822	2605	80.83	82.78	81.43

								R SECONDARY I						
				7	Table 1- Exa	mination		Over ALL Ma mber of Stude		t wise - A	Ill Categori	es		
Sl. No.	State	Name of the Board						mber or stude	into .		n 1			
			(Re	Registered gular +Priva	te)	ſR	Appeared egular +Priv	ate)			Passed			
					,					cluding sup			ss Percent	
		Maharashtra State Board of	Boys	Girls	Total	Boys	Girls	Total	Boys	Girls	Total	Boys	Girls	Total
21	Maharashtra	Secondary & Higher Secondary Education	792198	663803	1456001	785360	658711	1444071	692816	613383	1306199	88.22	93.12	90.45
22	Manipur	Council of Higher Secondary Education, Manipur	19877	19324	39201	18063	18145	36208	15949	16113	32062	88.30	88.80	88.55
23	Meghalaya	Meghalaya Board of School Education	13264	18738	32002	12974	18489	31463	9826	15375	25201	75.74	83.16	80.10
24	Mizoram	Mizoram Board of School Education	6525	7851	14376	6386	7705	14091	5102	5986	11088	79.89	77.69	78.69
25	Nagaland	Nagaland Board of School Education	7756	8544	16300	7611	8471	16082	6044	7384	13428	79.41	87.17	83.50
26	New Delhi	Rashtriya Sanskrit Sansthan New delhi	1069	473	1542	1017	451	1468	943	431	1374	92.72	95.57	93.60
27	Odisha	Council of Higher Secondary Education, Odisha	173512	184268	357780	170869	182428	353297	128476	155727	284203	75.19	85.36	80.44
28	Punjab	Punjab School Education Board	164102	135940	300042	161870	134814	296684	146221	128365	274586	90.33	95.22	92.55
29		Board of Secondary Education, Rajasthan	565328	463713	1029041	554784	459094	1013878	510239	434906	945145	91.97	94.73	93.22
30	Rajasthan	Banasthali Vidyapith , Rajasthan#	9	750	759	9	750	759	9	739	748	100.00	98.53	98.55
31	Tamil Nadu	State Board of School Educaiton Tamil Nadu	410132	441166	851298	382371	421014	803385	349697	405754	755451	91.45	96.38	94.03
32	Telangana	Telangana State Board of Intermediate Education	238115	231663	469778	238115	231663	469778	169149	192600	361749	71.04	83.14	77.00
33	Tripura	Tripura Board of Secondary Education **	15592	17860	33452	15592	17860	33452	14402	16812	31214	92.37	94.13	93.31
34		Madhyamik Shiksha Parishad Uttar Pradesh	1447131	1151292	2598423	1319882	1103020	2422902	912897	921231	1834128	69.17	83.52	75.70
35	Uttar Pradesh	Aligarh Muslim University Board of Secondary & Sr.Secondary Education	1576	1225	2801	1576	1225	2801	1536	1210	2746	97.46	98.78	98.04
36		U.P. Dayalbag Education Institute	124	194	318	124	194	318	124	194	318	100.00	100.00	100.00
37		UP Board of Secondary Sanskrit Education	11555	4154	15709	11555	4154	15709	9055	3296	12351	78.36	79.35	78.62
38	Uttarakhand	Uttarakhand Board of School Education	64275	63049	127324	62070	61875	123945	52047	55274	107321	83.85	89.33	86.59
39		Uttarakhand Sanskriti Shiksha Parishad	871	74	945	870	74	944	769	55	824	88.39	74.32	87.29
40	West Bengal	West Bengal council of Higher Secondary Education	363174	489875	853049	355086	470092	825178	326435	411769	738204	91.93	87.59	89.46
41	coe Bengai	West Bengal Board of Madrasah Education	3105	3562	6667	2851	2977	5828	2737	2575		96.00	86.50	91.15
		Total	8340643	7676724	16017367	8020787	7481004	15501791	6334239	6450789	12785028	78.97	86.23	82.47

 $[\]hbox{\it\#} \ The \ Institute is \ mainly \ meant \ for \ Women, \ Boys \ enrolment \ pertains \ to \ wards \ of \ the \ staff.$

					RESU	JLTS OF HIGHER	R SECONDARY E	XAMINATION-	2023		
				Table 2-	Examination				wise - All Ca	tegories	
Sl. No.	State	Name of the Board	Total Nu	nber of Student	s Passed		mber of Stude al, Number of St with marks 60% & above		Percentage of	Students passe	d with marks
			Boys	Girls	Total	Boys	Girls	Total	Boys	Girls	Total
1		Central Board of Secondary Education, New Delhi	782952	667223	1450175	·	552654	1147918	·	82.83	79.16
2	Central	Council for the Indian School Certificate Examinations,New Delhi	49689	45801	95490	41538	41805	83343	83.60	91.28	87.28
3	Andhra Pradesh	Andhra Pradesh, Board of Intermediate Education	179892	202167	382059	108987	146934	255921	60.58	72.68	66.98
4	Assam	Assam Higher Secondary Education Council **	108921	129919	238840	22982	29791	52773	21.10	22.93	22.10
5	Bihar	Bihar School Examination Board, Patna	511390	512129	1023519	251672	243902	495574	49.21	47.63	48.42
6	Dina:	Bihar State Madrasa Education Board, Vidyapati Marg, Patna	10536	24388	34924	3773	8078	11851	35.81	33.12	33.93
7		Chhattisgarh Board of Secondary Education	112279	153966	266245	33007	54641	87648	29.40	35.49	32.92
8	Chhattisgarh	Chhattisgarh Madarsa Board, Raipur	49	42	91	7	15	22	14.29	35.71	24.18
9		Chhatisgarh Sanskriti Vidya Mandalam, Raipur	429	309	738	343	254	597	79.95	82.20	80.89
10	Goa	Goa Board of Secondary & Higher Secondary Education	9396	9479	18875	5600	6725	12325	59.60	70.95	65.30
11	Gujarat	Gujarat Secondary & Higher Secondary Education Board	229475	228089	457564	79340	103679	183019	34.57	45.46	40.00
12	Haryana	Board of School Education Haryana	82757	93460	176217	59119	79620	138739	71.44	85.19	78.73
13	Himachal Pradesh	Himachal Pradesh Board of School Education	41576	41284	82860	32488	36936	69424	78.14	89.47	83.78
14	Jammu and Kashmir	Jammu and Kashmir Board of School Education	53837	53453	107290	33406	36451	69857	62.05	68.19	65.11
15	Jharkhand	Jharkhand Academic Council, Ranchi	139390	157190	296580	79808	90061	169869	57.26	57.29	57.28
16	Karnataka	Karnataka School Examination And Assessment Board	242818	284469	527287	151524	210173	361697	62.40	73.88	68.60
17		Kerala Higher Secondary Board	158581	189325	347906	119699	176634	296333	75.48	93.30	85.18
18	Kerala	State Board of Vocational Higher Secondary, Kerala	13401	9716	23117	5343	6983	12326	39.87	71.87	53.32
19	Madhya Pradesh	Board of Secondary Education Madhya Pradesh, Bhopal	250615	258379	508994	130144	154380	284524	51.93	59.75	55.90
20		Maharshi Patanjali Sanskrit Sansthan,Bhopal(Madhya Pradesh)	1783	822	2605	630	431	1061	35.33	52.43	40.73

					RESU	JLTS OF HIGHEI	R SECONDARY E	XAMINATION-	2023		
				Table 2-	Examination	on Results -			vise - All Ca	tegories	
							mber of Stude		Г		
Sl. No.	State	Name of the Board	Tatal No.	h f Chdh	- Dd	Out of the Tota	al, Number of St	tudents passed	Percentage of	Students passe	d with marks
			i otai Nui	mber of Student	s Passed		with marks 60% & above			60% & above	
			Boys	Girls	Total	Boys	Girls	Total	Boys	Girls	Total
		Maharashtra State Board of	Boys	diris	Total	Boys	diris	Total	Boys	diris	Total
21	Maharashtra	Secondary & Higher Secondary Education	692816	613383	1306199	249548	294977	544525	36.02	48.09	41.69
22	Manipur	Council of Higher Secondary Education, Manipur	15949	16113	32062	4334	6294	10628	27.17	39.06	33.15
23	Meghalaya	Meghalaya Board of School Education	9826	15375	25201	1457	2577	4034	14.83	16.76	16.01
24	Mizoram	Mizoram Board of School Education	5102	5986	11088	1856	2411	4267	36.38	40.28	38.48
25	Nagaland	Nagaland Board of School Education	6044	7384	13428	3131	4787	7918	51.80	64.83	58.97
26	New Delhi	Rashtriya Sanskrit Sansthan New delhi	943	431	1374	412	188	600	43.69	43.62	43.67
27	Odisha	Council of Higher Secondary Education, Odisha	128476	155727	284203	33417	47226	80643	26.01	30.33	28.38
28	Punjab	Punjab School Education Board	146221	128365	274586	128923	123218	252141	88.17	95.99	91.83
29	n : d	Board of Secondary Education, Rajasthan	510239	434906	945145	274762	277578	552340	53.85	63.82	58.44
30	Rajasthan	Banasthali Vidyapith , Rajasthan#	9	739	748	9	536	545	100.00	72.53	72.86
31	Tamil Nadu	State Board of School Educaiton Tamil Nadu	349697	405754	755451	205684	300237	505921	58.82	73.99	66.97
32	Telangana	Telangana State Board of Intermediate Education	169149	192600	361749	106225	149835	256060	62.80	77.80	70.78
33	Tripura	Tripura Board of Secondary Education **	14402	16812	31214	2496	4076	6572	17.33	24.24	21.05
34		Madhyamik Shiksha Parishad Uttar Pradesh	912897	921231	1834128	378137	495437	873574	41.42	53.78	47.63
35	Uttar Pradesh	Aligarh Muslim University Board of Secondary & Sr.Secondary Education	1536	1210	2746	1350	1130	2480	87.89	93.39	90.31
36		U.P. Dayalbag Education Institute	124	194	318	101	172	273	81.45	88.66	85.85
37		UP Board of Secondary Sanskrit Education	9055	3296	12351	3908	1751	5659	43.16	53.13	45.82
38	Uttarakhand	Uttarakhand Board of School Education	52047	55274	107321	21461	31691	53152	41.23	57.33	49.53
39	o ttai amiaila	Uttarakhand Sanskriti Shiksha Parishad	769	55	824	179	10	189	23.28	18.18	22.94
40	West Rengal	West Bengal council of Higher Secondary Education	326435	411769	738204	120107	153755	273862	36.79	37.34	37.10
41	Maharashtra Manipur Meghalaya Mizoram Nagaland New Delhi Odisha Punjab Rajasthan Tamil Nadu Telangana Tripura	West Bengal Board of Madrasah Education	2737	2575	5312		691	1586	32.70	26.83	29.86
		Total	6334239	6450789	12785028	3293066	3878724	7171790	51.99	60.13	56.10

						RESU	LTS OF HIGHE	ER SECONDAF	RY EXAMINAT	ION- 2023				
					Tab	le 3 - Exami				hool - All (Categories			
Sl. No.	State	Name of the Board						umber of St	adents					
511.1101	3	nume or the Bourt	(Ra	Registered egular +Priva	to)	(Ro	Appeared gular +Private	a			Passe	d		
					,			-		luding suppl			ss Percenta	<u> </u>
1		Central Board of Secondary Education, New Delhi	Boys 168867	Girls 172265	Total 341132	Boys 165787	Girls 169843	Total 335630	Boys 133719	Girls 147629	Total 281348	Boys 80.66	Girls 86.92	Total 83.83
2	Central	Council for the Indian School Certificate Examinations,New Delhi	28	99	127	28	99	127	24	93	117	85.71	93.94	92.13
3	Andhra Pradesh	Andhra Pradesh, Board of Intermediate Education	53289	72321	125610	53289	72321	125610	31506	51283	82789	59.12	70.91	65.91
4	Assam	Assam Higher Secondary Education Council **												
5	Bihar	Bihar School Examination Board, Patna	438753	429910	868663	404185	405448	809633	341541	354408	695949	84.50	87.41	85.96
6	2	Bihar State Madrasa Education Board, Vidyapati Marg, Patna	15	0	15	15	0	15	15	0	15	100.00		100.00
7		Chhattisgarh Board of Secondary Education	114855	153127	267982	112493	151555	264048	89756	130128	219884	79.79	85.86	83.27
8	Chhattisgarh	Chhattisgarh Madarsa Board, Raipur												
9		Chhatisgarh Sanskriti Vidya Mandalam, Raipur	4	0	4	4	0	4	4	0	4	100.00		100.00
10	Goa	Goa Board of Secondary & Higher Secondary Education	1110	969	2079	1107	969	2076	955	850	1805	86.27	87.72	86.95
11	Gujarat	Gujarat Secondary & Higher Secondary Education Board	18332	20015	38347	18087	19815	37902	12102	15719	27821	66.91	79.33	73.40
12	Haryana	Board of School Education Haryana	72070	86621	158691	71501	86058	157559	42472	59741	102213	59.40	69.42	64.87
13	Himachal Pradesh	Himachal Pradesh Board of School Education	46909	44284	91193	46755	44173	90928	34626	36114	70740	74.06	81.76	77.80
14	Jammu and Kashmir	Jammu and Kashmir Board of School Education	55651	54278	109929	55651	54278	109929	33854	36723	70577	60.83	67.66	64.20
15	Jharkhand	Jharkhand Academic Council, Ranchi												
16	Karnataka	Karnataka School Examination And Assessment Board	90703	117167	207870	86621	112432	199053	58121	89167	147288	67.10	79.31	73.99
17		Kerala Higher Secondary Board	81553	85993	167546	80528	85561	166089	61708	77762	139470	76.63	90.88	83.97
18	Kerala	State Board of Vocational Higher Secondary, Kerala	12137	7694	19831	12043	7659	19702	8422	6484	14906	69.93	84.66	75.66
19	Madhya Pradesh	Board of Secondary Education Madhya Pradesh, Bhopal	278757	288860	567617	272614	285166	557780	149601	180350	329951	54.88	63.24	59.15
20		Maharshi Patanjali Sanskrit Sansthan,Bhopal(Madhya Pradesh)	272	118	390	261	114	375	167	54	221	63.98	47.37	58.93

						RESU	JLTS OF HIGH	ER SECONDAI	RY EXAMINAT	TON- 2023				
					Tab	le 3 - Exami		ults -Gove umber of St		:hool - All (Categories			
Sl. No.	State	Name of the Board						uniber of St	iuents					
0			(R	Registered egular +Priva	ite)	ſRe	Appeared gular +Private	a)			Passe	d		
			`		,					cluding suppl			s Percenta	
		Maharashtra State Board of	Boys	Girls	Total	Boys	Girls	Total	Boys	Girls	Total	Boys	Girls	Total
21	Maharashtra	Secondary & Higher Secondary Education	18052	17733	35785	17866	17565	35431	15911	16481	32392	89.06	93.83	91.42
22	Manipur	Council of Higher Secondary Education, Manipur	6961	7317	14278	6291	6838	13129	5270	5804	11074	83.77	84.88	84.35
23	Meghalaya	Meghalaya Board of School Education												
24	Mizoram	Mizoram Board of School Education	1835	2502	4337	1793	2440	4233	1193	1580	2773	66.54	64.75	65.51
25	Nagaland	Nagaland Board of School Education	1880	2350	4230	1848	2324	4172	1383	1905	3288	74.84	81.97	78.81
26	New Delhi	Rashtriya Sanskrit Sansthan New delhi	288	122	410	285	122	407	241	108	349	84.56	88.52	85.75
27	Odisha	Council of Higher Secondary Education, Odisha	13219	17297	30516	13013	17158	30171	9801	14097	23898	75.32	82.16	79.21
28	Punjab	Punjab School Education Board	109474	97824	207298	108636	97191	205827	96995	92002	188997	89.28	94.66	91.82
29	B	Board of Secondary Education, Rajasthan	308843	319302	628145	303243	316175	619418	280378	297626	578004	92.46	94.13	93.31
30	Rajasthan	Banasthali Vidyapith , Rajasthan#												
31	Tamil Nadu	State Board of School Educaiton Tamil Nadu	189696	219529	409225	168140	203014	371154	143095	190205	333300	85.10	93.69	89.80
32	Telangana	Telangana State Board of Intermediate Education	42934	38096	81030	42934	38096	81030	28361	28878	57239	66.06	75.80	70.64
33	Tripura	Tripura Board of Secondary Education **	15592	17860	33452	15592	17860	33452	14402	16812	31214	92.37	94.13	93.31
34		Madhyamik Shiksha Parishad Uttar Pradesh	39060	62411	101471	37780	61284	99064	27039	51071	78110	71.57	83.33	78.85
35	Uttar Pradesh	Aligarh Muslim University Board of Secondary & Sr.Secondary Education												
36		U.P. Dayalbag Education Institute												
37		UP Board of Secondary Sanskrit Education	3	4	7	3	4	7	2	3	5	66.67	75.00	71.43
38	Uttarakhand	Uttarakhand Board of School Education	31913	37621	69534	31047	37007	68054	26851	33261	60112	86.49	89.88	88.33
39		Uttarakhand Sanskriti Shiksha Parishad	6	3	9	6	3	9	4	1	5	66.67	33.33	55.56
40	West Bengal	West Bengal council of Higher Secondary Education	2552	3485	6037	2522	3371	5893	2459	3026	5485	97.50	89.77	93.08
41		West Bengal Board of Madrasah Education												
		Total	2215613	2377177	4592790	2131968	2315943	4447911	1651978	1939365	3591343	77.49	83.74	80.74

 $[\]mbox{\tt\#}$ The Institute is mainly meant for Women, Boys enrolment pertains to wards of the staff.

					RES	ULTS OF HIGHE	R SECONDARY E	XAMINATION- 2	023		
				Ta	ble 4- Exami			nent School	- All Categor	ies	
							mber of Stude				
Sl. No.	State	Name of the Board	Total Nu	mber of Student	s Passed	Out of the Tot	al, Number of St with marks	udents passed	Percentage of	f Students passe	d with marks
							60% & above			60% & above	
			Boys	Girls	Total	Boys	Girls	Total	Boys	Girls	Total
1		Central Board of Secondary Education, New Delhi	133719	147629	281348	60857	82356	143213	45.51	55.79	50.90
2	Central	Council for the Indian School Certificate Examinations,New Delhi	24	93	117	18	90	108	75.00	96.77	92.31
3	Andhra Pradesh	Andhra Pradesh, Board of Intermediate Education	31506	51283	82789	12073	31023	43096	38.32	60.49	52.06
4	Assam	Assam Higher Secondary Education Council **									
5	Bihar	Bihar School Examination Board, Patna	341541	354408	695949	169776	171757	341533	49.71	48.46	49.07
6	Dinai	Bihar State Madrasa Education Board, Vidyapati Marg, Patna	15	0	15	4	0	4	26.67		26.67
7		Chhattisgarh Board of Secondary Education	89756	130128	219884	24036	42093	66129	26.78	32.35	30.07
8	Chhattisgarh	Chhattisgarh Madarsa Board, Raipur									
9		Chhatisgarh Sanskriti Vidya Mandalam, Raipur	4	0	4	4	0	4	100.00		100.00
10	Goa	Goa Board of Secondary & Higher Secondary Education	955	850	1805	452	469	921	47.33	55.18	51.02
11	Gujarat	Gujarat Secondary & Higher Secondary Education Board	12102	15719	27821	3615	6767	10382	29.87	43.05	37.32
12	Haryana	Board of School Education Haryana	42472	59741	102213	26215	47999	74214	61.72	80.35	72.61
13	Himachal Pradesh	Himachal Pradesh Board of School Education	34626	36114	70740	25904	31836	57740	74.81	88.15	81.62
14	Jammu and Kashmir	Jammu and Kashmir Board of School Education	33854	36723	70577	23061	26954	50015	68.12	73.40	70.87
15	Jharkhand	Jharkhand Academic Council, Ranchi									
16	Karnataka	Karnataka School Examination And Assessment Board	58121	89167	147288	25463	52532	77995	43.81	58.91	52.95
17		Kerala Higher Secondary Board	61708	77762	139470	43799	72522	116321	70.98	93.26	83.40
18	Kerala	State Board of Vocational Higher Secondary, Kerala	8422	6484	14906	3433	4709	8142	40.76	72.62	54.62
19	Madhya Pradesh	Board of Secondary Education Madhya Pradesh, Bhopal	149601	180350	329951	69708	99109	168817	46.60	54.95	51.16
20		Maharshi Patanjali Sanskrit Sansthan,Bhopal(Madhya Pradesh)	167	54	221	5	28	33	2.99	51.85	14.93

					RES	ULTS OF HIGHE	R SECONDARY E	XAMINATION- 2	023		
				Ta	ble 4- Exami			nent School	- All Categor	centage of Students passed wit	
Sl. No.	Charles	Name of the Deand					mber of Stude				
SI. NO.	State	Name of the Board	Total Nu	nber of Student	s Passed	Out of the 1 of	al, Number of St with marks	udents passed	Percentage of	f Students passe	d with marks
			Total Na	noer or student	3 T usseu		60% & above			60% & above	
			Boys	Girls	Total	Boys	Girls	Total	Boys		Total
21	Maharashtra	Maharashtra State Board of Secondary & Higher Secondary Education	15911	16481	32392	4485	6281	10766	28.19	38.11	33.24
22	Manipur	Council of Higher Secondary Education, Manipur	5270	5804	11074	562	1137	1699	10.66	19.59	15.34
23	Meghalaya	Meghalaya Board of School Education									
24	Mizoram	Mizoram Board of School Education	1193	1580	2773	225	382	607	18.86	24.18	21.89
25	Nagaland	Nagaland Board of School Education	1383	1905	3288	570	923	1493	41.21	48.45	45.41
26	New Delhi	Rashtriya Sanskrit Sansthan New delhi	241	108	349	72	42	114	29.88	38.89	32.66
27	Odisha	Council of Higher Secondary Education, Odisha	9801	14097	23898	4572	7077	11649	46.65	50.20	48.74
28	Punjab	Punjab School Education Board	96995	92002	188997	84402	88283	172685	87.02	95.96	91.37
29	n : d	Board of Secondary Education, Rajasthan	280378	297626	578004	121364	164142	285506	43.29	55.15	49.40
30	Rajastnan	Banasthali Vidyapith , Rajasthan#									
31	Tamil Nadu	State Board of School Educaiton Tamil Nadu	143095	190205	333300	57331	115830	173161	40.06	60.90	51.95
32	Telangana	Telangana State Board of Intermediate Education	28361	28878	57239	12728	18665	31393	44.88	64.63	54.85
33	Tripura	Tripura Board of Secondary Education **	14402	16812	31214	2496	4076	6572	17.33	24.24	21.05
34		Madhyamik Shiksha Parishad Uttar Pradesh	27039	51071	78110	12153	24069	36222	44.95	47.13	46.37
35	Uttar Pradesh	Aligarh Muslim University Board of Secondary & Sr.Secondary Education									
36		U.P. Dayalbag Education Institute									
37		UP Board of Secondary Sanskrit Education	2	3	5	1	2	3	50.00	66.67	60.00
38	Uttarakhand	Uttarakhand Board of School Education	26851	33261	60112	10425	17591	28016	38.83	52.89	46.61
39	-	Uttarakhand Sanskriti Shiksha Parishad	4	1	5	0	0	0	0.00	0.00	0.00
40	West Bengal	West Bengal council of Higher Secondary Education	2459	3026	5485	1617	1675	3292	65.76	55.35	60.02
41	Manipur Meghalaya Mizoram Nagaland New Delhi Odisha Punjab Rajasthan Tamil Nadu Telangana Tripura Uttar Pradesh	West Bengal Board of Madrasah Education		10001				10015			
		Total	1651978	1939365	3591343	801426	1120419	1921845	48.51	57.77	53.51

									DARY EXAMI					
					Table 5	5 - Examin	ation Res		rnment Ai f Students	ded Schoo	l - All Cate	gories		
Sl. No.	State	Name of the Board	(Re	Registered gular +Priva	te)	(Re	Appeared gular +Priva			cluding suppl	Pas		ass Percentag	10
			Boys	Girls	Total	Boys	Girls	Total	Boys	Girls	Total	Boys	Girls	Total
1		Central Board of Secondary Education, New Delhi	10211	8287	18498	10079	8212	18291	8435	7510	15945	83.69	91.45	87.17
2	Central	Council for the Indian School Certificate Examinations,New Delhi	301	287	588	284	275	559	243	259	502	85.56	94.18	89.80
3	Andhra Pradesh	Andhra Pradesh, Board of Intermediate Education	9399	9860	19259	9399	9860	19259	4745	6653	11398	50.48	67.47	59.18
4	Assam	Assam Higher Secondary Education Council **												
5	Bihar	Bihar School Examination Board, Patna	192625	171929	364554	176135	159688	335823	146139	137939	284078	82.97	86.38	84.59
6		Bihar State Madrasa Education Board, Vidyapati Marg, Patna	11656	26023	37679	10672	24666	35338	10508	24375	34883	98.46	98.82	98.71
7		Chhattisgarh Board of Secondary Education												
8	Chhattisgarh	Chhattisgarh Madarsa Board, Raipur												
9		Chhatisgarh Sanskriti Vidya Mandalam, Raipur	88	64	152	82	63	145	82	63	145	100.00	100.00	100.00
10	Goa	Goa Board of Secondary & Higher Secondary Education	8611	8801	17412	8583	8771	17354	8209	8470	16679	95.64	96.57	96.11
11	Gujarat	Gujarat Secondary & Higher Secondary Education Board	182685	176407	359092	181161	174832	355993	116802	137124	253926	64.47	78.43	71.33
12	Haryana	Board of School Education Haryana												
13	Himachal Pradesh	Himachal Pradesh Board of School Education												
14	Jammu and Kashmir	Jammu and Kashmir Board of School Education												
15	Jharkhand	Jharkhand Academic Council, Ranchi												
16	Karnataka	Karnataka School Examination And Assessment Board	56605	53084	109689	52951	50944	103895	39813	44164	83977	75.19	86.69	80.83
17	77 1	Kerala Higher Secondary Board	89313	96580	185893	88558	96223	184781	75924	90243	166167	85.73	93.79	89.93
18	Kerala	State Board of Vocational Higher Secondary, Kerala	6723	3739	10462	6656	3712	10368	4979	3232	8211	74.80	87.07	79.20
19	Madhya Pradesh	Board of Secondary Education Madhya Pradesh, Bhopal												
20		Maharshi Patanjali Sanskrit Sansthan,Bhopal(Madhya Pradesh)												

										INATION- 20				
					Table	<u>5 - Examir</u>	<u> 1ation Res</u>		ernment A of Students	ided Schoo	ol - All Cate	egories		
Sl. No.	State	Name of the Board		Registered			Appeared				Pas	sed		
			(Re	gular +Priva	te)	(Re	egular +Priva	te)	Annual (in	cluding supp	lementary)	P	ass Percentag	re
			Boys	Girls	Total	Boys	Girls	Total	Boys	Girls	Total	Boys	Girls	Total
21	Maharashtra	Maharashtra State Board of Secondary & Higher Secondary Education	549240	481334	1030574	544285	477535	1021820	474443	443385	917828	87.17	92.85	89.82
22	Manipur	Council of Higher Secondary Education, Manipur												
23	Meghalaya	Meghalaya Board of School Education												
24	Mizoram	Mizoram Board of School Education	315	443	758	307	433	740	268	368	636	87.30	84.99	85.95
25	Nagaland	Nagaland Board of School Education												
26	New Delhi	Rashtriya Sanskrit Sansthan New delhi	320	162	482	301	155	456	286	154	440	95.02	99.35	96.49
27	Odisha	Council of Higher Secondary Education, Odisha												
28	Punjab	Punjab School Education Board												
29	p : d	Board of Secondary Education, Rajasthan												
30	Rajasthan	Banasthali Vidyapith , Rajasthan#												
31	Tamil Nadu	State Board of School Educaiton Tamil Nadu	92991	112829	205820	87466	109588	197054	81521	107628	189149	93.20	98.21	95.99
32	Telangana	Telangana State Board of Intermediate Education	27814	52248	80062	27814	52248	80062	23345	46376	69721	83.93	88.76	87.08
33	Tripura	Tripura Board of Secondary Education **												
34		Madhyamik Shiksha Parishad Uttar Pradesh	467911	349896	817807	451682	342999	794681	321537	278087	599624	71.19	81.08	75.45
35	Uttar Pradesh	Aligarh Muslim University Board of Secondary & Sr.Secondary Education												
36		U.P. Dayalbag Education Institute	79	163	242	79	163	242	79	163	242	100.00	100.00	100.00
37		UP Board of Secondary Sanskrit Education	9104	3248	12352	9104	3248	12352	7162	2574	9736	78.67	79.25	78.82
38	Uttarakhand	Uttarakhand Board of School Education	15852	14666	30518	15325	14399	29724	12541	12695	25236	81.83	88.17	84.90
39	Ottai aniiailu	Uttarakhand Sanskriti Shiksha Parishad	764	69	833	763	69	832	673	53	726	88.20	76.81	87.26
40	West Bengal	West Bengal council of Higher Secondary Education	354720	480824	835544	346788	461243	808031	318432	403583	722015	91.82	87.50	89.35
41	west beligal	West Bengal Board of Madrasah Education	3105	3562	6667	2851	2977	5828	2737	2575	5312	96.00	86.50	91.15
		Total	2090432	2054505	4144937	2031325	2002303	4033628	1658903		3416576	81.67	87.78	84.70

 $[\]mbox{\tt\#}$ The Institute is mainly meant for Women, Boys enrolment pertains to wards of the staff.

					RES	ULTS OF HIGHEI	R SECONDARY E	XAMINATION- 2	2023		
				Table	6- Examina				ool - All Cate	gories	
Sl. No.	State	Name of the Board	Total Nu	mber of Student	s Passed		mber of Stude al, Number of St with marks		Percentage of	Students passe	d with marks
			Boys	Girls	Total	Boys	60% & above Girls	Total	Boys	60% & above Girls	Total
1		Central Board of Secondary Education, New Delhi	8435	7510	15945	4225	5093	9318	•	67.82	58.44
2	Central	Council for the Indian School Certificate Examinations,New Delhi	243	259	502	188	233	421	77.37	89.96	83.86
3	Andhra Pradesh	Andhra Pradesh, Board of Intermediate Education	4745	6653	11398	1624	3894	5518	34.23	58.53	48.41
4	Assam	Assam Higher Secondary Education Council **									
5	Bihar	Bihar School Examination Board, Patna	146139	137939	284078	70763	62999	133762	48.42	45.67	47.09
6	Billai	Bihar State Madrasa Education Board, Vidyapati Marg, Patna	10508	24375	34883	3766	8074	11840	35.84	33.12	33.94
7		Chhattisgarh Board of Secondary Education									
8	Chhattisgarh	Chhattisgarh Madarsa Board, Raipur									
9		Chhatisgarh Sanskriti Vidya Mandalam, Raipur	82	63	145	62	43	105	75.61	68.25	72.41
10	Goa	Goa Board of Secondary & Higher Secondary Education	8209	8470	16679	4978	6127	11105	60.64	72.34	66.58
11	Gujarat	Gujarat Secondary & Higher Secondary Education Board	116802	137124	253926	34181	58755	92936	29.26	42.85	36.60
12	Haryana	Board of School Education Haryana									
13	Himachal Pradesh	Himachal Pradesh Board of School Education									
14	Jammu and Kashmir	Jammu and Kashmir Board of School Education									
15	Jharkhand	Jharkhand Academic Council, Ranchi									
16	Karnataka	Karnataka School Examination And Assessment Board	39813	44164	83977	20227	30096	50323	50.81	68.15	59.92
17		Kerala Higher Secondary Board	75924	90243	166167	61309	86127	147436	80.75	95.44	88.73
18	Kerala	State Board of Vocational Higher Secondary, Kerala	4979	3232	8211	1910	2274	4184	38.36	70.36	50.96
19	Madhya Pradesh	Board of Secondary Education Madhya Pradesh, Bhopal									
20		Maharshi Patanjali Sanskrit Sansthan,Bhopal(Madhya Pradesh)									

				Table		ULTS OF HIGHEI			2023 ool - All Cate	gorios	
				Table	0- Examina		mber of Stude		ooi - Ali Cate	gories	
Sl. No.	State	Name of the Board	Total Nur	nber of Student	s Passed		al, Number of St with marks		Percentage of	Students passe	l with marks
							60% & above			60% & above	
			Boys	Girls	Total	Boys	Girls	Total	Boys	Girls	Total
21	Maharashtra	Maharashtra State Board of Secondary & Higher Secondary Education	474443	443385	917828	158015	206088	364103	33.31	46.48	39.67
22	Manipur	Council of Higher Secondary Education, Manipur									
23	Meghalaya	Meghalaya Board of School Education									
24	Mizoram	Mizoram Board of School Education	268	368	636	41	65	106	15.30	17.66	16.67
25	Nagaland	Nagaland Board of School Education									
26	New Delhi	Rashtriya Sanskrit Sansthan New delhi	286	154	440	117	67	184	40.91	43.51	41.82
27	Odisha	Council of Higher Secondary Education, Odisha									
28	Punjab	Punjab School Education Board									
29	Rajasthan	Board of Secondary Education, Rajasthan									
30	Kajastilali	Banasthali Vidyapith , Rajasthan#									
31	Tamil Nadu	State Board of School Educaiton Tamil Nadu	81521	107628	189149	46652	85115	131767	57.23	79.08	69.66
32	Telangana	Telangana State Board of Intermediate Education	23345	46376	69721	16538	38102	54640	70.84	82.16	78.37
33	Tripura	Tripura Board of Secondary Education **									
34		Madhyamik Shiksha Parishad Uttar Pradesh	321537	278087	599624	129550	134207	263757	40.29	48.26	43.99
35	Uttar Pradesh	Aligarh Muslim University Board of Secondary & Sr.Secondary Education									
36		U.P. Dayalbag Education Institute	79	163	242	62	143	205	78.48	87.73	84.71
37		UP Board of Secondary Sanskrit Education	7162	2574	9736	2818	1248	4066	39.35	48.48	41.76
38	Uttarakhand	Uttarakhand Board of School Education	12541	12695	25236	4934	7641	12575	39.34	60.19	49.83
39	y	Uttarakhand Sanskriti Shiksha Parishad	673	53	726	158	10	168	23.48	18.87	23.14
40	West Bengal	West Bengal council of Higher Secondary Education	318432	403583	722015	114579	148377	262956	35.98	36.76	36.42
41		West Bengal Board of Madrasah Education	2737	2575	5312		691	1586	32.70	26.83	29.86
		Total	1658903	1757673	3416576	677592	885469	1563061	40.85	50.38	45.75

						RES	SULTS OF HIG	HER SECOND	OARY EXAMIN	ATION- 2023				
					Table '	7 - Examir	nation Res			ed School -	All Catego	ries		
CL N	Charles	No. 10 Charles						Number of	Students					
Sl. No.	State	Name of the Board		Registered		_	Appeared				Passe	ed		
			(Re	gular +Priva	te)	(Re	gular +Priva	te)	Annual (in	cluding suppl	ementary)	Pa	ss Percenta	ge
			Boys	Girls	Total	Boys	Girls	Total	Boys	Girls	Total	Boys	Girls	Total
1		Central Board of Secondary Education, New Delhi	678015	495757	1173772	669362	492674	1162036	570364	451687	1022051	85.21	91.68	87.95
2	Central	Council for the Indian School Certificate Examinations,New Delhi	51970	46529	98499	51469	46350	97819	49422	45449	94871	96.02	98.06	96.99
3	Andhra Pradesh	Andhra Pradesh, Board of Intermediate Education	196910	178042	374952	196910	178042	374952	143641	144231	287872	72.95	81.01	76.78
4	Assam	Assam Higher Secondary Education Council **												
5	Bihar	Bihar School Examination Board, Patna	33308	25731	59039	30331	23859	54190	23710	19782	43492	78.17	82.91	80.26
6	2mai	Bihar State Madrasa Education Board, Vidyapati Marg, Patna	13	14	27	13	13	26	13	13	26	100.00	100.00	100.00
7		Chhattisgarh Board of Secondary Education	31838	28301	60139	31229	28039	59268	22523	23838	46361	72.12	85.02	78.22
8	Chhattisgarh	Chhattisgarh Madarsa Board, Raipur												
9		Chhatisgarh Sanskriti Vidya Mandalam, Raipur	360	254	614	354	247	601	343	246	589	96.89	99.60	98.00
10	Goa	Goa Board of Secondary & Higher Secondary Education	190	132	322	190	132	322	185	131	316	97.37	99.24	98.14
11	Gujarat	Gujarat Secondary & Higher Secondary Education Board	134352	90931	225283	133704	90480	224184	100096	74373	174469	74.86	82.20	77.82
12	Haryana	Board of School Education Haryana	62019	40520	102539	61388	40282	101670	40285	33719	74004	65.62	83.71	72.79
13	Himachal Pradesh	Himachal Pradesh Board of School Education	7421	5318	12739	7369	5305	12674	6950	5170	12120	94.31	97.46	95.63
14	Jammu and Kashmir	Jammu and Kashmir Board of School Education	40503	29349	69852	40503	29349	69852	19983	16730	36713	49.34	57.00	52.56
15	Jharkhand	Jharkhand Academic Council, Ranchi												
16	Karnataka	Karnataka School Examination And Assessment Board	173675	166094	339769	167000	162226	329226	144884	151138	296022	86.76	93.17	89.91
17	,	Kerala Higher Secondary Board	13949	13212	27161	13856	13165	27021	11405	12190	23595	82.31	92.59	87.32
18	Kerala	State Board of Vocational Higher Secondary, Kerala												
19	Madhya Pradesh	Board of Secondary Education Madhya Pradesh, Bhopal	175563	114379	289942	172756	113111	285867	101014	78029	179043	58.47	68.98	62.63
20	-	Maharshi Patanjali Sanskrit Sansthan,Bhopal(Madhya Pradesh)	2198	1036	3234	1945	879	2824	1616	768	2384	83.08	87.37	84.42

						RE	SULTS OF HIC	GHER SECONI	DARY EXAMIN	ATION- 2023				
					Table	7 - Exami	nation Res			ed School -	All Catego	ories		
Sl. No.	State	Name of the Board						Number of	Students					
31. 140.	State	Name of the Board	(D.	Registered	4-3	(D	Appeared	4-3			Pass	ed		
			(Ke	egular +Priva	tej	(K)	egular +Priva	tej	Annual (in	cluding suppl	ementary)	Pa	ass Percenta	ge
		M. L. G. D. L. G.	Boys	Girls	Total	Boys	Girls	Total	Boys	Girls	Total	Boys	Girls	Total
21	Maharashtra	Maharashtra State Board of Secondary & Higher Secondary Education	224897	164669	389566	223200	163546	386746	202453	153454	355907	90.70	93.83	92.03
22	Manipur	Council of Higher Secondary Education, Manipur	12916	12007	24923	11772	11307	23079	10679	10309	20988	90.72	91.17	90.94
23	Meghalaya	Meghalaya Board of School Education												
24	Mizoram	Mizoram Board of School Education	2518	2677	5195	2469	2634	5103	2162	2232	4394	87.57	84.74	86.11
25	Nagaland	Nagaland Board of School Education	5876	6194	12070	5763	6147	11910	4661	5479	10140	80.88	89.13	85.14
26	New Delhi	Rashtriya Sanskrit Sansthan New delhi	461	189	650	431	174	605	416	169	585	96.52	97.13	96.69
27	Odisha	Council of Higher Secondary Education, Odisha	160293	166971	327264	157856	165270	323126	118675	141630	260305	75.18	85.70	80.56
28	Punjab	Punjab School Education Board	54628	38116	92744	53234	37623	90857	49226	36363	85589	92.47	96.65	94.20
29	D	Board of Secondary Education, Rajasthan	244890	142026	386916	240682	140742	381424	224737	136195	360932	93.38	96.77	94.63
30	Rajasthan	Banasthali Vidyapith , Rajasthan#	9	750	759	9	750	759	9	739	748	100.00	98.53	98.55
31	Tamil Nadu	State Board of School Educaiton Tamil Nadu	127445	108808	236253	126765	108412	235177	125081	107921	233002	98.67	99.55	99.08
32	Telangana	Telangana State Board of Intermediate Education	167367	141319	308686	167367	141319	308686	117443	117346	234789	70.17	83.04	76.06
33	Tripura	Tripura Board of Secondary Education **												
34		Madhyamik Shiksha Parishad Uttar Pradesh	930740	735700	1666440	821989	695682	1517671	558751	589819	1148570	67.98	84.78	75.68
35	Uttar Pradesh	Aligarh Muslim University Board of Secondary & Sr.Secondary Education												
36		U.P. Dayalbag Education Institute	45	31	76	45	31	76	45	31	76	100.00	100.00	100.00
37		UP Board of Secondary Sanskrit Education	2448	902	3350	2448	902	3350	1891	719	2610	77.25	79.71	77.91
38	Uttarakhand	Uttarakhand Board of School Education	16510	10762	27272	15698	10469	26167	12655	9318	21973	80.62	89.01	83.97
39		Uttarakhand Sanskriti Shiksha Parishad	101	2	103	101	2	103	92	1	93	91.09	50.00	90.29
40	West Bengal	West Bengal council of Higher Secondary Education	5902	5566	11468	5776	5478	11254	5544	5160	10704	95.98	94.19	95.11
41		West Bengal Board of Madrasah Education												
1		Total	3559330	2772288	6331618	3413984	2714641	6128625	2670954	2374379	5045333	78.24	87.47	82.32

 $[\]mbox{\tt\#}$ The Institute is mainly meant for Women, Boys enrolment pertains to wards of the staff.

					RES	SULTS OF HIGHE	R SECONDARY E	XAMINATION- 20)23		
					Table 8-		Results - Pri		ed School		
	_						ımber of Studei				
Sl. No.	State	Name of the Board	Total Nu	mber of Student	s Passed	Out of the Tot	al, Number of St with marks	udents passed	Percentage of	f Students passe	d with marks
							60% & above			60% & above	
			Boys	Girls	Total	Boys	Girls	Total	Boys	Girls	Total
1		Central Board of Secondary Education, New Delhi	570364	451687	1022051	475764	413465	889229	83.41	91.54	87.00
2	Central	Council for the Indian School Certificate Examinations,New Delhi	49422	45449	94871	41332	41482	82814	83.63	91.27	87.29
3	Andhra Pradesh	Andhra Pradesh, Board of Intermediate Education	143641	144231	287872	95290	112017	207307	66.34	77.66	72.01
4	Assam	Assam Higher Secondary Education Council **									
5	Bihar	Bihar School Examination Board, Patna	23710	19782	43492	11133	9146	20279	46.95	46.23	46.63
6	Dillai	Bihar State Madrasa Education Board, Vidyapati Marg, Patna	13	13	26	3	4	7	23.08	30.77	26.92
7		Chhattisgarh Board of Secondary Education	22523	23838	46361	8971	12548	21519	39.83	52.64	46.42
8	Chhattisgarh	Chhattisgarh Madarsa Board, Raipur									
9		Chhatisgarh Sanskriti Vidya Mandalam, Raipur	343	246	589	277	211	488	80.76	85.77	82.85
10	Goa	Goa Board of Secondary & Higher Secondary Education	185	131	316	168	125	293	90.81	95.42	92.72
11	Gujarat	Gujarat Secondary & Higher Secondary Education Board	100096	74373	174469	41386	37671	79057	41.35	50.65	45.31
12	Haryana	Board of School Education Haryana	40285	33719	74004	32904	31621	64525	81.68	93.78	87.19
13	Himachal Pradesh	Himachal Pradesh Board of School Education	6950	5170	12120	6584	5100	11684	94.73	98.65	96.40
14	Jammu and Kashmir	Jammu and Kashmir Board of School Education	19983	16730	36713	10345	9497	19842	51.77	56.77	54.05
15	Jharkhand	Jharkhand Academic Council, Ranchi									
16	Karnataka	Karnataka School Examination And Assessment Board	144884	151138	296022	105834	127545	233379	73.05	84.39	78.84
17		Kerala Higher Secondary Board	11405	12190	23595	9162	11655	20817	80.33	95.61	88.23
18	Kerala	State Board of Vocational Higher Secondary, Kerala									
19	Madhya Pradesh	Board of Secondary Education Madhya Pradesh, Bhopal	101014	78029	179043	60436	55271	115707	59.83	70.83	64.63
20		Maharshi Patanjali Sanskrit Sansthan,Bhopal(Madhya Pradesh)	1616	768	2384	625	403	1028	38.68	52.47	43.12

					RES	OULTS OF HIGHE	R SECONDARY E	XAMINATION- 20)23		
					Table 8-		Results - Pri		ed School		
CL N-	Charles	Name of the Deand					imber of Studen				
Sl. No.	State	Name of the Board	Total Nu	mber of Student	c Paccod	Out of the Tot	al, Number of St with marks	idents passed	Percentage o	f Students passed	l with marks
			Total Nu	inber of student	s i asseu		60% & above			60% & above	
			Boys	Girls	Total	Boys	Girls	Total	Boys	Girls	Total
21	Maharashtra	Maharashtra State Board of Secondary & Higher Secondary Education	202453	153454	355907	87046		169626	43.00	53.81	47.66
22	Manipur	Council of Higher Secondary Education, Manipur	10679	10309	20988	3772	5157	8929	35.32	50.02	42.54
23	Meghalaya	Meghalaya Board of School Education									
24	Mizoram	Mizoram Board of School Education	2162	2232	4394	1062	1156	2218	49.12	51.79	50.48
25	Nagaland	Nagaland Board of School Education	4661	5479	10140	2561	3864	6425	54.95	70.52	63.36
26	New Delhi	Rashtriya Sanskrit Sansthan New delhi	416	169	585	223	79	302	53.61	46.75	51.62
27	Odisha	Council of Higher Secondary Education, Odisha	118675	141630	260305	28845	40149	68994	24.31	28.35	26.51
28	Punjab	Punjab School Education Board	49226	36363	85589	44521	34935	79456	90.44	96.07	92.83
29		Board of Secondary Education, Rajasthan	224737	136195	360932	153247	113194	266441	68.19	83.11	73.82
30	Rajasthan	Banasthali Vidyapith , Rajasthan#	9	739	748	9	536	545	100.00	72.53	72.86
31	Tamil Nadu	State Board of School Educaiton Tamil Nadu	125081	107921	233002	101701	99292	200993	81.31	92.00	86.26
32	Telangana	Telangana State Board of Intermediate Education	117443	117346	234789	76959	93068	170027	65.53	79.31	72.42
33	Tripura	Tripura Board of Secondary Education **									
34		Madhyamik Shiksha Parishad Uttar Pradesh	558751	589819	1148570	234947	336470	571417	42.05	57.05	49.75
35	Uttar Pradesh	Aligarh Muslim University Board of Secondary & Sr.Secondary Education									
36		U.P. Dayalbag Education Institute	45	31	76	39	29	68	86.67	93.55	89.47
37		UP Board of Secondary Sanskrit Education	1891	719	2610	1089	501	1590	57.59	69.68	60.92
38	Uttarakhand	Uttarakhand Board of School Education	12655	9318	21973	6102	6459	12561	48.22	69.32	57.17
39		Uttarakhand Sanskriti Shiksha Parishad	92	1	93	21	0	21	22.83	0.00	22.58
40	West Bengal	West Bengal council of Higher Secondary Education	5544	5160	10704	3911	3703	7614	70.54	71.76	71.13
41	_	West Bengal Board of Madrasah Education									
71		Total	2670954	2374379	5045333	1646269	1688933	3335202	61.64	71.13	66.10

									IDARY EXAMI					
						Table 9	- Examin		ults -Other of Students	s - All Cat	egories			
Sl. No.	State	Name of the Board	(Re	Registered egular +Priva	te)	(Re	Appeared gular +Priva			luding suppl	Pas lementary)		ss Percentag	re .
			Boys	Girls	Total	Boys	Girls	Total	Boys	Girls	Total	Boys	Girls	Total
1		Central Board of Secondary Education, New Delhi	81107	65747	146854	79511	65043	144554	70434	60397	130831	88.58	92.86	90.51
2	Central	Council for the Indian School Certificate Examinations,New Delhi												
3	Andhra Pradesh	Andhra Pradesh, Board of Intermediate Education												
4	Assam	Assam Higher Secondary Education Council **												
5	Bihar	Bihar School Examination Board, Patna												
6	Billul	Bihar State Madrasa Education Board, Vidyapati Marg, Patna												
7		Chhattisgarh Board of Secondary Education												
8	Chhattisgarh	Chhattisgarh Madarsa Board, Raipur												
9		Chhatisgarh Sanskriti Vidya Mandalam, Raipur												
10	Goa	Goa Board of Secondary & Higher Secondary Education	81	45	126	81	45	126	47	28	75	58.02	62.22	59.52
11	Gujarat	Gujarat Secondary & Higher Secondary Education Board	680	985	1665	676	985	1661	475	873	1348	70.27	88.63	81.16
12	Haryana	Board of School Education Haryana												
13	Himachal Pradesh	Himachal Pradesh Board of School Education												
14	Jammu and Kashmir	Jammu and Kashmir Board of School Education												
15	Jharkhand	Jharkhand Academic Council, Ranchi												
16	Karnataka	Karnataka School Examination And Assessment Board												
17		Kerala Higher Secondary Board	21871	13706	35577	21254	13522	34776	9544	9130	18674	44.90	67.52	53.70
18	Kerala	State Board of Vocational Higher Secondary, Kerala												
19	Madhya Pradesh	Board of Secondary Education Madhya Pradesh, Bhopal												
20		Maharshi Patanjali Sanskrit Sansthan,Bhopal(Madhya Pradesh)												

						RE	SULTS OF HI	GHER SECON	DARY EXAM	INATION- 202	23			
						Table 9	- Examin			rs - All Cat	egories			
								Number o	f Students					
Sl. No.	State	Name of the Board	(Re	Registered egular +Priva	ta)	(Re	Appeared egular +Priva	ta)			Pas	sed		
										cluding supp			ss Percentag	
			Boys	Girls	Total	Boys	Girls	Total	Boys	Girls	Total	Boys	Girls	Total
21	Maharashtra	Maharashtra State Board of Secondary & Higher Secondary Education	9	67	76	9	65	74	9	63	72	100.00	96.92	97.30
22	Manipur	Council of Higher Secondary Education, Manipur												
23	Meghalaya	Meghalaya Board of School Education												
24	Mizoram	Mizoram Board of School Education	1857	2229	4086	1817	2198	4015	1479	1806	3285	81.40	82.17	81.82
25	Nagaland	Nagaland Board of School Education												
26	New Delhi	Rashtriya Sanskrit Sansthan New delhi												
27	Odisha	Council of Higher Secondary Education, Odisha												
28	Punjab	Punjab School Education Board												
29	Deie eth en	Board of Secondary Education, Rajasthan	11595	2385	13980	10859	2177	13036	5124	1085	6209	47.19	49.84	47.63
30	Rajasthan	Banasthali Vidyapith , Rajasthan#												
31	Tamil Nadu	State Board of School Educaiton Tamil Nadu												
32	Telangana	Telangana State Board of Intermediate Education												
33	Tripura	Tripura Board of Secondary Education **												
34		Madhyamik Shiksha Parishad Uttar Pradesh	9420	3285	12705	8431	3055	11486	5570	2254	7824	66.07	73.78	68.12
35	Uttar Pradesh	Aligarh Muslim University Board of Secondary & Sr.Secondary Education												
36		U.P. Dayalbag Education Institute												
37		UP Board of Secondary Sanskrit Education												
38	Uttarakhand	Uttarakhand Board of School Education												
39		Uttarakhand Sanskriti Shiksha Parishad												
40	West Bengal	West Bengal council of Higher Secondary Education												
41	West beligat	West Bengal Board of Madrasah Education												
		Total	126620	88449	215069	122638	87090	209728	92682	75636	168318	75.57	86.85	80.26

 $[\]mbox{\tt\#}$ The Institute is mainly meant for Women, Boys enrolment pertains to wards of the staff.

					RESI	ULTS OF HIGHER	R SECONDARY EX	XAMINATION- 2	2023		
					Table 10-		n Results - O		ategories		
							mber of Stude				
Sl. No.	State	Name of the Board	Total Nu	nber of Student	s Passed	Out of the Tota	al, Number of St with marks	udents passed	Percentage of	Students passe	d with marks
			10441144	noor or student	5 1 u550 u		60% & above			60% & above	
			Boys	Girls	Total	Boys	Girls	Total	Boys	Girls	Total
1		Central Board of Secondary Education, New Delhi	70434	60397	130831	54418	51740	106158	77.26	85.67	81.14
2	Central	Council for the Indian School Certificate Examinations,New Delhi									
3	Andhra Pradesh	Andhra Pradesh, Board of Intermediate Education									
4	Assam	Assam Higher Secondary Education Council **									
5	Pihar	Bihar School Examination Board, Patna									
6		Bihar State Madrasa Education Board, Vidyapati Marg, Patna									
7		Chhattisgarh Board of Secondary Education									
8	!	Chhattisgarh Madarsa Board, Raipur									
9		Chhatisgarh Sanskriti Vidya Mandalam, Raipur									
10	Goa	Goa Board of Secondary & Higher Secondary Education	47	28	75	2	4	6	4.26	14.29	8.00
11		Gujarat Secondary & Higher Secondary Education Board	475	873	1348	158	486	644	33.26	55.67	47.77
12	Haryana	Board of School Education Haryana									
13	Himachal Pradesh	Himachal Pradesh Board of School Education									
14	Jammu and Kashmir	Jammu and Kashmir Board of School Education									
15	Jharkhand	Jharkhand Academic Council, Ranchi									
16	Karnataka	Karnataka School Examination And Assessment Board									
17		Kerala Higher Secondary Board	9544	9130	18674	5429	6330	11759	56.88	69.33	62.97
18	кегата	State Board of Vocational Higher Secondary, Kerala									
19	Madhya Pradesh	Board of Secondary Education Madhya Pradesh, Bhopal									
20	-	Maharshi Patanjali Sanskrit Sansthan,Bhopal(Madhya Pradesh)									

					RES	ULTS OF HIGHEI	R SECONDARY E	XAMINATION- 2	2023		
					Table 10-		n Results - C		ategories		
						Nu	mber of Stude	nts			
Sl. No.	State	Name of the Board	Total Nu	nber of Student	s Passed	Out of the Tota	al, Number of St with marks	udents passed	Percentage of	Students passe	d with marks
							60% & above			60% & above	
			Boys	Girls	Total	Boys	Girls	Total	Boys	Girls	Total
21	Maharashtra	Maharashtra State Board of Secondary & Higher Secondary Education	9	63	72	2	28	30	22.22	44.44	41.67
22	Manipur	Council of Higher Secondary Education, Manipur									
23	Meghalaya	Meghalaya Board of School Education									
24	Mizoram	Mizoram Board of School Education	1479	1806	3285	528	808	1336	35.70	44.74	40.67
25	Nagaland	Nagaland Board of School Education									
26	New Delhi	Rashtriya Sanskrit Sansthan New delhi									
27	Odisha	Council of Higher Secondary Education, Odisha									
28	Punjab	Punjab School Education Board									
29		Board of Secondary Education, Rajasthan	5124	1085	6209	151	242	393	2.95	22.30	6.33
30	Rajasthan	Banasthali Vidyapith , Rajasthan#									
31	Tamil Nadu	State Board of School Educaiton Tamil Nadu									
32	Telangana	Telangana State Board of Intermediate Education									
33	Tripura	Tripura Board of Secondary Education **									
34		Madhyamik Shiksha Parishad Uttar Pradesh	5570	2254	7824	1487	691	2178	26.70	30.66	27.84
35	Uttar Pradesh	Aligarh Muslim University Board of Secondary & Sr.Secondary Education									
36		U.P. Dayalbag Education Institute UP Board of Secondary Sanskrit									
37	** ** *	Education Uttarakhand Board of School Education									
39	Uttarakhand	Uttarakhand Sanskriti Shiksha Parishad									
40	West Bengal	West Bengal council of Higher Secondary Education									
41	west beligal	West Bengal Board of Madrasah Education									
		Total	92682	75636	168318	62175	60329	122504	67.08	79.76	72.78

						RESUL	TS OF HIGH	HER SECOND	ARY EXAMI	NATION- 20	023			
				Tab	le 11- Exa	mination	Results	- Over AL	L Manage	ement wi	se - Sche	duled Cas	te	
							1	Number of S	Students					
Sl. No.	State	Name of the Board		egistered			Appeared				Pa	ssed		
			(Regi	ılar +Privat	e)	(Re	gular +Priv	ate)		nual (includ pplementa		Pa	ıss Percenta	ge
			Boys	Girls	Total	Boys	Girls	Total	Boys	Girls	Total	Boys	Girls	Total
1	Central	Central Board of Secondary Education, New Delhi	92412	73750	166162	90942	72900	163842	72480	63141	135621	79.70	86.61	82.78
2		Council for the Indian School Certificate Examinations,New Delhi	2697	2237	4934	2663	2222	4885	2532	2165	4697	95.08	97.43	96.15
3	Andhra Pradesh	Andhra Pradesh, Board of Intermediate Education	46150	52302	98452	46150	52302	98452	27526	37089	64615	59.64	70.91	65.63
4	Assam	Assam Higher Secondary Education Council **	12389	13559	25948	12389	13559	25948	8350	9799	18149	67.40	72.27	69.94
5	Bihar	Bihar School Examination Board, Patna	107815	96307	204122	96777	88670	185447	77125	71105	148230	79.69	80.19	79.93
6	Dillai	Bihar State Madrasa Education Board, Vidyapati Marg, Patna	27	33	60	24	31	55	24	31	55	100.00	100.00	100.00
7		Chhattisgarh Board of Secondary Education	22484	26546	49030	21956	26165	48121	15681	21128	36809	71.42	80.75	76.49
8	Chhattisgarh	Chhattisgarh Madarsa Board, Raipur	0	1	1	0	1	1	0	1	1		100.00	100.00
9		Chhatisgarh Sanskriti Vidya Mandalam, Raipur	90	37	127	90	37	127	82	36	118	91.11	97.30	92.91
10	Goa	Goa Board of Secondary & Higher Secondary Education	188	228	416	188	226	414	172	200	372	91.49	88.50	89.86
11	Gujarat	Gujarat Secondary & Higher Secondary Education Board	25187	24362	49549	24958	24135	49093	16213	18566	34779	64.96	76.93	70.84
12	Haryana	Board of School Education Haryana	34950	39691	74641	34576	39348	73924	18863	25510	44373	54.56	64.83	60.03
13	Himachal Pradesh	Himachal Pradesh Board of School Education	15725	14794	30519	15652	14735	30387	11016	11660	22676	70.38	79.13	74.62
14	Jammu and Kashmir	Jammu and Kashmir Board of School Education	5567	5318	10885	5567	5318	10885	2828	3225	6053	50.80	60.64	55.61
15	Jharkhand	Jharkhand Academic Council, Ranchi	8651	7727	16378	7448	6829	14277	6847	6436	13283	91.93	94.25	93.04
16	Karnataka	Karnataka School Examination And Assessment Board	58959	61446	120405	55002	58570	113572	38997	46536	85533	70.90	79.45	75.31
17		Kerala Higher Secondary Board	18445	19232	37677	17762	18578	36340	9985	13813	23798	56.22	74.35	65.49
18	Kerala	State Board of Vocational Higher Secondary, Kerala	1603	1148	2751	1571	1133	2704	926	831	1757	58.94	73.35	64.98
19		Board of Secondary Education Madhya Pradesh, Bhopal	80521	69293	149814	78932	68342	147274	39293	39507	78800	49.78	57.81	53.51
20	Madhya Pradesh	Maharshi Patanjali Sanskrit Sansthan,Bhopal(Madhya Pradesh)	240	174	414	206	157	363	176	129	305	85.44	82.17	84.02

						RESUL	TS OF HIGH	IER SECOND	ARY EXAMI	NATION- 20	023			
				Tab	le 11- Exa	mination	Results	- Over AL	L Manage	ement wi	se - Sche	duled Cast	e	
							I	Number of	Students					
Sl. No.	State	Name of the Board		egistered			Appeared				Pa	ssed		
			(Regi	ılar +Privat	e)	(Re	gular +Priv	ate)		nual (includ	-	Pa	ss Percentag	ţe
			Boys	Girls	Total	Boys	Girls	Total	Boys	Girls	Total	Boys	Girls	Total
21	Maharashtra	Maharashtra State Board of Secondary & Higher Secondary Education	103806	92679	196485	102594	91703	194297	85670	82278	167948	83.50	89.72	86.4
22	Manipur	Council of Higher Secondary Education, Manipur	1027	1010	2037	952	960	1912	874	888	1762	91.81	92.50	92.1
23	Meghalaya	Meghalaya Board of School Education	77	75	152	77	63	140	48	44	92	62.34	69.84	65.7
24	Mizoram	Mizoram Board of School Education	16	12	28	15	12	27	14	10	24	93.33	83.33	88.8
25	Nagaland	Nagaland Board of School Education	96	85	181	93	82	175	83	72	155	89.25	87.80	88.5
26	New Delhi	Rashtriya Sanskrit Sansthan New delhi	52	60	112	50	48	98	47	46	93	94.00	95.83	94.9
27	Odisha	Council of Higher Secondary Education, Odisha	29628	33241	62869	29053	32596	61649	19701	25913	45614	67.81	79.50	73.9
28	Punjab	Punjab School Education Board	66993	61599	128592	66136	61026	127162	57339	56993	114332	86.70	93.39	89.9
29	Rajasthan	Board of Secondary Education, Rajasthan	110634	92686	203320	108166	91615	199781	97745	85295	183040	90.37	93.10	91.6
30	,	Banasthali Vidyapith , Rajasthan#	1	28	29	1	28	29	1	28	29	100.00	100.00	100.0
31	Tamil Nadu	State Board of School Educaiton Tamil Nadu	94974	106826	201800	85251	99873	185124	72918	93446	166364	85.53	93.56	89.8
32	Telangana	Telangana State Board of Intermediate Education	37435	41114	78549	37435	41114	78549	24157	32837	56994	64.53	79.87	72.5
33	Tripura	Tripura Board of Secondary Education **	3406	3595	7001	3406	3595	7001	3217	3442	6659	94.45	95.74	95.1
34		Madhyamik Shiksha Parishad Uttar Pradesh	318505	260379	578884	290533	248468	539001	187126	192639	379765	64.41	77.53	70.4
35	Uttar Pradesh	Aligarh Muslim University Board of Secondary & Sr.Secondary Education	25	22	47	25	22	47	25	22	47	100.00	100.00	100.0
36		U.P. Dayalbag Education Institute	17	44	61	17	44	61	17	44	61	100.00	100.00	100.0
37		UP Board of Secondary Sanskrit Education	1354	770	2124	1354	770	2124	1033	619	1652	76.29	80.39	77.7
38	Uttarakhand	Uttarakhand Board of School Education	17531	17611	35142	16868	17207	34075	13807	14843	28650	81.85	86.26	84.0
39	Ottai akiiaiiu	Uttarakhand Sanskriti Shiksha Parishad	23	16	39	22	16	38	10	12	22	45.45	75.00	57.8
40	West Bengal	West Bengal council of Higher Secondary Education	99855	126379	226234	97355	121591	218946	87704	102887	190591	90.09	84.62	87.0
41	west beligal	West Bengal Board of Madrasah Education												
		Total	1419555 Note ** Regist	1346416	2765971	1352256	1304091	2656347	1000652	1063266	2063918	74.00	81.53	77.7

[#] The Institute is mainly meant for Women, Boys enrolment pertains to wards of the staff.

					RES	SULTS OF HIGHE	R SECONDARY E	XAMINATION- 2	023		
				Table 12	2- Examinati	on Results -	Over ALL Ma	nagement w	ise - Schedul	ed Caste	
						Nu	ımber of Stude	nts			
Sl. No.	State	Name of the Board	Total Nu	mber of Student	s Passed	Out of the Tot	al, Number of St with marks	udents passed	Percentage of	f Students passe	d with marks
							60% & above			60% & above	
			Boys	Girls	Total	Boys	Girls	Total	Boys	Girls	Total
1	Central	Central Board of Secondary Education, New Delhi	72480	63141	135621	47214	45399	92613	65.14	71.90	68.29
2		Council for the Indian School Certificate Examinations,New Delhi	2532	2165	4697	1939	1891	3830	76.58	87.34	81.54
3	Andhra Pradesh	Andhra Pradesh, Board of Intermediate Education	27526	37089	64615	13218	24080	37298	48.02	64.92	57.72
4	Assam	Assam Higher Secondary Education Council **	8350	9799	18149	1446	1827	3273	17.32	18.64	18.03
5	Bihar	Bihar School Examination Board, Patna	77125	71105	148230	30437	24626	55063	39.46	34.63	37.15
6	J.i.d.i	Bihar State Madrasa Education Board, Vidyapati Marg, Patna	24	31	55	14	13	27	58.33	41.94	49.09
7		Chhattisgarh Board of Secondary Education	15681	21128	36809	4132	6854	10986	26.35	32.44	29.85
8	Chhattisgarh	Chhattisgarh Madarsa Board, Raipur	0	1	1	0	0	0		0.00	0.00
9		Chhatisgarh Sanskriti Vidya Mandalam, Raipur	82	36	118	63	30	93	76.83	83.33	78.81
10	Goa	Goa Board of Secondary & Higher Secondary Education	172	200	372	85	115	200	49.42	57.50	53.76
11	Gujarat	Gujarat Secondary & Higher Secondary Education Board	16213	18566	34779	4955	7655	12610	30.56	41.23	36.26
12	Haryana	Board of School Education Haryana	18863	25510	44373	11905	20074	31979	63.11	78.69	72.07
13	Himachal Pradesh	Himachal Pradesh Board of School Education	11016	11660	22676	8142	10056	18198	73.91	86.24	80.25
14	Jammu and Kashmir	Jammu and Kashmir Board of School Education	2828	3225	6053	1692	2196	3888	59.83	68.09	64.23
15	Jharkhand	Jharkhand Academic Council, Ranchi	6847	6436	13283	3850	3683	7533	56.23	57.22	56.71
16	Karnataka	Karnataka School Examination And Assessment Board	38997	46536	85533	20330	28700	49030	52.13	61.67	57.32
17		Kerala Higher Secondary Board	9985	13813	23798	5876	11848	17724	58.85	85.77	74.48
18	Kerala	State Board of Vocational Higher Secondary, Kerala	926	831	1757	245	453	698	26.46	54.51	39.73
19		Board of Secondary Education Madhya Pradesh, Bhopal	39293	39507	78800	18465	20938	39403	46.99	53.00	50.00
20	Madhya Pradesh	Maharshi Patanjali Sanskrit Sansthan,Bhopal(Madhya Pradesh)	176	129	305	83	64	147	47.16	49.61	48.20

					RES	ULTS OF HIGHE	R SECONDARY E	XAMINATION- 2	023		
				Table 12	2- Examinati	on Results - (Over ALL Ma	nagement wi	se - Schedule	ed Caste	
						Nu	mber of Stude	nts			
Sl. No.	State	Name of the Board	Total Nu	mber of Student	s Passed	Out of the Tota	al, Number of St with marks	udents passed	Percentage of	Students passed	with marks
							60% & above			60% & above	
			Boys	Girls	Total	Boys	Girls	Total	Boys	Girls	Total
21	Maharashtra	Maharashtra State Board of Secondary & Higher Secondary Education	85670	82278	167948	23376	31545	54921	27.29	38.34	32.70
22	Manipur	Council of Higher Secondary Education, Manipur	874	888	1762	260	358	618	29.75	40.32	35.07
23	Meghalaya	Meghalaya Board of School Education	48	44	92	15	13	28	31.25	29.55	30.43
24	Mizoram	Mizoram Board of School Education	14	10	24	4	7	11	28.57	70.00	45.83
25	Nagaland	Nagaland Board of School Education	83	72	155	46	48	94	55.42	66.67	60.65
26	New Delhi	Rashtriya Sanskrit Sansthan New delhi	47	46	93	11	12	23	23.40	26.09	24.73
27	Odisha	Council of Higher Secondary Education, Odisha	19701	25913	45614	3677	5346	9023	18.66	20.63	19.78
28	Punjab	Punjab School Education Board	57339	56993	114332	48445	54172	102617	84.49	95.05	89.75
29	Rajasthan	Board of Secondary Education, Rajasthan	97745	85295	183040	46106	47768	93874	47.17	56.00	51.29
30	.,	Banasthali Vidyapith , Rajasthan#	1	28	29	1	22	23	100.00	78.57	79.31
31	Tamil Nadu	State Board of School Educaiton Tamil Nadu	72918	93446	166364	32601	57228	89829	44.71	61.24	54.00
32	Telangana	Telangana State Board of Intermediate Education	24157	32837	56994	13610	24365	37975	56.34	74.20	66.63
33	Tripura	Tripura Board of Secondary Education **	3217	3442	6659	544	941	1485	16.91	27.34	22.30
34		Madhyamik Shiksha Parishad Uttar Pradesh	187126	192639	379765	68158	86240	154398	36.42	44.77	40.66
35	Uttar Pradesh	Aligarh Muslim University Board of Secondary & Sr.Secondary Education	25	22	47	23	21	44	92.00	95.45	93.62
36		U.P. Dayalbag Education Institute	17	44	61	12	36	48	70.59	81.82	78.69
37		UP Board of Secondary Sanskrit Education	1033	619	1652	442	260	702	42.79	42.00	42.49
38	Uttarakhand	Uttarakhand Board of School Education	13807	14843	28650	4576	7067	11643	33.14	47.61	40.64
39	-	Uttarakhand Sanskriti Shiksha Parishad	10	12	22	0	1	1	0.00	8.33	4.55
40	West Bengal	West Bengal council of Higher Secondary Education	87704	102887	190591	25776	31178	56954	29.39	30.30	29.88
41		West Bengal Board of Madrasah Education									
		Total	1000652	1063266	2063918	441774	557130	998904	44.15	52.40	48.40

						RI	SULTS OF H	IGHER SECON	IDARY EXAMI	NATION- 202	23			
				Та	ble 13 - E	xaminatio	n Results	-Governm	ent Sched	ıled Caste	hool - Sch	eduled Cas	te	
								Number o	f Students					
Sl. No.	State	Name of the Board	_	Registered		_	Appeared				Pas	sed		
			(Re	gular +Priva	te)	(Re	gular +Priva	te)	Annual (inc	luding suppl	ementary)	Pa	ss Percentag	ge
			Boys	Girls	Total	Boys	Girls	Total	Boys	Girls	Total	Boys	Girls	Total
1	Central	Central Board of Secondary Education, New Delhi	29190	28615	57805	28648	28175	56823	21283	23653	44936	74.29	83.95	79.08
2	55.1.5	Council for the Indian School Certificate Examinations,New Delhi	2	2	4	2	2	4	2	1	3	100.00	50.00	75.00
3	Andhra Pradesh	Andhra Pradesh, Board of Intermediate Education	15880	22434	38314	15880	22434	38314	9168	15530	24698	57.73	69.23	64.46
4	Assam	Assam Higher Secondary Education Council **												
5	Bihar	Bihar School Examination Board, Patna	77875	69847	147722	70265	64683	134948	56285	52084	108369	80.10	80.52	80.30
6	Dillai	Bihar State Madrasa Education Board, Vidyapati Marg, Patna												
7		Chhattisgarh Board of Secondary Education	17330	22296	39626	16940	21981	38921	12396	17787	30183	73.18	80.92	77.55
8	Chhattisgarh	Chhattisgarh Madarsa Board, Raipur												
9		Chhatisgarh Sanskriti Vidya Mandalam, Raipur												
10	Goa	Goa Board of Secondary & Higher Secondary Education	21	27	48	21	27	48	16	20	36	76.19	74.07	75.00
11	Gujarat	Gujarat Secondary & Higher Secondary Education Board	1846	2156	4002	1822	2124	3946	1206	1724	2930	66.19	81.17	74.25
12	Haryana	Board of School Education Haryana	26128	33781	59909	25876	33501	59377	13859	21161	35020	53.56	63.17	58.98
13	Himachal Pradesh	Himachal Pradesh Board of School Education	14520	13961	28481	14456	13902	28358	9904	10854	20758	68.51	78.08	73.20
14	Jammu and Kashmir	Jammu and Kashmir Board of School Education	2907	3372	6279	2907	3372	6279	1656	2178	3834	56.97	64.59	61.06
15	Jharkhand	Jharkhand Academic Council, Ranchi												
16	Karnataka	Karnataka School Examination And Assessment Board	22553	28809	51362	21252	27391	48643	13291	20001	33292	62.54	73.02	68.44
17		Kerala Higher Secondary Board	9246	9530	18776	8863	9188	18051	4628	6656	11284	52.22	72.44	62.51
18	Kerala	State Board of Vocational Higher Secondary, Kerala	890	742	1632	876	734	1610	518	556	1074	59.13	75.75	66.71
19		Board of Secondary Education Madhya Pradesh, Bhopal	54722	52660	107382	53591	51967	105558	27275	30229	57504	50.89	58.17	54.48
20	Madhya Pradesh	Maharshi Patanjali Sanskrit Sansthan,Bhopal(Madhya Pradesh)	21	20	41	21	20	41	11	8	19	52.38	40.00	46.34

						RE	SULTS OF H	GHER SECON	DARY EXAM	NATION- 202	23			
				Tal	ble 13 - E	xaminatio	n Results	-Governm	ent Sched	uled Caste	hool - Sch	eduled Cas	te	
								Number o	f Students					
Sl. No.	State	Name of the Board		Registered			Appeared				Pas	sed		
			(Re	gular +Privat	te)	(Re	gular +Priva	te)	Annual (inc	cluding suppl	ementary)	Pa	ss Percentag	e
			Boys	Girls	Total	Boys	Girls	Total	Boys	Girls	Total	Boys	Girls	Total
21	Maharashtra	Maharashtra State Board of Secondary & Higher Secondary Education	2269	2083	4352	2255	2058	4313	1955	1860	3815	86.70	90.38	88.45
22	Manipur	Council of Higher Secondary Education, Manipur	437	430	867	399	404	803	339	352	691	84.96	87.13	86.05
23	Meghalaya	Meghalaya Board of School Education												
24	Mizoram	Mizoram Board of School Education	1	3	4	1	3	4	1	2	3	100.00	66.67	75.00
25	Nagaland	Nagaland Board of School Education	16	11	27	16	11	27	15	8	23	93.75	72.73	85.19
26	New Delhi	Rashtriya Sanskrit Sansthan New delhi	11	15	26	11	15	26	11	13	24	100.00	86.67	92.31
27	Odisha	Council of Higher Secondary Education, Odisha	2239	3065	5304	2194	3005	5199	1653	2265	3918	75.34	75.37	75.36
28	Punjab	Punjab School Education Board	55870	52725	108595	55396	52327	107723	47966	48823	96789	86.59	93.30	89.85
29	Rajasthan	Board of Secondary Education, Rajasthan	75936	73884	149820	74443	73076	147519	68460	68015	136475	91.96	93.07	92.51
30	Tamil Nadu	Banasthali Vidyapith , Rajasthan# State Board of School Educaiton Tamil Nadu	57559	66135	123694	49850	60341	110191	40015	54844	94859	80.27	90.89	86.09
32	Telangana	Telangana State Board of Intermediate Education	10025	7945	17970	10025	7945	17970	6456	5778	12234	64.40	72.72	68.08
33	Tripura	Tripura Board of Secondary Education **	3406	3595	7001	3406	3595	7001	3217	3442	6659	94.45	95.74	95.11
34		Madhyamik Shiksha Parishad Uttar Pradesh	10543	16655	27198	10180	16320	26500	7027	12841	19868	69.03	78.68	74.97
35	Uttar Pradesh	Aligarh Muslim University Board of Secondary & Sr.Secondary Education												
36		U.P. Dayalbag Education Institute												
37		UP Board of Secondary Sanskrit Education	2	0	2	2	0	2	1	0	1	50.00		50.00
38	Uttarakhand	Uttarakhand Board of School Education	9642	10890	20532	9291	10647	19938	7944	9329	17273	85.50	87.62	86.63
39		Uttarakhand Sanskriti Shiksha Parishad												
40	West Bengal	West Bengal council of Higher Secondary Education	527	668	1195	521	654	1175	507	614	1121	97.31	93.88	95.40
41	west beligal	West Bengal Board of Madrasah Education												
		Total	501614	526356	1027970	479410	509902	989312	357065	410628	767693	74.48	80.53	77.60

[#] The Institute is mainly meant for Women, Boys enrolment pertains to wards of the staff.

					RES	ULTS OF HIGHE	R SECONDARY E	XAMINATION- 2	023		
				Table 14- I	Examination	Results - Gov	vernment Sc	heduled Cast	ehool - Sched	luled Caste	
						Nu	ımber of Stude	nts			
Sl. No.	State	Name of the Board	Total Nu	mber of Student	s Passed	Out of the Tot	al, Number of St with marks	udents passed	Percentage of	f Students passe	d with marks
							60% & above			60% & above	
			Boys	Girls	Total	Boys	Girls	Total	Boys	Girls	Total
1	Central	Central Board of Secondary Education, New Delhi	21283	23653	44936	8852	12244	21096	41.59	51.77	46.95
2		Council for the Indian School Certificate Examinations,New Delhi	2	1	3	0	1	1	0.00	100.00	33.33
3	Andhra Pradesh	Andhra Pradesh, Board of Intermediate Education	9168	15530	24698	3573	9580	13153	38.97	61.69	53.26
4	Assam	Assam Higher Secondary Education Council **									
5	Bihar	Bihar School Examination Board, Patna	56285	52084	108369	22969	18501	41470	40.81	35.52	38.27
6	Billet	Bihar State Madrasa Education Board, Vidyapati Marg, Patna									
7		Chhattisgarh Board of Secondary Education	12396	17787	30183	3030	5368	8398	24.44	30.18	27.82
8	Chhattisgarh	Chhattisgarh Madarsa Board, Raipur									
9		Chhatisgarh Sanskriti Vidya Mandalam, Raipur									
10	Goa	Goa Board of Secondary & Higher Secondary Education	16	20	36	4	6	10	25.00	30.00	27.78
11	Gujarat	Gujarat Secondary & Higher Secondary Education Board	1206	1724	2930	376	850	1226	31.18	49.30	41.84
12	Haryana	Board of School Education Haryana	13859	21161	35020	8067	16172	24239	58.21	76.42	69.21
13	Himachal Pradesh	Himachal Pradesh Board of School Education	9904	10854	20758	7107	9263	16370	71.76	85.34	78.86
14	Jammu and Kashmir	Jammu and Kashmir Board of School Education	1656	2178	3834	992	1499	2491	59.90	68.82	64.97
15	Jharkhand	Jharkhand Academic Council, Ranchi									
16	Karnataka	Karnataka School Examination And Assessment Board	13291	20001	33292	5373	10128	15501	40.43	50.64	46.56
17		Kerala Higher Secondary Board	4628	6656	11284	2556	5620	8176	55.23	84.44	72.46
18	Kerala	State Board of Vocational Higher Secondary, Kerala	518	556	1074	165	322	487	31.85	57.91	45.34
19		Board of Secondary Education Madhya Pradesh, Bhopal	27275	30229	57504	12325	15290	27615	45.19	50.58	48.02
20	Madhya Pradesh	Maharshi Patanjali Sanskrit Sansthan,Bhopal(Madhya Pradesh)	11	8	19	0	1	1	0.00	12.50	5.26

					RES	ULTS OF HIGHE	R SECONDARY E	XAMINATION- 2	023		
				Table 14- E	xamination	Results - Gov	vernment Sc	heduled Cast	ehool - Sched	luled Caste	
						Nu	mber of Stude	nts			
Sl. No.	State	Name of the Board	Total Nu	mber of Students	s Passed	Out of the Tota	al, Number of St with marks	udents passed	Percentage of	Students passed	with marks
							60% & above			60% & above	
			Boys	Girls	Total	Boys	Girls	Total	Boys	Girls	Total
21	Maharashtra	Maharashtra State Board of Secondary & Higher Secondary Education	1955	1860	3815	536	662	1198	27.42	35.59	31.40
22	Manipur	Council of Higher Secondary Education, Manipur	339	352	691	33	54	87	9.73	15.34	12.59
23	Meghalaya	Meghalaya Board of School Education									
24	Mizoram	Mizoram Board of School Education	1	2	3	0	2	2	0.00	100.00	66.67
25	Nagaland	Nagaland Board of School Education	15	8	23	6	5	11	40.00	62.50	47.83
26	New Delhi	Rashtriya Sanskrit Sansthan New delhi	11	13	24	2	3	5	18.18	23.08	20.83
27	Odisha	Council of Higher Secondary Education, Odisha	1653	2265	3918	581	864	1445	35.15	38.15	36.88
28	Punjab	Punjab School Education Board	47966	48823	96789	40555	46544	87099	84.55	95.33	89.99
29	Rajasthan	Board of Secondary Education, Rajasthan	68460	68015	136475	28837	34947	63784	42.12	51.38	46.74
30	Tamil Nadu	Banasthali Vidyapith , Rajasthan# State Board of School Educaiton Tamil Nadu	40015	54844	94859	13171	28075	41246	32.92	51.19	43.48
32	Telangana	Telangana State Board of Intermediate Education	6456	5778	12234	2732	3515	6247	42.32	60.83	51.06
33	Tripura	Tripura Board of Secondary Education **	3217	3442	6659	544	941	1485	16.91	27.34	22.30
34		Madhyamik Shiksha Parishad Uttar Pradesh	7027	12841	19868	2967	5386	8353	42.22	41.94	42.04
35	Uttar Pradesh	Aligarh Muslim University Board of Secondary & Sr.Secondary Education									
36		U.P. Dayalbag Education Institute									
37		UP Board of Secondary Sanskrit Education	1	0	1	0	0	0	0.00		0.00
38	Uttarakhand	Uttarakhand Board of School Education	7944	9329	17273	2510	4122	6632	31.60	44.18	38.40
39		Uttarakhand Sanskriti Shiksha Parishad									
40	West Bengal	West Bengal council of Higher Secondary Education	507	614	1121	326	346	672	64.30	56.35	59.95
41		West Bengal Board of Madrasah Education									
		Total	357065	410628	767693	168189	230311	398500	47.10	56.09	51.91

						R	ESULTS OF HI	IGHER SECON	IDARY EXAMI	NATION- 202	3			
				Table	e 15 - Exa	mination F	Results -Go	vernment	Aided Sch	eduled Cas	stehool - S	cheduled (Caste	
								Number o	f Students					
Sl. No.	State	Name of the Board		Registered		Appeared	n	(Regular			Pas	sed		
			(Re	egular +Priva	tej		+Private)		Annual (inc	luding suppl	ementary)	Pa	ss Percentag	e
			Boys	Girls	Total	Boys	Girls	Total	Boys	Girls	Total	Boys	Girls	Total
1	Central	Central Board of Secondary Education, New Delhi	1890	1736	3626	1855	1717	3572	1468	1490	2958	79.14	86.78	82.81
2	Central	Council for the Indian School Certificate Examinations,New Delhi	14	16	30	13	15	28	13	15	28	100.00	100.00	100.00
3	Andhra Pradesh	Andhra Pradesh, Board of Intermediate Education	2729	3061	5790	2729	3061	5790	1247	1983	3230	45.69	64.78	55.79
4	Assam	Assam Higher Secondary Education Council **												
5	Bihar	Bihar School Examination Board, Patna	26203	23281	49484	23218	21119	44337	18442	16915	35357	79.43	80.09	79.75
6	2 mai	Bihar State Madrasa Education Board, Vidyapati Marg, Patna	27	33	60	24	31	55	24	31	55	100.00	100.00	100.00
7		Chhattisgarh Board of Secondary Education												
8	Chhattisgarh	Chhattisgarh Madarsa Board, Raipur												
9		Chhatisgarh Sanskriti Vidya Mandalam, Raipur												
10	Goa	Goa Board of Secondary & Higher Secondary Education	161	199	360	161	197	358	153	180	333	95.03	91.37	93.02
11	Gujarat	Gujarat Secondary & Higher Secondary Education Board	15476	16503	31979	15317	16343	31660	9761	12537	22298	63.73	76.71	70.43
12	Haryana Himachal Pradesh	Board of School Education Haryana Himachal Pradesh Board of School												
13		Education Jammu and Kashmir Board of School												
14	Jammu and Kashmir	Education												
15	Jharkhand	Jharkhand Academic Council, Ranchi												
16	Karnataka	Karnataka School Examination And Assessment Board	12381	10600	22981	11264	10004	21268	7880	8020	15900	69.96	80.17	74.76
17		Kerala Higher Secondary Board	8899	9403	18302	8610	9096	17706	5223	6959	12182	60.66	76.51	68.80
18	Kerala	State Board of Vocational Higher Secondary, Kerala	713	406	1119	695	399	1094	408	275	683	58.71	68.92	62.43
19		Board of Secondary Education Madhya Pradesh, Bhopal												
20	Madhya Pradesh	Maharshi Patanjali Sanskrit Sansthan,Bhopal(Madhya Pradesh)												

						R	ESULTS OF H	IGHER SECON	IDARY EXAMI	NATION- 202	23			
				Table	e 15 - Exa	mination I	Results -Go	vernment	Aided Sch	eduled Ca	stehool - S	cheduled (Caste	
								Number o	f Students					
Sl. No.	State	Name of the Board	_	Registered		Appeared		(Regular			Pas	sed		
			(Re	gular +Priva	te)		+Private)		Annual (inc	cluding suppl	ementary)	Pa	ss Percentag	,e
			Boys	Girls	Total	Boys	Girls	Total	Boys	Girls	Total	Boys	Girls	Total
21	Maharashtra	Maharashtra State Board of Secondary & Higher Secondary Education	78373	72214	150587	77432	71448	148880	63847	63841	127688	82.46	89.35	85.77
22	Manipur	Council of Higher Secondary Education, Manipur												
23	Meghalaya	Meghalaya Board of School Education												
24	Mizoram	Mizoram Board of School Education												
25	Nagaland	Nagaland Board of School Education												
26	New Delhi	Rashtriya Sanskrit Sansthan New delhi	7	4	11	7	3	10	6	3	9	85.71	100.00	90.00
27	Odisha	Council of Higher Secondary Education, Odisha												
28	Punjab	Punjab School Education Board												
29	Rajasthan	Board of Secondary Education, Rajasthan												
30		Banasthali Vidyapith , Rajasthan# State Board of School Educaiton Tamil												
31	Tamil Nadu	Nadu	21773	27394	49167	19898	26297	46195	17771	25469	43240	89.31	96.85	93.60
32	Telangana	Telangana State Board of Intermediate Education	6662	15556	22218	6662	15556	22218	5560	13713	19273	83.46	88.15	86.74
33	Tripura	Tripura Board of Secondary Education **												
34		Madhyamik Shiksha Parishad Uttar Pradesh	116887	90348	207235	112320	88206	200526	74322	65861	140183	66.17	74.67	69.91
35	Uttar Pradesh	Aligarh Muslim University Board of Secondary & Sr.Secondary Education												
36		U.P. Dayalbag Education Institute	12	42	54	12	42	54	12	42	54	100.00	100.00	100.00
37		UP Board of Secondary Sanskrit Education	1050	607	1657	1050	607	1657	805	489	1294	76.67	80.56	78.09
38	Uttarakhand	Uttarakhand Board of School Education	4891	4584	9475	4720	4481	9201	3741	3733	7474	79.26	83.31	81.23
39		Uttarakhand Sanskriti Shiksha Parishad	23	16	39	22	16	38	10	12	22	45.45	75.00	57.89
40	West Bengal	West Bengal council of Higher Secondary Education	98814	125259	224073	96329	120488	216817	86702	101845	188547	90.01	84.53	86.96
41		West Bengal Board of Madrasah Education												
		Total	396985	401262	798247	382338	389126	771464	297395	323413	620808	77.78	83.11	80.47

[#] The Institute is mainly meant for Women, Boys enrolment pertains to wards of the staff.

					RES	ULTS OF HIGHE	R SECONDARY E	XAMINATION- 2	023		
			Т	able 16- Exa	mination Re	sults - Gover	nment Aided	Scheduled C	astehool - Scl	heduled Cast	e
						Nu	mber of Stude	nts			
Sl. No.	State	Name of the Board	Total Nu	mber of Students	s Passed	Out of the Tota	al, Number of St with marks	udents passed	Percentage of	f Students passed	d with marks
							60% & above			60% & above	
			Boys	Girls	Total	Boys	Girls	Total	Boys	Girls	Total
1	Central	Central Board of Secondary Education, New Delhi	1468	1490	2958	588	810	1398	40.05	54.36	47.26
2	33334	Council for the Indian School Certificate Examinations,New Delhi	13	15	28	11	13	24	84.62	86.67	85.71
3	Andhra Pradesh	Andhra Pradesh, Board of Intermediate Education	1247	1983	3230	354	1052	1406	28.39	53.05	43.53
4	Assam	Assam Higher Secondary Education Council **									
5	Bihar	Bihar School Examination Board, Patna	18442	16915	35357	6679	5461	12140	36.22	32.28	34.34
6	Billar	Bihar State Madrasa Education Board, Vidyapati Marg, Patna	24	31	55	14	13	27	58.33	41.94	49.09
7		Chhattisgarh Board of Secondary Education									
8	Chhattisgarh	Chhattisgarh Madarsa Board, Raipur									
9		Chhatisgarh Sanskriti Vidya Mandalam, Raipur									
10	Goa	Goa Board of Secondary & Higher Secondary Education	153	180	333	79	109	188	51.63	60.56	56.46
11	Gujarat	Gujarat Secondary & Higher Secondary Education Board	9761	12537	22298	2889	5117	8006	29.60	40.82	35.90
12	Haryana	Board of School Education Haryana									
13	Himachal Pradesh	Himachal Pradesh Board of School Education									
14	Jammu and Kashmir	Jammu and Kashmir Board of School Education									
15	Jharkhand	Jharkhand Academic Council, Ranchi									
16	Karnataka	Karnataka School Examination And Assessment Board	7880	8020	15900	3593	4668	8261	45.60	58.20	51.96
17	,	Kerala Higher Secondary Board	5223	6959	12182	3222	6047	9269	61.69	86.89	76.09
18	Kerala	State Board of Vocational Higher Secondary, Kerala	408	275	683	80	131	211	19.61	47.64	30.89
19		Board of Secondary Education Madhya Pradesh, Bhopal									
20	Madhya Pradesh	Maharshi Patanjali Sanskrit Sansthan,Bhopal(Madhya Pradesh)									

					RES	ULTS OF HIGHE	R SECONDARY E	XAMINATION- 20	023		
			Т	able 16- Exa	mination Re	sults - Gover	nment Aided	Scheduled C	astehool - Scl	neduled Cast	e
						Nu	ımber of Stude	nts			
Sl. No.	State	Name of the Board	Total Nu	mber of Students	s Passed	Out of the Tot	al, Number of St with marks	udents passed	Percentage of	Students passe	l with marks
							60% & above			60% & above	
			Boys	Girls	Total	Boys	Girls	Total	Boys	Girls	Total
21	Maharashtra	Maharashtra State Board of Secondary & Higher Secondary Education	63847	63841	127688	16130	23641	39771	25.26	37.03	31.15
22	Manipur	Council of Higher Secondary Education, Manipur									
23	Meghalaya	Meghalaya Board of School Education									
24	Mizoram	Mizoram Board of School Education									
25	Nagaland	Nagaland Board of School Education									
26	New Delhi	Rashtriya Sanskrit Sansthan New delhi	6	3	9	1	1	2	16.67	33.33	22.22
27	Odisha	Council of Higher Secondary Education, Odisha									
28	Punjab	Punjab School Education Board									
29	Rajasthan	Board of Secondary Education, Rajasthan Banasthali Vidyapith , Rajasthan#									
31	Tamil Nadu	State Board of School Educaiton Tamil Nadu	17771	25469	43240	8358	17838	26196	47.03	70.04	60.58
32	Telangana	Telangana State Board of Intermediate Education	5560	13713	19273	4115	11315	15430	74.01	82.51	80.06
33	Tripura	Tripura Board of Secondary Education **									
34		Madhyamik Shiksha Parishad Uttar Pradesh	74322	65861	140183	26812	26301	53113	36.08	39.93	37.89
35	Uttar Pradesh	Aligarh Muslim University Board of Secondary & Sr.Secondary Education									
36		U.P. Dayalbag Education Institute	12	42	54	7	34	41	58.33	80.95	75.93
37		UP Board of Secondary Sanskrit Education	805	489	1294	298	183	481	37.02	37.42	37.17
38	Uttarakhand	Uttarakhand Board of School Education	3741	3733	7474	1265	1913	3178	33.81	51.25	42.52
39		Uttarakhand Sanskriti Shiksha Parishad	10	12	22	0	1	1	0.00	8.33	4.55
40	West Bengal	West Bengal council of Higher Secondary Education	86702	101845	188547	25083	30512	55595	28.93	29.96	29.49
41	West Bengai	West Bengal Board of Madrasah Education									
		Total	297395	323413	620808	99578	135160	234738	33.48	41.79	37.81

						RE	SULTS OF HI	GHER SECON	IDARY EXAMI	NATION- 202	23			
				Table	e 17 - Exa	mination l	Results -P	rivate Un-	Aided Scho	eduled Cas	stehool -So	cheduled C	Caste	
								Number o	f Students					
Sl. No.	State	Name of the Board	(1)	Registered		(T)	Appeared				Pas	sed		
			(ке	gular +Priva	tej	(ке	gular +Priva	itej	Annual (inc	luding suppl	ementary)	Pa	ss Percentag	je
			Boys	Girls	Total	Boys	Girls	Total	Boys	Girls	Total	Boys	Girls	Total
1	Central	Central Board of Secondary Education, New Delhi	43409	30602	74011	42793	30358	73151	34092	26365	60457	79.67	86.85	82.65
2		Council for the Indian School Certificate Examinations,New Delhi	2681	2219	4900	2648	2205	4853	2517	2149	4666	95.05	97.46	96.15
3	Andhra Pradesh	Andhra Pradesh, Board of Intermediate Education	27541	26807	54348	27541	26807	54348	17111	19576	36687	62.13	73.03	67.50
4	Assam	Assam Higher Secondary Education Council **												
5	Bihar	Bihar School Examination Board, Patna	3737	3179	6916	3294	2868	6162	2398	2106	4504	72.80	73.43	73.09
6	2.iiu	Bihar State Madrasa Education Board, Vidyapati Marg, Patna												
7		Chhattisgarh Board of Secondary Education	5154	4250	9404	5016	4184	9200	3285	3341	6626	65.49	79.85	72.02
8	Chhattisgarh	Chhattisgarh Madarsa Board, Raipur												
9		Chhatisgarh Sanskriti Vidya Mandalam, Raipur	90	37	127	90	37	127	82	36	118	91.11	97.30	92.91
10	Goa	Goa Board of Secondary & Higher Secondary Education	2	0	2	2	0	2	2	0	2	100.00		100.00
11	Gujarat	Gujarat Secondary & Higher Secondary Education Board	7838	5668	13506	7792	5633	13425	5226	4278	9504	67.07	75.95	70.79
12	Haryana	Board of School Education Haryana	8822	5910	14732	8700	5847	14547	5004	4349	9353	57.52	74.38	64.30
13	Himachal Pradesh	Himachal Pradesh Board of School Education	1205	833	2038	1196	833	2029	1112	806	1918	92.98	96.76	94.53
14	Jammu and Kashmir	Jammu and Kashmir Board of School Education	2660	1946	4606	2660	1946	4606	1172	1047	2219	44.06	53.80	48.18
15	Jharkhand	Jharkhand Academic Council, Ranchi												
16	Karnataka	Karnataka School Examination And Assessment Board	24025	22037	46062	22486	21175		17826	18515	36341	79.28	87.44	83.23
17	Vacala	Kerala Higher Secondary Board	115	180	295	114	179	293	97	168	265	85.09	93.85	90.44
18	Kerala	State Board of Vocational Higher Secondary, Kerala												
19		Board of Secondary Education Madhya Pradesh, Bhopal	25799	16633	42432	25341	16375	41716	12018	9278	21296	47.43	56.66	51.05
20	Madhya Pradesh	Maharshi Patanjali Sanskrit Sansthan,Bhopal(Madhya Pradesh)	219	154	373	185	137	322	165	121	286	89.19	88.32	88.82

Sl. No.	State	Name of the Board	RESULTS OF HIGHER SECONDARY EXAMINATION- 2023 Table 17 - Examination Results -Private Un-Aided Scheduled Castehool -Scheduled Caste											
			Registered (Regular +Private)			Appeared (Regular +Private)			Passed					
									Annual (including supplementary)			Pass Percentage		
			Boys	Girls	Total	Boys	Girls	Total	Boys	Girls	Total	Boys	Girls	Total
			21	Maharashtra	Maharashtra State Board of Secondary & Higher Secondary Education	23164	18382	41546	22907	18197	41104	19868	16577	36445
22	Manipur	Council of Higher Secondary Education, Manipur	590	580	1170	553	556	1109	535	536	1071	96.75	96.40	96.57
23	Meghalaya	Meghalaya Board of School Education												
24	Mizoram	Mizoram Board of School Education	9	6	15	8	6	14	7	5	12	87.50	83.33	85.71
25	Nagaland	Nagaland Board of School Education	80	74	154	77	71	148	68	64	132	88.31	90.14	89.19
26	New Delhi	Rashtriya Sanskrit Sansthan New delhi	34	41	75	32	30	62	30	30	60	93.75	100.00	96.77
27	Odisha	Council of Higher Secondary Education, Odisha	27389	30176	57565	26859	29591	56450	18048	23648	41696	67.20	79.92	73.86
28	Punjab	Punjab School Education Board	11123	8874	19997	10740	8699	19439	9373	8170	17543	87.27	93.92	90.25
29	Rajasthan	Board of Secondary Education, Rajasthan	31938	18270	50208	31136	18044	49180	28227	17060	45287	90.66	94.55	92.08
30		Banasthali Vidyapith , Rajasthan#	1	28	29	1	28	29	1	28	29	100.00	100.00	100.00
31	Tamil Nadu	State Board of School Educaiton Tamil Nadu	15642	13297	28939	15503	13235	28738	15132	13133	28265	97.61	99.23	98.35
32	Telangana	Telangana State Board of Intermediate Education	20748	17613	38361	20748	17613	38361	12141	13346	25487	58.52	75.77	66.44
33	Tripura	Tripura Board of Secondary Education **												
34	Uttar Pradesh	Madhyamik Shiksha Parishad Uttar Pradesh	189212	152572	341784	166342	143186	309528	104710	113409	218119	62.95	79.20	70.47
35		Aligarh Muslim University Board of Secondary & Sr.Secondary Education												
36		U.P. Dayalbag Education Institute	5	2	7	5	2	7	5	2	7	100.00	100.00	100.00
37		UP Board of Secondary Sanskrit Education	302	163	465	302	163	465	227	130	357	75.17	79.75	76.77
38	Uttarakhand	Uttarakhand Board of School Education	2998	2137	5135	2857	2079	4936	2122	1781	3903	74.27	85.67	79.07
39		Uttarakhand Sanskriti Shiksha Parishad												
40	- West Bengal	West Bengal council of Higher Secondary Education	514	452	966	505	449	954	495	428	923	98.02	95.32	96.75
41		West Bengal Board of Madrasah Education												
Total			477046	383122	860168	448433	370533	818966	313096	300482	613578	69.82	81.09	74.92

[#] The Institute is mainly meant for Women, Boys enrolment pertains to wards of the staff.

					R	ESULTS OF HIGHE	ER SECONDARY E	KAMINATION- 202	23		
				Table 18- 1	Examination	Results - Priva	ate Un-Aided	Scheduled Cas	stehool -Scheo	luled Caste	
						Nı	umber of Studer	nts			
Sl. No.	State	Name of the Board	Total Nu	mber of Student	s Passed	Out of the Total	Number of Stude marks	ents passed with	Percentage o	f Students passed	with marks
							60% & above			60% & above	
			Boys	Girls	Total	Boys	Girls	Total	Boys	Girls	Total
1	Central	Central Board of Secondary Education, New Delhi	34092	26365	60457	26349	22955	49304	77.29	87.07	81.55
2	33333	Council for the Indian School Certificate Examinations,New Delhi	2517	2149	4666	1928	1877	3805	76.60	87.34	81.55
3	Andhra Pradesh	Andhra Pradesh, Board of Intermediate Education	17111	19576	36687	9291	13448	22739	54.30	68.70	61.98
4	Assam	Assam Higher Secondary Education Council **									
5	Bihar	Bihar School Examination Board, Patna	2398	2106	4504	789	664	1453	32.90	31.53	32.26
6	2 mai	Bihar State Madrasa Education Board, Vidyapati Marg, Patna									
7		Chhattisgarh Board of Secondary Education	3285	3341	6626	1102	1486	2588	33.55	44.48	39.06
8	Chhattisgarh	Chhattisgarh Madarsa Board, Raipur									
9		Chhatisgarh Sanskriti Vidya Mandalam, Raipur	82	36	118	63	30	93	76.83	83.33	78.81
10	Goa	Goa Board of Secondary & Higher Secondary Education	2	0	2	2	0	2	100.00		100.00
11	Gujarat	Gujarat Secondary & Higher Secondary Education Board	5226	4278	9504	1687	1679	3366	32.28	39.25	35.42
12	Haryana	Board of School Education Haryana	5004	4349	9353	3838	3902	7740	76.70	89.72	82.75
13	Himachal Pradesh	Himachal Pradesh Board of School Education	1112	806	1918	1035	793	1828	93.08	98.39	95.31
14	Jammu and Kashmir	Jammu and Kashmir Board of School Education	1172	1047	2219	700	697	1397	59.73	66.57	62.96
15	Jharkhand	Jharkhand Academic Council, Ranchi									
16	Karnataka	Karnataka School Examination And Assessment Board	17826	18515	36341	11364	13904	25268	63.75	75.10	69.53
17		Kerala Higher Secondary Board	97	168	265	87	163	250	89.69	97.02	94.34
18	Kerala	State Board of Vocational Higher Secondary, Kerala									
19		Board of Secondary Education Madhya Pradesh, Bhopal	12018	9278	21296	6140	5648	11788	51.09	60.88	55.35
20	Madhya Pradesh	Maharshi Patanjali Sanskrit Sansthan,Bhopal(Madhya Pradesh)	165	121	286	83	63	146	50.30	52.07	51.05

					RI	ESULTS OF HIGHE	ER SECONDARY E	KAMINATION- 202	23		
				Table 18- I	Examination l	Results - Priva	ate Un-Aided	Scheduled Cas	stehool -Sched	luled Caste	
						Nı	umber of Studer	nts			
Sl. No.	State	Name of the Board	Total Nu	mber of Students	: Passed	Out of the Total	Number of Stude marks	ents passed with	Percentage of	f Students passed	with marks
							60% & above			60% & above	
			Boys	Girls	Total	Boys	Girls	Total	Boys	Girls	Total
21	Maharashtra	Maharashtra State Board of Secondary & Higher Secondary Education	19868	16577	36445	6710	7242	13952	33.77	43.69	38.28
22	Manipur	Council of Higher Secondary Education, Manipur	535	536	1071	227	304	531	42.43	56.72	49.58
23	Meghalaya	Meghalaya Board of School Education									
24	Mizoram	Mizoram Board of School Education	7	5	12	2	4	6	28.57	80.00	50.00
25	Nagaland	Nagaland Board of School Education	68	64	132	40	43	83	58.82	67.19	62.88
26	New Delhi	Rashtriya Sanskrit Sansthan New delhi	30	30	60	8	8	16	26.67	26.67	26.67
27	Odisha	Council of Higher Secondary Education, Odisha	18048	23648	41696	3096	4482	7578	17.15	18.95	18.17
28	Punjab	Punjab School Education Board	9373	8170	17543	7890	7628	15518	84.18	93.37	88.46
29	Rajasthan	Board of Secondary Education, Rajasthan	28227	17060	45287	17245	12795	30040	61.09	75.00	66.33
30		Banasthali Vidyapith , Rajasthan#	1	28	29	1	22	23	100.00	78.57	79.31
31	Tamil Nadu	State Board of School Educaiton Tamil Nadu	15132	13133	28265	11072	11315	22387	73.17	86.16	79.20
32	Telangana	Telangana State Board of Intermediate Education	12141	13346	25487	6763	9535	16298	55.70	71.44	63.95
33	Tripura	Tripura Board of Secondary Education **									
34		Madhyamik Shiksha Parishad Uttar Pradesh	104710	113409	218119	38153	54427	92580	36.44	47.99	42.44
35	Uttar Pradesh	Aligarh Muslim University Board of Secondary & Sr.Secondary Education									
36		U.P. Dayalbag Education Institute	5	2	7	5	2	7	100.00	100.00	100.00
37		UP Board of Secondary Sanskrit Education	227	130	357	144	77	221	63.44	59.23	61.90
38	Uttarakhand	Uttarakhand Board of School Education	2122	1781	3903	801	1032	1833	37.75	57.94	46.96
39	,,,,,,,,,,,,,,,,,,,,,,,,,,,,,,,,,,,,,,,	Uttarakhand Sanskriti Shiksha Parishad									
40	West Bengal	West Bengal council of Higher Secondary Education	495	428	923	367	320	687	74.14	74.77	74.43
41		West Bengal Board of Madrasah Education									
		Total	313096	300482	613578	156982	176545	333527	50.14	58.75	54.36

						RE	SULTS OF HIG	GHER SECON	DARY EXAM	INATION- 202	23			
						Table 19	- Examina	ation Res	ults -Other	s -Schedul	ed Caste			
								Number o	f Students					
Sl. No.	State	Name of the Board		Registered gular +Priva	to)	(Da	Appeared	ra)			Pas	sed		
			(ne	guiai +riiva	iej	(Ke	gulai +FIIVai	lej	Annual (inc	cluding suppl	ementary)	Pa	ss Percentag	e
			Boys	Girls	Total	Boys	Girls	Total	Boys	Girls	Total	Boys	Girls	Total
,		Central Board of Secondary Education,	17923	12797	30720	17646	12650	30296	15637	11633	27270	88.61	91.96	90.01
1	Central	New Delhi Council for the Indian School Certificate												
2		Examinations, New Delhi												
	Andhra Pradesh	Andhra Pradesh, Board of Intermediate												
3	Aliulii a Frauesii	Education												
4	Assam	Assam Higher Secondary Education Council **												
5	Bihar	Bihar School Examination Board, Patna												
6	2 mai	Bihar State Madrasa Education Board, Vidyapati Marg, Patna												
7		Chhattisgarh Board of Secondary Education												
8	Chhattisgarh	Chhattisgarh Madarsa Board, Raipur												
9		Chhatisgarh Sanskriti Vidya Mandalam, Raipur												
10	Goa	Goa Board of Secondary & Higher Secondary Education	4	2	6	4	2	6	1	0	1	25.00	0.00	16.67
11	Gujarat	Gujarat Secondary & Higher Secondary Education Board	27	35	62	27	35	62	20	27	47	74.07	77.14	75.81
12	Haryana	Board of School Education Haryana												
13	Himachal Pradesh	Himachal Pradesh Board of School Education												
14	Jammu and Kashmir	Jammu and Kashmir Board of School Education												
15	Jharkhand	Jharkhand Academic Council, Ranchi												
16	Karnataka	Karnataka School Examination And Assessment Board												
17		Kerala Higher Secondary Board	185	119	304	175	115	290	37	30	67	21.14	26.09	23.10
10	Kerala	State Board of Vocational Higher												
18		Secondary, Kerala Board of Secondary Education Madhya												
19	Madhya Pradesh	Pradesh, Bhopal Maharshi Patanjali Sanskrit												
20		Sansthan,Bhopal(Madhya Pradesh)												

						RE	ESULTS OF HI	GHER SECON	NDARY EXAM	INATION- 20	23			
						Table 19	- Examin			s -Schedu	led Caste			
Sl. No.	State	Name of the Board						Number o	of Students					
31. 140.	State	Name of the Board	(Re	Registered gular +Priva	ta)	(R4	Appeared	ta)			Pas	sed		
			(guiai TIIVa	,	(111	guiui TTTVu	,	Annual (in	cluding supp	lementary)	Pa	ss Percentag	ge
			Boys	Girls	Total	Boys	Girls	Total	Boys	Girls	Total	Boys	Girls	Total
21	Maharashtra	Maharashtra State Board of Secondary & Higher Secondary Education												
22	Manipur	Council of Higher Secondary Education, Manipur												
23	Meghalaya	Meghalaya Board of School Education												
24	Mizoram	Mizoram Board of School Education	6	3	9	6	3	9	6	3	9	100.00	100.00	100.00
25	Nagaland	Nagaland Board of School Education												
26	New Delhi	Rashtriya Sanskrit Sansthan New delhi												
27	Odisha	Council of Higher Secondary Education, Odisha												
28	Punjab	Punjab School Education Board												
29	Rajasthan	Board of Secondary Education, Rajasthan	2760	532	3292	2587	495	3082	1058	220	1278	40.90	44.44	41.47
30	Tamil Nadu	Banasthali Vidyapith , Rajasthan# State Board of School Educaiton Tamil												
31	Telangana	Nadu Telangana State Board of Intermediate												
32	Telangana	Education												
33	Tripura	Tripura Board of Secondary Education **												
34		Madhyamik Shiksha Parishad Uttar Pradesh	1863	804	2667	1691	756	2447	1067	528	1595	63.10	69.84	65.18
35	Uttar Pradesh	Aligarh Muslim University Board of Secondary & Sr.Secondary Education												
36		U.P. Dayalbag Education Institute												
37		UP Board of Secondary Sanskrit Education												
38	Uttarakhand	Uttarakhand Board of School Education												
39		Uttarakhand Sanskriti Shiksha Parishad												
40	IMLD	West Bengal council of Higher Secondary Education												
41	West Bengal	West Bengal Board of Madrasah Education												
		Total	22768	14292	37060	22136	14056	36192	17826	12441	30267	80.53	88.51	83.63

 $[\]mbox{\tt\#}$ The Institute is mainly meant for Women, Boys enrolment pertains to wards of the staff.

					RE	SULTS OF HIGHE	R SECONDARY E	XAMINATION- 20)23		
					Table 20	Examination	n Results - Ot	thers -Schedu	led Caste		
						Nu	mber of Stude	nts			
Sl. No.	State	Name of the Board	Total Nu	mber of Students	: Passed	Out of the Tota	al, Number of St with marks	udents passed	Percentage of	f Students passed	with marks
							60% & above			60% & above	
			Boys	Girls	Total	Boys	Girls	Total	Boys	Girls	Total
1	Central	Central Board of Secondary Education, New Delhi	15637	11633	27270	11425	9390	20815	73.06	80.72	76.33
2		Council for the Indian School Certificate Examinations,New Delhi									
3	Andhra Pradesh	Andhra Pradesh, Board of Intermediate Education									
4	Assam	Assam Higher Secondary Education Council **									
5	Bihar	Bihar School Examination Board, Patna									
6		Bihar State Madrasa Education Board, Vidyapati Marg, Patna									
7		Chhattisgarh Board of Secondary Education									
8	Chhattisgarh	Chhattisgarh Madarsa Board, Raipur									
9		Chhatisgarh Sanskriti Vidya Mandalam, Raipur									
10	Goa	Goa Board of Secondary & Higher Secondary Education	1	0	1	0	0	0	0.00	#DIV/0!	0.00
11	Gujarat	Gujarat Secondary & Higher Secondary Education Board	20	27	47	3	9	12	15.00	33.33	25.53
12	Haryana	Board of School Education Haryana									
13	Himachal Pradesh	Himachal Pradesh Board of School Education									
14	Jammu and Kashmir	Jammu and Kashmir Board of School Education									
15	Jharkhand	Jharkhand Academic Council, Ranchi									
16	Karnataka	Karnataka School Examination And Assessment Board									
17	Kerala	Kerala Higher Secondary Board State Board of Vocational Higher	37	30	67	11	18	29	29.73	60.00	43.28
18		Secondary, Kerala Board of Secondary Education Madhya									
20	Madhya Pradesh	Pradesh, Bhopal Maharshi Patanjali Sanskrit Sansthan,Bhopal(Madhya Pradesh)									

					RE	SULTS OF HIGHE	R SECONDARY E	XAMINATION- 20	123		
					Table 20			thers -Schedu	led Caste		
						Nu	ımber of Studei	nts			
Sl. No.	State	Name of the Board	Total Nu	mber of Students	s Passed	Out of the Tot	al, Number of St with marks	udents passed	Percentage of	f Students passed	l with marks
							60% & above			60% & above	
			Boys	Girls	Total	Boys	Girls	Total	Boys	Girls	Total
21	Maharashtra	Maharashtra State Board of Secondary & Higher Secondary Education									
22	Manipur	Council of Higher Secondary Education, Manipur									
23	Meghalaya	Meghalaya Board of School Education									
24	Mizoram	Mizoram Board of School Education	6	3	9	2	1	3	33.33	33.33	33.33
25	Nagaland	Nagaland Board of School Education									
26	New Delhi	Rashtriya Sanskrit Sansthan New delhi									
27	Odisha	Council of Higher Secondary Education, Odisha									
28	Punjab	Punjab School Education Board									
29	Rajasthan	Board of Secondary Education, Rajasthan	1058	220	1278	24	26	50	2.27	11.82	3.91
30	Tamil Nadu	Banasthali Vidyapith , Rajasthan# State Board of School Educaiton Tamil Nadu									
32	Telangana	Telangana State Board of Intermediate Education									
33	Tripura	Tripura Board of Secondary Education **									
34		Madhyamik Shiksha Parishad Uttar Pradesh	1067	528	1595	226	126	352	21.18	23.86	22.07
35	Uttar Pradesh	Aligarh Muslim University Board of Secondary & Sr.Secondary Education									
36		U.P. Dayalbag Education Institute									
37		UP Board of Secondary Sanskrit Education									
38	Uttarakhand	Uttarakhand Board of School Education									
39		Uttarakhand Sanskriti Shiksha Parishad									
40	West Bengal	West Bengal council of Higher Secondary Education									
41		West Bengal Board of Madrasah Education									
		Total	17826	12441	30267	11691	9570	21261	65.58	76.92	70.24

						RESU	LTS OF HIG	HER SECONI	DARY EXAM	INATION- 2	2023			
				Tal	ole 21- Exa	aminatio	n Results		<u> </u>	ement w	ise - Sche	duled Tri	be	
								Number of	Students					
Sl. No.	State	Name of the Board		egistered			Appeared				Pa	ssed		
			(Regu	lar +Priva	ite)	(Re	gular +Priv	ate)		nual (includ		Pa	ss Percentag	де
			Boys	Girls	Total	Boys	Girls	Total	Boys	Girls	Total	Boys	Girls	Total
1	Central	Central Board of Secondary Education, New Delhi	33335	31837	65172	32571	31362	63933	24704	24439	49143	75.85	77.93	76.87
2	central	Council for the Indian School Certificate Examinations, New Delhi	1921	1840	3761	1885	1825	3710	1769	1777	3546	93.85	97.37	95.58
3	Andhra Pradesh	Andhra Pradesh, Board of Intermediate Education	12650	14039	26689	12650	14039	26689	8234	10134	18368	65.09	72.18	68.82
4	Assam	Assam Higher Secondary Education Council **	30074	33996	64070	30074	33996	64070	19941	23664	43605	66.31	69.61	68.06
5	Bihar	Bihar School Examination Board, Patna	13287	13484	26771	12019	12648	24667	9789	10949	20738	81.45	86.57	84.07
6	Dillai	Bihar State Madrasa Education Board, Vidyapati Marg, Patna												
7		Chhattisgarh Board of Secondary Education	38931	52877	91808	37861	52230	90091	30707	45289	75996	81.10	86.71	84.35
8	Chhattisgarh	Chhattisgarh Madarsa Board, Raipur	0	1	1	0	1	1	0	1	1		100.00	100.00
9		Chhatisgarh Sanskriti Vidya Mandalam, Raipur	115	75	190	115	75	190	95	67	162	82.61	89.33	85.26
10	Goa	Goa Board of Secondary & Higher Secondary Education	1174	1197	2371	1173	1197	2370	1132	1156	2288	96.50	96.57	96.54
11	Gujarat	Gujarat Secondary & Higher Secondary Education Board	46274	48350	94624	45860	47955	93815	27302	34841	62143	59.53	72.65	66.24
12	Haryana	Board of School Education Haryana												
13	Himachal Pradesh	Himachal Pradesh Board of School Education	3363	3143	6506	3350	3136	6486	2487	2493	4980	74.24	79.50	76.78
14	Jammu and Kashmir	Jammu and Kashmir Board of School Education	7431	5703	13134	7431	5703	13134	4231	3638	7869	56.94	63.79	59.91
15	Jharkhand	Jharkhand Academic Council, Ranchi	26030	28421	54451	22091	25428	47519	19748	23712	43460	89.39	93.25	91.46
16	Karnataka	Karnataka School Examination And Assessment Board	20957	20902	41859	19385	19902	39287	13436	16242	29678	69.31	81.61	75.54
17		Kerala Higher Secondary Board	2880	3131	6011	2538	2865	5403	1426	2072	3498	56.19	72.32	64.74
18	Kerala	State Board of Vocational Higher Secondary, Kerala	154	106	260	151	104	255	78	78	156	51.66	75.00	61.18
19	Madhya Pradesh	Board of Secondary Education Madhya Pradesh, Bhopal	69251	71296	140547	67163	69850	137013	33200	38314	71514	49.43	54.85	52.20
20		Maharshi Patanjali Sanskrit Sansthan,Bhopal(Madhya Pradesh)	91	110	201	81	98	179	58	64	122	71.60	65.31	68.16

						RESU	LTS OF HIG	HER SECONI	DARY EXAM	INATION- 2	2023			
				Tal	ole 21- Ex	aminatio	n Results			ement w	ise - Sche	eduled Tri	be	
								Number of	Students					
Sl. No.	State	Name of the Board		egistered		m-	Appeared	-1-1			Pa	issed		
			(кеди	lar +Priva	itej	(ке	gular +Priv	atej		nual (includ pplementa		Pa	ss Percenta	ge
			Boys	Girls	Total	Boys	Girls	Total	Boys	Girls	Total	Boys	Girls	Total
21	Maharashtra	Maharashtra State Board of Secondary & Higher Secondary Education	58209	47792	106001	57188	47160	104348	47990	42563	90553	83.92	90.25	86.78
22	Manipur	Council of Higher Secondary Education, Manipur	6474	6728	13202	5623	6200	11823	4680	5198	9878	83.23	83.84	83.55
23	Meghalaya	Meghalaya Board of School Education	12012	17481	29493	11750	17255	29005	8996	14411	23407	76.56	83.52	80.70
24	Mizoram	Mizoram Board of School Education	6440	7763	14203	6303	7619	13922	5031	5915	10946	79.82	77.63	78.62
25	Nagaland	Nagaland Board of School Education	7030	7820	14850	6897	7760	14657	5443	6772	12215	78.92	87.27	83.34
26	New Delhi	Rashtriya Sanskrit Sansthan New delhi	18	12	30	16	12	28	15	11	26	93.75	91.67	92.86
27	Odisha	Council of Higher Secondary Education, Odisha	34766	40159	74925	33898	39359	73257	22816	30507	53323	67.31	77.51	72.79
28	Punjab	Punjab School Education Board	44	25	69	43	25	68	38	23	61	88.37	92.00	89.71
29	Rajasthan	Board of Secondary Education, Rajasthan	76387	68936	145323	74618	67828	142446	66724	62122	128846	89.42	91.59	90.45
30		Banasthali Vidyapith , Rajasthan#	0	18	18	0	18	18	0	17	17		94.44	94.44
31	Tamil Nadu	State Board of School Educaiton Tamil Nadu	4751	4995	9746	3659	4144	7803	3213	3833	7046	87.81	92.50	90.30
32	Telangana	Telangana State Board of Intermediate Education	22810	22406	45216	22810	22406	45216	16648	18572	35220	72.99	82.89	77.89
33	Tripura	Tripura Board of Secondary Education **	4821	6141	10962	4821	6141	10962	4232	5521	9753	87.78	89.90	88.97
34		Madhyamik Shiksha Parishad Uttar Pradesh	10212	8147	18359	9113	7692	16805	5444	5917	11361	59.74	76.92	67.60
35	Uttar Pradesh	Aligarh Muslim University Board of Secondary & Sr.Secondary Education	7	3	10	7	3	10	7	3	10	100.00	100.00	100.00
36		U.P. Dayalbag Education Institute	10	12	22	10	12	22	10	12	22	100.00	100.00	100.00
37		UP Board of Secondary Sanskrit Education	71	26	97	71	26	97	48	17	65	67.61	65.38	67.01
38	Uttarakhand	Uttarakhand Board of School Education	2121	2214	4335	2011	2160	4171	1657	1902	3559	82.40	88.06	85.33
39		Uttarakhand Sanskriti Shiksha Parishad	7	0	7	7	0	7	7	0	7	100.00		100.00
40	West Bengal	West Bengal council of Higher Secondary Education	19357	27474	46831	18752	26485	45237	15552	20112	35664	82.94	75.94	78.84
41	.rest bengai	West Bengal Board of Madrasah Education												
		Total	573465	598660	1172125	553995	584719	1138714	406888	462358	869246	73.45	79.07	76.34

Note **

								KAMINATION- 202			
				Table	22- Examina		Over ALL Mai	nagement wis	e - Scheduled	l Tribe	
Sl. No.	State	Name of the Board	Total Nu	mber of Students	s Passed	I	Number of Stude marks		Percentage o	of Students passed	l with marks
							60% & above			60% & above	
		Central Board of Secondary Education,	Boys	Girls	Total	Boys	Girls	Total	Boys	Girls	Total
1	Central	New Delhi	24704	24439	49143	14909	16076	30985	60.35	65.78	63.05
2	Central	Council for the Indian School Certificate Examinations,New Delhi	1769	1777	3546	1225	1471	2696	69.25	82.78	76.03
3	Andhra Pradesh	Andhra Pradesh, Board of Intermediate Education	8234	10134	18368	4133	6096	10229	50.19	60.15	55.69
4	Assam	Assam Higher Secondary Education Council **	19941	23664	43605	2841	3841	6682	14.25	16.23	15.32
5	Bihar	Bihar School Examination Board, Patna	9789	10949	20738	4047	4649	8696	41.34	42.46	41.93
6	Billul Billul	Bihar State Madrasa Education Board, Vidyapati Marg, Patna									
7		Chhattisgarh Board of Secondary Education	30707	45289	75996	7200	12550	19750	23.45	27.71	25.99
8	Chhattisgarh	Chhattisgarh Madarsa Board, Raipur	0	1	1	0	0	0		0.00	0.00
9		Chhatisgarh Sanskriti Vidya Mandalam, Raipur	95	67	162	65	44	109	68.42	65.67	67.28
10	Goa	Goa Board of Secondary & Higher Secondary Education	1132	1156	2288	642	802	1444	56.71	69.38	63.11
11	Gujarat	Gujarat Secondary & Higher Secondary Education Board	27302	34841	62143	6024	11721	17745	22.06	33.64	28.56
12	Haryana	Board of School Education Haryana									
13	Himachal Pradesh	Himachal Pradesh Board of School Education	2487	2493	4980	1845	2143	3988	74.19	85.96	80.08
14	Jammu and Kashmir	Jammu and Kashmir Board of School Education	4231	3638	7869	2445	2337	4782	57.79	64.24	60.77
15	Jharkhand	Jharkhand Academic Council, Ranchi	19748	23712	43460	9968	13963	23931	50.48	58.89	55.06
16	Karnataka	Karnataka School Examination And Assessment Board	13436	16242	29678	7056	10483	17539	52.52	64.54	59.10
17		Kerala Higher Secondary Board	1426	2072	3498	831	1730	2561	58.27	83.49	73.21
18	Kerala	State Board of Vocational Higher Secondary, Kerala	78	78	156	24	49	73	30.77	62.82	46.79
19	- Madhya Pradesh	Board of Secondary Education Madhya Pradesh, Bhopal	33200	38314	71514	11916	16492	28408	35.89	43.04	39.72
20	- Addity a Francish	Maharshi Patanjali Sanskrit Sansthan,Bhopal(Madhya Pradesh)	58	64	122	18	29	47	31.03	45.31	38.52

					Ri	ESULTS OF HIGHE	R SECONDARY EX	KAMINATION- 202	23		
				Table	22- Examina		Over ALL Mai	nagement wis	e - Scheduled	Tribe	
Sl. No.	State	Name of the Board	Total Nu	mber of Students	s Passed	I	Number of Studen marks		Percentage o	f Students passed	with marks
							60% & above			60% & above	
			Boys	Girls	Total	Boys	Girls	Total	Boys	Girls	Total
21	Maharashtra	Maharashtra State Board of Secondary & Higher Secondary Education	47990	42563	90553	10988	13817	24805	22.90	32.46	27.39
22	Manipur	Council of Higher Secondary Education, Manipur	4680	5198	9878	1067	1836	2903	22.80	35.32	29.39
23	Meghalaya	Meghalaya Board of School Education	8996	14411	23407	1222	2327	3549	13.58	16.15	15.16
24	Mizoram	Mizoram Board of School Education	5031	5915	10946	1825	2375	4200	36.28	40.15	38.37
25	Nagaland	Nagaland Board of School Education	5443	6772	12215	2727	4338	7065	50.10	64.06	57.84
26	New Delhi	Rashtriya Sanskrit Sansthan New delhi	15	11	26	4	2	6	26.67	18.18	23.08
27	Odisha	Council of Higher Secondary Education, Odisha	22816	30507	53323	3026	4672	7698	13.26	15.31	14.44
28	Punjab	Punjab School Education Board	38	23	61	33	23	56	86.84	100.00	91.80
29	Rajasthan	Board of Secondary Education, Rajasthan	66724	62122	128846	26121	27922	54043	39.15	44.95	41.94
30		Banasthali Vidyapith , Rajasthan#	0	17	17	0	6	6		35.29	35.29
31	Tamil Nadu	State Board of School Educaiton Tamil Nadu	3213	3833	7046	1431	2078	3509	44.54	54.21	49.80
32	Telangana	Telangana State Board of Intermediate Education	16648	18572	35220	10448	14439	24887	62.76	77.75	70.66
33	Tripura	Tripura Board of Secondary Education **	4232	5521	9753	302	417	719	7.14	7.55	7.37
34		Madhyamik Shiksha Parishad Uttar Pradesh	5444	5917	11361	1770	2671	4441	32.51	45.14	39.09
35	Uttar Pradesh	Aligarh Muslim University Board of Secondary & Sr.Secondary Education	7	3	10	7	3	10	100.00	100.00	100.00
36		U.P. Dayalbag Education Institute	10	12	22	8	11	19	80.00	91.67	86.36
37		UP Board of Secondary Sanskrit Education	48	17	65	36	12	48	75.00	70.59	73.85
38	Uttarakhand	Uttarakhand Board of School Education	1657	1902	3559	656	991	1647	39.59	52.10	46.28
39	o ttai akiiailu	Uttarakhand Sanskriti Shiksha Parishad	7	0	7	2	0	2	28.57		28.57
40	West Bengal	West Bengal council of Higher Secondary Education	15552	20112	35664	2760	3735	6495	17.75	18.57	18.21
41	West Bengal	West Bengal Board of Madrasah Education									
		Total	406888	462358	869246	139622	186151	325773	34.31	40.26	37.48

						R	ESULTS OF H	IGHER SECON	IDARY EXAMI	NATION- 202	:3			
					Tabl	e 23 - Exa	mination I			School -School	cheduled T	`ribe		
								Number o	f Students					
Sl. No.	State	Name of the Board	ſRe	Registered	te)	(Re	Appeared egular +Priva	teì			Pas	ssed		
			(guiur	,	(guiui - i i i i	,	Annual (in	cluding suppl	lementary)	P	ass Percentag	je
			Boys	Girls	Total	Boys	Girls	Total	Boys	Girls	Total	Boys	Girls	Total
1	Central	Central Board of Secondary Education, New Delhi	11126	13559	24685	10822	13323	24145	6804	8594	15398	62.87	64.50	63.77
2	Central	Council for the Indian School Certificate Examinations,New Delhi	12	66	78	12	66	78	11	66	77	91.67	100.00	98.72
3	Andhra Pradesh	Andhra Pradesh, Board of Intermediate Education	6236	8400	14636	6236	8400	14636	4020	6008	10028	64.46	71.52	68.52
4	Assam	Assam Higher Secondary Education Council **												
5	Bihar	Bihar School Examination Board, Patna	8641	9338	17979	7858	8818	16676	6556	7725	14281	83.43	87.60	85.64
6	Bindi	Bihar State Madrasa Education Board, Vidyapati Marg, Patna												
7		Chhattisgarh Board of Secondary Education	33695	47655	81350	32762	47057	79819	26879	40864	67743	82.04	86.84	84.87
8	Chhattisgarh	Chhattisgarh Madarsa Board, Raipur												
9		Chhatisgarh Sanskriti Vidya Mandalam, Raipur												
10	Goa	Goa Board of Secondary & Higher Secondary Education	171	168	339	170	168	338	165	154	319	97.06	91.67	94.38
11	Gujarat	Gujarat Secondary & Higher Secondary Education Board	5382	7295	12677	5329	7260	12589	3457	5423	8880	64.87	74.70	70.54
12	Haryana	Board of School Education Haryana												
13	Himachal Pradesh	Himachal Pradesh Board of School Education	2851	2766	5617	2844	2761	5605	2029	2136	4165	71.34	77.36	74.31
14	Jammu and Kashmir	Jammu and Kashmir Board of School Education	5312	4236	9548	5312	4236	9548	3155	2841	5996	59.39	67.07	62.80
15	Jharkhand	Jharkhand Academic Council, Ranchi												
16	Karnataka	Karnataka School Examination And Assessment Board	8004	10193	18197	7525	9700	17225	4641	7322	11963	61.67	75.48	69.45
17		Kerala Higher Secondary Board	1807	1939	3746	1729	1912	3641	856	1212	2068	49.51	63.39	56.80
18	Kerala	State Board of Vocational Higher Secondary, Kerala	131	91	222	130	90	220	68	69	137	52.31	76.67	62.27
19	· Madhya Pradesh	Board of Secondary Education Madhya Pradesh, Bhopal	59957	64849	124806	58140	63558	121698	29197	35180	64377	50.22	55.35	52.90
20		Maharshi Patanjali Sanskrit Sansthan,Bhopal(Madhya Pradesh)	11	23	34	10	23	33	3	9	12	30.00	39.13	36.36

						R	ESULTS OF H	IGHER SECON	DARY EXAMI	NATION- 202	3			
					Tabl	e 23 - Exa	mination F		vernment	School -Sc	heduled T	ribe		
	_							Number o	rstudents					
Sl. No.	State	Name of the Board	(Po	Registered gular +Privat	:0)	(Da	Appeared egular +Priva	tal			Pas	sed		
			(No	guiai +i i iva	.e,	(Ke	guiai +i iiva	iej	Annual (in	cluding suppl	ementary)	Pa	ass Percentag	e
			Boys	Girls	Total	Boys	Girls	Total	Boys	Girls	Total	Boys	Girls	Total
21	Maharashtra	Maharashtra State Board of Secondary & Higher Secondary Education	6292	6599	12891	6182	6506	12688	5538	6088	11626	89.58	93.58	91.63
22	Manipur	Council of Higher Secondary Education, Manipur	1796	1761	3557	1556	1579	3135	1199	1243	2442	77.06	78.72	77.89
23	Meghalaya	Meghalaya Board of School Education												
24	Mizoram	Mizoram Board of School Education	1825	2490	4315	1783	2428	4211	1186	1575	2761	66.52	64.87	65.57
25	Nagaland	Nagaland Board of School Education	1808	2272	4080	1778	2248	4026	1322	1846	3168	74.35	82.12	78.69
26	New Delhi	Rashtriya Sanskrit Sansthan New delhi	12	5	17	12	5	17	11	4	15	91.67	80.00	88.24
27	Odisha	Council of Higher Secondary Education, Odisha	3225	3756	6981	3156	3698	6854	2332	2765	5097	73.89	74.77	74.37
28	Punjab	Punjab School Education Board	18	5	23	18	5	23	18	4	22	100.00	80.00	95.65
29	Rajasthan	Board of Secondary Education, Rajasthan	55266	58872	114138	53869	57878	111747	48330	52772	101102	89.72	91.18	90.47
30		Banasthali Vidyapith , Rajasthan#												
31	Tamil Nadu	State Board of School Educaiton Tamil Nadu	3581	3820	7401	2597	3070	5667	2224	2789	5013	85.64	90.85	88.46
32	Telangana	Telangana State Board of Intermediate Education	5473	4254	9727	5473	4254	9727	3923	3309	7232	71.68	77.79	74.35
33	Tripura	Tripura Board of Secondary Education **	4821	6141	10962	4821	6141	10962	4232	5521	9753	87.78	89.90	88.97
34		Madhyamik Shiksha Parishad Uttar Pradesh	302	484	786	285	478	763	207	400	607	72.63	83.68	79.55
35	Uttar Pradesh	Aligarh Muslim University Board of Secondary & Sr.Secondary Education												
36		U.P. Dayalbag Education Institute UP Board of Secondary Sanskrit												
37		Education												
38	Uttarakhand	Uttarakhand Board of School Education	860	1279	2139	822	1252	2074	654	1082	1736	79.56	86.42	83.70
39	Jean annund	Uttarakhand Sanskriti Shiksha Parishad												
40	West Bengal	West Bengal council of Higher Secondary Education	278	434	712	270	425	695	257	406	663	95.19	95.53	95.40
41	west neugh	West Bengal Board of Madrasah Education												
		Total	228893	262750	491643	221501	257339	478840	159274	197407	356681	71.91	76.71	74.49

[#] The Institute is mainly meant for Women, Boys enrolment pertains to wards of the staff.

					RES	ULTS OF HIGHE	R SECONDARY E	XAMINATION- 2	023		
				Tab	le 24- Exami				Scheduled Ti	ribe	
							mber of Stude		I		
Sl. No.	State	Name of the Board	Total Nu	mber of Student	s Passed	Out of the Tot	al, Number of St with marks	udents passed	Percentage of	f Students passe	d with marks
							60% & above			60% & above	
			Boys	Girls	Total	Boys	Girls	Total	Boys	Girls	Total
1	Central	Central Board of Secondary Education, New Delhi	6804	8594	15398	2036	3194	5230	29.92	37.17	33.97
2		Council for the Indian School Certificate Examinations,New Delhi	11	66	77	11	64	75	100.00	96.97	97.40
3	Andhra Pradesh	Andhra Pradesh, Board of Intermediate Education	4020	6008	10028	1763	3239	5002	43.86	53.91	49.88
4	Assam	Assam Higher Secondary Education Council **									
5	Bihar	Bihar School Examination Board, Patna	6556	7725	14281	2793	3360	6153	42.60	43.50	43.09
6		Bihar State Madrasa Education Board, Vidyapati Marg, Patna									
7		Chhattisgarh Board of Secondary Education	26879	40864	67743	5920	10516	16436	22.02	25.73	24.26
8	Chhattisgarh	Chhattisgarh Madarsa Board, Raipur									
9		Chhatisgarh Sanskriti Vidya Mandalam, Raipur									
10	Goa	Goa Board of Secondary & Higher Secondary Education	165	154	319	94	103	197	56.97	66.88	61.76
11	Gujarat	Gujarat Secondary & Higher Secondary Education Board	3457	5423	8880	776	1874	2650	22.45	34.56	29.84
12	Haryana	Board of School Education Haryana									
13	Himachal Pradesh	Himachal Pradesh Board of School Education	2029	2136	4165	1428	1793	3221	70.38	83.94	77.33
14	Jammu and Kashmir	Jammu and Kashmir Board of School Education	3155	2841	5996	1903	1887	3790	60.32	66.42	63.21
15	Jharkhand	Jharkhand Academic Council, Ranchi									
16	Karnataka	Karnataka School Examination And Assessment Board	4641	7322	11963	2032	4019	6051	43.78	54.89	50.58
17		Kerala Higher Secondary Board	856	1212	2068	476	997	1473	55.61	82.26	71.23
18	Kerala	State Board of Vocational Higher Secondary, Kerala	68	69	137	20	44	64	29.41	63.77	46.72
19	· Madhya Pradesh	Board of Secondary Education Madhya Pradesh, Bhopal	29197	35180	64377	9971	14694	24665	34.15	41.77	38.31
20	- Judiny a Fraucisii	Maharshi Patanjali Sanskrit Sansthan,Bhopal(Madhya Pradesh)	3	9	12	0	7	7	0.00	77.78	58.33

					RES	ULTS OF HIGHE	R SECONDARY E	XAMINATION- 20	023		
				Tab	le 24- Exami				Scheduled Tr	ribe	
						Nu	mber of Stude	nts			
Sl. No.	State	Name of the Board	Total Nu	mber of Student	s Passed	Out of the Tota	al, Number of St with marks	udents passed	Percentage o	f Students passe	d with marks
							60% & above			60% & above	
			Boys	Girls	Total	Boys	Girls	Total	Boys	Girls	Total
21	Maharashtra	Maharashtra State Board of Secondary & Higher Secondary Education	5538	6088	11626	1250	1935	3185	22.57	31.78	27.40
22	Manipur	Council of Higher Secondary Education, Manipur	1199	1243	2442	98	204	302	8.17	16.41	12.37
23	Meghalaya	Meghalaya Board of School Education									
24	Mizoram	Mizoram Board of School Education	1186	1575	2761	224	379	603	18.89	24.06	21.84
25	Nagaland	Nagaland Board of School Education	1322	1846	3168	536	888	1424	40.54	48.10	44.95
26	New Delhi	Rashtriya Sanskrit Sansthan New delhi	11	4	15	3	1	4	27.27	25.00	26.67
27	Odisha	Council of Higher Secondary Education, Odisha	2332	2765	5097	512	721	1233	21.96	26.08	24.19
28	Punjab	Punjab School Education Board	18	4	22	16	4	20	88.89	100.00	90.91
29	Rajasthan	Board of Secondary Education, Rajasthan	48330	52772	101102	15475	20961	36436	32.02	39.72	36.04
30		Banasthali Vidyapith , Rajasthan#									
31	Tamil Nadu	State Board of School Educaiton Tamil Nadu	2224	2789	5013	848	1323	2171	38.13	47.44	43.31
32	Telangana	Telangana State Board of Intermediate Education	3923	3309	7232	1801	2154	3955	45.91	65.10	54.69
33	Tripura	Tripura Board of Secondary Education **	4232	5521	9753	302	417	719	7.14	7.55	7.37
34		Madhyamik Shiksha Parishad Uttar Pradesh	207	400	607	97	214	311	46.86	53.50	51.24
35	Uttar Pradesh	Aligarh Muslim University Board of Secondary & Sr.Secondary Education									
36		U.P. Dayalbag Education Institute									
37		UP Board of Secondary Sanskrit Education									
38	Uttarakhand	Uttarakhand Board of School Education	654	1082	1736	184	442	626	28.13	40.85	36.06
39		Uttarakhand Sanskriti Shiksha Parishad									
40	West Bengal	West Bengal council of Higher Secondary Education	257	406	663	161	222	383	62.65	54.68	57.77
41	coc Bengui	West Bengal Board of Madrasah Education									
		Total	159274	197407	356681	50730	75656	126386	31.85	38.32	35.43

						R	ESULTS OF H	IGHER SECON	IDARY EXAMI	NATION- 202	:3			
					Table 2	5 - Examiı	nation Res			ded School	- Schedule	d Tribe		
						l		Number o	f Students					
Sl. No.	State	Name of the Board	(Re	Registered egular +Priva	tel	Appeared	+Private)	(Regular			Pas	sed		
			(111	guiui - i i i vu	,		· · · · · · · · · · · · · · · · · · · ·		Annual (in	cluding supp	lementary)	P	ass Percentag	је
			Boys	Girls	Total	Boys	Girls	Total	Boys	Girls	Total	Boys	Girls	Total
1	Central	Central Board of Secondary Education, New Delhi	122	132	254	118	132	250	87	105	192	73.73	79.55	76.80
2	Central	Council for the Indian School Certificate Examinations,New Delhi	43	40	83	43	40	83	42	40	82	97.67	100.00	98.80
3	Andhra Pradesh	Andhra Pradesh, Board of Intermediate Education	394	352	746	394	352	746	180	217	397	45.69	61.65	53.22
4	Assam	Assam Higher Secondary Education Council **												
5	Bihar	Bihar School Examination Board, Patna	3870	3392	7262	3454	3130	6584	2699	2620	5319	78.14	83.71	80.79
6	Dillai	Bihar State Madrasa Education Board, Vidyapati Marg, Patna												
7		Chhattisgarh Board of Secondary Education												
8	Chhattisgarh	Chhattisgarh Madarsa Board, Raipur												
9		Chhatisgarh Sanskriti Vidya Mandalam, Raipur	62	58	120	62	58	120	52	54	106	83.87	93.10	88.33
10	Goa	Goa Board of Secondary & Higher Secondary Education	992	1021	2013	992	1021	2013	956	995	1951	96.37	97.45	96.92
11	Gujarat	Gujarat Secondary & Higher Secondary Education Board	34697	35437	70134	34398	35143	69541	20480	25737	46217	59.54	73.24	66.46
12	Haryana	Board of School Education Haryana												
13	Himachal Pradesh	Himachal Pradesh Board of School Education												
14	Jammu and Kashmir	Jammu and Kashmir Board of School Education												
15	Jharkhand	Jharkhand Academic Council, Ranchi												
16	Karnataka	Karnataka School Examination And Assessment Board	4081	3506	7587	3667	3297	6964	2471	2730	5201	67.38	82.80	74.68
17		Kerala Higher Secondary Board	664	819	1483	457	602	1059	376	570	946	82.28	94.68	89.33
18	Kerala	State Board of Vocational Higher Secondary, Kerala	23	15	38	21	14	35	10	9	19	47.62	64.29	54.29
19	- Madhya Pradesh	Board of Secondary Education Madhya Pradesh, Bhopal												
20		Maharshi Patanjali Sanskrit Sansthan,Bhopal(Madhya Pradesh)												

23							R	ESULTS OF H	IGHER SECON	IDARY EXAMI	NATION- 202	3			
Same						Table 2	5 - Examir	nation Res			led School	- Schedule	d Tribe		
Maharashira Sate Board of Secondary Education Sate S									Number o	f Students					
Maharashtra	Sl. No.	State	Name of the Board	(Re	0	tal	Appeared	+Private)	(Regular			Pas	sed		
Maharashtra				(Ke	guiai +Fiiva	iej		+Filvate)		Annual (in	cluding suppl	ementary)	Pa	ass Percentag	e
All Part				Boys	Girls	Total	Boys	Girls	Total	Boys	Girls	Total	Boys	Girls	Total
Meghalaya Board of School Education	21	Maharashtra	& Higher Secondary Education	42756	34429	77185	41991	33970	75961	34545	30368	64913	82.27	89.40	85.46
24 Mizoram Mizoram Board of School Education 315 442 757 307 432 739 268 367 635 87.30 84.95 85.9 25 Nagaland Nagaland Board of School Education 2 5 7 1 5 6 1 5 6 100.00 100.00 26 New Delhi Rashtriya Sanskrit Sansthan New delhi 2 5 7 1 5 6 1 5 6 100.00 100.00 27 Odisha Council of Higher Secondary Education, Odisha	22	Manipur													
Nagaland Nagaland Board of School Education	23	Meghalaya	Meghalaya Board of School Education												
25 New Delhi Rashtriya Sanskrit Sansthan New delhi 2 5 7 1 5 6 1 5 6 100.00	24	Mizoram	Mizoram Board of School Education	315	442	757	307	432	739	268	367	635	87.30	84.95	85.93
27	25	Nagaland	Nagaland Board of School Education												
Punjab	26	New Delhi	Rashtriya Sanskrit Sansthan New delhi	2	5	7	1	5	6	1	5	6	100.00	100.00	100.00
Rajasthan Board of Secondary Education, Rajasthan Banasthali Vidyapith, Rajasthali V	27	Odisha													
Rajasthan Raja	28	Punjab	Punjab School Education Board												
Tamil Nadu State Board of School Education Tamil Nadu State Board of School Education Tamil Nadu State Board of Intermediate House House		Rajasthan	Rajasthan												
Secondary Seco	30														
Seducation Sed	31	Tamil Nadu	Nadu	635	740	1375	529	642	1171	472	618	1090	89.22	96.26	93.08
33	32	Telangana	Education	4940	9313	14253	4940	9313	14253	4359	8384	12743	88.24	90.02	89.41
Pradesh Pradesh Aligarh Muslim University Board of Secondary & Sr. Secondary Education	33	Tripura	**												
Secondary & Sr. Secondary Education Secondary & Sr. Secondary & St. Secondary & St	34			3169	2235	5404	3043	2179	5222	1911	1596	3507	62.80	73.24	67.16
UP Board of Secondary Sanskrit 35 13 48 35 13 48 25 9 34 71.43 69.23 70.84	35	Uttar Pradesh													
Secondary Education Secondary Education	36		U.P. Dayalbag Education Institute												
Secondary Education West Bengal West Bengal Board of Madrasah Education Secondary Education Second	37			35	13	48	35	13	48	25	9	34	71.43	69.23	70.83
Secondary Education Uttarakhand Sanskriti Shiksha Parishad 7 0 7 7 0 7 7 0 7 100.00 100.00	38	Httarakhand	Uttarakhand Board of School Education	542	488	1030	509	473	982	431	423	854	84.68	89.43	86.97
40 West Bengal Secondary Education 18805 26/38 45543 18213 25/61 439/4 15049 19434 34483 82.63 75.44 78.4 41 West Bengal Board of Madrasah Education Education Education 18805 26/38 45543 18213 25/61 439/4 15049 19434 34483 82.63 75.44 78.4	39	Uttai akiiailu	Uttarakhand Sanskriti Shiksha Parishad	7	0	7	7	0	7	7	0	7	100.00		100.00
West Bengal Board of Madrasah Education West Bengal Board of Madrasah Education	40	West Person		18805	26738	45543	18213	25761	43974	15049	19434	34483	82.63	75.44	78.42
		west bengal	West Bengal Board of Madrasah												
				116154	119175	235329	113181	116577	229758	84421	94281	178702	74.59	80.87	77.78

[#] The Institute is mainly meant for Women, Boys enrolment pertains to wards of the staff.

					RE	SULTS OF HIGHE	R SECONDARY E	XAMINATION- 20)23		
						Examination	Results - Go	vernment Aid			
						Nu	ımber of Studei	ıts			
Sl. No.	State	Name of the Board	Total Nu	mber of Student	s Passed	Out of the Tot	al, Number of St with marks	udents passed	Percentage o	f Students passe	d with marks
							60% & above			60% & above	
			Boys	Girls	Total	Boys	Girls	Total	Boys	Girls	Total
1	Central	Central Board of Secondary Education, New Delhi	87	105	192	56	72	128	64.37	68.57	66.67
2	Gentral	Council for the Indian School Certificate Examinations,New Delhi	42	40	82	39	37	76	92.86	92.50	92.68
3	Andhra Pradesh	Andhra Pradesh, Board of Intermediate Education	180	217	397	54	127	181	30.00	58.53	45.59
4	Assam	Assam Higher Secondary Education Council **									
5	Bihar	Bihar School Examination Board, Patna	2699	2620	5319	1057	1003	2060	39.16	38.28	38.73
6	Dillai	Bihar State Madrasa Education Board, Vidyapati Marg, Patna									
7		Chhattisgarh Board of Secondary Education									
8	Chhattisgarh	Chhattisgarh Madarsa Board, Raipur									
9		Chhatisgarh Sanskriti Vidya Mandalam, Raipur	52	54	106	41	34	75	78.85	62.96	70.75
10	Goa	Goa Board of Secondary & Higher Secondary Education	956	995	1951	541	694	1235	56.59	69.75	63.30
11	Gujarat	Gujarat Secondary & Higher Secondary Education Board	20480	25737	46217	4529	8683	13212	22.11	33.74	28.59
12	Haryana	Board of School Education Haryana									
13	Himachal Pradesh	Himachal Pradesh Board of School Education									
14	Jammu and Kashmir	Jammu and Kashmir Board of School Education									
15	Jharkhand	Jharkhand Academic Council, Ranchi									
16	Karnataka	Karnataka School Examination And Assessment Board	2471	2730	5201	1001	1655	2656	40.51	60.62	51.07
17		Kerala Higher Secondary Board	376	570	946	234	480	714	62.23	84.21	75.48
18	Kerala	State Board of Vocational Higher Secondary, Kerala	10	9	19	4	5	9	40.00	55.56	47.37
19	· Madhya Pradesh	Board of Secondary Education Madhya Pradesh, Bhopal									
20	Plaunya I I aucoli	Maharshi Patanjali Sanskrit Sansthan,Bhopal(Madhya Pradesh)									

					RES	SULTS OF HIGHE	R SECONDARY EX	XAMINATION- 20)23		
					Table 26-	Examination			led School		
						Nu	mber of Studer	ıts			
Sl. No.	State	Name of the Board	Total Nu	mber of Students	s Passed	Out of the Tota	al, Number of Str with marks	udents passed	Percentage of	f Students passed	l with marks
							60% & above			60% & above	
			Boys	Girls	Total	Boys	Girls	Total	Boys	Girls	Total
21	Maharashtra	Maharashtra State Board of Secondary & Higher Secondary Education	34545	30368	64913	7812	9832	17644	22.61	32.38	27.18
22	Manipur	Council of Higher Secondary Education, Manipur									
23	Meghalaya	Meghalaya Board of School Education									
24	Mizoram	Mizoram Board of School Education	268	367	635	41	65	106	15.30	17.71	16.69
25	Nagaland	Nagaland Board of School Education									
26	New Delhi	Rashtriya Sanskrit Sansthan New delhi	1	5	6	1	1	2	100.00	20.00	33.33
27	Odisha	Council of Higher Secondary Education, Odisha									
28	Punjab	Punjab School Education Board									
29	Rajasthan	Board of Secondary Education, Rajasthan									
30		Banasthali Vidyapith , Rajasthan#									
31	Tamil Nadu	State Board of School Educaiton Tamil Nadu	472	618	1090	209	394	603	44.28	63.75	55.32
32	Telangana	Telangana State Board of Intermediate Education	4359	8384	12743	3229	7040	10269	74.08	83.97	80.59
33	Tripura	Tripura Board of Secondary Education **									
34		Madhyamik Shiksha Parishad Uttar Pradesh	1911	1596	3507	651	665	1316	34.07	41.67	37.52
35	Uttar Pradesh	Aligarh Muslim University Board of Secondary & Sr.Secondary Education									
36		U.P. Dayalbag Education Institute									
37		UP Board of Secondary Sanskrit Education	25	9	34	18	6	24	72.00	66.67	70.59
38	Uttarakhand	Uttarakhand Board of School Education	431	423	854	169	253	422	39.21	59.81	49.41
39	J. Community	Uttarakhand Sanskriti Shiksha Parishad	7	0	7	2	0	2	28.57		28.57
40	West Bengal	West Bengal council of Higher Secondary Education	15049	19434	34483	2497	3435	5932	16.59	17.68	17.20
41	coc Bengui	West Bengal Board of Madrasah Education									
		Total	84421	94281	178702	22185	34481	56666	26.28	36.57	31.71

						RI	ESULTS OF H	GHER SECON	DARY EXAMI	NATION- 202	23			
					Table 2	7 - Exami	nation Re			ed School	-Schedule	d Tribe		
CL N-	Chaha	Name of the Parent						Number o	1 Students					
Sl. No.	State	Name of the Board	(Do	Registered	* ~)	(De	Appeared	**)			Pas	sed		
			(Re	gular +Priva	tej	(Ke	egular +Priva	itej	Annual (inc	cluding suppl	ementary)	Pa	ss Percentag	e
			Boys	Girls	Total	Boys	Girls	Total	Boys	Girls	Total	Boys	Girls	Total
1	Central	Central Board of Secondary Education, New Delhi	14479	11873	26352	14208	11711	25919	11171	9985	21156	78.62	85.26	81.62
2	Central	Council for the Indian School Certificate Examinations,New Delhi	1866	1734	3600	1830	1719	3549	1716	1671	3387	93.77	97.21	95.44
3	Andhra Pradesh	Andhra Pradesh, Board of Intermediate Education	6020	5287	11307	6020	5287	11307	4034	3909	7943	67.01	73.94	70.25
4	Assam	Assam Higher Secondary Education Council **												
5	Bihar	Bihar School Examination Board, Patna	776	754	1530	707	700	1407	534	604	1138	75.53	86.29	80.88
6		Bihar State Madrasa Education Board, Vidyapati Marg, Patna												
7		Chhattisgarh Board of Secondary Education	5236	5222	10458	5099	5173	10272	3828	4425	8253	75.07	85.54	80.34
8	Chhattisgarh	Chhattisgarh Madarsa Board, Raipur												
9		Chhatisgarh Sanskriti Vidya Mandalam, Raipur	53	17	70	53	17	70	43	13	56	81.13	76.47	80.00
10	Goa	Goa Board of Secondary & Higher Secondary Education	7	5	12	7	5	12	7	5	12	100.00	100.00	100.00
11	Gujarat	Gujarat Secondary & Higher Secondary Education Board	5950	5291	11241	5889	5225	11114	3200	3376	6576	54.34	64.61	59.17
12	Haryana	Board of School Education Haryana												
13	Himachal Pradesh	Himachal Pradesh Board of School Education	512	377	889	506	375	881	458	357	815	90.51	95.20	92.51
14	Jammu and Kashmir	Jammu and Kashmir Board of School Education	2119	1467	3586	2119	1467	3586	1076	797	1873	50.78	54.33	52.23
15	Jharkhand	Jharkhand Academic Council, Ranchi												
16	Karnataka	Karnataka School Examination And Assessment Board	8872	7203	16075	8193	6905	15098	6324	6190	12514	77.19	89.65	82.89
17	W1.	Kerala Higher Secondary Board	364	348	712	309	326	635	181	281	462	58.58	86.20	72.76
18	Kerala	State Board of Vocational Higher Secondary, Kerala												
19	Madhya Pradesh	Board of Secondary Education Madhya Pradesh, Bhopal	9294	6447	15741	9023	6292	15315	4003	3134	7137	44.36	49.81	46.60
20		Maharshi Patanjali Sanskrit Sansthan,Bhopal(Madhya Pradesh)	80	87	167	71	75	146	55	55	110	77.46	73.33	75.34

									DARY EXAM					
					Table 2	7 - Exami	nation Res		ate Un-Aid f Students	ed School	-Schedule	d Tribe		
Sl. No.	State	Name of the Board		Registered gular +Priva	***)	(De	Appeared		1 Stutents		Pas	sed		
			(Re	guiar +Priva	tej	(Ke	guiar +Priva	tej	Annual (inc	cluding supp	lementary)	Pa	ass Percentag	де
			Boys	Girls	Total	Boys	Girls	Total	Boys	Girls	Total	Boys	Girls	Total
21	Maharashtra	Maharashtra State Board of Secondary & Higher Secondary Education	9161	6764	15925	9015	6684	15699	7907	6107	14014	87.71	91.37	89.27
22	Manipur	Council of Higher Secondary Education, Manipur	4678	4967	9645	4067	4621	8688	3481	3955	7436	85.59	85.59	85.59
23	Meghalaya	Meghalaya Board of School Education												
24	Mizoram	Mizoram Board of School Education	2473	2626	5099	2426	2585	5011	2125	2191	4316	87.59	84.76	86.13
25	Nagaland	Nagaland Board of School Education	5222	5548	10770	5119	5512	10631	4121	4926	9047	80.50	89.37	85.10
26	New Delhi	Rashtriya Sanskrit Sansthan New delhi	4	2	6	3	2	5	3	2	5	100.00	100.00	100.00
27	Odisha	Council of Higher Secondary Education, Odisha	31541	36403	67944	30742	35661	66403	20484	27742	48226	66.63	77.79	72.63
28	Punjab	Punjab School Education Board	26	20	46	25	20	45	20	19	39	80.00	95.00	86.67
29	Rajasthan	Board of Secondary Education, Rajasthan	20354	9945	30299	20019	9844	29863	18070	9310	27380	90.26	94.58	91.69
30		Banasthali Vidyapith , Rajasthan#	0	18	18	0	18	18	0	17	17		94.44	94.44
31	Tamil Nadu	State Board of School Educaiton Tamil Nadu	535	435	970	533	432	965	517	426	943	97.00	98.61	97.72
32	Telangana	Telangana State Board of Intermediate Education	12397	8839	21236	12397	8839	21236	8366	6879	15245	67.48	77.83	71.79
33	Tripura	Tripura Board of Secondary Education **												
34		Madhyamik Shiksha Parishad Uttar Pradesh	6707	5411	12118	5755	5022	10777	3306	3912	7218	57.45	77.90	66.98
35	Uttar Pradesh	Aligarh Muslim University Board of Secondary & Sr.Secondary Education												
36		U.P. Dayalbag Education Institute	10	12	22	10	12	22	10	12	22	100.00	100.00	100.00
37		UP Board of Secondary Sanskrit Education	36	13	49	36	13	49	23	8	31	63.89	61.54	63.27
38	Uttarakhand	Uttarakhand Board of School Education	719	447	1166	680	435	1115	572	397	969	84.12	91.26	86.91
39	Ottai akiiailu	Uttarakhand Sanskriti Shiksha Parishad												
40	West Bengal	West Bengal council of Higher Secondary Education	274	302	576	269	299	568	246	272	518	91.45	90.97	91.20
41	west pengal	West Bengal Board of Madrasah Education												
		Total	149765	127864	277629	145130	125276	270406	105881	100977	206858	72.96	80.60	76.50

 $[\]hbox{\it\# The Institute is mainly meant for Women, Boys enrolment pertains to wards of the staff. } \\$

					RE	SULTS OF HIGHE	R SECONDARY EX	KAMINATION- 20	23		
				Tabl	e 28- Examin				-Scheduled T	`ribe	
							ımber of Studer				
Sl. No.	State	Name of the Board	Total Nu	mber of Students	s Passed	Out of the Tot	al, Number of Stu with marks	idents passed	Percentage o	f Students passed	l with marks
							60% & above			60% & above	
			Boys	Girls	Total	Boys	Girls	Total	Boys	Girls	Total
1	Central	Central Board of Secondary Education, New Delhi	11171	9985	21156	7828	7943	15771	70.07	79.55	74.55
2	Central	Council for the Indian School Certificate Examinations,New Delhi	1716	1671	3387	1175	1370	2545	68.47	81.99	75.14
3	Andhra Pradesh	Andhra Pradesh, Board of Intermediate Education	4034	3909	7943	2316	2730	5046	57.41	69.84	63.53
4	Assam	Assam Higher Secondary Education Council **									
5	- Bihar	Bihar School Examination Board, Patna	534	604	1138	197	286	483	36.89	47.35	42.44
6	J.M.	Bihar State Madrasa Education Board, Vidyapati Marg, Patna									
7		Chhattisgarh Board of Secondary Education	3828	4425	8253	1280	2034	3314	33.44	45.97	40.16
8	Chhattisgarh	Chhattisgarh Madarsa Board, Raipur									
9		Chhatisgarh Sanskriti Vidya Mandalam, Raipur	43	13	56	24	10	34	55.81	76.92	60.71
10	Goa	Goa Board of Secondary & Higher Secondary Education	7	5	12	7	5	12	100.00	100.00	100.00
11	Gujarat	Gujarat Secondary & Higher Secondary Education Board	3200	3376	6576	677	994	1671	21.16	29.44	25.41
12	Haryana	Board of School Education Haryana									
13	Himachal Pradesh	Himachal Pradesh Board of School Education	458	357	815	417	350	767	91.05	98.04	94.11
14	Jammu and Kashmir	Jammu and Kashmir Board of School Education	1076	797	1873	542	450	992	50.37	56.46	52.96
15	Jharkhand	Jharkhand Academic Council, Ranchi									
16	Karnataka	Karnataka School Examination And Assessment Board	6324	6190	12514	4023	4809	8832	63.61	77.69	70.58
17		Kerala Higher Secondary Board	181	281	462	117	251	368	64.64	89.32	79.65
18	Kerala	State Board of Vocational Higher Secondary, Kerala									
19	- Madhya Pradesh	Board of Secondary Education Madhya Pradesh, Bhopal	4003	3134	7137	1945	1798	3743	48.59	57.37	52.45
20	-iddilyd i radesii	Maharshi Patanjali Sanskrit Sansthan,Bhopal(Madhya Pradesh)	55	55	110	18	22	40	32.73	40.00	36.36

					RE	SULTS OF HIGHE	R SECONDARY EX	KAMINATION- 20	23		
				Table	28- Examin				-Scheduled T	ribe	
						Nu	ımber of Studei	ıts			
Sl. No.	State	Name of the Board	Total Nu	mber of Students	s Passed	Out of the Tot	al, Number of Stu with marks	idents passed	Percentage of	Students passed	with marks
							60% & above			60% & above	
			Boys	Girls	Total	Boys	Girls	Total	Boys	Girls	Total
21	Maharashtra	Maharashtra State Board of Secondary & Higher Secondary Education	7907	6107	14014	1926	2050	3976	24.36	33.57	28.37
22	Manipur	Council of Higher Secondary Education, Manipur	3481	3955	7436	969	1632	2601	27.84	41.26	34.98
23	Meghalaya	Meghalaya Board of School Education									
24	Mizoram	Mizoram Board of School Education	2125	2191	4316	1043	1131	2174	49.08	51.62	50.37
25	Nagaland	Nagaland Board of School Education	4121	4926	9047	2191	3450	5641	53.17	70.04	62.35
26	New Delhi	Rashtriya Sanskrit Sansthan New delhi	3	2	5	0	0	0	0.00	0.00	0.00
27	Odisha Odisha	Council of Higher Secondary Education, Odisha	20484	27742	48226	2514	3951	6465	12.27	14.24	13.41
28	Punjab	Punjab School Education Board	20	19	39	17	19	36	85.00	100.00	92.31
29	Rajasthan	Board of Secondary Education, Rajasthan	18070	9310	27380	10641	6956	17597	58.89	74.72	64.27
30		Banasthali Vidyapith , Rajasthan#	0	17	17	0	6	6		35.29	35.29
31	Tamil Nadu	State Board of School Educaiton Tamil Nadu	517	426	943	374	361	735	72.34	84.74	77.94
32	Telangana	Telangana State Board of Intermediate Education	8366	6879	15245	5418	5245	10663	64.76	76.25	69.94
33	Tripura	Tripura Board of Secondary Education **									
34		Madhyamik Shiksha Parishad Uttar Pradesh	3306	3912	7218	1019	1790	2809	30.82	45.76	38.92
35	Uttar Pradesh	Aligarh Muslim University Board of Secondary & Sr.Secondary Education									
36		U.P. Dayalbag Education Institute	10	12	22	8	11	19	80.00	91.67	86.36
37		UP Board of Secondary Sanskrit Education	23	8	31	18	6	24	78.26	75.00	77.42
38	Uttarakhand	Uttarakhand Board of School Education	572	397	969	303	296	599	52.97	74.56	61.82
39	O ccai akiiaiiu	Uttarakhand Sanskriti Shiksha Parishad									
40	West Bengal	West Bengal council of Higher Secondary Education	246	272	518	102	78	180	41.46	28.68	34.75
41		West Bengal Board of Madrasah Education									
		Total	105881	100977	206858	47109	50034	97143	44.49	49.55	46.96

						RI	ESULTS OF H	IGHER SECON	DARY EXAM	NATION- 202	23			
						Table 29	- Examin		lts -Other	s - Schedu	led Tribe			
								Number o	f Students					
Sl. No.	State	Name of the Board	(Pa	Registered gular +Priva	to)	(D)	Appeared egular +Priva	.to)			Pas	sed		
			(Ke	guiar +Priva	iej	(Ке	eguiar +Priva	itej	Annual (in	cluding supp	lementary)	Pa	ass Percentag	ge
			Boys	Girls	Total	Boys	Girls	Total	Boys	Girls	Total	Boys	Girls	Total
1	Central	Central Board of Secondary Education, New Delhi	7608	6273	13881	7423	6196	13619	6642	5755	12397	89.48	92.88	91.03
2	Central	Council for the Indian School Certificate Examinations,New Delhi												
3	Andhra Pradesh	Andhra Pradesh, Board of Intermediate Education												
4	Assam	Assam Higher Secondary Education Council **												
5	Bihar	Bihar School Examination Board, Patna												
6	Dillai	Bihar State Madrasa Education Board, Vidyapati Marg, Patna												
7		Chhattisgarh Board of Secondary Education												
8	Chhattisgarh	Chhattisgarh Madarsa Board, Raipur												
9		Chhatisgarh Sanskriti Vidya Mandalam, Raipur												
10	Goa	Goa Board of Secondary & Higher Secondary Education	4	3	7	4	3	7	4	2	6	100.00	66.67	85.71
11	Gujarat	Gujarat Secondary & Higher Secondary Education Board	245	327	572	244	327	571	165	305	470	67.62	93.27	82.31
12	Haryana	Board of School Education Haryana												
13	Himachal Pradesh	Himachal Pradesh Board of School Education												
14	Jammu and Kashmir	Jammu and Kashmir Board of School Education												
15	Jharkhand	Jharkhand Academic Council, Ranchi												
16	Karnataka	Karnataka School Examination And Assessment Board												
17		Kerala Higher Secondary Board	45	25	70	43	25	68	13	9	22	30.23	36.00	32.35
18	Kerala	State Board of Vocational Higher Secondary, Kerala												
19	· Madhya Pradesh	Board of Secondary Education Madhya Pradesh, Bhopal												
20		Maharshi Patanjali Sanskrit Sansthan,Bhopal(Madhya Pradesh)												

						RE	SULTS OF HI	GHER SECON	DARY EXAM	INATION- 20	23			
						Table 29	- Examina		lts -Other	s - Schedu	led Tribe			
								Number o	f Students					
Sl. No.	State	Name of the Board	(Da	Registered	ta)	(Da	Appeared	·a)			Pas	sed		
			(Re	guiar +Priva	iej	(Ke	gular +Priva	lej	Annual (in	cluding supp	lementary)	Pa	ass Percentag	e
			Boys	Girls	Total	Boys	Girls	Total	Boys	Girls	Total	Boys	Girls	Total
21	Maharashtra	Maharashtra State Board of Secondary & Higher Secondary Education												
22	Manipur	Council of Higher Secondary Education, Manipur												
23	Meghalaya	Meghalaya Board of School Education												
24	Mizoram	Mizoram Board of School Education	1827	2205	4032	1787	2174	3961	1452	1782	3234	81.25	81.97	81.65
25	Nagaland	Nagaland Board of School Education												
26	New Delhi	Rashtriya Sanskrit Sansthan New delhi												
27	Odisha	Council of Higher Secondary Education, Odisha												
28	Punjab	Punjab School Education Board												
29	Rajasthan	Board of Secondary Education, Rajasthan	767	119	886	730	106	836	324	40	364	44.38	37.74	43.54
30		Banasthali Vidyapith , Rajasthan#												
31	Tamil Nadu	State Board of School Educaiton Tamil Nadu												
32	Telangana	Telangana State Board of Intermediate Education												
33	Tripura	Tripura Board of Secondary Education **												
34		Madhyamik Shiksha Parishad Uttar Pradesh	34	17	51	30	13	43	20	9	29	66.67	69.23	67.44
35	Uttar Pradesh	Aligarh Muslim University Board of Secondary & Sr.Secondary Education												
36		U.P. Dayalbag Education Institute												
37		UP Board of Secondary Sanskrit Education												
38	Uttarakhand	Uttarakhand Board of School Education												
39	o cear annuald	Uttarakhand Sanskriti Shiksha Parishad												
40	West Bengal	West Bengal council of Higher Secondary Education												
41	west pengal	West Bengal Board of Madrasah Education												
		Total	10530	8969	19499	10261	8844	19105	8620		16522	84.01	89.35	86.48

Note ** Registered candidates are not provided , Hence Apppeared candidates are treated as Registered

[#] The Institute is mainly meant for Women, Boys enrolment pertains to wards of the staff.

					RES	ULTS OF HIGHE	R SECONDARY EX	XAMINATION- 2	023		
							n Results - Ot				
						Nu	ımber of Studeı	ıts			
Sl. No.	State	Name of the Board	Total Nu	mber of Student	s Passed	Out of the Tot	al, Number of Sto with marks	udents passed	Percentage of	f Students passe	d with marks
							60% & above			60% & above	
			Boys	Girls	Total	Boys	Girls	Total	Boys	Girls	Total
1	Central	Central Board of Secondary Education, New Delhi	6642	5755	12397	4989	4867	9856	75.11	84.57	79.50
2		Council for the Indian School Certificate Examinations,New Delhi									
3	Andhra Pradesh	Andhra Pradesh, Board of Intermediate Education									
4	Assam	Assam Higher Secondary Education Council **									
5	Bihar	Bihar School Examination Board, Patna									
6		Bihar State Madrasa Education Board, Vidyapati Marg, Patna									
7		Chhattisgarh Board of Secondary Education									
8	Chhattisgarh	Chhattisgarh Madarsa Board, Raipur									
9		Chhatisgarh Sanskriti Vidya Mandalam, Raipur									
10	Goa	Goa Board of Secondary & Higher Secondary Education	4	2	6	0	0	0	0.00	0.00	0.00
11	Gujarat	Gujarat Secondary & Higher Secondary Education Board	165	305	470	42	170	212	25.45	55.74	45.11
12	Haryana	Board of School Education Haryana									
13	Himachal Pradesh	Himachal Pradesh Board of School Education									
14	Jammu and Kashmir	Jammu and Kashmir Board of School Education									
15	Jharkhand	Jharkhand Academic Council, Ranchi									
16	Karnataka	Karnataka School Examination And Assessment Board									
17		Kerala Higher Secondary Board	13	9	22	4	2	6	30.77	22.22	27.27
18	Kerala	State Board of Vocational Higher Secondary, Kerala									
19	· Madhya Pradesh	Board of Secondary Education Madhya Pradesh, Bhopal									
20		Maharshi Patanjali Sanskrit Sansthan,Bhopal(Madhya Pradesh)									

					RES	ULTS OF HIGHEI	R SECONDARY E	XAMINATION- 20	023		
					Table 30-	Examination			ıled Tribe		
						Nu	mber of Stude	ıts			
Sl. No.	State	Name of the Board	Total Nu	mber of Students	Passed	Out of the Tota	al, Number of Stu with marks	udents passed	Percentage of	Students passed	l with marks
							60% & above			60% & above	
			Boys	Girls	Total	Boys	Girls	Total	Boys	Girls	Total
21	Maharashtra	Maharashtra State Board of Secondary & Higher Secondary Education									
22	Manipur	Council of Higher Secondary Education, Manipur									
23	Meghalaya	Meghalaya Board of School Education									
24	Mizoram	Mizoram Board of School Education	1452	1782	3234	517	800	1317	35.61	44.89	40.72
25	Nagaland	Nagaland Board of School Education									
26	New Delhi	Rashtriya Sanskrit Sansthan New delhi									
27	Odisha	Council of Higher Secondary Education, Odisha									
28	Punjab	Punjab School Education Board									
29	Rajasthan	Board of Secondary Education, Rajasthan	324	40	364	5	5	10	1.54	12.50	2.75
30		Banasthali Vidyapith , Rajasthan#									
31	Tamil Nadu	State Board of School Educaiton Tamil Nadu									
32	Telangana	Telangana State Board of Intermediate Education									
33	Tripura	Tripura Board of Secondary Education **									
34		Madhyamik Shiksha Parishad Uttar Pradesh	20	9	29	3	2	5	15.00	22.22	17.24
35	Uttar Pradesh	Aligarh Muslim University Board of Secondary & Sr.Secondary Education									
36		U.P. Dayalbag Education Institute									
37		UP Board of Secondary Sanskrit Education									
38	Uttarakhand	Uttarakhand Board of School Education									
39	amana	Uttarakhand Sanskriti Shiksha Parishad									
40	West Bengal	West Bengal council of Higher Secondary Education									
41	West beligal	West Bengal Board of Madrasah Education									
		Total	8620	7902	16522	5560	5846	11406	64.50	73.98	69.04

					Tab	le31 -Stream-	wise Results	s Annual &	Supplemer	itary - Reg	ular and Pi	rivate Stude	ents - All Ca	tegories			
CI N	S	y cu p						Nu	mber of S	tudents Pa							
Sl. No.	State	Name of the Board		All Streams			Arts			Commerce	Stream	s	Science			ocational	
			Boys	Girls	Total	Boys	Girls	Total	Boys	Girls	Total	Boys	Girls	Total	Boys	Girls	Total
1	Central	Central Board of Secondary Education, New Delhi	782952	667223	1450175	168998	199595	368593	185438	149142	334580	428516	318486	747002			
2		Council for the Indian School Certificate Examinations,New Delhi	49689	45801	95490	2847	7222	10069	17833	15952	33785	28798	22489	51287	211	138	349
3	Andhra Pradesh	Andhra Pradesh, Board of Intermediate Education	179892	202167	382059	3162	3771	6933	22587	24911	47498	140510	157401	297911	13633	16084	29717
4	Assam	Assam Higher Secondary Education Council **	108921	129919	238840	74711	108473	183184	11167	5078	16245	23043	16368	39411			
5	Bihar	Bihar School Examination Board, Patna	511390	512129	1023519	191983	330634	522617	28678	16092	44770	290537	165292	455829	192	111	303
6	Dillai	Bihar State Madrasa Education Board, Vidyapati Marg, Patna	10536	24388	34924	9243	22276	31519	82	113	195	1211	1999	3210			
7		Chhattisgarh Board of Secondary Education	112279	153966	266245	49302	61438	110740	21209	20644	41853	41768	71884	113652			
8	Chhattisgarh	Chhattisgarh Madarsa Board, Raipur	49	42	91	30	28	58	7	3	10	12	11	23			
9		Chhatisgarh Sanskriti Vidya Mandalam, Raipur	429	309	738	209	156	365	17	7	24	203	146	349			
10	Goa	Goa Board of Secondary & Higher Secondary Education	9396	9479	18875	1583	3215	4798	3153	2687	5840	2426	2761	5187	2234	816	3050
11	Gujarat	Gujarat Secondary & Higher Secondary Education Board	229475	228089	457564	187471	194884	382355				41785	32870	74655	219	335	554
12	Haryana	Board of School Education Haryana	82757	93460	176217	58996	68828	127824	7579	10719	18298	16182	13913	30095			
13	Himachal Pradesh	Himachal Pradesh Board of School Education	41576	41284	82860	24479	26065	50544	5055	3690	8745	12042	11529	23571			
14	Jammu and Kashmir	Jammu and Kashmir Board of School Education	53837	53453	107290	22026	26159	48185	3652	1697	5349	28159	25597	53756			
15	Jharkhand	Jharkhand Academic Council, Ranchi	139390	157190	296580	87658	125061	212719	13531	11153	24684	38201	20976	59177			
16	Karnataka	Karnataka School Examination And Assessment Board	242818	284469	527287	65944	72195	138139	82705	101003	183708	94169	111271	205440			
17		Kerala Higher Secondary Board	158581	189325	347906	29364	38874	68238	56226	43076	99302	72991	107375	180366			
18	Kerala	State Board of Vocational Higher Secondary, Kerala	13401	9716	23117										13401	9716	23117
19		Board of Secondary Education Madhya Pradesh, Bhopal	250615	258379	508994	76345	98687	175032	42568	36336	78904	102261	105968	208229	29441	17388	46829
20	Madhya Pradesh	Maharshi Patanjali Sanskrit Sansthan,Bhopal(Madhya Pradesh)	1783	822	2605	720	137	857	25	9	34	1038	676	1714			

					Tab	le31 -Stream	-wise Result	s Annual &	Supplemen	ntary - Reg	gular and P	rivate Stud	ents - All Ca	tegories			
Sl. No.	State	Name of the Board						Nu	imber of S	tudents Pa	ssed Stream	1					
31. NO.	State	Name of the Board		All Streams			Arts			Commerc		15	Science		V	ocational	1
			Boys	Girls	Total	Boys	Girls	Total	Boys	Girls	Total	Boys	Girls	Total	Boys	Girls	Total
21	Maharashtra	Maharashtra State Board of Secondary & Higher Secondary Education	692816	613383	1306199	168301	163625	331926	156930	150910	307840	338109	288644	626753	29476	10204	39680
22	Manipur	Council of Higher Secondary Education, Manipur	15949	16113	32062	4676	4768	9444	361	315	676	10912	11030	21942			
23	Meghalaya	Meghalaya Board of School Education	9826	15375	25201	7661	12765	20426	1004	888	1892	1153	1715	2868	8	7	15
24	Mizoram	Mizoram Board of School Education	5102	5986	11088	3736	4268	8004	341	351	692	1025	1367	2392			
25	Nagaland	Nagaland Board of School Education	6044	7384	13428	4550	5721	10271	574	468	1042	920	1195	2115			
26	New Delhi	Rashtriya Sanskrit Sansthan New delhi	943	431	1374	943	431	1374									
27	Odisha	Council of Higher Secondary Education, Odisha	128476	155727	284203	72298	109571	181869	12121	7415	19536	42121	36817	78938	1936	1924	3860
28	Punjab	Punjab School Education Board	146221	128365	274586	102525	83766	186291	15806	17137	32943	21146	23771	44917	6744	3691	10435
29	Rajasthan	Board of Secondary Education, Rajasthan	510239	434906	945145	320294	331378	651672	18143	9907	28050	171802	93621	265423			
30		Banasthali Vidyapith , Rajasthan#	9	739	748	6	220	226		129	129	3	390	393			
31	Tamil Nadu	State Board of School Educaiton Tamil Nadu	349697	405754	755451	4184	5585	9769	103215	111722	214937	222494	275669	498163	19804	12778	32582
32	Telangana	Telangana State Board of Intermediate Education	169149	192600	361749	3375	3315	6690	40645	42514	83159	107663	127675	235338	17466	19096	36562
33	Tripura	Tripura Board of Secondary Education **	14402	16812	31214	11762	14649	26411	595	203	798	2045	1960	4005			
34		Madhyamik Shiksha Parishad Uttar Pradesh	912897	921231	1834128	169408	446486	615894	31091	19146	50237	696573	441101	1137674	15825	14498	30323
35	Uttar Pradesh	Aligarh Muslim University Board of Secondary & Sr.Secondary Education	1536	1210	2746	198	284	482	290	153	443	1048	773	1821			
36		U.P. Dayalbag Education Institute	124	194	318	0	58	58	45	78	123	79	58	137			
37		UP Board of Secondary Sanskrit Education	9055	3296	12351	7962	2873	10835	5	1	6	1088	422	1510			
38		Uttarakhand Board of School Education	52047	55274	107321	27485	38174	65659	2630	1473	4103	21146	15476	36622	786	151	937
39	Uttarakhand	Uttarakhand Sanskriti Shiksha Parishad	769	55	824	769	55	824									
40	West Bengal	West Bengal council of Higher Secondary Education	326435	411769	738204	236095	342988	579083	24714	11828	36542	58078	49793	107871	7548	7160	14708
41		West Bengal Board of Madrasah Education	2737	2575	5312	2737	2575	5312									
		Total	6334239	6450789	12785028	2204036	2961253	5165289	910022	816950	1726972	3061257	2558489	5619746	158924	114097	273021

[#] The Institute is mainly meant for Women, Boys enrolment pertains to wards of the staff.

					Table 32: S	Share of Pass	Out Students	in Different St	treams-Regula	r and Private	Students -All	Categories		
Sl. No.	State	Name of the Board						Stre	ams					
				Arts			Commerce			Science			Vocational	
			Boys	Girls	Total	Boys	Girls	Total	Boys	Girls	Total	Boys	Girls	Total
1	Central	Central Board of Secondary Education, New Delhi	21.58	29.91	25.42	23.68	22.35	23.07	54.73	47.73	51.51			
2		Council for the Indian School Certificate Examinations,New Delhi	5.73	15.77	10.54	35.89	34.83	35.38	57.96	49.10	53.71	0.42	0.30	0.37
3	Andhra Pradesh	Andhra Pradesh, Board of Intermediate Education	1.76	1.87	1.81	12.56	12.32	12.43	78.11	77.86	77.98	7.58	7.96	7.78
4	Assam	Assam Higher Secondary Education Council **	68.59	83.49	76.70	10.25	3.91	6.80	21.16	12.60	16.50			
5	Bihar	Bihar School Examination Board, Patna	37.54	64.56	51.06	5.61	3.14	4.37	56.81	32.28	44.54	0.04	0.02	0.03
6	віпаг	Bihar State Madrasa Education Board, Vidyapati Marg, Patna	87.73	91.34	90.25	0.78	0.46	0.56	11.49	8.20	9.19			
7		Chhattisgarh Board of Secondary Education	43.91	39.90	41.59	18.89	13.41	15.72	37.20	46.69	42.69			
8	Chhattisgarh	Chhattisgarh Madarsa Board, Raipur	61.22	66.67	63.74	14.29	7.14	10.99	24.49	26.19	25.27			
9		Chhatisgarh Sanskriti Vidya Mandalam, Raipur	48.72	50.49	49.46	3.96	2.27	3.25	47.32	47.25	47.29			
10	Goa	Goa Board of Secondary & Higher Secondary Education	16.85	33.92	25.42	33.56	28.35	30.94	25.82	29.13	27.48	23.78	8.61	16.16
11	Gujarat	Gujarat Secondary & Higher Secondary Education Board	81.70	85.44	83.56				18.21	14.41	16.32	0.10	0.15	0.12
12	Haryana	Board of School Education Haryana	71.29	73.64	72.54	9.16	11.47	10.38	19.55	14.89	17.08			
13	Himachal Pradesh	Himachal Pradesh Board of School Education	58.88	63.14	61.00	12.16	8.94	10.55	28.96	27.93	28.45			
14	Jammu and Kashmir	Jammu and Kashmir Board of School Education	40.91	48.94	44.91	6.78	3.17	4.99	52.30	47.89	50.10			
15	Jharkhand	Jharkhand Academic Council, Ranchi	62.89	79.56	71.72	9.71	7.10	8.32	27.41	13.34	19.95			
16	Karnataka	Karnataka School Examination And Assessment Board	27.16	25.38	26.20	34.06	35.51	34.84	38.78	39.12	38.96			
17		Kerala Higher Secondary Board	18.52	20.53	19.61	35.46	22.75	28.54	46.03	56.71	51.84			
18	Kerala	State Board of Vocational Higher Secondary, Kerala										100.00	100.00	100.00
19		Board of Secondary Education Madhya Pradesh, Bhopal	30.46	38.19	34.39	16.99	14.06	15.50	40.80	41.01	40.91	11.75	6.73	9.20
20	Madhya Pradesh	Maharshi Patanjali Sanskrit Sansthan,Bhopal(Madhya Pradesh)	40.38	16.67	32.90	1.40	1.09	1.31	58.22	82.24	65.80			

					Table 32: S	Share of Pass	Out Students i	in Different S	treams-Regula	r and Private	Students -All	Categories		
Sl. No.	State	Name of the Board						Stre	eams					
			Boys	Arts Girls	Total	Boys	Commerce	Total	Bovs	Science Girls	Total	Boys	Vocational Girls	Total
21	Maharashtra	Maharashtra State Board of Secondary & Higher Secondary Education	24.29	26.68	25.41	22.65	24.60	23.57	48.80	47.06	47.98	- 5 %		
22	Manipur	Council of Higher Secondary Education, Manipur	29.32	29.59	29.46	2.26	1.95	2.11	68.42	68.45	68.44			
23	Meghalaya	Meghalaya Board of School Education	77.97	83.02	81.05	10.22	5.78	7.51	11.73	11.15	11.38	0.08	0.05	0.06
24	Mizoram	Mizoram Board of School Education	73.23	71.30	72.19	6.68	5.86	6.24	20.09	22.84	21.57			
25	Nagaland	Nagaland Board of School Education	75.28	77.48	76.49	9.50	6.34	7.76	15.22	16.18	15.75			
26	New Delhi	Rashtriya Sanskrit Sansthan New delhi	100.00	100.00	100.00									
27	Odisha	Council of Higher Secondary Education, Odisha	56.27	70.36	63.99	9.43	4.76	6.87	32.79	23.64	27.78	1.51	1.24	1.36
28	Punjab	Punjab School Education Board	70.12	65.26	67.84	10.81	13.35	12.00	14.46	18.52	16.36	4.61	2.88	3.80
29	Rajasthan	Board of Secondary Education, Rajasthan	62.77	76.20	68.95	3.56	2.28	2.97	33.67	21.53	28.08			
30		Banasthali Vidyapith , Rajasthan#	66.67	29.77	30.21	0.00	17.46	17.25	33.33	52.77	52.54			
31	Tamil Nadu	State Board of School Educaiton Tamil Nadu	1.20	1.38	1.29	29.52	27.53	28.45	63.62	67.94	65.94	5.66	3.15	4.31
32	Telangana	Telangana State Board of Intermediate Education	2.00	1.72	1.85	24.03	22.07	22.99	63.65	66.29	65.06	10.33	9.91	10.11
33	Tripura	Tripura Board of Secondary Education **	81.67	87.13	84.61	4.13	1.21	2.56	14.20	11.66	12.83			
34		Madhyamik Shiksha Parishad Uttar Pradesh	18.56	48.47	33.58	3.41	2.08	2.74	76.30	47.88	62.03	1.73	1.57	1.65
35	Uttar Pradesh	Aligarh Muslim University Board of Secondary & Sr.Secondary Education	12.89	23.47	17.55	18.88	12.64	16.13	68.23	63.88	66.31			
36		U.P. Dayalbag Education Institute	0.00	29.90	18.24	36.29	40.21	38.68	63.71	29.90	43.08			
37		UP Board of Secondary Sanskrit Education	87.93	87.17	87.73	0.06	0.03	0.05	12.02	12.80	12.23			
38		Uttarakhand Board of School Education	52.81	69.06	61.18	5.05	2.66	3.82	40.63	28.00	34.12	1.51	0.27	0.87
39	Uttarakhand	Uttarakhand Sanskriti Shiksha Parishad	100.00	100.00	100.00									
40	West Bengal	West Bengal council of Higher Secondary Education	72.33	83.30	78.44	7.57	2.87	4.95	17.79	12.09	14.61	2.31	1.74	1.99
41		West Bengal Board of Madrasah Education	100.00	100.00	100.00									
		Total	34.80	45.91	40.40	14.37	12.66	13.51	48.33	39.66	43.96	2.51	1.77	2.14

[#] The Institute is mainly meant for Women, Boys enrolment pertains to wards of the staff.

					Т	able 33 -Sti	eam-wise R	esults Ann	ual & Suppl	ementary - F	Regular and	Private Stu	idents - SC	Students			
	_								Number o	f Students P							
Sl. No.	State	Name of the Board		All Streams	s		Arts			Commerce	Stream	iS	Science	1	,	Vocational	
			Boys	Girls	Total	Boys	Girls	Total	Boys	Girls	Total	Boys	Girls	Total	Boys	Girls	Total
1	Central	Central Board of Secondary Education, New Delhi	72480	63141	135621	24956	27335	52291	12574	9943	22517	34950	25863	60813			
2		Council for the Indian School Certificate Examinations,New Delhi	2532	2165	4697	166	322	488	608	482	1090	1750	1356	3106	8	5	13
3	Andhra Pradesh	Andhra Pradesh, Board of Intermediate Education	27526	37089	64615	769	953	1722	4797	5209	10006	17900	25893	43793	4060	5034	9094
4	Assam	Assam Higher Secondary Education Council **	8350	9799	18149	6314	8666	14980	842	358	1200	1194	775	1969			
5	Bihar	Bihar School Examination Board, Patna	77125	71105	148230	37196	51303	88499	2374	1095	3469	37535	18695	56230	20	12	32
6	Billar	Bihar State Madrasa Education Board, Vidyapati Marg, Patna	24	31	55	24	28	52	0	0	0	0	3	3			
7		Chhattisgarh Board of Secondary Education	15681	21128	36809	6989	8664	15653	2395	2335	4730	6297	10129	16426			
8	Chhattisgarh	Chhattisgarh Madarsa Board, Raipur	0	1	1	0	1	1									
9		Chhatisgarh Sanskriti Vidya Mandalam, Raipur	82	36	118	51	19	70	2	1	3	29	16	45			
10	Goa	Goa Board of Secondary & Higher Secondary Education	172	200	372	46	78	124	57	65	122	42	44	86	27	13	40
11	Gujarat	Gujarat Secondary & Higher Secondary Education Board	16213	18566	34779	13519	16193	29712				2689	2356	5045	5	17	22
12	Haryana	Board of School Education Haryana	18863	25510	44373	15264	21221	36485	1381	2120	3501	2218	2169	4387			
13	Himachal Pradesh	Himachal Pradesh Board of School Education	11016	11660	22676	7653	8539	16192	1118	891	2009	2245	2230	4475			
14	Jammu and Kashmir	Jammu and Kashmir Board of School Education	2828	3225	6053	1111	1612	2723	214	159	373	1503	1454	2957			
15	Jharkhand	Jharkhand Academic Council, Ranchi	6847	6436	13283												
16	Karnataka	Karnataka School Examination And Assessment Board	38997	46536	85533	16670	17655	34325	11150	14935	26085	11177	13946	25123			
17		Kerala Higher Secondary Board	9985	13813	23798	2393	3589	5982	3583	3251	6834	4009	6973	10982			
18	Kerala	State Board of Vocational Higher Secondary, Kerala	926	831	1757										926	831	1757
19		Board of Secondary Education Madhya Pradesh, Bhopal	39293	39507	78800	14734	17748	32482	5633	4866	10499	14791	14216	29007	4135	2677	6812
20	Madhya Pradesh	Maharshi Patanjali Sanskrit Sansthan,Bhopal(Madhya Pradesh)	176	129	305	24	19	43	2	0	2	150	110	260			

					T	able 33 -Sti	eam-wise R	esults Ann	ual & Suppl	ementary - F	Regular and	Private St	udents - SC	Students			
										of Students P	assed						
Sl. No.	State	Name of the Board		All Stream	s		Arts			Commerce	Strean	18	Science			ocational	
			Boys	Girls	Total	Boys	Girls	Total	Boys	Girls	Total	Boys	Girls	Total	Boys	Girls	Total
21	Maharashtra	Maharashtra State Board of Secondary & Higher Secondary Education	85670	82278	167948	29830	28440	58270	14567	15632	30199	35879	35885	71764	5394	2321	7715
22	Manipur	Council of Higher Secondary Education, Manipur	874	888	1762	135	169	304	31	18	49	708	701	1409			
23	Meghalaya	Meghalaya Board of School Education	48	44	92	23	33	56	16	9	25	9	2	11			
24	Mizoram	Mizoram Board of School Education	14	10	24	8	1	9	3	1	4	3	8	11			
25	Nagaland	Nagaland Board of School Education	83	72	155	36	41	77	23	19	42	24	12	36			
26	New Delhi	Rashtriya Sanskrit Sansthan New delhi	47	46	93	47	46	93									
27	Odisha	Council of Higher Secondary Education, Odisha	19701	25913	45614	13071	20287	33358	1334	777	2111	4963	4485	9448	333	364	697
28	Punjab	Punjab School Education Board	57339	56993	114332	44639	42350	86989	3400	4995	8395	5685	7529	13214	3615	2119	5734
29	Rajasthan	Board of Secondary Education, Rajasthan	97745	85295	183040	70428	70206	140634	1779	965	2744	25538	14124	39662			
30		Banasthali Vidyapith , Rajasthan#	1	28	29	1	9	10		2	2		17	17			
31	Tamil Nadu	State Board of School Educaiton Tamil Nadu	72918	93446	166364	1548	1906	3454	22623	24401	47024	43401	63345	106746	5346	3794	9140
32	Telangana	Telangana State Board of Intermediate Education	24157	32837	56994	773	591	1364	5733	6386	12119	12903	19829	32732	4748	6031	10779
33	Tripura	Tripura Board of Secondary Education **	3217	3442	6659	2600	2990	5590	119	33	152	498	419	917			
34		Madhyamik Shiksha Parishad Uttar Pradesh	187126	192639	379765	42212	103783	145995	5184	2918	8102	135912	82113	218025	3818	3825	7643
35	Uttar Pradesh	Aligarh Muslim University Board of Secondary & Sr.Secondary Education	25	22	47	2	4	6	2	3	5	21	15	36			
36		U.P. Dayalbag Education Institute	17	44	61	0	23	23	6	14	20	11	7	18			
37		UP Board of Secondary Sanskrit Education	1033	619	1652	853	554	1407	0	1	1	180	64	244			
38	Uttarakhand	Uttarakhand Board of School Education	13807	14843	28650	8644	11376	20020	453	236	689	4510	3183	7693	200	48	248
39	оцагакнай	Uttarakhand Sanskriti Shiksha Parishad	10	12	22	10	12	22									
40	West Bengal	West Bengal council of Higher Secondary Education	87704	102887	190591	72297	91474	163771	3418	1489	4907	9670	7771	17441	2319	2153	4472
41		West Bengal Board of Madrasah Education															
		Total		1063266					105421	103609		418394	365737	784131	37638	31577	69215

The Institute is mainly meant for Women, Boys enrolment pertains to wards of the staff.

						Table 34	: Share of Pa	ss Out Studen	ts in Different	Streams- SC S	Students			
Sl. No.	State	Name of the Board						Stre	ams					
			D.	Arts	7D ()	D.	Commerce	TD ()	n	Science	TD ()	D.	Vocational	70. 4.1
1	Central	Central Board of Secondary Education, New Delhi	Boys 34.43	Girls 43.29	Total 38.56	Boys 17.35	Girls 15.75	Total 16.60	Boys 48.22	Girls 40.96	Total 44.84	Boys	Girls	Total
2	Gendar	Council for the Indian School Certificate Examinations,New Delhi	6.56	14.87	10.39	24.01	22.26	23.21	69.12	62.63	66.13	0.32	0.23	0.28
3	Andhra Pradesh	Andhra Pradesh, Board of Intermediate Education	2.79	2.57	2.67	17.43	14.04	15.49	65.03	69.81	67.78	14.75	13.57	14.07
4	Assam	Assam Higher Secondary Education Council **	75.62	88.44	82.54	10.08	3.65	6.61	14.30	7.91	10.85			
5	Bihar	Bihar School Examination Board, Patna	48.23	72.15	59.70	3.08	1.54	2.34	48.67	26.29	37.93	0.03	0.02	0.02
6	Dillai	Bihar State Madrasa Education Board, Vidyapati Marg, Patna	100.00	90.32	94.55	0.00	0.00	0.00	0.00	9.68	5.45			
7		Chhattisgarh Board of Secondary Education	44.57	41.01	42.52	15.27	11.05	12.85	40.16	47.94	44.62			
8	Chhattisgarh	Chhattisgarh Madarsa Board, Raipur		100.00	100.00									
9		Chhatisgarh Sanskriti Vidya Mandalam, Raipur	62.20	52.78	59.32	2.44	2.78	2.54	35.37	44.44	38.14			
10	Goa	Goa Board of Secondary & Higher Secondary Education	26.74	39.00	33.33	33.14	32.50	32.80	24.42	22.00	23.12	15.70	6.50	10.75
11	Gujarat	Gujarat Secondary & Higher Secondary Education Board	83.38	87.22	85.43				16.59	12.69	14.51	0.03	0.09	0.06
12	Haryana	Board of School Education Haryana	80.92	83.19	82.22	7.32	8.31	7.89	11.76	8.50	9.89			
13	Himachal Pradesh	Himachal Pradesh Board of School Education	69.47	73.23	71.41	10.15	7.64	8.86	20.38	19.13	19.73			
14	Jammu and Kashmir	Jammu and Kashmir Board of School Education	39.29	49.98	44.99	7.57	4.93	6.16	53.15	45.09	48.85			
15	Jharkhand	Jharkhand Academic Council, Ranchi												
16	Karnataka	Karnataka School Examination And Assessment Board	42.75	37.94	40.13	28.59	32.09	30.50	28.66	29.97	29.37			
17		Kerala Higher Secondary Board	23.97	25.98	25.14	35.88	23.54	28.72	40.15	50.48	46.15			
18	Kerala	State Board of Vocational Higher Secondary, Kerala										100.00	100.00	100.00
19		Board of Secondary Education Madhya Pradesh, Bhopal	37.50	44.92	41.22	14.34	12.32	13.32	37.64	35.98	36.81	10.52	6.78	8.64
20	Madhya Pradesh	Maharshi Patanjali Sanskrit Sansthan,Bhopal(Madhya Pradesh)	13.64	14.73	14.10	1.14	0.00	0.66	85.23	85.27	85.25			

						Table 34	: Share of Pas	ss Out Studen	ts in Different	Streams- SC S	Students			
Sl. No.	State	Name of the Board						Stre	ams					
			Boys	Arts Girls	Total	Boys	Commerce	Total	Boys	Science Girls	Total	Boys	Vocational Girls	Total
21	Maharashtra	Maharashtra State Board of Secondary & Higher Secondary Education	34.82	34.57	34.70	17.00	19.00	17.98	41.88	43.61	42.73	6.30	2.82	4.59
22	Manipur	Council of Higher Secondary Education, Manipur	15.45	19.03	17.25	3.55	2.03	2.78	81.01	78.94	79.97			
23	Meghalaya	Meghalaya Board of School Education	47.92	75.00	60.87	33.33	20.45	27.17	18.75	4.55	11.96			
24	Mizoram	Mizoram Board of School Education	57.14	10.00	37.50	21.43	10.00	16.67	21.43	80.00	45.83			
25	Nagaland	Nagaland Board of School Education	43.37	56.94	49.68	27.71	26.39	27.10	28.92	16.67	23.23			
26	New Delhi	Rashtriya Sanskrit Sansthan New delhi	100.00	100.00	100.00									
27	Odisha	Council of Higher Secondary Education, Odisha	66.35	78.29	73.13	6.77	3.00	4.63	25.19	17.31	20.71	1.69	1.40	1.53
28	Punjab	Punjab School Education Board	77.85	74.31	76.08	5.93	8.76	7.34	9.91	13.21	11.56	6.30	3.72	5.02
29	Rajasthan	Board of Secondary Education, Rajasthan	72.05	82.31	76.83	1.82	1.13	1.50	26.13	16.56	21.67			
30	-	Banasthali Vidyapith , Rajasthan#	100.00	32.14	34.48	0.00	7.14	6.90	0.00	60.71	58.62			
31	Tamil Nadu	State Board of School Educaiton Tamil Nadu	2.12	2.04	2.08	31.03	26.11	28.27	59.52	67.79	64.16	7.33	4.06	5.49
32	Telangana	Telangana State Board of Intermediate Education	3.20	1.80	2.39	23.73	19.45	21.26	53.41	60.39	57.43	19.65	18.37	18.91
33	Tripura	Tripura Board of Secondary Education **	80.82	86.87	83.95	3.70	0.96	2.28	15.48	12.17	13.77			
34		Madhyamik Shiksha Parishad Uttar Pradesh	22.56	53.87	38.44	2.77	1.51	2.13	72.63	42.63	57.41	2.04	1.99	2.01
35	Uttar Pradesh	Aligarh Muslim University Board of Secondary & Sr.Secondary Education	8.00	18.18	12.77	8.00	13.64	10.64	84.00	68.18	76.60			
36		U.P. Dayalbag Education Institute	0.00	52.27	37.70	35.29	31.82	32.79	64.71	15.91	29.51			
37		UP Board of Secondary Sanskrit Education	82.58	89.50	85.17	0.00	0.16	0.06	17.42	10.34	14.77			
38		Uttarakhand Board of School Education	62.61	76.64	69.88	3.28	1.59	2.40	32.66	21.44	26.85	1.45	0.32	0.87
39	Uttarakhand	Uttarakhand Sanskriti Shiksha Parishad	100.00	100.00	100.00									
40	West Bengal	West Bengal council of Higher Secondary Education	82.43	88.91	85.93	3.90	1.45	2.57	11.03	7.55	9.15	2.64	2.09	2.35
41	-	West Bengal Board of Madrasah Education												
		Total	43.48	52.50	48.13	10.54	9.74	10.13	41.81	34.40	37.99	3.76	2.97	3.35

The Institute is mainly meant for Women, Boys enrolment pertains to wards of the staff.

					Table :	35 -Stream-	-wise Result					l Private S	tudents - S	T Students			
Sl. No.	State	Name of the Board						Nu	mber of S	tudents Pa	ssed Strea	. me					
31. NO.	State	Name of the Board		All Streams			Arts			Commerce		11115	Science			Vocational	
			Boys	Girls	Total	Boys	Girls	Total	Boys	Girls	Total	Boys	Girls	Total	Boys	Girls	Total
1	Central	Central Board of Secondary Education, New Delhi	24704	24439	49143	9409	9854	19263	3077	2103	5180	12218	12482	24700			
2		Council for the Indian School Certificate Examinations,New Delhi	1769	1777	3546	532	673	1205	378	270	648	854	827	1681	5	7	12
3	Andhra Pradesh	Andhra Pradesh, Board of Intermediate Education	8234	10134	18368	724	730	1454	1184	1203	2387	4341	5943	10284	1985	2258	4243
4	Assam	Assam Higher Secondary Education Council **	19941	23664	43605	15491	20232	35723	1418	645	2063	3032	2787	5819			
5	Bihar	Bihar School Examination Board, Patna	9789	10949	20738	4957	7957	12914	391	267	658	4440	2724	7164	1	1	2
6	Billal	Bihar State Madrasa Education Board, Vidyapati Marg, Patna															
7		Chhattisgarh Board of Secondary Education	30707	45289	75996	15550	19930	35480	3981	3881	7862	11176	21478	32654			
8	Chhattisgarh	Chhattisgarh Madarsa Board, Raipur	0	1	1	0	1	1									
9		Chhatisgarh Sanskriti Vidya Mandalam, Raipur	95	67	162	65	39	104	1	0	1	29	28	57			
10	Goa	Goa Board of Secondary & Higher Secondary Education	1132	1156	2288	263	445	708	302	258	560	175	296	471	392	157	549
11	Gujarat	Gujarat Secondary & Higher Secondary Education Board	27302	34841	62143	24631	31144	55775				2652	3642	6294	19	55	74
12	Haryana	Board of School Education Haryana															
13	Himachal Pradesh	Himachal Pradesh Board of School Education	2487	2493	4980	1639	1737	3376	254	154	408	594	602	1196			
14	Jammu and Kashmir	Jammu and Kashmir Board of School Education	4231	3638	7869	1926	1546	3472	113	56	169	2192	2036	4228			
15	Jharkhand	Jharkhand Academic Council, Ranchi	19748	23712	43460												
16	Karnataka	Karnataka School Examination And Assessment Board	13436	16242	29678	6327	6956	13283	3480	4562	8042	3629	4724	8353			
17		Kerala Higher Secondary Board	1426	2072	3498	581	797	1378	448	454	902	397	821	1218			
18	Kerala	State Board of Vocational Higher Secondary, Kerala	78	78	156										78	78	156
19		Board of Secondary Education Madhya Pradesh, Bhopal	33200	38314	71514	15189	18073	33262	2563	1877	4440	10364	14463	24827	5084	3901	8985
20	Madhya Pradesh	Maharshi Patanjali Sanskrit Sansthan,Bhopal(Madhya Pradesh)	58	64	122	17	22	39	2	0	2	39	42	81			

					Table	35 -Stream	-wise Result	s Annual &	& Supplem	entary - R	egular an	d Private S	tudents - S	T Students			
Sl. No.	State	Name of the Board						Nu	mber of S	tudents Pa	ssed Stre	ame					
31. NO.	State	Name of the Board		All Streams			Arts			Commerce		ams	Science			Vocationa	1
			Boys	Girls	Total	Boys	Girls	Total	Boys	Girls	Total	Boys	Girls	Total	Boys	Girls	Total
21	Maharashtra	Maharashtra State Board of Secondary & Higher Secondary Education	47990	42563	90553	25026	21734	46760	3934	3984	7918	17187	16192	33379	1843	653	2496
22	Manipur	Council of Higher Secondary Education, Manipur	4680	5198	9878	2972	2882	5854	95	109	204	1613	2207	3820			
23	Meghalaya	Meghalaya Board of School Education	8996	14411	23407	7316	12139	19455	711	700	1411	961	1565	2526	8	7	15
24	Mizoram	Mizoram Board of School Education	5031	5915	10946	3699	4227	7926	323	344	667	1009	1344	2353			
25	Nagaland	Nagaland Board of School Education	5443	6772	12215	4330	5444	9774	332	237	569	781	1091	1872			
26	New Delhi	Rashtriya Sanskrit Sansthan New delhi	15	11	26	15	11	26									
27	Odisha	Council of Higher Secondary Education, Odisha	22816	30507	53323	15934	23177	39111	1954	1441	3395	4619	5483	10102	309	406	715
28	Punjab	Punjab School Education Board	38	23	61	22	9	31	5	4	9	9	8	17	2	2	4
29	Rajasthan	Board of Secondary Education, Rajasthan	66724	62122	128846	45550	48631	94181	479	245	724	20695	13246	33941			
30		Banasthali Vidyapith , Rajasthan#		17	17		9	9		1	1		7	7			
31	Tamil Nadu	State Board of School Educaiton Tamil Nadu	3213	3833	7046	48	64	112	830	766	1596	2185	2856	5041	150	147	297
32	Telangana	Telangana State Board of Intermediate Education	16648	18572	35220	733	640	1373	3238	3061	6299	10169	11139	21308	2508	3732	6240
33	Tripura	Tripura Board of Secondary Education **	4232	5521	9753	3890	5233	9123	132	48	180	210	240	450			
34		Madhyamik Shiksha Parishad Uttar Pradesh	5444	5917	11361	1306	3122	4428	112	66	178	3943	2641	6584	83	88	171
35	Uttar Pradesh	Aligarh Muslim University Board of Secondary & Sr.Secondary Education	7	3	10	1	1	2	1	0	1	5	2	7			
36		U.P. Dayalbag Education Institute	10	12	22	0	0	0	7	7	14	3	5	8			
37		UP Board of Secondary Sanskrit Education	48	17	65	31	12	43	0	0	0	17	5	22			
38	Tr. 11 1	Uttarakhand Board of School Education	1657	1902	3559	881	1264	2145	46	26	72	694	610	1304	36	2	38
39	Uttarakhand	Uttarakhand Sanskriti Shiksha Parishad	7		7	7		7									
40	West Bengal	West Bengal council of Higher Secondary Education	15552	20112	35664	13938	18758	32696	286	155	441	997	868	1865	331	331	662
41		West Bengal Board of Madrasah Education															
		Total	406888	462358				490493		26924	57001	121229	132404	253633	15467	15412	30879

[#] The Institute is mainly meant for Women, Boys enrolment pertains to wards of the staff.

						Table 3	6: Share of Pa	ss Out Student	ts in Different	Streams - ST S	Students			
Sl. No.	State	Name of the Board						Stre	ams					
			Boys	Arts Girls	Total	Bovs	Commerce Girls	Total	Boys	Science Girls	Total	Boys	Vocational Girls	Total
1	Central	Central Board of Secondary Education, New Delhi	38.09	40.32	39.20	12.46	8.61	10.54	49.46		50.26	Doys	Giris	Total
2		Council for the Indian School Certificate Examinations,New Delhi	30.07	37.87	33.98	21.37	15.19	18.27	48.28	46.54	47.41	0.28	0.39	0.34
3	Andhra Pradesh	Andhra Pradesh, Board of Intermediate Education	8.79	7.20	7.92	14.38	11.87	13.00	52.72	58.64	55.99	24.11	22.28	23.10
4	Assam	Assam Higher Secondary Education Council **	77.68	85.50	81.92	7.11	2.73	4.73	15.20	11.78	13.34			
5	Bihar	Bihar School Examination Board, Patna	50.64	72.67	62.27	3.99	2.44	3.17	45.36	24.88	34.55	0.01	0.01	0.01
6	Dillai	Bihar State Madrasa Education Board, Vidyapati Marg, Patna												
7		Chhattisgarh Board of Secondary Education	50.64	44.01	46.69	12.96	8.57	10.35	36.40	47.42	42.97			
8	Chhattisgarh	Chhattisgarh Madarsa Board, Raipur		100.00	100.00		0.00	0.00		0.00	0.00			
9		Chhatisgarh Sanskriti Vidya Mandalam, Raipur	68.42	58.21	64.20	1.05	0.00	0.62	30.53	41.79	35.19			
10	Goa	Goa Board of Secondary & Higher Secondary Education	23.23	38.49	30.94	26.68	22.32	24.48	15.46	25.61	20.59	34.63	13.58	23.99
11	Gujarat	Gujarat Secondary & Higher Secondary Education Board	90.22	89.39	89.75				9.71	10.45	10.13	0.07	0.16	0.12
12	Haryana	Board of School Education Haryana												
13	Himachal Pradesh	Himachal Pradesh Board of School Education	65.90	69.68	67.79	10.21	6.18	8.19	23.88	24.15	24.02			
14	Jammu and Kashmir	Jammu and Kashmir Board of School Education	45.52	42.50	44.12	2.67	1.54	2.15	51.81	55.96	53.73			
15	Jharkhand	Jharkhand Academic Council, Ranchi												
16	Karnataka	Karnataka School Examination And Assessment Board	47.09	42.83	44.76	25.90	28.09	27.10	27.01	29.09	28.15			
17		Kerala Higher Secondary Board	40.74	38.47	39.39	31.42	21.91	25.79	27.84	39.62	34.82			
18	Kerala	State Board of Vocational Higher Secondary, Kerala										100.00	100.00	100.00
19		Board of Secondary Education Madhya Pradesh, Bhopal	45.75	47.17	46.51	7.72	4.90	6.21	31.22	37.75	34.72	15.31	10.18	12.56
20	Madhya Pradesh	Maharshi Patanjali Sanskrit Sansthan,Bhopal(Madhya Pradesh)	29.31	34.38	31.97	3.45	0.00	1.64	67.24	65.63	66.39			

						Table 3	6: Share of Pa	ss Out Student	ts in Different	Streams - ST S	Students			
Sl. No.	State	Name of the Board						Stre	eams					
			D	Arts Girls	Total	Bovs	Commerce	Total	Boys	Science Girls	Total	Bovs	Vocational Girls	Total
21	Maharashtra	Maharashtra State Board of Secondary & Higher Secondary Education	Boys 52.15	51.06	51.64	8.20	Girls 9.36		35.81	38.04	36.86	3.84	1.53	2.76
22	Manipur	Council of Higher Secondary Education, Manipur	63.50	55.44	59.26	2.03	2.10	2.07	34.47	42.46	38.67			
23	Meghalaya	Meghalaya Board of School Education	81.33	84.23	83.12	7.90	4.86	6.03	10.68	10.86	10.79	0.09	0.05	0.06
24	Mizoram	Mizoram Board of School Education	73.52	71.46	72.41	6.42	5.82	6.09	20.06	22.72	21.50			
25	Nagaland	Nagaland Board of School Education	79.55	80.39	80.02	6.10	3.50	4.66	14.35	16.11	15.33			
26	New Delhi	Rashtriya Sanskrit Sansthan New delhi	100.00	100.00	100.00									
27	Odisha	Council of Higher Secondary Education, Odisha	69.84	75.97	73.35	8.56	4.72	6.37	20.24	17.97	18.94	1.35	1.33	1.34
28	Punjab	Punjab School Education Board	57.89	39.13	50.82	13.16	17.39	14.75	23.68	34.78	27.87	5.26	8.70	6.56
29	Rajasthan	Board of Secondary Education, Rajasthan	68.27	78.28	73.10	0.72	0.39	0.56	31.02	21.32	26.34			
30	,	Banasthali Vidyapith , Rajasthan#		52.94	52.94		5.88	5.88		41.18	41.18			
31	Tamil Nadu	State Board of School Educaiton Tamil Nadu	1.49	1.67	1.59	25.83	19.98	22.65	68.00	74.51	71.54	4.67	3.84	4.22
32	Telangana	Telangana State Board of Intermediate Education	4.40	3.45	3.90	19.45	16.48	17.88	61.08	59.98	60.50	15.06	20.09	17.72
33	Tripura	Tripura Board of Secondary Education **	91.92	94.78	93.54	3.12	0.87	1.85	4.96	4.35	4.61			
34		Madhyamik Shiksha Parishad Uttar Pradesh	23.99	52.76	38.98	2.06	1.12	1.57	72.43	44.63	57.95	1.52	1.49	1.51
35	Uttar Pradesh	Aligarh Muslim University Board of Secondary & Sr.Secondary Education	14.29	33.33	20.00	14.29	0.00	10.00	71.43	66.67	70.00			
36		U.P. Dayalbag Education Institute	0.00	0.00	0.00	70.00	58.33	63.64	30.00	41.67	36.36			
37		UP Board of Secondary Sanskrit Education	64.58	70.59	66.15	0.00	0.00	0.00	35.42	29.41	33.85			
38		Uttarakhand Board of School Education	53.17	66.46	60.27	2.78	1.37	2.02	41.88	32.07	36.64	2.17	0.11	1.07
39	Uttarakhand	Uttarakhand Sanskriti Shiksha Parishad	100.00		100.00									
40	West Bengal	West Bengal council of Higher Secondary Education	89.62	93.27	91.68	1.84	0.77	1.24	6.41	4.32	5.23	2.13	1.65	1.86
41		West Bengal Board of Madrasah Education												
		Total	54.81	57.85	56.43	7.39	5.82			28.64	29.18	3.80	3.33	3.55

The Institute is mainly meant for Women, Boys enrolment pertains to wards of the staff.

All Categories RESULTS OF HIGHER SECONDARY EXAMINATION- 2023 Table 31 - Open School Board **Number of Students Passed** Sl. No. State Name of the Board Registered **Appeared Pass Percentage** Annual Girls **Total** Girls Total Girls Total **Boys** Girls Total **Boys Boys Boys** National Institute of Open 1 Central 105429 52998 158427 104569 157225 27942 80604 50.36 51.27 52656 52662 53.07 Schooling Andhra Pradesh Open School 2 Andhra Pradesh 36377 35095 94714 34972 21710 59.85 61668 98045 59619 56682 58.66 61.86 Society 3 Assam State Open School # Assam Chhattisgarh State Open 4 Chhattisgarh 30193 65557 31056 26047 57103 19753 17649 37402 63.60 67.76 65.50 35364 School MP State Open School 5 Madhya Pradesh 98777 77263 176040 98777 77263 176040 45743 40137 85880 46.31 51.95 48.78 Education board, Bhopal 6 Punjab Open School Board, Punjab 9037 5705 14742 8333 5422 13755 6107 4509 10616 73.29 83.16 77.18 7 Rajasthan Rajasthan State Open School 34803 43691 78494 27515 33323 60838 13589 15919 29508 49.39 47.77 48.50 Telangana Open School 8 Telangana 27154 14872 42026 27154 14872 42026 12131 7682 19813 44.67 51.65 47.14 Society, Hyderabad ** West Bengal Council of 9 West Bengal 7176 10439 17615 5944 9382 15326 2666 4674 44.85 49.82 47.89 7340 Rabindra Open Schooling Total 379408 271538 650946 362967 254060 617027 187623 140222 327845 51.69 55.19 53.13

[#] Exam not held for the year 2023

							All Categories				
					RESULT	S OF HIGHER Table 32	SECONDARY 2 - Open School		N- 2023		
							nber of Stude				
Sl. No.	State	Name of the Board					otal, Number ssed with ma		Percentage	of Students p	passed with
			Total Num	ber of Stude	nts Passed		60% & above			60% & above	
			Boys	Girls	Total	Boys	Girls	Total	Boys	Girls	Total
1	Central	National Institute of Open Schooling	52662	27942	80604	36349	19549	55898	69.02	69.96	69.35
2	Andhra Pradesh	Andhra Pradesh Open School Society	34972	21710	56682	12517	8163	20680	35.79	37.60	36.48
3	Assam	Assam State Open School #									
4	Chhattisgarh	Chhattisgarh State Open School	19753	17649	37402	5080	4581	9661	25.72	25.96	25.83
5	Madhya Pradesh	MP State Open School Education board, Bhopal	45743	40137	85880	6161	7832	13993	13.47	19.51	16.29
6	Punjab	Open School Board, Punjab	6107	4509	10616	3817	3537	7354	62.50	78.44	69.27
7	Rajasthan	Rajasthan State Open School	13589	15919	29508	3767	5881	9648	27.72	36.94	32.70
8	Telangana	Telangana Open School Society, Hyderabad **	12131	7682	19813	2215	1988	4203	18.26	25.88	21.21
9	West Bengal	West Bengal Council of Rabindra Open Schooling	2666	4674	7340	324	613	937	12.15	13.12	12.77
	То	tal	187623	140222	327845	70230	52144	122374	37.43	37.19	37.33

[#] Exam not held for the year 2023

						RESULTS	OF HIGHE	Scheduled ER SECOND	ARY EXAM		2023			
								33 - Open Sumber of S		ard				
Sl. No.	State	Name of the Board									Passo	ed		
			I	Registered	l		Appeared	!		Annual		of Stud	ents pas	, Number sed with e marks
			Boys	Girls	Total	Boys	Girls	Total	Boys	Girls	Total	Boys	Girls	Total
1	Central	National Institute of Open Schooling	9181	4408	13589	9101	4378	13479	4138	2215	6353	45.47	50.59	47.13
2	Andhra Pradesh	Andhra Pradesh Open School Society	11253	6268	17521	10903	6066	16969	6312	3736	10048	57.89	61.59	59.21
3	Assam	Assam State Open School #												
4	Chhattisgarh	Chhattisgarh State Open School	4899	4260	9159	4374	3649	8023	2795	2432	5227	63.90	66.65	65.15
5	Madhya Pradesh	MP State Open School Education board, Bhopal	19918	16120	36038	19918	16120	36038	9063	8343	17406	45.50	51.76	48.30
6	Punjab	Open School Board, Punjab	2340	1782	4122	2176	1711	3887	1552	1396	2948	71.32	81.59	75.84
7	Rajasthan	Rajasthan State Open School	5804	5020	10824	4668	4044	8712	2196	1882	4078	47.04	46.54	46.81
8	Telangana	Telangana Open School Society, Hyderabad **	5077	2805	7882	5077	2805	7882	2493	1462	3955	49.10	52.12	50.18
9	West Bengal	West Bengal Council of Rabindra Open Schooling	852	649	1501	852	649	1501	406	311	717	47.65	47.92	47.77
	То	tal	59324	41312	100636	57069	39422	96491	28955	21777	50732	50.74	55.24	52.58

Exam not held for the year 2023

					RESULT	S OF HIGHER	cheduled Cast	EXAMINATIO	DN- 2023		
							l - Open Schoo nber of Stude				
Sl. No.	State	Name of the Board				Out of the T	otal, Number	of Students	Percentage	of Students j marks	assed with
			Total Num	ber of Stude	nts Passed	-	60% & above			60% & above	
			Boys	Girls	Total	Boys	Girls	Total	Boys	Girls	Total
1	Central	National Institute of Open Schooling	4138	2215	6353	2548	1344	3892	61.58	60.68	61.26
2	Andhra Pradesh	Andhra Pradesh Open School Society	6312	3736	10048	1942	1313	3255	30.77	35.14	32.39
3	Assam	Assam State Open School #									
4	Chhattisgarh	Chhattisgarh State Open School	2795	2432	5227	643	574	1217	23.01	23.60	23.28
5	Madhya Pradesh	MP State Open School Education board, Bhopal	9063	8343	17406	1082	1467	2549	11.94	17.58	14.64
6	Punjab	Open School Board, Punjab	1552	1396	2948	984	1098	2082	63.40	78.65	70.62
7	Rajasthan	Rajasthan State Open School	2196	1882	4078	510	600	1110	23.22	31.88	27.22
8	Telangana	Telangana Open School Society, Hyderabad **	2493	1462	3955	395	310	705	15.84	21.20	17.83
9	West Bengal	West Bengal Council of Rabindra Open Schooling	406	311	717	37	50	87	9.11	16.08	12.13
	То	tal	28955	21777	50732	8141	6756	14897	28.12	31.02	29.36

[#] Exam not held for the year 2023

						RESULTS		Scheduled R SECONDA		INATION- 2	2023			
								85 - Open S						
							Nι	ımber of St	tudents					
Sl. No.	State	Name of the Board									Passe	d		
			1	Registered	I		Appeared			Annual		of Stude		Number sed with e marks
			Boys	Girls	Total	Boys	Girls	Total	Boys	Girls	Total	Boys	Girls	Total
1	Central	National Institute of Open Schooling	5068	4775	9843	5036	4742	9778	2423	2300	4723	48.11	48.50	48.30
2	Andhra Pradesh	Andhra Pradesh Open School Society	2668	1720	4388	2587	1651	4238	1453	1038	2491	56.17	62.87	58.78
3	Assam	Assam State Open School #												
4	Chhattisgarh	Chhattisgarh State Open School	7348	7732	15080	6349	6617	12966	4353	4661	9014	68.56	70.44	69.52
5	Madhya Pradesh	MP State Open School Education board, Bhopal	15079	15052	30131	15079	15052	30131	6573	6962	13535	43.59	46.25	44.92
6	Punjab	Open School Board, Punjab	0	1	1	0	1	1	0	1	1		100.00	100.00
7	Rajasthan	Rajasthan State Open School	3963	3240	7203	2993	2464	5457	1327	973	2300	44.34	39.49	42.15
8	Telangana	Telangana Open School Society, Hyderabad **	2342	1268	3610	2342	1268	3610	1075	606	1681	45.90	47.79	46.57
9	West Bengal	West Bengal Council of Rabindra Open Schooling	213	274	487	213	274	487	89	147	236	41.78	53.65	48.46
	То	tal	36681	34062	70743	34599	32069	66668	17293	16688	33981	49.98	52.04	50.97

Exam not held for the year 2023

					RESULT	S OF HIGHER	cheduled Trib SECONDARY 5 - Open Schoo	EXAMINATIO	DN- 2023		
						Nur	nber of Stude otal, Number	nts	Percentage	of Students _J	passed with
Sl. No.	State	Name of the Board	Total Num	iber of Stude	nts Passed	pas	60% & above	rks		marks	
			Boys	Girls	Total	Boys	Girls	Total	Boys	Girls	Total
1	Central	National Institute of Open Schooling	2423	2300	4723	1436	1388	2824	59.27	60.35	59.79
2	Andhra Pradesh	Andhra Pradesh Open School Society	1453	1038	2491	387	309	696	26.63	29.77	27.94
3	Assam	Assam State Open School #									
4	Chhattisgarh	Chhattisgarh State Open School	4353	4661	9014	1387	1471	2858	31.86	31.56	31.71
5	Madhya Pradesh	MP State Open School Education board, Bhopal	6573	6962	13535	565	1028	1593	8.60	14.77	11.77
6	Punjab	Open School Board, Punjab	0	1	1	0	1	1		100.00	100.00
7	Rajasthan	Rajasthan State Open School	1327	973	2300	232	223	455	17.48	22.92	19.78
8	Telangana	Telangana Open School Society, Hyderabad **	1075	606	1681	228	99	327	21.21	16.34	19.45
9	West Bengal	West Bengal Council of Rabindra Open Schooling	89	147	236	0	10	10	0.00	6.80	4.24
	То	tal	17293	16688	33981	4235	4529	8764	24.49	27.14	25.79

Exam not held for the year 2023

			T	able 43 - I	HIGHER S	SECONDA	ARY EXAM	INATION	RESULT	'S DURIN	IG 2013 ·	· 2023 (C	ENTRAL	/STATE	BOARI	OS)			
									Nu	mber of Stud	lents								
Year	Coverag e (No. of			All Cate	egories					Schedule	ed Caste					Schedule	d Tribe		
1 Cai	Boards)		Appeared			Passed			Appeared			Passed			Appeared			Passed	
		Boys	Girls	Total	Boys	Girls	Total	Boys	Girls	Total	Boys	Girls	Total	Boys	Girls	Total	Boys	Girls	Total
1	2	3	4	5	6	7	8	9	10	11	12	13	14	15	16	17	18	19	20
2013	34	75,26,390	59,81,636	1,35,12,266	57,18,974										2,66,194	5,78,737			
2014	34	79,32,354	64,44,520	1,43,76,874	61,12,192	54,60,867	1,15,73,059	12,82,949	10,54,549	23,39,062	9,27,913	8,49,262	17,77,948	4,82,540	4,22,862	9,06,629	3,28,723	3,14,744	6,44,023
2015	34	79,51,803	65,88,245	1,45,40,048	60,84,077	55,64,741	1,16,48,818	12,77,994	10,70,562	23,48,556	9,32,537	8,55,168	17,87,705	5,27,536	4,96,119	10,23,655	3,45,669	3,56,715	7,02,384
2016	41	82,08,808	67,50,127	1,49,58,935	60,96,443	55,50,770	1,16,47,213	13,39,325	11,10,733	24,50,058	9,45,954	8,64,119	18,10,073	5,31,727	4,58,484	9,90,211	3,48,344	3,27,269	6,75,613
2017	41	78,33,015	67,84,407	1,46,17,422	56,96,250	53,93,357	1,10,89,607	12,54,641	10,97,520	23,97,346	8,51,626	8,41,939	17,32,895	4,69,148	4,20,482	9,38,329	3,22,397	3,11,887	6,74,686
2018	41	77,81,980	66,75,415	1,48,17,647	57,44,727	55,54,812	1,12,99,539	12,67,085	11,06,939	24,34,041	8,57,886	8,44,555	17,40,653	4,62,575	4,26,278	9,54,071	3,22,458	3,21,682	6,82,742
2019	41	77,93,948	68,11,143	1,46,05,091	59,10,174	56,98,561	1,16,08,735	12,61,956	11,30,149	23,92,105	9,02,097	8,89,941	17,92,038	4,97,050	4,71,312	9,68,362	3,49,705	3,61,364	7,11,069
2020	41	77,87,885	68,80,181	1,46,68,066	61,75,952	5,952 $5,979,052$ $1,21,55,004$ $12,77,903$ $11,51,460$ $24,29,363$ $9,68,677$ $9,54,845$ $19,23,522$ $4,93,237$ $4,77,632$ $9,70,869$ $3,67,394$							3,84,068	7,51,462					
2021	41	78,93,479	70,84,951	1,49,78,430	75,56,759	69,00,018	00,018 $1,44,56,777$ $13,04,472$ $11,95,876$ $25,00,348$ $12,51,602$ $11,64,686$ $24,16,288$ $4,96,150$ $4,92,962$ $9,89,112$ $4,72,773$ $4,77$								4,77,034	9,49,807			
2022	41	74,45,355	68,83,952	1,43,29,307	62,90,956	61,74,679	1,24,65,635	12,20,571	11,47,093	23,67,664	9,79,242	9,85,317	19,64,559	4,38,451	4,48,840	8,87,291	3,58,777	3,84,036	7,42,813
2023	41	80,20,787	74,81,004	1,55,01,791	63,34,239	64,50,789	1,27,85,028	13,52,256	13,04,091	26,56,347	10,00,652	10,63,266	20,63,918	5,53,995	5,84,719	11,38,714	4,06,888	4,62,358	8,69,246

				Table 44	HIGHER	R SECONI	DARY EXA	MINATIO	N RESUI	TS DUR	ING 2013	3 - 2023	(OPEN S	CHOOL	BOARDS	5)			
									Nu	nber of Stud	ents								
Year	Coverag			All Cate	gories					Schedule	d Caste					Schedule	d Tribe		
rear	e (No. of Boards)		Appeared			Passed			Appeared			Passed			Appeared			Passed	
		Boys	Girls	Total	Boys	Girls	Total	Boys	Girls	Total	Boys	Girls	Total	Boys	Girls	Total	Boys	Girls	Total
1	2	3	4	5	6	7	8 9 10 11 12 13 14 15 16 17 18 200500 17040 20050 15060 1056							19	20				
2013	7	2,91,855	1,68,709	4,60,564	1,90,349	1,09,184	2,99,533	9,533 47,343 24,969 72,312 28,245 15,268 43,513 24,797 22,002 46,79							46,799	14,368	13,846	28,214	
2014	7	3,71,263	2,27,722	5,98,985	1,74,756	1,07,480	2,82,236	50,180	27,431	77,611	23,073	13,910	36,983	31,443	29,625	61,068	14,392	13,931	28,323
2015	7	2,35,315	1,51,108	3,86,423	1,42,123	96,883	2,39,006	34,060	20,599	54,659	21,268	14,015	35,283	22,595	19,896	42,491	15,025	13,343	28,368
2016	8	2,54,953	1,79,055	4,34,008	1,09,491	86,270	1,95,761	41,232	28,674	69,906	19,037	13,897	32,934	31,151	25,197	56,348	14,499	11,561	26,060
2017	8	4,43,827	2,47,693	6,91,520	1,75,640	1,13,067	2,88,707	60,203	34,995	95,198	24,724	16,826	41,550	39,633	36,253	75,886	18,686	18,277	36,963
2018	9	4,04,413	2,44,488	6,48,901	1,80,958	1,22,558	3,03,516	55,564	31,783	87,347	25,981	17,412	43,393	37,913	30,782	68,695	18,754	17,002	35,756
2019	9	4,29,244	2,71,298	7,00,542	1,93,721	1,21,938	3,15,659	54,173	32,324	86,497	33,643	17,037	50,680	37,785	35,152	72,937	17,672	16,835	34,507
2020	9	4,55,059	2,89,298	7,44,357	2,76,317	1,66,753	753 4,43,070 63,019 38,764 1,01,783 37,022 23,343 60,365 38,530 35,178 73,708 22,992							20,990	43,982				
2021	9	2,83,855	1,85,799	4,69,654	2,17,443	1,31,590	31,590 3,49,033 37,554 22,940 60,494 29,153 16,968 46,121 20,335 17,505 37,840 14,987							12,734	27,721				
2022	9	3,02,292	2,08,858	5,11,150	1,53,639	1,15,460	1,15,460 2,69,099 37,649 30,661 68,310 19,798 15,336 35,134 24,273 23,632 47,905 12,15						12,155	12,722	24,877				
2023	9	3,62,967	2,54,060	6,17,027	1,87,623	1,40,222	3,27,845	57,069	39,422	96,491	28,955	21,777	50,732	34,599	32,069	66,668	17,293	16,688	33,981

									Nu	mber of Stud	lents								
W	Coverag			All Cate	egories					Schedul	ed Caste					Schedule	d Tribe		
Year	e (No. of Boards)		Appeared			Passed			Appeared			Passed			Appeared			Passed	
		Boys	Girls	Total	Boys	Girls	Total	Boys	Girls	Total	Boys	Girls	Total	Boys	Girls	Total	Boys	Girls	Total
1	2	3	4	5	6	7	8	9	10	11	12	13	14	15	16	17	18	19	20
2013	41	78,18,245	61,50,345	1,39,72,830	59,09,323	50,81,414	1,09,93,639	12,29,369	9,66,974	21,96,343	8,83,754	7,53,544	16,37,298	4,94,733	3,93,975	8,88,708	3,26,911	2,80,040	6,06,951
2014	41	83,03,617	66,72,242	1,49,75,859	62,86,948	55,68,347	1,18,55,295	13,33,129	10,81,980	24,16,673	9,50,986	8,63,172	18,14,931	5,13,983	4,52,487	9,67,697	3,43,115	3,28,675	6,72,346
2015	41	81,87,118	67,39,353	1,49,26,471	62,26,200	56,61,624	1,18,87,824	13,12,054	10,91,161	24,03,215	9,53,805	8,69,183	18,22,988	5,50,131	5,16,015	10,66,146	3,60,694	3,70,058	7,30,752
2016	49	84,63,761	69,29,182	1,53,92,943	62,05,934	56,37,040	1,18,42,974	13,80,557	11,39,407	25,19,964	9,64,991	8,78,016	18,43,007	5,62,878	4,83,681	10,46,559	3,62,843	3,38,830	7,01,673
2017	49	82,76,842	70,32,100	1,53,08,942	58,71,890	55,06,424	1,13,78,314	13,14,844	11,32,515	24,92,544	8,76,350	8,58,765	17,74,445	5,08,781	4,56,735	10,14,215	3,41,083	3,30,164	7,11,649
2018	50	81,86,393	69,19,903	1,54,66,548	59,25,685	56,77,370	1,16,03,055	13,22,649	11,38,722	25,21,388	8,83,867	8,61,967	17,84,046	5,00,488	4,57,060	10,22,766	3,41,212	3,38,684	7,18,498
2019	50	82,23,192	70,82,441	1,53,05,633	61,03,895	58,20,499	1,19,24,394	13,16,129	11,62,473	24,78,602	9,35,740	9,06,978	18,42,718	5,34,835	5,06,464	10,41,299	3,67,377	3,78,199	7,45,576
2020	50	82,42,944	71,69,479	1,54,12,423	64,52,269	61,45,805	1,25,98,074	13,40,922	11,90,224	25,31,146	10,05,699	9,78,188	19,83,887	5,31,767	5,12,810	10,44,577	3,90,386	4,05,058	7,95,444
2021	50	81,77,334	72,70,750	1,54,48,084	77,74,202	70,31,608	1,48,05,810	13,42,026	12,18,816	25,60,842	12,80,755	11,81,654	24,62,409	5,16,485	5,10,467	10,26,952	4,87,760	4,89,768	9,77,528
2022	50	77,47,647	70,92,810	1,48,40,457	64,44,595	62,90,139	1,27,34,734	12,58,220	11,77,754	24,35,974	9,99,040	10,00,653	19,99,693	4,62,724	4,72,472	9,35,196	3,70,932	3,96,758	7,67,690
2023	50	83,83,754	77,35,064	1,61,18,818	65,21,862	65,91,011	1,31,12,873	14,09,325	13,43,513	27,52,838	10,29,607	10,85,043	21,14,650	5,88,594	6,16,788	12,05,382	4,24,181	4,79,046	9,03,227

Team of officers associated with the Publication
Shri Sanjay Kumar
Secretary
Shri Venkatramana R.Hegde
Deputy Director General
Shri Vikram Tanwar
Director
Ms. Ritu
Deputy Director
Shri Sagar Choudhary
Deputy Director
, ,
Shri Animeshi Kumar
Assistant Director
Ms. Chandertara Das
Senior Statistical Officer
Shri Santan Singh
Senior Statistical Officer
Shri Jagdish Kumar
Senior Statistical Officer
Comor Clatication Critical
Ms. Geetanjali
Senior Statistical Officer
Schlor Statistical Officer
Mr. Vinay Kumar
Junior Statistical Officer
Junior Statistical Officer
Mr. Gauray Kumar Meena
Junior Statistical Officer
Juriior Statistical Officer