Auditors' Report

We have audited the attached Balance Sheet of "Tamilnadu State Mission of Education For All ", Chennai – 600 006, the implementing agency of SarvaShikshaAbhiyan (SSA), and Kasturba Gandhi BalikaVidyalaya (KGBV) in the State of Tamilnadu as at 31st March 2017, the Income and Expenditure Account and the Receipts and Payments Account for the year ended on that date annexed thereto and a summary of significant accounting policies and other explanatory information.

CHARTERED ACCOUNTANTS

These financial statements comprise the returns of State Project Office and 2 Districts audited by us and 28 Districts audited by other auditors. The 30 districts have 45,586 School Management Committees out of which 250 Committees were audited by us and 3,093 Committees were audited by other auditors.

The selection of School Management Committees for Audit was made in accordance with the rules prescribed by the Ministry of Human Resources Development, Government of India.

Management's Responsibility for the Financial Statements

The Management of the Auditee is responsible for the preparation and presentation of these standalone financial statements that give a true and fair view of the financial position, financial performance and cash flows of the Auditee in accordance with the accounting principles generally accepted in India. This responsibility also includes maintenance of adequate accounting records in accordance generally accepted principles and practices, for safeguarding the assets and for preventing and detecting frauds and other irregularities; selection and application of appropriate accounting policies; making judgments and estimates that are reasonable and prudent; and design, implementation and maintenance of adequate internal financial controls, that were operating effectively for ensuring the accuracy and completeness of the accounting records, relevant to the preparation and presentation of the financial statements that give a true and fair view and are free from material misstatement, whether due to fraud or error.

Auditors' Responsibility

Our responsibility is to express an opinion on these financial statements based on our audit. We conducted our audit in accordance with the Standards on Auditing issued by the Institute of Chartered Accountants of India. Those Standards require that we comply with ethical requirements and plan and perform the audit to obtain reasonable assurance about whether the financial statements are free from material misstatement.

An audit involves performing procedures to obtain audit evidence about the amounts and the disclosures in the financial statements. The procedures selected depend on the auditor's judgment, including the assessment of the risks of material misstatement of the financial statements, whether due to fraud or error.



In making those risk assessments, the auditor considers internal control relevant to the preparation and fair presentation of the financial statements in order to design audit procedures that are appropriate in the circumstances, but not for the purpose of expressing an opinion on the effectiveness of internal control system. An audit also includes evaluating the appropriateness of the accounting policies used and the reasonableness of the accounting estimates made by the Management, as well as evaluating the overall presentation of the financial statements.

We believe that the audit evidence we have obtained is sufficient and appropriate to provide a basis for our audit opinion.

<u>M</u>e report that:

- a) We have sought and obtained all the information and explanations which to W (b) We have sought and obtained all the information and explanations which to
- audit. b) The accompanying financial statements dealt with by this report have been drawn up in accordance with law
- c) The accompanying financial statements dealt with by this report have been drawn up in accordance with the Department of Elementary Education and Procurement brought out by the Department of Elementary Education and
- Literacy, Ministry of Human Resource Development, Government of India. d) The accompanying financial statements dealt with by this report are in
- agreement with the books account maintained by the Society. e) The accompanying financial statements dealt with by this report comply with such accounting policies and procedures prescribed in the Manual on Financial Management and Procurement brought out by the Department of Financial Management and Literacy, Ministry of Human Resource
- Development, Government of India. f) We have sought and obtained all the information and explanations relating to the audit observation of the preceding years and have perused the action taken reports along with appropriate evidences. On the basis of our taken reports along with appropriate evidences. On the basis of our
- neutleation we are attaching a summary below:

	ONT VA	by
No.of queries ratified		
as Resolved		
No. of Queries taken for future guidance-treated	<u> </u>	
No. of Queries Resolved	. 01	
Total No. of Audit Queries	81	
Financial Year	91-9102 93 80-7002	



CHARTERED ACCOUNTANTS

VENKAT & RANGAA

ii)

iii)

No.of Queries Un Resolv	ed. (Trichy BRS, 6
Thiruvallur, Villupuram,	Kanyakumari,
Cuddalore and Chennai(ABL	cards sale)
	-1

- g) In our opinion and to the best of our information and explanations given to us the said accounts read together with the Notes on Accounts thereon give a true and fair view in conformity with the accounting principles followed by the Society.
 - i) In the case of the Balance Sheet, the State of affairs of the Society as at 31st March 2017.
 - In case of the Income and Expenditure Account, the excess of Expenditorer
 - In the case of the Receipts and Payments Account, of the Receipts and Payments for the year ended 31st March 2017.

For Venkat and Rangaa Chartered Accountants FRN 004597

٧NA r Nagar Chennai - 17 FRN : 004597\$ /ed A S.Manisekaran

S.Manisekaran Partner M.No - 026400

Place:Chennai Date: 25th October, 2017 VENKAT & RANGAA


TAMIL NADU STATE MISSION OF EDUCATION FOR ALL

Name of the District:

Notes on Accounts for the year ended 31st March 2017

About SSA:

- a) The Society "Tamil Nadu State Mission of Education for All" is a RegisteredSociety which has been registered under the "Tamil Nadu Societies Registration Act 1975" on 04.03.1994 as per Registration No. 76 of 1994. The Society is approved by the Government of Tamil Nadu.
- b) The Society's main object is to attain Universal Elementary Education (UEE) in the State of Tamil Nadu in a mission mode.
- c) The activities of SSA include:
- (i) preparatory activities for micro-planning, household surveys, studies, community mobilization, school-based activities, office equipment, training and orientation at all levels.
- (ii) appointment of teachers,
- (iii) opening of new primary and alternative schooling facility like RBC's and NRBC's,
- (iv) opening of upper primary schools
- (v) constructing additional classrooms, schools and other facilities
- (vi) Distribution of free textbooks (Brailee books to children's under Inclusive Education),
- (vii) maintenance and repair of school buildings
- (viii) Teaching &Learning Equipment for primary schools and for new upper primary schools,
- (ix) Grants to enable maintenance of equipments, training of teachers, improvement of teaching aids and educating grass roots of the importance of education
- (x) Creation of a State Level facility for Education Management and training of Personnel,
- (xi) training of community leaders,
- (xii) provision for children with special needs,
- (xiii) Research, Evaluation, Monitoring & Supervision,
- (xiv) learning enhancement programme (LEP)



CHARTERED ACCOUNTANTS

oa here

VENKAT & RANGAA

(xv) innovative activity for girl's education, early childhood care & education, interventions for children belonging to SC/ST, minority community, deprived children in urban areas and computer education specially for upper primary level
 (xvi) interventions for out of school children

- d) The Society's Policy Implementation in the State is directed by the State Level Executive Committee and the operations are executed by the State Project Directorate through District Level Committees.
- e) The Society's operational hierarchy flows down from State Project Directorate (SPD) to District Project Offices (DPO), Block Resource Centers (BRC) and School Management Committee (SMC).
- f) For implementing the schemes, funds are shared between the Government of India and the Government of Tamil Nadu in the ratio of 60-40 on the Net Outlay.
- g) Schemes have been drawn up under the banners of Kasturba Gandhi BalikaVidyalaya, (KGBV) for specific objects which are aligned with the overall objectives of the SSA. The accounts of these schemes are maintained separately and annexed to the financials of SSA.

2. Significant Accounting Policies

- a) The society adopts double entry system of book keeping, recognizing income and expenditure on accrual basis. The Statements are prepared on going concern basis.
- b) Grants received at SPO are treated as income in the year of approval. Fund transfer between SPO, DPO and BRC's are accounted as branch and divisions.
- c) Amount received during the year against un-spent advances and stale cheque reversals are treated as income in the year of receipt/reversal.
- d) Assets procured for the use is DPO/BRC has been capitalized. No Depreciation is provided on Fixed Assets. Assets acquired or created for use by beneficiaries are treated as Grants and stated under appropriate heads.
- e) The funds disbursed through SMC for creation of Infrastructure facilities in schools are initially treated as Advances. These Advances are written off as Civil Grants on completion of intended works.
- f) The objects of the Society are implemented in various ways such as opening and up-gradation of schools, provision of residential facilities, creation of infrastructure facilities in schools, procurement of assets, provision of educational aids, provision of facilities to out of school children and disabled children, Community Mobilisation, Teacher Training and Research, activities of

VENKAT & RANGAA

- The financial outlay for implementation of various objectives of SSA are categorized as- Activity Related Expenditure and Grants.
- g) Activity related expenditure are planned, their values budgeted and incurred by payment to supplier or service provider. These expenditures are recognized on mercantile basis.
- h) Grants are pre-fixed amounts disbursed to the beneficiaries for specific expenses that align with objectives of SSA. The Grants are treated as expenditure the year of disbursement.
- i) The amount disbursed by Government of Tamil Nadu towards Teachers' Salary, over and above the amounts incurred by the State Unit are charged to Income & Expenditure and reflected as a committed Liability to Government of Tamil Nadu as at the date of Balance Sheet.

3. Notes on Accounts for the year ended 31.3.2017

1. Fixed Assets purchased for the use of district implementing unit and in control hasbeen capitalized in the books of the Society. The fixed assets created out the scheme fund but being intended for the use of beneficiaries like Computers, TLM Equipments, Assistive devices and School Buildings etc., has not been capitalized as the items were not under the control of the society. However, the assets created have been included in the fixed assets register and use by beneficiaries has been regularly monitored.

Nature of Advance	Year	Amount in Rs.	Total Rs.
Capital Advances	2014-15	. 21,45,800	
for Civil Works	2015-16	2,54,800	0 02 14 960
(Capital Head).	2016-17	2,69,14,260	2,93,14,860
Other Advances	2014-15	<u>``</u> ```	
(General Head)	2015-16	3,25,000	1,31,10,953
	2016-17	1,27,85,953	
Total	• •		4,24,25,813

2. Advances comprise of :



.

VENKAT & RANGAA

The amounts shown as advances comprise of **Rs.4,24,25,813/**-for which Utilisation Certificates have not been received and hence not charged to Income & Expenditure Account of the year 2016-17.

For Venkat and Rangaa Chartered Accountants FRN 004597 D R nnai 00459 tered S.Manisekaran

Partner M.No - 026400

Place:Chennai Date: 25thOctober, 2017

Date: 25thOctober, 2017

.

Format - A Utilization Certificate in respect of Grant - in Aid released to SSA, Tamilnadu during the year 2016-17 for Implementation of SSA/KGBV in the State of Tamilnadu

Utilization Certificate for the year ended 31.3.2017

ime of	the State : Tamilnadu		(Amo	
S.No	Particulars	SSA	KGBV	Total
1 Opening Balance including NPEGEL		,		
A	Cash at Bank	109566795	23567830	13313462
 , a	Grants in Aid General			
b.	Fund in Transit			
	Sub Total (A) Opening Balance	109566795	23567830	13313462
2	Funds received from Government of India (MHRD)	8096631540	114498000	821112954
3	Funds received from Government of Tamilnadu	5397754360	76332000	54740863
4	Bank Interest	58264275	2674091	609383
5	Miscellaneous Income	53957065	96212	540532
6	Unadjusted Loans and Advances of Previous Years	18713733	o	187137
	Sub Total (B)	13625320973	193600303	138189212
	Grand Total (A + B)	13734887768	217168133	139520559
7	Less Amount			
A	Actual Expenditure during the Year 2016-17	13650304705	198724495	138490292
В.	Outstanding advances as on	42425813	0	42425
	Total (A+B)	13692730518	198724495	13891455
8	Unspent Balance as on 31 st March 2017	42157250	18443638	60600
9	Grand Total	42157250	18443638	60600

Certified that out of Government of India share of Rs.821,11,29,540/- (Rupees Eight Hundered Twenty One Crores Eleven Lakhs Twenty Nine Thousands Five Hundred and Forty Only) of grants-in-aid sanctioned during the year 2016-2017 in favour of the State Project Director, Tamilnadu State Mission of Education For All, Sarva Shiksha Abhiyan by the Ministry of Human Resource Development, Department of Elementary Education and Literacy, New Delhi and Government of Tamilnadu Share of Rs.547,40,86,360/- (Rupees Five Hundred Forty Seven Crore Forty Lakhs Eighty Six Thousand Three Hundred and Sixty Only) along with the unspent Opening Balance of Rs.13,31,34,625/- (Rupees Thirteen Crore Thirty One Lakh Thirty Four Thousand Six Hundred and Twenty Five Only) and Rs. 6,09,38,366/- (Rupees Six Crore Nine Lakh Thirty Eight Thousand Three Hundred and Sixty Six Only) on account of Interest and Rs. 5,40,53,277/- (Rupees Five Crore Forty Lakhs Fifty Three Thousand Two Hundred and Seventy seven Only) on account of Miscellaneous Income earned during the period, and Rs. 1,87,13,733/- (Rupees One Crore Eighty Seven Lakh Thirteen Thousand Seven Hundred and Thirty Three Only) released to sub districts as advance of the previous year, totaling to Rs. 1395,20,55,901/- (Rupees One Thousand Three Hundred and Ninety Five Crore Twenty Lakh Fifty Five Thousand Nine Hundred and One Only), a sum of Rs.1384,90,29,200/- (Rupees One Thousand Three Hundred and Eighty Four Crore Ninety Lakh Twenty Nine Thousand and Two Hundred Only) has been utilized for the purpose for which it was sanctioned.

It is also certified that an amount of Rs.4,24,25,813/- (Rupees Four Crore Twenty Four Lakh Twenty Five Thousand Eight Hundred and Thirteen Only) released to sub districts as advance for which accounts are yet to be received from the implementing units/ agencies, as per details enclosed, which has been allowed to be carried forward will be watched and adjusted during the next year 2017-2018 and a sum of Rs. 6,06,00,888/- (Rupees Six Crore Six Lakh and Eight Hundred and Eighty Eight Only) remaining unutilized at the end of the year is lying as closing cash and Bank balance at the end of the year will be adjusted towards the grants-in aid payable during the next financial year 2017-18.

<u>.</u>

Certified that I have satisfied myself that the conditions on which the grants-in-aid was sanctioned have been fully fulfilled and that I have exercised the following checks to see that the money was actually utilized for the purpose for which it was sanctioned.

Kind of checks exercised

- 1. Audited Statement of Accounts
- 2. Utilization Certificates

3. Progress Report

۲۵۲ ×۱ STATE PROJECT DIRECTOR ۱)/۱⊌

Chairman Principal Secretary School Education Department

Auditors Certificate

We have verified the funds utilized as per the above statement with the books of accounts and records produced before us for our verification and found the same has been drawn in accordance therewith.

Place : Chennai Date : 25.10.17

For Venkat & Rangaa **Chartered Accountants** FRN 004597 Partner M.No.026400

Format - B

Itilization Certificate in respect of Grant - in Aid released to SSA, Tamilnadu during the year 2016-17 for Implementation of SSA/ KGBV in the State of Tamilnadu Utilization Certificate for the year ended 31.3.2017

Jame	of the State : Tamilnadu	T	(A)	mount in Rupees)	
s.	Particulars	Particulars SSA		Total	
No.	· / · · · · · · · · · · · · · · · · · ·				
1	Opening Balance including NPEGEL				
A	Cash at Bank	103973538	23567830	127541368	
	Sub Total (A) Opening Balance	103973538	23567830	127541368	
2	Funds received from Government of India (MHRD)	7872346540	114498000	7986844540	
a.	Grants in Aid General		· .		
3	Funds received from Government of Tamilnadu	5392754360	76332000	5469086360	
4	Bank Interest	58264275	2674091	60938366	
5	Miscellaneous Income	53957065	96212	54053277	
6	Unadjusted Loans and Advances of Previous Years	15376733	0	15376733	
	· Sub Total (B)	13392698973	193600303	13586299276	
	Grand Total (A + B)	13496672511	217168133	13713840644	
7	Less Amount	·····		,	
A	Actual Expenditure during the Year 2016-17	13445794244	198724495	13644518739	
В	Outstanding advances as on 31st March 2017	13110953	0	. 13110953	
	Total (A+ B)	13458905197	198724495	13657629692	
8	Unspent Balance as on 31 st March 2017	37767314	18443638	56210952	
9	Grand Total	37767314	18443638	56210952	
				· ·	

General Head

Certified that out of Government of India share of Rs.798,68,44,540/- (Rupees Seven Hundred Ninety Eight Crore Sixty Eight Lakh Forty Four Thousand Five Hundred and Forty Only) of grants-in-aid sanctioned during the year 2016-2017 in favour of the State Project Director, Tamilnadu State Mission of Education For All, Sarva Shiksha Abhiyan by the Ministry of Human Resource Development, Department of Elementary Education and Literacy, New Delhi and Government of Tamilnadu Share of Rs.546,90,86,360/- (Rupees Five Hundred Forty Six Crore Ninety Lakh Eighty Six Thousand Three Hundred and Sixty Only) along with the unspent Opening Balance of Rs. 12,75,41,368/- (Rupees Twelve Crore Seventy Five Lakh Forty One Thousand Three Hundred and Sixty Eight Only) and Rs. 6,09,38,366/- (Rupees Six Crore Nine Lakh Thirty Eight Thousand Three Hundred and Sixty Six Only) on account of Interest and Rs. 5,40,53,277/- (Rupees Five Crore Forty Lakh Fifty Three Thousand Two Hundred and Seventy Seven Only) on account of Miscellaneous Income earned during the period, and Rs. 1,53,76,733/- (Rupees One Crore Fifty Three Lakh Seventy Six Thousand Seven Hundred and Thirty Three Only) released to sub districts as advance of the previous year, totaling to Rs. 1371,38,40,644/- (Rupees One Thousand Three Hundred Seventy One Crore Thirty Eight Lakh Forty Thousand Six Hundred and Forty Four Only), a sum of Rs. 1364,45,18,739/- (Rupees One Thousand Three Hundred' Sixty Four Crore Forty Five Lakh Eighteen Thousand Seven Hundred and Thirty Nine Only) has been utilized for the purpose for which it was sanctioned.

It is also certified that Under General Head an amount of Rs. 1,31,10,953/- (Rupees One Crore Thirty One Lakh Ten Thousand Nine Hundred and Fifty Three Only) released to sub districts as advance for which accounts are yet to be received from the implementing units/ agencies, as per details enclosed, which has been allowed to be carried forward will be watched and adjusted during the next year 2017-2018 and a sum of Rs.5,62,10,952/- (Rupees Five Crore Sixty Two Lakh Ten Thousand Nine Hundred and Fifty Two Only) lying as closing cash and Bank balance at the end of the year will be adjusted towards the grants-in aid payable during the next financial year 2017-18. Certified that I have satisfied myself that the conditions on which the grants-in-aid was sanctioned have been fully fulfilled and that I have exercised the following checks to see that the money was actually utilized for the purpose for which it was sanctioned.

Kind of checks exercised

- 1. Audited Statement of Accounts
- 2. Utilization Cértificates
- 3. Progress Report

.

くのメン STATE PROJECT DIRECTOR 2/16

Chairman **Principal Secretary School Education Department**

23

Auditors Certificate

We have verified the funds utilized as per the above statement with the books of accounts and records produced before us for our verification and found the same has been drawn in accordance therewith.

Place : Chennai Date : 25.10.17

For Venkat & Rangaa **Chartered Accounta** TRN 00459 Partner tered M.No.026400

Format - C lization Certificate in respect of Grant - in Aid released to SSA, Tamilnadu during the year 2016-17 for Implementation of SSA/KGBV in the State of Tamilnadu Utilization Certificate for the year ended 31.3.2017

Capital Head

ì

ie of	the State : Tamilnadu	(Amount in Rupees)		
No	Particulars	SSA	KGBV	Total
 1	Opening Balance			
A .	Cash at Bank	5593257		5593257
	Sub Total (A) Opening Balance	5593257		5593257
2	Funds received from Government of India (MHRD)	224285000		224285000
a.	Grants in Aid General			
ġ.	Funds received from Government of Tamilnadu	5000000		5000000
4	Bank Interest	0		0
5	Miscellaneous Income	0		0
6 [.]	Unadjusted Loans and Advances of Previous Years	3337000		3337000
	Sub Total (B)	232622000		232622000
	Grand Total (A + B)	238215257		238215257
7	Less Amount			0
A	Actual Expenditure during the Year 2016-17	204510461		204510461
в	Outstanding advances as on 31st March 2017	29314860		29314860
	Total (A+ B)	233825321		233825321
8	Unspent Balance as on 31st March 2017	4389936		4389936
<u></u> 9	Grand Total	4389936		4389936

Certified that out of Government of India share of Rs.22,42,85,000/- (Rupees Twenty Two Crore Forty Two Lakh and Eighty Five Thousand Only) of grants-in-aid sanctioned during the year 2016–2017 in favour of the State Project Director, Tamilnadu State Mission of Education For All, Sarva Shiksha Abhiyan by the Ministry of Human Resource Development, Department of Elementary Education and Literacy, New Delhi and Government of Tamilnadu Share of Rs. 50,00,000/- (Rupees Fifty Lakh Only) along with the unspent Opening Balance of Rs.55,93,257/- (Rupees Fifty Five Lakh Ninety Three Thousand Two Hundred and Fifty Seven Only) and Rs.33,37,000/- (Rupees Thirty Three Lakh Thirty Seven Thousand Only) released to sub districts as advance of the previous year, totaling to Rs.23,82,15,257/- (Rupees Twenty Three Crore Eighty Two Lakh Fifteen Thousand Two Hundred and Fifty Seven Only), a sum of Rs. 20,45,10,461/- (Rupees Twenty Crore Forty Five Lakh Ten Thousand Four Hundred and Sixty One Only) has been utilized for the purpose for which it was sanctioned.

It is also certified that Under Capital Head an amount of Rs. 2,93,14,860/- (Rupees Two Crore Ninety Three Lakh Fourteen Thousand Eight Hundred and Sixty Only) released to sub districts as advance for which accounts are yet to be received from the implementing units/ agencies, as per details enclosed, which has been allowed to be carried forward will be watched and adjusted during the next year 2017-2018 and a sum of Rs.43,89,936/- (Rupees Forty Three Lakh Eighty Nine Thousand Nine Hundred and Thirty Six Only) lying as closing cash and Bank balance at the end of the year will be adjusted towards the grants-in aid payable during the next financial year 2017-18. Certified that I have satisfied myself that the conditions on which the grants-in-aid was sanctioned have been fully fulfilled and that I have exercised the following checks to see that the money was actually utilized for the purpose for which it was sanctioned.

. Kind of checks exercised

Audited Statement of Accounts

3110

2. Utilization Certificates

3. Progress Report

MGX1

STATE PROJECT DIRECTOR

Chairman Principal Secretary School Education Department 3)3

Auditors Certificate

We have verified the funds utilized as per the above statement with the books of accounts and records produced before us for our verification and found the same has been drawn in accordance therewith.

Place : Chennai Date : 25.10.17

For Venkat & Rangaa Chartened Accountants RN 004 vlanisekar Partner M.No.026400



.1


٠Ì

TAMILNADU STATE MISSION OF EDUCATION FOR ALL SARVA SHIKSHA ABHIYAN

TAMILNADU

CONSOLIDATED AUDITED ANNUAL ACCOUNTS FOR THE YEAR 2016-17





STATE PROJECT DIRECTORATE DPI Campus, College Road Chennai-600 006



TAMILNADU STATE MISSION OF EDUCATION FOR ALL SARVA SHIKSHA ABHIYAN TAMILNADU Balance Sheet as at 31st March 2017

Amoun in Rs.

	SSA		Amoun in Rs.
ources of Funds	<u></u>	KGBV	TOTAL
apital Fund			
pening Balance	-8,743,685,354.55	23,614,815.15	-8,720,070,539.40
xcess of Income over Expenditure	-9,818,404,779.73	-5,124,192.42	-9,823,528,972.15
Total	-18,562,090,134.28	18,490,622.73	-18,543,599,511.55
committed Laiblity for the year 2014-15	1,639,971,600.00	0.00	1,639,971,600.00
Committed Laiblity for the year 2015-16	8,054,801,600.00	0.00	8,054,801,600.00
Committed Laiblity for the year 2016-17	9,790,421,468.00	- 0.00	9,790,421,468.00
Grand Total	923,104,533.72	18490622.73	. 941,595,156.45
Application of Funds	,		
Fixed Assets	838,521,470.58	46,984.00	838,568,454.58
Current Assets, Loans & Advances			
Current Assets		· · · · · · · · · · · · · · · · · · ·	
Cash and D.D. on Hand	25,419.00	161,340.07	186,759.07
Cash at Bank	42,094,831.14	18,282,298.66	60,377,129.80
EB Deposit	. 0.00		0.00
Cheques in Hand	37,000.00		37,000.00
	0.00	,	0.00
oans and Advances	42,425,813.00	0.00	42,425,813.00
[otal	84,583,063.14	18,443,638.73	103,026,701.87
ess: Current Liabilities	0.00		— ·
Net Current Assets	84,583,063.14	18,443,638.73	103,026,701.87
Grand Total	923,104,533.72	18,490,622.73	941,595,156.45

As per our report of even date annexed, For Venkat & Rangaa Chartered Accountants ND RANG FRN 004597S Place: Chennai Date :25.10.2017 S.Manisekaran Partner M.No.026400

For TAMILNADU STATE MISSION OF EDUCATION FOR ALL

5×1 State Project Director 4116

TAMILNADU STATE MISSION OF EDUCATION TOTALE SARVA SHIKSHA ABHIYAN

TAMILNADU

come and Expenditure Account for the year ended 31st March, 2017

Income and Expenditure Acco	Amount in Ks				
-	SSA	KGBV	TOTAL		
e Received from Government o f India	8,096,631,540.00	114,498,000.00	8,211,129,540.00		
Received from Government of Tamilnadu	5,397,754,360.00	76,332,000.00	5,474,086,360.00		
Received from Government of Formation	14,781,268.12		14,781,268.12		
L Opening Balance Merger	58,264,275.27	2,674,090.83	60,938,366.10		
from Bank Receipts including Stale Cheques	53,957,065.01	96,211.37	54,053,276.38		
ed	13,621,388,508.40	193,600,302.20	13,814,988,810.60		
nditure			4.000.000.00		
to Education	1,862,000.00		1,862,000.00		
ential School	26,472,260.00		26,472,260.00		
port/Escort facility	49,230,079.00		49,230,079.00		
al Training	170,395,488.50		170,395,488.50		
	1,471,200.00		1,471,200.00		
ext Book ing Learning Equipments	1,029,754.00		1,029,754.00		
	7,152,499,163.00)	7,152,499,163.00		
ers Salary	9,790,421,468.00		9,790,421,468.00		
nitted Laiblity for the year 2016-17	1,030,655,497.04		1,030,655,497.04		
ime Instructors Salary	232,075,453.00		232,075,453.00		
ners Training	1,228,939,602.3		1,228,939,602.35		
Resource Centre	1,808,329,304.50		1,808,329,304.50		
er Resource Centre	133,440,635.0		133,440,635.00		
puter Aided Education in UPS	0.0		0.00		
hers Grant	301,970,000.0		301,970,000.00		
ol Grant	8,829,037.0		8,829,037.00		
arch & Evaluation	274,428,480.0		274,428,480.00		
tenance Grant	339,533,483.7		339,533,483.7		
ventions for CWSN			54,607,384.0		
vative Activities	54,607,384.0		34,966,729.0		
Training	34,966,729.0		204,510,461.0		
Works	204,510,461.0		323,483,232.9		
agement	323,483,232.		230,525,123.0		
ning Enhancement Programme	230,525,123.0		40,117,453.0		
munity Mobilization	40,117,453.	190,850,627.6			
		7,873,867.0			
- Recurring Expenditure		1,010,001.0	0.0		
	23,439,793,288	.13 198,724,494.6			
al ess of Income over Expenditure	-9,818,404,779		-9,823,528,972.		

As per our report of even date annexed,

ce : Chennai e :25.10.2017

Ţ.

For Venkat & Rangaa ND R Chartered Accountants T. Nagar Chennal - 17 FRN : 0045975 FRN 004597S ev 00005 nisekaran Partnér Tered P M.No.026400

For TAMILNADU STATE MISSION OF EDUCATION FOR ALL

W BXI State Project Director

TAMILNADU STATE MISSION OF EDUCATION FOR ALL SARVA SHIKSHA ABHIYAN

TAMILNADU

Receipts and Payments Account for the year ended 31st March 2017

	SSA	KGBV	Amount in Rs. TOTAL
			TOTAL
and D.D. on Hand			
0 0	8,780.00	·	8,780.00
· · ·	1,239,771.78		1,239,771.78
	93,116.50	150,752.50	243,869.00
at Bank			0.00
	12,188,782.01	10,903,052.00	23,091,834.01
	94,180,733.77	4,407,240.85	98,587,974.62
	1,855,610.65	8,106,785.80	9,962,396.45
les in Transit	0.00		0.00
	109,566,794.71	23,567,831.15	133,134,625.86
pts			0.00
s Received from Government of India	8,096,631,540.00	114,498,000.00	8,211,129,540.00
s Received from Government of Tamilnadu	5,397,754,360.00	76,332,000.00	5,474,086,360.00
inanance Commision Award	0.00		0.00
ces Returned	1,490,077.28	0.00	1,490,077.28
Interest	58,264,275.27	2,674,090.83	60,938,366.10
Receipts including Stale Cheques Reversed	53,957,065.01	96,211.37	54,053,276.38
GEL/KGBV Closing Balance Received	0.00		0.00
	13,608,097,317.56	193,600,302.20	13,801,697,619.76
d Total	13,717,664,112.27	217,168,133.35	13,934,832,245.62
ents			
at to Education	1,862,000.00		1,862,000.00
dential School	26,472,260.00		26,472,260.00
isport/Escort facility	37,762,936.00		37,762,936.00
cial Training	181,288,731.50		181,288,731.50
Text Book	1,471,200.00		1,471,200.00
ching Learning Equipments	1,029,754.00		1,029,754.00
chers Salary	7,152,499,143.00	•	7,152,499,143.00
time Instructors Salary	1,030,703,350.04		1,030,703,350.04
chers Training	194,713,436.00	·	194,713,436.00
ck Resource Centre	1,210,302,017.35	. In riving N	1,210,302,017.35
ster Resource Centre	1,868,366,297.50	<u> </u>	1,868,366,297.50
nputer Aided Education in UPS	130,288,119.00		130,288,119.00
chers Grant	-0.00	·	0.00

TAMILNADU STATE MISSION OF EDUCATION FOR ALL SARVA SHIKSHA ABHIYAN

TAMILNADU

Receipts and Payments Account for the year ended 31st March 2017

······································			Amount in Rs.
	SSA	KGBV	TOTAL
School Grant	301,963,000.00		301,963,000.00
Research & Evaluation	8,829,037.00		8,829,037.00
Maintenance Grant	274,418,480.00		274,418,480.00
Interventions for CWSN /	338,602,154.75		338,602,154.75
Innovative Activities	54,602,384.00		54,602,384.00
SMC Training	34,966,729.00		34,966,729.00
Civil Works	230,488,321.00		230,488,321.00
Management	324,234,935.99		324,234,935.99
Learning Enhancement Programme	230,525,123.00		230,525,123.00
Community Mobilization	40,117,453.00	190,850,627.62	230,968,080.62
KGBV Non Recurring		7,873,867.00	7,873,867.00
KGBV amount Return to SPO		- 0.00	. 0.00
			. 0.00
			0.00
Total	13,675,506,862.13	198,724,494.62	13,874,231,356.75
Closing Balance			0.00
Cash and D.D. on Hand			0.00
At SPO	5,100.00		5,100.00
Cheques In Hand	0.00		0.00
At DPO	8,886.00		8,886.00
At BRC	16,533.00	161,340.07	177,873.07
Cash at Bank			· 0.0 0
SPO	15,104,212.58	697125.00	15,801,337.58
DPO	25,149,520.33	7323746.75	32,473,267.08
ALSSA / KGBV	1,835,998.23	10,261,426.91	12,097,425.14
Cheques in Transit	37,000.00		37,000.00
Total	42,157,250.14	18,443,638.73	60,600,888.87
Grand Total	13,717,664,112.27	217,168,133.35	13,934,832,245.62

As per our report of even date annexed,

For Venkat & Rangaa ND R **Chaytered Accountants** T. Nagar Chennal 17 (FRN: 0045975) RN 004697S त्वा Parther M.No.026400 ered F

Place: Chennai Date :25.10.2017

For TAMILNADU STATE MISSION OF EDUCATION FOR ALL

ちのき State Project Director 6/16

general

1.

This is followed record : prescri

> Place: Date:

CHARTERED ACCOUNTANTS

Procurement Certificate

Amount in Rs.
101AL
301,963,000.00
8,829,037.00
274,418,480.00
338,602,154.75
54,602,384.00
34,966,729.00
230,488,321.00
324,234,935.99
230,525,123.00
230,968,080.62
7,873,867.00
0.00
0.00
0.00
3,874,231,356.75
0.00
0.00
5,100.00
0.00
8,886.00
177,873.07
0.00
15,801,337.58
32,473,267.08
12,097,425.14
37,000.00
60,600,888.87
334,832,245.62
-

MISSION OF

ctor 6|16 This is to Certify that, we have gone through the procurement procedure followed by the State Project Directorate, SSA Chennai, and based on the audit record for the year 2016 – 17, we are satisfied that the procurement procedure prescribed in the Manual on Financial Management and Procurement has been generally followed, except the following:

S.No.	Details Deviations Amount Involved (Decla Procurement)										Mis
1.	Nil	Nil		Nil	-						
·		• .	_	. ,							
• • •			· · · · ·	For Venkat and Rang	aa						
	•	• •	• • •	Chartered Accountar	nts .						
		~	• •	FRN 004597	2						
		•	· · · · · ·	The selfs	Chennal Chennal FRN:0045975						
Place:C	hennai		ے ۱	Jean al	Chenno0459						
	5 th October, 201	7	••••		Chan AC						
					Chartered AC						
	· ·		e .	S.Manisekarar Partner	1 .						
•			•	M.No - 026400	Ċ						
•	•		-	н. Н	· -						
			· · · ·								
	۰		· · · ·		•						
· · · ·	· · · · ·	•									
	· · · (Ne aya							
			ند سب ییں ۰ ۰ ۰	1							
		•		24 							
÷ •		4. 14.	•								
1	۰			· · ·	· · · ·						
د. تو ^{ریس} تم											
		· · · · · · ·	•								
		•	•		-						
、 (19) (19)			•••	• • •							
		· · ·									
		· · · ·									
		4	Х	•							
					• •						

Consolidated Annual Financial Statement 2016-2017

Audited FMR for the year 2016-2017

Audite	d FMR for the year 2016-2017		
Tamilnadu	SSA	KGBV	Total
s & Application		·	·
g.Balance		<u>`</u>	
t Bank	1095.668	235.678	1331.346
tal	1095.668	235.678	1331.346
and Advances to sub districts as on	. 187.137	0.000	187.137
2016 For the Year Ended 31.03.2016	1282.805	235.678	1518.483
			0.000
(Receipt) received from Government of India	80966.315	1144.980	82111.295
received from State Government	53977.543	763.320	54740.863
inance Commission Award	0.000	0.000	0.000
	582.643	26.741	609.384
nterest	539.571	0.962	540.533
Receipts	136066.072	1936.003	138002.075
otal	137348.877	2171.681	139520.558
Total	Approved AWP&B including		
SSA - Application (Expenditure)	Spill over		
to Education	18.620	18.620	0.000
ntial School	364.880	264.723	100.157
bort/Escort facility	388.380	387.301	1.079
1 Training	2100.550		396.595
ext Book	16.909	14.712	2.197
ing Learning Equipments	10.300	10.298	0.002
ers Salary	169430.251	71524.992	97905.259
me Instructors Salary	14016.156	10306.555	3709.601
ers Training	2249.115	2220.755	28.360
Resource Centre	15261.664	12289.396	2972.268
r Resource Centre	23922.976	18083.293	5839.683
uter Aided Education in UPS	1499.232	1334.406	164.826
ers Grant	1001.470	0.000	1001.470
l Grant	3040.540	3019.700	20.840
rch & Evaluation	661.360	88.290	573.070
enance Grant	2750.800	2744.285	6.515
entions for CWSN	4087.890	3500.335	587.55
ative Activities	1500.000	546.074	953.920
Training	669.474	349.667	319.80
Works	7375.393	2045.105	5330.28
gement (Inculding Fixed Assets for ear 2016-17 Rs.9.657	6440.411	3344.161	3096.25
	5191.510	2305.251	2886.25
ing Enhancement Programme		401.175	698.82
nunity Mobilization	1100.000		126594.83
<u>Total</u>	263097.881	136503.047	518.38
/	2505.625	1987.245	127113.21
+ KGBV Grand Total	265603.506	138490.292	
tanding Advances as on 31.3.2017	· · · · · · · · · · · · · · · · · · ·	424.258	138914.55
Expenditure			
ng Balance as on 31.3.2017			606.00

:- 25.10.2017 e :- Chennai

5

×,

Chartered Accountants Jel an

۱

S.Manisekaran Partner M.No.026400

T. Nagar Chennai - 17 FRN : 004597S

ered Acco

*

2

For TAMILNADU STATE MISSION OF EDUCATION FOR ALL

いちょう メリ State Project Director 7119

Audited F M R - I

SARVA SHIKSHA ABHIYAN

Summary Budget Analysis (Entire Programme)

For the Year Ended 31.03.2017

(Rs. in Lakhs)

of the State	Annual Workplan & Budget for 2016-17	 Opening Balance 	Release by GOI	Releases by State Government	13th Finance Commission Award	Audited Expenditure	Estimated AWP & B for Next F.Y.
milnadu	265603.510	1331.346	82111.295	54740.864	0.000	138490.292	277843.060

ı.

For Venkat & Rangaa Chartered Accountants

For TAMILNADU STATE MISSION OF EDUCATION FOR ALL

25.10.2017 Chennai

ara О ANDR S.Manisekaran T. Nagar Chennai - 17 FRN : 0045975 Partner M.No.026400ered A

6XI State Project Director 8/16

Audited FMR - II

SARVA SHIKSHA ABHIYAN

Summary Budget Analysis (Entire Programme)

For the Year Ended 31.03.2017

(Rs. in Lakhs)

lame of the State	Opening Balance for the year	Released for the Financial Year till date (2016-2017)	Expenditure for the financial year till date	Estimated AWP&B for the next financial year
TAMILNADU	1331.346	136852.159	138490.292	277843.060

e :- 25.10.2017

ce :- Chennai

For Venkat & Rangaa Chartered Accountants Deranous ND Manisekaran T. Nagar Partner Chennai - 17 FRN : 004597 M.No.026400

For TAMILNADU STATE MISSION OF EDUCATION FOR ALL

WG XI State Project Director 4116

Audited F M R - III

ACTIVITY WISE EXPENDITURE STATEMENT FOR ALL THE SCHEMES FOR THE YEAR ENDED 31.03.2017

STATE: TA	MILNADU	(Rupees in Lakhs)
	Activity wise Expenditure	Expenditure
1. Rig	ht to Education	18.620
- 47 AC	sidential School	264.723
3 Tra	insport/Escort facility	387.301
4 Spe	ecial Training /	1703.955
5 Fre	e Text Book	14.712
6 Tea	ching Learning Equipments	10.298
7 Tea	ichers Salary	71524.992
8 Par	t time Instructors Salary	10306.555
9 Tea	chers Training	2220.755
10 Blo	ck Resource Centre	12289.396
11 Clu	Ister Resource Centre	18083.293
12 Co	nputer Aided Education in UPS	1334.406
13. Tea	chers Grant	0.000
14 Scł	nool Grant	3019.700
15 Res	search & Evaluation	88.290
16 Ma	intenance Grant	2744.285
17 Inte	erventions for CWSN	3500.335
18 Inn	ovative Activities	546.074
19 _{SM}	C Training	349.667
20 Civ	il Works	2045.105
	nagement (Inculding Fixed Assets for the r 2016-17 Rs.9.657	3344.161
22 Lea	rning Enhancement Programme	2305:251
23 Co	nmunity Mobilization	401.175
24 KG	BV	1987.245
	Total	138490.292

For Venkat & Rangaa Chartered Accountants

For TAMILNADU STATE MISSION OF EDUCATION FOR ALL

Date :- 25.10.2017 Place:- Chennai

S.Manisekaran Partner M.No.026400

٩

ANDRA T. Nagar Chennai - 17 FRN : 004597

all of

WBX1 State Project Director

10/16




SARVA SHIKSHA ABHIYAN

TAMILNADU

CONSOLIDATED AUDITED ANNUAL ACCOUNTS OF SSA

FOR THE YEAR 2016-17



13 A.A

STATE PROJECT DIRECTORATE DPI Campus, College Road Chennai-600 006

SARVA SHIKSHA ABHIYAN

TAMILNADU

SSA SCHEME

BALANCE SHEET AS AT 31st MARCH 2017

BALANCE SHELT AS A		Amount in Rs.
rces of Funds	Current Year	Previous Year
ital Fund	·	
hing;Balance	-8,743,685,354.55	-347,740,589.19
GEU/KGBV Opening Balance	-	15,037,893.12
ess of income over Expenditure	-9,818,404,779.73	-8,396,201,390.36
μο το	-18,562,090,134.28	-8,728,904,086.43
mitted Liability to GOTN 2014-15	1,639,971,600.00	1,639,971,600.00
mitted Liability to GOTN 2015-16	8,054,801,600.00	8,054,801,600.00
mitted Liability to GOTN 2016-17	9,790,421,468.00	0.00
AND TOTAL	923,104,533.72	965,869,113.57
lication of Funds	,	
ed Assets	838,521,470.58	837,555,715.58
rent Assets, Loans & Advances		
rent Assets		
sh and D.D. on Hand	25,419.00	
sh'at Bank	42,094,831.14	109,493,678.71
Deposit	0.00	32,870.00
eques in Hand	37,000.00	0.00
ant towards Teachers' Salary 2014-15		· · · · · · · · · · · · · · · · · · ·
ans and Advances	42,425,813.00) 18,713,733.28
tal	84,583,063.14	
ss: Current Liabilities	0.00	
t Current Assets	84,583,063.14	
RAND TOTAL	.923,104,533.72	2 965,869,113.57

As per our report of even date annexed, For Venkat & Rangaa Chartered Accountants ND A FRN 004597S ' ace : Chennai T. Nagar Chennai - 17 FRN: 004597S ate : 25.10.2017 110010 Ċ, Manisekarar Partner M.No.026400

For TAMILNADU STATE MISSION OF EDUCATION FOR ALL

M BXI State Project Director

1)19

SARVA SHIKSHA ABHIYAN

TAMILNADU

SSA SCHEME

INCOME AND EXPENDITURE ACCOUNT FOR THE YEAR ENDED 31st MARCH, 2017

		Amount in Rs.		
come	Current Year	Previous Year		
rants Received from Government of India	8,096,631,540.00	8111501000.00		
rants Received from Government of Tamilnadu	5,397,754,360.00	5406477332.00		
Sin Finanance Commision Award	0.00	0.00		
PEGEL Opening Balance Merger	14,781,268.12	0.00		
ank interest	58,264,275.27			
Dither Receipts including Stale Cheques Reversed	53,957,065,01	68296150.67		
	13,621,388,508.40	20661070.45		
zpenditure.				
Right to Education	1,862,000.00			
Residential School	26,472,260.00	7570985.00		
pransport/Escort facility	49,230,079.00	31814415.00		
Special Training	170,395,488.50	172884987.00		
Tree Text Book	1,471,200.00	342000.00		
Teaching Learning Equipments	1,029,754.00	4660000.00		
Teachers Salary	7,152,499,163.00	7508953012.00		
Committed Laiblity for the year 2016-17	9,790,421,468.00	8054801600.00		
Part time Instructors Salary	1,030,655,497.04	869657383.22		
Teachers Training	232,075,453.00	209513851.50		
Block Resource Centre	1,228,939,602.35	1175122525.02		
Cluster Resource Centre	1,808,329,304.50	1676686701.42		
Computer Aided Education in UPS	133,440,635.00	87253271.00		
Teachers Grant	0.00	0.00		
School Grant	301,970,000.00	302000522.00		
Research & Evaluation	8,829,037.00	7450722.00		
Maintenance Grant	274,428,480.00	273518972.00		
Interventions for CWSN	339,533,483.75	322013155.00		
Innovative Activities	54,607,384.00	29202451.00		
SMC Training	34,966,729.00	48876899.00		
Civil Works	204,510,461.00	644900935.00		
Management	323,483,232.99	543446477.20		
Learning Enhancement Programme	230,525,123.00	0,00		
Community Mobilization	40,117,453.00	32,466,079.12		
Total	23,439,793,288.13	22,003,136,943.48		
Excess of Income Over Expenditure / Excess of Expenditure Over	-9,818,404,779.73	-8,396,201,390.36		

As per our report of even date annexed,

Place : Chennai Date : 25.10.2017

For Venkat & Rangaa Chartered Accountants AΑ RN 0045978 ыA Manisekaran Partner M.No.026400

For TAMILNADU STATE MISSION OF EDUCATION FOR ALL

State Project Director

12/16

SARVA SHIKSHA ABHIYAN

TAMILNADU

SSA SCHEME

RECEIPTS AND PAYMENTS ACCOUNT FOR THE YEAR ENDED 31st MARCH 2017

pening Balance	Current Year	Previous Year
ash and D.D. on Hand		
SP0	8,780.00	0.00
LDRO	1,239,771.78	98,834.00
T BRĆ	93,116.50	444,170.00
ash at Bank		· ·
PO	12188782.01	331,085,388.01
	94,180,733.77	96,088,256.45
RC.	1,855,610.65	3,619,042.89
heques in Transit	0.00	0.00
otal '	109,566,794.71	431,335,691.35
Receipts		
Grants Received from Government of India	8,096,631,540.00	8,111,501,000.00
Grants Received from Government of Tamilnadu	5,397,754,360.00	5,406,477,332.00
3th Finanance Commision Award	- 0.00	0.00
Fund Received from SPO	13,454,541,732.00	13,811,706,713.00
Committed Liability 2011-12	0.00	
Advances Returned	1,490,077.28	2,230,314.00
Bank Interest	58,264,275.27	68,296,150.67
Other Receipts including Stale Cheques Reversed	53,957,065.01	20,661,070.45
NPEGEL Closing Balance Received	0.00	0.00
lotal	27,062,639,049.56	27,420,872,580.12
Grand Total	27,172,205,844.27	27,852,208,271.47
Payments		
Right to Education	1,862,000.00	0.00
Residential School	26,472,260.00	7,570,985.00
Transport/Escort facility	37,762,936.00	31,814,415.00
Special Training	181,288,731.50	173,458,737.00
Free Text Book	1,471,200.00	342,000.00
Teaching Learning Equipments	1,029,754.00	4,660,000.00
Teachers Salary	7,152,499,143.00	7,508,953,012.00
Part time Instructors Salary	1,030,703,350.04	869,720,961.50
Teachers Training	194,713,436.00	209,513,850.50
Block Resource Centre	1,210,302,017.35	1,176,640,630.02

SARVA SHIKSHA ABHIYAN

TAMILNADU

SSA SCHEME

RECEIPTS AND PAYMENTS ACCOUNT FOR THE YEAR ENDED 31st MARCH 2017

San		Amount in Rs.
pening Balance	Current Year	Previous Year
li Eluster Resource Centre	1,868,366,297.50	1,678,162,201.42
computer Aided Education in UPS	130,288,119.00	87,270,021.00
Teachers Grant	0.00	0.00
School Grant	301,963,000.00	302,031,522.00
Research & Evaluation	8,829,037.00	7,547,793.00
Vaintenance Grant	274,418,480.00	273,543,972.00
nterventions for CWSN	338,602,154.75	320,612,920.00
innovative Activities	54,602,384.00	29,207,451.00
SMC Training	34,966,729.00	58,920,854.00
eivil Works	230,488,321.00	624,069,425.00
Management	324,234,935.99	544,631,889.20
Learning Enhancement Programme	230,525,123.00	•
Community Mobilization	40,117,453.00	22262124.12
Funds Transfer to Districts	13454541732.00	13811706713.00
Total	27,130,048,594.13	27,742,641,476.76
Closing Balance		
Cash and D.D. on Hand		
At SPO	5,100.00	8,780.00
Cheques In Hand (at SPO)		,
At DPO	8,886.00	1,239,771.78
At BRC	16,533.00	93,116.50
Cash at Bank	9 A -	
SPO	15,104,212.58	12,188,782.01
DPO	25,149,520.33	94,180,733.77
BRC	1,835,998.23	1,855,610.65
Cheques in Transit	37,000.00	0.00
Total	42,157,250.14	109,566,794.71
Grand Total	27,172,205,844.27	27,852,208,271.47

As per our report of even date annexed,

For Venkat & Rangaa RA Chartered Accountants FRN 0045997S Place : Chennai . 004⁵⁹ Date :25.10.2017 RN Manisekaran S rend Partner # M.No.026400

For TAMILNADU STATE MISSION OF EDUCATION FOR ALL

5x1 U State Project Director 13/10

arva Shiksha Abhiyan - Tamilnadu - SSA Scheme onsolidated Balance Sheet as at 31.03.2017	··		nt in Rupees)
- Professional Contraction	SPO	Chennai	Colmbatore
ources of Funds			
apital Fund	120837172223.72		
pening Balance xcess of Income over Expenditure	13472115407.69		
	134309287631.41	0.00	
otal State Project Directorate Account			
		1180856531.00	7230237745.77
opening Balance -SSA		141365762.00	815490189.00
Current Year			8045727934.77
otal		132222293.00	
Committed Liability to GOTN 2014-15		3082600.00	119687800.00
Committed Liability to GOTN 2015-16		12902210.00	564680890.00
Committed Liability to GOTN 2016-17		15265800.00	692779800.00
Total	0.00	1353472903.00	9422876424.77
Grand Total	134309287631.41	1353472903.00	9422876424.77
Application of Funds			
Fixed Assets	83118883.30	7437825.00	26395769.28
Current Assets, Loans and Advances	4		
Current Assets			
Cash and D.D. on Hand			0.00
Cash At Bank	15109312.58	362325.28	2115925.16
Cheque in Hand		. 0.00	0.00
Grant towards Teachers' Salary 2014-15		•	
EB Deposit			
Loans and Advances	441107.00	246000.00	41320.00
Total Current Assets	15550419.58	608325.28	2157245.16
Less: Current Liabilities		- 0.00	
Net Current Assets	15550419.58	608325.28	2157245.16
Funds Transfer to Districts			
	120756076596.53		
Opening Balance	13454541732.00	· · ·	<u></u>
Current year 2015 - 16		0.00	0.0
Total	134210618328.53		
Income and Expenditure Account		1187957388.72	7880921177.5
Opening Balance		118/95/388./2	
Current Year		· · · · · · · · · · · · · · · · · · ·	
Total	0.00	1345426752.72	

and the second

	arva Shiksha Abhiyan - Tamilnadu - SSA Schem onsolidated Balance Sheet as at 31.03.2017		(Amou	nt in Rupees)
	consolidated Balance Chest as until the second s	Cuddalore	Dharmapuri	Dindugal
	Sources of Funds	· ·	•	
	Capital Fund			•
	opening Balance			
	Excess of Income over Expenditure	,		
	Total			
	State Project Directorate Account			
·- •-	Öpening Balance -SSA	4431098514.00	5528249051.17	3616630682.00
	Current Year	504768705.00	615603223.00	392196594.00
		4935867219.00	6143852274.17	4008827276.00
	Committed Liability to GOTN 2014-15	59455300.00	100745100.00	38177300.00
	Committed Liability to GOTN 2015-16	290679910.00	476058750.00	186632080.00
		365897400.00	599849287.00	232062600.00
ľ	Committed Liability to GOTN 2016-17	365691400.00		
		5651899829.00	7320505411.17	4465699256.0
	Grand Total	5651899829.00	7320505411.17	4465699256.00
	Application of Funds			
	Fixed Assets	44938784.00	14334283.00	34565554.0
	Current Assets, Loans and Advances			
Ĭ	Current Assets	· ·		·
3		800.00		0.0
ļ	Cash and D.D. on Hand	1291053.47	150528.77	457439.8
	Cash At Bank			457455.8
	Cheque in Hand	0.00	. 0.00	
	Grant towards Teachers' Salary 2014-15			
	EB Deposit			
	Loans and Advances	0.00	2523540.00	462500.0
÷	Total Current Assets	1291853.47	2674068.77	919939.8
	Less: Current Liabilities			
ļ	Net Current Assets	1291853.47	2674068.77	919939.0
	Funds Transfer to Districts			
	Opening Balance			
	Current year 2015 - 16			
	Total	0.00	0.00	
	Income and Expenditure Account		·	
	Opening Balance	4734720850.50	<u> </u>	3804960624.
	Current Year	870948341.03	+	625253137.
	Total	5605669191.53	<u>↓ ·</u> · ł	4430213762.
ί.	Grand Total	5651899829.00	7320505411.17	4465699256.

١

arvalShiksha Abhiyan - Tamilnadu - SSA Schem		(Amo	ount in Rupees)
arvalShiksha Abhiyan - Tunininata onsolidated Balance Sheet as at 31.03.2017	Erode	Kancheepuram	Kanniyakumari
SEL inds			
ources of Funds			
apital Fund Opening Balance			
xcess of Income over Expenditure			
otal State Project Directorate Account	1		
	5133272435.97	5149536443.00	1239749456.00
Opening Balance -SSA	593603961.00	550502648.00	133494719.00
Current Year	5726876396.97	5700039091.00	1373244175.00
Fotal			3314700.00
Committed Liability to GOTN 2014-15	85070000.00	<u> </u>	
Committed Liability to GOTN 2015-16	383270035.00		<u>↓ </u>
Committed Liability to GOTN 2016-17	480859500.00	420522000.00	20359850.00
· · · · · · · · · · · · · · · · · · ·	6676075931.97	6521103492.00	1414680775.00
Total		···	
Grand Total	6676075931.97	. 0021103452.00	
Application of Funds			
Fixed Assets	10486388.00	52111307.0	
Current Assets, Loans and Advances			
Current Assets			
Cash and D.D. on Hand	0.0	0.0	00.00
Cash At Bank	197092.7	0 3444342.2	4 352571.25
Cheque in Hand	0.0	0.0	0.00
Grant towards Teachers' Salary 2014-15			
EB Deposit			
Loans and Advances	517000.0	478000.0	255500.00
Total Current Assets	714092.	70 3922342.	608071.25
		**	
Less: Current Liabilities	714092.	70 3922342.	24 608071.25
Net Current Assets	/14092.		
Funds Transfer to Districts			
Opening Balance		· · · · · · · · · · · · · · · · · · ·	
Current year 2015 - 16			
	0.	.00 0	.00 0.0
Income and Expenditure Account			
	5585891810	5.26 5495620336	3.15 1249382652.7
Opening Balance	1078983635		6.61 153771583.0
Current Year	666487545		2.76 1403154235.7
Total	667607593		2.00 1414680775.

المدائرة والمحيظ

1.7.5

5

۰ ۱

T The Long Cohome			
arva(Shiksha Abhiyan - Tamilnadu - SSA Scheme	• •	(Amoun	t in Rupees)
Consolidated Balance Sheet as at 31.03.2017	Karur	Krishnagiri	Madurai
Sources of Funds	•		
Capital Fund			
ppening Balance			
Excess of Income over Expenditure			
Total ; •			
State Project Directorate Account			
Opening Balance -SSA	2427234899.27	6031059462.94	4131188661.65
Current Year	261073069.00	666375913.00	448348677.00
Total	2688307968.27	6697435375.94	4579537338.65
Committed Liability to GOTN 2014-15	33468700.00	91668300.00	57266600.00
Committed Liability to GOTN 2015-16	159291233.00	478840275.00	259305772.00
Committed Liability to GOTN 2016-17	200484400.00	600039500.00	321178300.00
•	3081552301.27	7867983450.94	5217288010.65
Total		7867983450.94	5217288010.65
Grand Total	3081552301.27	/86/963450.94	5211200010.00
Application of Funds			
Fixed Assets	4735458.00	23273648.00	48365270.00
Current Assets, Loans and Advances			
Current Assets			
Cash and D.D. on Hand	0.00	10945.00	0.0
Cash At Bank	431685.96	501330.26	509294.8
Cheque in Hand	0.00	0.00	0.0
Grant towards Teachers' Salary 2014-15			
EB Deposit			
Loans and Advances	210000.00	446500.00	732300.0
Total Current Assets	641685.96	958775.26	1241594.8
Less: Current Liabilities			
Net Current Assets	641685.96	958775.26	1241594.8
Funds Transfer to Districts		<u>├</u>	
Opening Balance		<u>├──</u>	<u> </u>
Current year 2015 - 16		<u> </u>	
Total	0.00	0.00	0.
Income and Expenditure Account			·
Opening Balance	2613499722.27		4395093219
Current Year	462675435.04	1270455067.19	772587926
Total	3076175157.3	7843751027.68	5167681145
Grand Total	3081552301.2	7 7867983450.94	5217288010

arvaShiksha Abhiyan - Tamilnadu - SSA Schem onsolidated Balance Sheet as at 31.03.2017		(Amou	int in Rupees)
	Nagapattinam	Namakkal	Perambalur
ources of Funds		·	
Capital Fund			
pening Balance			
xcess of Income over Expenditure		<u> </u>	·
iotal		<i>·</i>	
State Project Directorate Account			
Opening Balance -SSA	3347044028.00	3339844911.28	3466194080.20
çurrent Year	372744155.00	356185132.00	376195012.00
Ţotal	3719788183.00	3696030043.28	3842389092.20
Committed Liability to GOTN 2014-15	46869900.00	42579200.00	49184700.00
Committed Liability to GOTN 2015-16	219407533.00	207344106.00	237751192.00
Committed Liability to GOTN 2016-17	273599700.00	260278600.00	298282500.00
			·
Total	4259665316.00	4206231949.28	4427607484.20
Grand Total	4259665316.00	4206231949.28	4427607484.20
Application of Funds		·	
Fixed Assets	13165220.00	10691159.00	43348554.0
Current Assets, Loans and Advances			
Current Assets			
Cash and D.D. on Hand	0.00	0.00	0.0
Cash At Bank	842407.10	3281027.32	1944965.0
Cheque in Hand	0.00	0.00	0.0
Grant towards Teachers' Salary 2014-15			
EB Deposit			
Loans and Advances	367000.00	722600.00	429,283.00
Total Current Assets	1209407.10	4003627.32	2374248.0
Less: Current Liabilities			
Net Current Assets	1209407.10	4003627.32	2374248.0
Funds Transfer to Districts			
Opening Balance			
Current year 2015 - 16	† · †		
Total	0.00	0.00	0.0
Income and Expenditure Account	1 1		
Opening Balance	3597450156.37	3577588854.16	3703970952,
Current Year	647840532.53	613948308.80	677913730.
Total	4245290688.90	4191537162.96	4381884682.
Grand Total	4259665316.00	4206231949.28	4427607484.

١.

. <u>ب</u>ه يوت ..

1 1

Sarva Shiksha Abhiyan - Tamilnadu - SSA Schem Consolidated Balance Sheet as at 31.03.2017	1	(Amou	nt in Rupees)
Consolidated/Balance Sheet us at oncorron	Pudukottai	Ramanathapuram	Salem
Sources of Funds			•
capital/Fund			•
opening Balance			
Excess of Income over Expenditure			
Total			
State Project Directorate Account			
opening Balance -SSA	4297331459.40	2815164746.00	6886535338.30
Current Year	489416564.00	280618420.00	841257299.00
Total	4786748023.40	3095783166.00	7727792637.3
Committed Liability to GOTN 2014-15	64434700.00	28615300.00	100341100.0
Committed Liability to GOTN 2015-16	303413375.00	140267160.00	520102040.0
Committed Liability to GOTN 2016-17	380672600.00	173638300.00	562931900.0
Total	5535268698.40	3438303926.00	8911167677.3
Grand Total	5535268698.40	3438303926.00	8911167677.3
Application of Funds	21979911.00		23989280.0
Fixed Assets	21979911.00		
Current Assets, Loans and Advances			
Current Assets			
Cash and D.D. on Hand	0.00	3663.00	0.1
Cash At Bank	166071.72	734879.14	849634.
Cheque in Hand	0.00	0.00	0,
Grant towards Teachers' Salary 2014-15		· ·	,
EB Deposit			
Loans and Advances	2564960.00	417500.00	541000.
Total Current Assets	2731031.72	1156042.14	1390634.
Less: Current Liabilities			
Net Current Assets	2731031.72	1156042.14	1390634
Funds Transfer to Districts			
Opening Balance			
Current year 2015 - 16	•		
Total	0.00	0.00	
Income and Expenditure Account			_
Opening Balance	4638464230.4	5 2907405140.65	7480559255
Current Year	872093525.2		1405228508
Total	5510557755.6		888578776
Grand Total	5535268698.4		891116767

.

•

1

. . .

.

Sarva Shiksha Abhiyan - Tamilnadu - SSA Sch	emi		
Consolidated Balance Sheet as at 31.03.2017	Sivogonasi		ount in Rupees
Sources of Funds	Sivagangai	<u>Thanjavur</u>	Theni
Capital Fund			
Opening Balance			
Excess of Income over Expenditure			
Total -			
State Project Directorate Account			
Opening Balance -SSA	3065465158.50	3281031469.80	1922097667.54
Current Year	324891810.00	337142302.00	209682203.00
i total	3390356968.50	3618173771.80	2131779870.54
Committed Liability to GOTN 2014-15	42580200.00	31941400.00	21205500.00
Committed Liability to GOTN 2015-16	182982525.00	140576990.00	103731800.00
Committed Liability to GOTN 2016-17	228702366.00	175793200.00	127235091.00
Total	3844622059.50	 3966485361.80	2383952261.54
Grand Total	3844622059,50	3966485361.80	2383952261.54
Application of Funds			
Fixed Assets	9499771.00	14685110.00	24173964.00
Current Assets, Loans and Advances			
Çurrent Assets			
Çash and D.D. on Hand	0.00	0.00	0.00
Cash At Bank	591751.16	601827.13	227563.76
Çheque in Hand	0.00	0.00	0.0(
Grant towards Teachers' Salary 2014-15			
EB Deposit		·	
Loans and Advances	330000.00	1627150.00	297500.00
Total Current Assets	921751.16	2228977.13	525063.70
Less: Current Liabilities			
Net Current Assets	921751.16	2228977.13	525063.70
Funds Transfer to Districts			
Opening Balance			
Current year 2015 - 16	· · ·		
Total	0.00	0.00	0.01
Income and Expenditure Account			
Opening Balance		3436481286.09	2020957826.7
Current Year	555846057.89	513089988.58	338295407.0
Total	3834200537.34	3949571274.67	- 2359253233.7
Grand Total	3844622059.50	3966485361.80	2383952261.5

4 .

Sarva Shiksha Abhiyan - Tamilnadu - SSA Schem Consolidated Balance Sheet as at 31.03.2017	1€	• .	unt in Rupees)
Consolidated Balance Sheet as at 51.05.2017	The Nilgris	Thiruchirappalli	Thirunelyeli
Sources of Funds	, ,	·	
Capital Fund		· ·	
Opening Balance		×	
Excess of Income over Expenditure			
Total		-	
State Project Directorate Account			-
Opening Balance -SSA	1133496879.00	3521787444.70	3244351634.00
Current Year	123670666.00	376196657.00	373957542.00
Total	1257167545.00	3897984101.70	3618309176.00
Committed Liability to GOTN 2014-15	8026200.00	33684500.00	25216000.00
Committed Liability to GOTN 2015-16	36970135.00	166947197.00	127118440.00
Committed Liability to GOTN 2016-17	45505700.00	206828200.00	156317300.00
Total	1247000580.00	4205442009 70	
	1347669580.00		3926960916.00
Grand Total	1347669580.00	4305443998.70	3926960916.00
Application of Funds			
Fixed Assets	12492124.00	23649581.00	26393751.00
Current Assets, Loans and Advances			
Current Assets			
Cash and D.D. on Hand	0.00	0.00	1125.00
Cash At Bank	117162.22	2106816.88	1406543.29
Cheque in Hand	0.00	0.00	0.00
Grant towards Teachers' Salary 2014-15			
EB Deposit			
Loans and Advances	155000.00	640958.00	1039139.00
Total Current Assets	272162.22	2747774.88	2446807.29
Less: Current Liabilities			0.00
Net Current Assets	272162.22	2747774.88	2446807.29
Funds Transfer to Districts			
Opening Balance		+	
Current year 2015 - 16			
Total	0.00	0.00	0.00
Income and Expenditure Account			
Opening Balance	1164885480.0	5 3696716297.02	3365472069.03
Current Year	170019813.73		
Total	1334905293.7		
Grand Total	1347669580.0		· · · · · · · · · · · · · · · · · · ·
	1347009360.0	4303443330.70	

Sarva Shiksha Abhiyan - Tamilnadu - SSA Scher	me		
Consolidated Balance Sheet as at 31.03.2017	- ,	(Am	ount in Rupees
	Thiruvallur	Thiruvannamalai	Thiruvarur
Sources of Funds		· ·	·
Capital-Fund Opening Balance			·
Excess of Income over Expenditure			
irotal			
State Project Directorate Account			
Opening Balance -SSA	4682832950.00	5965488475.63	3464466046.00
Current Year	534233544.00	680799757.00	365837794.00
Total	5217066494.00	6646288232.63	3830303840.00
Committed Liability to GOTN 2014-15	64848400.00	86643700.00	51070700.00
Committed Liability to GOTN 2015-16	309172072.00	422534782.00	272746525.00
Committed Liability to GOTN 2016-17	385108383.00	526219600.00	311644800.00
Total	5976195349.00	7694696944.00	
Grănd Total	5976195349.00	7681686314.63	4465765865.00
Application of Funds		1001080314.03	4465765865.00
Fixed Assets	39041640.00	8208828.00	17355453.00
Current Assets, Loans and Advances			17555455.00
Current Assets			
Cash and D.D. on Hand	0.00	0.00	0.00
Cash At Bank	615216.52	809510.83	227518.00
Cheque in Hand	0.00	0.00	0.00
Grant towards Teachers' Salary 2014-15		····	
ÈB Deposit	<u> </u>		
Loans and Advances	362500.00	918696.00	345000.00
Total Current Assets	977716.52	1728206.83	572518.00
Less: Current Liabilities			
Net Current Assets	977716.52	1728206.83	572518.00
Funds Transfer to Districts	<u> </u>		
Opening Balance	+		
Current year 2015 - 16	· · ·	<u> </u>	
Total	0.00	0.00	
ncome and Expenditure Account	<u> </u>		
Opening Balance	5014740862.04	6460379378.76	3759079552.00
Current Year	921435130.44	1211369901.04	688758342.00
Total	5936175992.48	7671749279.80	4447837894.00
Grand Total	5976195349.00	7681686314.63	4465765865.00

 $\mathbb{Z}^{|U|}$

ł

arva Shiksha Abhiyan - Tamilnadu - SSA Schem consolidated Balance Sheet as at 31.03.2017		(Amou	nt in Rupees)
consolidated Balance Sheet as at 0 100120 11	Thoothukkudi	Vellore	Villupuram
Sources of Funds			
Capital Fund			
Opening Balance			
Excess of Income over Expenditure			
Total			
State Project Directorate Account			
Opening Balance -SSA	2094525746.81	7117605074.00	7793990912.00
Current Year	238868371.00	805520606.00	903307648.00
Total	2333394117.81	7923125680.00	8697298560.00
Committed Liability to GOTN 2014-15	16680200.00	106793300.00	120899200.00
Committed Liability to GOTN 2015-16	84617283.00	578618505.00	627637619.00
Committed Liability to GOTN 2016-17	94107125.00	671586900.00	724496000.00
		· · · ·	
Total	2528798725.81	9280124385.00	10170331379.00
Grand Total	2528798725.81	9280124385.00	10170331379.00
Application of Funds			
Fixed Assets	27105384.00	21585583.00	50084662.00
Current Assets, Loans and Advances			
Current Assets			
Cash and D.D. on Hand	0.00	7526.00	1360.00
Cash At Bank	1991405.32	445793.92	160907.52
Cheque in Hand	37000.00	0.00	0.00
Grant towards Teachers' Salary 2014-15			
EB Deposit			
Loans and Advances	2550004.00	1109128.00	21605602.00
Total Current Assets	4578409.32	1562447.92	21767869.53
Less: Current Liabilities			
Net Current Assets	4578409.32	1562447.92	21767869.5
Funds Transfer to Districts			
Opening Balance			
Current year 2015 - 16		·	
Total	0.00	0.00	0.0
Income and Expenditure Account			
Opening Balance	2160614082.72	2 7776920654.7	
Current Year	336500849.7	7 1480055699.3	
Total	2497114932.4	9 9256976354.0	B 10098478847.
Grand Total	2528798725.8	1 9280124385.0	0 10170331379.

,

arva Shiksha Abhiyan - Tamilnadu - SSA Scheme consolidated Balance Sheet as at 31.03.2017	/A.m.	· ·
	Virudhunagar	ount in Rupees) Total
Sources of Funds	maananagar	
capital/Eund		•
opening Balance	*	120837172223.72
Excess of Income over Expenditure		13472115407.69
Total		134309287631.41
State Project Directorate Account		-"64
Opening Balance -SSA	3217708692.60	120756076596.53
Current Year	341192790.00	·13454541732.00
Total	3558901482.60	134210618328.53
Committed Liability to GOTN 2014-15	40067300.00	1639971600.00
Committed Liability to GOTN 2015-16	209250415.00	8054801600.00
Committed Liability to GOTN 2016-17	238174766.00	9790421468.00
1		
Total	4046393963.60	153695812996.53
Grand Total	4046393963.60	288005100627.94
Application of Funds		
Fixed Assets	20475889.00	838521470.58
Current Assets, Loans and Advances		0.00
Current Assets		0.00
Cash and D.D. on Hand	0.00	25419.00
Cash At Bank	50927.63	42094831.14
Cheque in Hand	0.00	37000.00
Grant towards Teachers' Salary 2014-15		0.00
EB,Deposit		0.00
Loans and Advances	49026.00	42425813.00
Total Current Assets	99953.63	84583063.14
Less: Current Liabilities		0.00
Net Current Assets		0.00
	99953.63	84583063.14
Funds Transfer to Districts		0.00
Opening Balance		120756076596.53
Current year 2015 - 16		13454541732.00
Total	0.00	134210618328.53
Income and Expenditure Account		0.00
Opening Balance	3442761267.17	129580857578.27
Current Year	583056853.80	23290520187.42
Total	4025818120.97	152871377765.69
Grand Total	4046393963.60	288005100627.94

				<u> </u>
Sarva Shiksha Abhiyan - TamilNadu SSA - Schem	e			
Consolidated Income and Expenditure Account for the year ended 31.03.2017			(Amount in	Rupees).
	SPO	Chennai	Coimbatore	Cuddalore
Income				
Grants Received from Government of India	8096631540.00			
Grants Received from Government of Tamilnadu	5397754360.00			
13th Finanance Commision Award	- 0.00			
NPEGEL Opening Balance Merger	14781268.12			
Bank Interest	29740505.05	661931.00	1393855.37	824666.00
Other Receipts Including Stale Cheques Reversed	3026651.52	217888.00	1135439.55	679475.22
Total	13541934324.69	879819.00	2529294.92	1504141.22
Expenditure		· · · · · · · · · · · · · · · · · · ·		
Right to Education		1,862,000.00		
Residential School			7784673.00	0.00
Transport/Escort facility			5079000.00	456000.00
Special Training		9493692.00	14658830.00	2703959.50
Free Text Book			68900.00	90300.00
Teaching Learning Equipments			0.00	20000.00
Teachers Salary		11009100.00	494842500.00	261454484.00
Committed Laiblity for the year 2016-17		15265800.00	692779800.00	365897400.00
Part time Instructors Salary		15369315.00	62058614.00	42502056.75
Teachers Training		5198249.00	9517352.00	7126392.00
Block Resource Centre		11501769.00	57823401.50	28595842.00
Cluster Resource Centre		45501112.00	86462039.50	85118497.00
Computer Aided Education in UPS		4861047.00	4819060.00	4732155.00
Teachers Grant			0	0.00
School Grant		4828000.00	14765000.00	11427000
Research & Evaluation	8829037.00		0.00	0.00
Maintenance Grant	٦	2442500.00	14745000	10635000.00
Interventions for CWSN		9840835.00	· 18296219.75	13029754.00
Innovative Activities		1332565.00	1800131.00	2634287.0
SMC Training		297627.00	1749801.00	1302421.0
Civil Works		7406690.00	4101480.00	16837720.0
Management	60989880.00	7055017.00	10586228.00	7544753.0
Learning Enhancement Programme		4212565.00	11767798.00	8714571.0
Community Mobilization		871300.00	2225700.00	1629890,0
KGBV Recurring				
KGBV Non Recurring				
Total	69818917.00	158349183,00	1515931527.75	872452482.2
Excess of Income Over Expenditure / Excess of Expenditure Over Income	13472115407.69	-157469364.00	-1513402232.83	-870948341.0

	•			
	•			
Sarva Shiksha Abhiyan - TamilNadu SSA - Schem				ч.
intered income and Expenditure Account	-		(Amount	in Rupees)
for the year ended 31.03.2017	Dharmapuri	Dindugal	Erode	Kancheepuran
	Dhannapuri	Dinuugai		- Kancheepuran
Income Grants Received from Government of India				
Grants Received from Government of Tamilnadu				
Grants Received from Government of Furningda				
NPEGEL Opening Balance Merger				
Bank Interest	835051.00	890706.65	942121.51	925963
Other Receipts Including Stale Cheques Reversed	527033.63	329511.45	2715635.48	7608983
Total	1362084.63	1220218.10	3657756.99	8534947.
Expenditure				
Right to Education				-
		0.00		0
Residential School				
Transport/Escort facility	1144500.00	2080300.00	1812000.00	502500
Special Training	5144564.00	8043995.00	4301492.00	5889948
Free Text Book	26200.00	98900.00	23550.00	41800
Teaching Learning Equipments	70000.00	20000.00	60000.00	100000
Teachers Salary	428820597.00	165857984.00	343768752.00	300869320
Committed Laiblity for the year 2016-17	599849287.00	232062600.00	480859500.00	420522000
	—- —			·
Part time Instructors Salary	35591497.00	34529239.00	36831637.00	45780022
Teachers Training	5603556.00	7136854.00	7895811.00	45208176
Block Resource Centre	31608513.00	47942487.00	68019288.00	64675736
Cluster Resource Centre	57929374.00	63248295.00	62736265.00	4691743
Computer Aided Education in UPS	4411244.00	4496780.00	4956256.00	7844259
Teachers Grant		0.00		
School Grant	9661000.00	10432000.00	13203000.00	11495000
Research & Evaluation		0.00		
Maintenance Grant	10275000	9410000.00	13555480.00	10602500
Interventions for CWSN	7692203.00	12885036.00	11031785.00	
Innovative Activities	2269524.00	1797115.00	2774264.00	
SMC Training	1168260.00	1159022.00	1756533.00	
Civil Works	2153640.00	6399870.00	7878320.00	2403325
Management	6750110.00	9184441.00	9161527.00	1018883
Learning Enhancement Programme	7179278.00	8116438.00	10022432.00	868049
Community Mobilization	451065.00	1572000.00	1993500.00	144327
KGBV Recurring	· · · ·			
KGBV Non Recurring				
Total	. 1217799412.00	626473356.00	1082641392.00	97798445

•

.....

Sarva Shiksha Abhiyan - TamilNadu SSA - Scher				
Consolidated Income and Expenditure Account for the year ended 31.03.2017		•	• (Am	ount in Rupee
	Kanyakumari	Karur	Krishnaglri	Madural
Income				
Grants Received from Government of India				
Grants Received from Government of Tamilnadu		· — —		
13th Finanance Commision Award				
NREGEL Opening Balance Merger				
Bank Interest	588074.00	563374.26	1159669.45	992633.
Other Receipts Including Stale Cheques Reversed	628023.00	3729974.70	1811347.58	1011216.
Total	1216097.00	4293348.96	2971017.03	2003849.
Expenditure				
Right to Education	<u> </u>			
Residential School	0.00	0.00	12974890.00	
Transport/Escort facility	1662000.00	0.00	699000.00	375000.0
Special Training	1999990.00	2012742.00	2597108.00	· · ·
Free Text Book	0.00	52050.00		7896580.0
	0.00		75700.00	88300.
Teaching Learning Equipments		0.00	310000.00	
Teachers Salary	14542200.00	143203200.00	430166810.00	229413000.0
Committed Laiblity for the year 2016-17	20359850.00	200484400.00	600039500.00	321178300.0
Part time Instructors Salary	16755581.00	20263492.00	39597176.00	30789490.0
Teachers Training	4183017.00	3411680.00	6504982.00	7774113.0
Block Resource Centre	13724889.00	27259999.00	48267160.22	41794588.0
Cluster Resource Centre	44784820.00	31432906.00	61980309,00	70297516.
Computer Aided Education in UPS	4280762.00	3912426.00	4501341.00	4669169.0
Feachers Grant	0.00	0.00	0.00	0.0
School Grant	5462000.00	5853000.00	11259000.00	10177000.
Research & Evaluation	0.00	0,00	0.00	0.0
Maintenance Grant	3862500.00	5865000.00	12712500.00	9212500.
nterventions for CWSN	7903252.00	7511357.00	10210820.00	14695306.0
nnovative Activities	1244463.00	1232133.00	1673721,00	1568079.
SMC Training	589199.00	694309.00	1612891.00	1204253.
Civil Works	3591120.00	2201200.00	10883250.00	6005840.
Management	5869919.00	6809609.00	8465809.00	8236242.
earning Enhancement Programme	3389218.00	4429831.00	8322817.00	7980000.
Community Mobilization	782900.00	339450.00	571300.00	1236500.
GBV Recurring				
GBV Non Recurring				
otal	154987680.00	466968784.00	1273426084.22	774591776.
xcess of Income Over Expenditure / Excess of xpenditure Over Income	-153771583.00	-462675435.04	-1270455067.19	-772587926.

				·
Sarva Shiksha Abhiyan - TamilNadu SSA - Schem			•	
Consolidated Income and Expenditure Account for the year ended 31.03.2017			(Amo	unt in Rupees)
And the second sec	Nagapattinam	Namakkal	Perambalur	Pudukottai
Income				
Grants Received from Government of India				
Grants Received from Government of Tamilnadu	**			
13th Finanance Commision Award				
NPEGEL Opening Balance Merger				
Bank Interest	763505.82	744326.92	754805.00	1033157.76
Other Receipts Including State Cheques Reversed	465471.49	3963394.80	2423772.78	396418.01
Total	1228977.31	4707721.72	3178577.78	1429575.77
Expenditure				
Right to Education				
Residential School		0.00	0.00	0.00
Transport/Escort facility		417000.00	0.00	0.00
Special Training	4021199.00	6844685.00	8352042.00	4443173.00
Free Text Book	33750.00	44500.00	31550.00	60650.00
Teaching Learning Equipments		0.00	0.00	200000.00
Teachers Salary	195559400.00	185913300.00	213058900.00	272901838.00
Committed Laiblity for the year 2016-17	273599700.00	260278600.00	298282500.00	380672600.00
Part time Instructors Salary	33365529.84	27891495.00	31732464.45	34605041.00
Teachers Training	4409132.00	4810968.00	5095469.00	4903327.00
Block Resource Centre	49269504.00	42994074.00	11287915.50	33953890.00
Cluster Resource Centre	32600987.00	37747218.00	64518700.00	75639129.00
Computer Aided Education in UPS	4506752.00	4022615.00	4564252	4729716.00
Teachers Grant	0.00	0.00	0.00	
School Grant	8297000.00	7007000.00	7210000.00	11025000.00
Research & Evaluation	0.00	0.00	0.00	0.00
Maintenance Grant	6775000.00	7245000.00	7117500.00	11560000.00
Interventions for CWSN	12080457.00	11092590.00	9242179.00	10484758.00
Innovative Activities	1203987.00	2301628.00	2141366.00	1629584.00
SMC Training	946183.00	869775.00	886593.00	1456226.00
Civil Works	5523000.00	4174000.00	4135800.00	7681000.0
Management	9474929.00	8381932.52	7256191.00	8112519.0
Learning Enhancement Programme	6252100.00	5279065.00	5281136.00	8350300.0
Community Mobilization	1150900.00	1340585.00	897750.00	1114350.0
KGBV Recurring			<u>-</u>	
KGBV Non Recurring			·	
Total	649069509.84	618656030.52	681092307.95	873523101.0
Excess of Income Over Expenditure / Excess of Expenditure Over Income	-647840532.53	-613948308.80	-677913730.17	-872093525.2

	·•		· · ·	
Sarva Shiksha Abhiyan - TamilNadu SSA - Schem				••
Consolidated Income and Expenditure Account for the year ended 31.03.2017	•		(Amo	unt in Rupees)
	Ramanathapuram	Salem	Sivagangal	Thanjavur
Income				
Grants Received from Government of India				
Grants Received from Government of Tamilnadu				
13th Finanance Commision Award				
NPEGEL Opening Balance Merger				
Bank Interest	- 787447.79	1065045.57	673984.00	1067619.5
Other Receipts Including Stale Cheques Reversed	1598564.00	1762369.34	1330747.74	844827.9
Total	2386011.79	2827414.91	2004731.74	1912447.4
Expenditure				
Right to Education				•
Résidential School				
Transport/Escort facility	·	1062000.00		4934200.0
Special Training	5202617.00	7579734.00	4425760.00	
Free Text Book	34750.00	69700.00	56650.00	· · ·
Teaching Learning Equipments	0,00	20000.00	0.00	
Teachers Salary	124027300.00	556479183.00	163359497,00	125822212.
Committed Laiblity for the year 2016-17	173638300.00	562931900.00	228702366.00	175793200.
Part time Instructors Salary	16800583.00	52567522.00	16893800.00	31218833.
Teachers Training	4989532.00	9605350.00	4989493.00	6493087.
Block Resource Centre	34625155.00	48526583.00	40082196.63	32672996.
Cluster Resource Centre	51607027.00	88754159.00	45855854.00	79335718.
Computer Aided Education in UPS	4607664.00	4874219.00	4271891.00	4513504.
Teachers Grant			0.00	0,
School Grant	8228000.00	12568000.00	9236000.00	10761000
Research & Evaluation	0.00		0.00	0.
Maintenance Grant	7195000.00	13020000.00	8140000.00	10120000
Interventions for CWSN	8478017.00	16509998.00	8225925.00	9316649
Innovative Activities	1503889.00	3507645.00	1459407.00	1822033
SMC Training	1051472.00	1768375.00	988308.00	1348329
Civil Works	3768780.00	6279570.00	3604500.00	3002176
Management	9568518.00	9930026.00	9952142.00	8620435
Learning Enhancement Programme	6099332.00	9899559.00	6749000.00	7941664
Community Mobilization	788850.00	2102400.00	858000.00	1286400
KGBV Recurring				
KGBV Non Recurring				
Total	462214786.00	1408055923.00	557850789.63	515002436
Excess of Income Over Expenditure / Excess of	-459828774.21	-1405228508.09	-555846057.89	-513089988

.

	,		•	
Sarva Shiksha Abhiyan - TamilNadu SSA - Schem		•		
and Expenditure Account			- (Amou	nt in <u>R</u> upees)
or the year ended 31.03.2017	Theni	The Nilgris	Thiruchirappalli	Thirunelveli
ncome Frants Received from Government of India				
rants Received from Government of Tamilnadu		<u> </u>		
31h Finanance Commision Award		·	<u>_</u>	-
PEGEL Opening Balance Merger				
ank Interest	570618.00	836474.00	962532.00	1072379.7
Other Receipts Including Stale Cheques Reversed	1566010.00	1020130.27	838763.67	830212.6
Total	2136628.00	1856604.27	1801295.67	1902592.3
Expenditure				
Right to Education				
Residential School		5712697.00		0.0
Transport/Escort facility	381000.00	10701936.00		1575000.0
Special Training	4582320.00	1607586.00	4712967.00	7012533.0
Free Text Book	48650.00	12050.00	32100.00	67300.0
			•	0.0
Teaching Learning Equipments	90882300.00	32504100.00	147734500.00	111655300.0
Teachers Salary	127235091.00	45505700.00	206828200.00	156317300.
Committed Laiblity for the year 2016-17		9071419.00		25607576.
Part time Instructors Salary	18481495.00			8955152,
Teachers Training	4231503.00	2196646.00		
Block Resource Centre	18558634.00			62880772.
Cluster Resource Centre	36789845.00	19965761.00	<u> </u>	91509776.
Computer Aided Education in UPS	3008381.00	2256775.00		4724102
Teachers Grant	0	·	0.00	0
School Grant	5222000.00	3565000.00	10984000.00	14184000
Research & Evaluation	0.00); 	-	0
Maintenance Grant	3956000.00	2950000.00		
Interventions for CWSN	7513877.00	3300625.0	12891164.00	15062949
Innovative Activities	1053590.00	1113703.0		
SMC Training	482209.00	429777.0	0 1272786.00	
Civil Works	2941800.00	1724900.0	0 4695120.00	↓
Management	10759676.0	6709183.0	0 8521866.47	9715257
Learning Enhancement Programme	3722864.0	0 2652600.0	0 8311161.00	10573912
Community Mobilization	580800.0	0 435100.0	0 1926250.00	2101350
KGBV Recurring				<u> </u>
KGBV Non Recurring				·
Total	340432035.0	0 171876418.0	584131641.4	7 53455088
Excess of Income Over Expenditure / Excess of Expenditure Over Income	-338295407.0	0 -170019813.7	-582330345.8	0 -53264828

Sarva Shiksha Abhiyan - TamilNadu SSA - Schem			•	
Consolidated Income and Expenditure Account or the year ended 31.03.2017			_ (Amou	nt in Rupees)
	Thiruvallur	Thiruvannamalai	Thiruvarur	Thoothukudi
ncome				
Grants Received from Government of India				
Grants Received from Government of Tamilnadu				
3th Finanance Commision Award				
VPEGEL Opening Balance Merger				
Bank Interest	1077403.00	1304556.52	850218.96	731590.59
Other Receipts Including State Cheques Reversed	921155.56	2469738.44	2578467.54	322222.64
Total	1998558.56	3774294.96	3428686.50	1053813.23
Expenditure	<u> </u>	┟────┤	<u> </u> -	
Right to Education		╎───		
Residential School				<u> </u>
Transport/Escort facility	3839400.00	4731300.00		
Special Training	9693992.00	6776832.00	2495840.00	5561902.0
Free Text Book	80900.00	14950.00	56700.00	61450.0
Teaching Learning Equipments	40000.00	89754.00		
Teachers Salary	275276087.00	375731080.00	222603500.00	67219400.0
Committed Laiblity for the year 2016-17	385108383.00	526219600.00	311644800.00	94107125.0
	50088079.00		.26738829.00	7309163.0
Part time Instructors Salary	7800680.00		4409458.00	5627844.0
Teachers Training				41873984.0
Block Resource Centre	47438944.00		30201167.50	
Cluster Resource Centre	62999755.0	· · · · · · · · · · · · · · · · · · ·	44643465.00	61361236.0
Computer Aided Education in UPS	4942626.0	0 3858490.00	4532214	483690
Teachers Grant				400470001
School Grant	10921000.0	0 14053000.00	7318000.00	10247000.0
Research & Evaluation				
Maintenance Grant	10920000.0	0 14855000	6815000.00	4627000.
Interventions for CWSN	12798048.0	0 13116508.00	8907420.00	· 12091764.
Innovative Activities	1861023.0	0 2719901.00	1332284.00	896365.
SMC Training	1328926.0	0 1753900.00	893896.00	833938.
Civil Works	20574410.0	0 11698333.00	4903300.00	3981710.
Management	7323059.0	11036206.00	7538851.00	8479246
Learning Enhancement Programme	9198527.0	10055594.00	6108814.00	8006630
Community Mobilization	1199850.0	2823773.00	1043490.00	432000
KGBV Recurring				<u> </u>
KGBV Non Recurring			<u></u>	
Total	923433689.0	1215144196.0	692187028.50	<u>337554663</u>
Excess of Income Over Expenditure / Excess of	-921435130.4	44 -1211369901.0	4 -688758342.00	-336500849

				••
arva Shiksha Abhiyan - TamilNadu SSA - Schem				•
consolidated Income and Expenditure Account or the year ended 31.03.2017		r	<u> </u>	mount in Rupees
	Vellore	Villupuram	Virudhunagar	Total
ncome				
Grants Received from Government of India				8096631540.0
Grants Received from Government of Tamilnadu				5397754360.0
3th Finanance Commision Award				0.0
PEGEL Opening Balance Merger				14781268.1
Jank Interest	· 1534624.13	2023938.83	891495.76	58264275.2
DiheriReceipts Including Stale Cheques Reversed	1198674.50	1789625.16	4215318.44	53957065.0
Fotal.	2733298.63	3813563.99	5106814.20	13621388508.4
Alman .				
xpenditure				1862000.0
Right to Education	·		·	
Residential School				26472260.
fransport/Escort facility	1245000.00		6532943.00	49230079,
Special Training	4747214.00	17592192.00		170395488.
Tree Text Book	113950.00	85900.00		1471200.
Feaching Learning Equipments	40000.00	60000.00		1029754.
Feachers Salary	479903467.00	517794952.00	170124900.00	7152499163.
Committed Laiblity for the year 2016-17	671586900.00	724496000.00	238174766.00	9790421468.
Part time Instructors Salary	61901034.00	83524107.00	20134404.00	1030655497.
Feachers Training	10506163.00	10128002.00	8051388.00	232075453
Block Resource Centre	67905169.00	57017635.00	40008518.00	1228939602
Cluster Resource Centre	89643227.00	107051454.00	55010798.00	1808329304
Computer Aided Education in UPS	4879640.00	2819800.00	3248837.00	133440635
Feachers Grant		0.00)	0
School Grant	16746000.00	16381000.00	9455000.00	301970000
Research & Evaluation		0.00		8829037
Maintenance Grant	16637500.00	15962500.00	6960000.00	274428480
Interventions for CWSN	16891913.00	17426234.00	8050991.00	339533483
Innovative Activities	2636007.00	3689387.00	1191731.00	54607384
SMC Training	1953345.00	1975805.0	1031679.00	34966729
Civil Works	8570812.00	8168390.0	4129180.00	204510461
Management	11795813.00	11434261.0	8030751.00	323483232
Learning Enhancement Programme	13168329.00	12894949.0	0 7164142.00	230525123
Community Mobilization	1917515.00	4137570.0	0 863640.00	40117453
KGBV Recurring	,			
KGBV Non Recurring				
Total	1482788998.00	1612640138.0	0 588163668.00	2343979328
Excess of Income Over Expenditure / Excess of	-1480055699.37	-1608826574.0	1 -583056853.80	-9818404779

Consolidated Receipts and Faymente receipts and Faymente receipts and the search receipts and the sear	SPO	Chennai	Colmbatore
Opening Balance Cash and D.D. on Hand			
Cash and D.D. on Hand			
ATSPO	8,780.00	1239771.78	
		20000.50	
Cash at Bank			
SP0*	12188782.01		70 / / 000 00
<u> </u>		0.00	7244988.99
3RC		0.00	44500.00
Cheques in Transit	12197562.01	1259772.28	7289488.99
Total	1219/302.01	1259112.20	1203400.33
Receipts Grants Received from Government of India	8096631540.00		
Grants Received from Government of Tamilnadu	5397754360.00		
12th Einanance Commision Award	0001101000.00		
Committed liability 2011-12		141365762.00	815490189.0
Committed liablity 2011-12		004000.00	
Advances Returned	20740505.051	231000.00	1202055.0
Sank Interest Other Receipts including Stale Cheques Reversed	29740505.05 3026651.52	661931.00 217888.00	<u>1393855.3</u> 1135439.5
Transfer from KGBV	3020031.32	21/000.00	1100409.0
fansier from KGBV	13527153056.57	142476581.00	818019483.9
Grand Total	13539350618.58	143736353.28	825308972,9
ayments Right to Education			
Residential School		1862000.00	77946720
ransport/Escort facility			7784673.0 5079000.0
pecial Training		9493692.00	14658830.0
ree Text Book		9493092.00	68900.0
eaching Learning Equipments			0.0
Feachers Salary		11009100.00	494842500.0
Part time Instructors Salary		15369315.00	62058614.0
eachers Training		5198249.00	9517352.0
Block Resource Centre		11720769,00	57823401.5
Cluster Resource Centre		45501112.00	86462039.5
Computer Aided Education in UPS		4861047.00	4819060.0
eachers Grant			0.0
chool Grant		4828000.00	14765000.0
Research & Evaluation	8829037.00		0.0
Maintenance Grant		2442500.00	14745000.0
nterventions for CWSN nnovative Activities		9840835.00	18296219.7
SMC Training		1332565.00 297627.00	<u>1800131.0</u> 1749801.0
Civil Works		7406690.00	4142800.0
Management	60,870,537.00		10586228.0
earning Enhancement Programme	00,010,001.00	4212565.00	11767798.0
		871300.00	2225700.0
Community Mobilization			
GBV Non Recurring	1015151555		
unds Transfer to Districts	13454541732.00		823193047.
Total Closing Balance	13524241306.00	142214028.00	043133047.
Cash and Demand Draft on Hand	· · · · ·		
At SPO	5,100.00		
At DPO			
At BRC			
Cash at Bank		<u> </u> ·	· · · ·
SPO	15104212.58	 	·
)PO		347439.78	2083181
BRC		14885.50	
Cheques in Transit	45400040 50	000005.00	2115925
	<u>15109312.58</u> • 13539350618.58		825308972
Grand TOTAL	1 • 122222001010.00	143130303.20	

•

a tratated Descripte and Paymonte Account for			• . • –
Consolidated Receipts and Payments Account for			ount in Rupees
	Cuddalore	<u>Dharmapuri</u>	_Dindugal_
Opening Balance Cash and D.D. on Hand At SPO At DPO			•
		6126.00	
<u>Sash at Bank</u>			
<u>5PO</u>	1536377.50	3318361.27	1399161.7
<u>5PO</u>	37712.00	7898.87	8300.0
<u>3RC</u>	<u> </u>		0300.0
Cheques in Transit	1574089.50	3332386.14	1407461.7
Total	1014000.00	3332300.14	1407401.1
Receipts Grants Received from Government of India			
Grants Received from Government of Tamilnadu			
3th Finanance Commision Award		+	
Und Received from SPO	504768705.00	615603223.00	392196594.0
Jun Received from SPO Jommitted liablity 2011-12	0.00	010000220100	0,0
Advances Returned		0	0.0
Bank Interest	824666.00	835051.00	890706.0
Other Receipts including Stale Cheques Reversed	679475.22	527033.63	329511.4
Transfer from KGBV			
Total	506272846.22	616965307.63	393416812.
Grand Total	507846935.72	620297693.77	394824273.
Payments			
light to Education			
Residential School	0.00		0.
Transport/Escort facility	456000.00	1144500.00	2080300.
Special Training	2703959.50	5144564.00	8043995.
Tree Text Book	90300.00	26200.00	98900.
Feaching Learning Equipments	20000.00	70000.00	20000.
Teachers Salary	261454484.00	428820597.00	165857984.
Part time Instructors Salary	42502056.75	35591497.00	34529239.
Ceachers Training	7126392.00	5603556.00	7136854.
Block Resource Centre	28595842,00	31613513.00	48084487.
Cluster Resource Centre	85118497.00	57933374.00	63042795.
Computer Aided Education in UPS	4732155.00	4411244.00	4496780.
eachers Grant	0.00		0.
School Grant	11427000.00	9661000.00	10432000.
Research & Evaluation	0.00		0.
Maintenance Grant	10635000.00	10275000.00	9410000
nterventions for CWSN	13029754.00	7692203.00	12885036.
nnovative Activities	2634287.00	2269524.00	1797115.
SMC Training	1302421.00	1168260.00	1159022.
Sivil Works	16837720.00	4344680.00	6399870
Management	7544753.00	6747110.00	9204019
earning Enhancement Programme	8714571.00	7179278.00	8116438
	1629890.00	451065.00	1572000
Community Mobilization			
GBV Non Recurring			
unds Transfer to Districts			
fotal	506555082.25	620147165.00	394366834
Closing Balance			
Cash and Demand Draft on Hand			
	·{	<u></u>	
		·	
At BRC	. 800.00		ļ
Cash at Bank		ļ	
	1270076 50	138842.90	440953
DPO BRC	1270076.50 20976.97	138842.90	440953
Cheques in Transit	20010.01		10:00
TOTAL	1291853.47	150528.77	457439
Grand TOTAL	507846935.72		

Consolidated Receipts and Furtherins Record for			ount in Rupees
Opening Balance	Erode	Kancheepuram	Kanyakumari
Cash and D.D. on Hand			
ATISPO			
			0.00
AtBRC Cash at Bank			
SPO *			
DP.O	4709581.60	1879550.85	106514.0
BRC.	36685.11	28000.00	13471.2
Cheques in Transit	4746266.71	1907550.85	440005.0
Total	4140200.11	1907000.00	119985,2
Grants Received from Government of India			·
Grants Received from Government of Tamilnadu			
12th Finanance Commision Award			· ·
Jund Received from SPO Committed liability 2011-12	593603961.00	550502648.00	133494719.0
Advances Returned			0.0
Bank Interest	942121.51	925963.60	588074.0
Other Receipts including Stale Cheques Reversed	2715635.48	7608983.79	628023.0
ransfer from KGBV			
	597261717.99	559037595,39	134710816.0
Grand Total	602007984.70	560945146.24	134830801.2
Payments			
Right to Education			
Fransport/Escort facility	4040000.00		0.0
Special Training	<u>1812000.00</u> 4301492.00	502500.00	1662000.0
ree Text Book	23550.00	5889948.00	<u>1999990.0</u> 0.0
Teaching Learning Equipments	60000.00	100000.00	
Teachers Salary	343768752.00	300869320.00	14542200.0
Part time Instructors Salary	36831637.00	45780022.00	16755581.0
eachers Training	7895811.00	7844259.00	4183017.0
Block Resource Centre	68048288.00	45156676.00	13737889.0
Computer Aided Education in UPS	62736265.00	64675736.00	44781320.0
eachers Grant	4956256.00	4691743.00	4280762.0
School Grant	13203000.00	11495000.00	0.0 5462000.0
Research & Evaluation	0.00	11430000.00	<u> </u>
Aaintenance Grant	13555480.00	10602500.00	3862500.0
nterventions for CWSN	11031785.00	12954850.00	7903252.0
nnovative Activities SMC Training	2774264.00	1108109.00	1244463.0
Sivil Works	1756533.00	1352633.00	589199.0
lanagement	7878320.00	24033250.00	3440020.0
earning Enhancement Programm ϵ	9161527.00 10022432.00	10278686.00	<u>5861919.0</u> 3389218.0
Community Mobilization	1993500.00	1443275.00	782900.0
GBV Recurring			102300.0
GBV Non Recurring unds Transfer to Districts			
otal	601810892.00	557500804.00	134478230.0
losing Balance	001010032.00		13447 0230.1
ash and Demand Draft on Hand			· · · · · · · · · · · · · · · · · · ·
ALSPO			
t BRC			•
ash at Bank			
PO	160740 56	2402240 04	000476
PO	<u>162710.56</u> 34382.14	<u>3423342,24</u> 21000.00	<u>339146.</u> 13425.
heques in Transit			
OTAL	197092.70		352571.2
Srand TOTAL	602007984.70	560945146.24	134830801.

* 2465

.-

ى بىلىغى بىلىغى بىلىغى بىلىغى ۋىلىغۇرىغان ۋىلىغى بىلىغى بىلىغى بىلىغى بىلىغى بىلىغى بىلىغى بىلىغى بىلىغى بىلىغ تەرىپىلىغى بىلىغى بىل

the Abbien Territoria			
Sarva Shiksha Abhiyan- Tamilnadu - SSA Scheme Consolidated Receipts and Payments Account for	•		•
the user ended 31st March 2017	Karur		mount in Rupees
Opening Balance Cash and D.D. on Hand	<u>narur</u>	Krishnagiri	Madurai
Cash and b. b. on trand			
A SPO			
A BRC Cash at Bank			<u> </u>
ISP0			
IDPO	1328480.00	4500004 00	
BRC	8000.00	4586284.00	
Cheques in Transit		18275.45	15000.0
Total	1336480.00	4604559.45	3420044.1
Receipts Grants Received from Government of India			
Grants Received from Government of Tamilnadu			
113th Finanance Commision Award			
Fund:Received from SPO Committed Liablity 2011-12	261073069.00	666075010 5	
Advances Returned	2 <u>01073069.00</u>	666375913.00	448348677.0
Bank interest		0.00	0.00
Other Receipts including Stale Cheques Reversed	563374.26	1159669.45	992633.5
	3729974.70	1811347.58	1011216.20
Total	265366417.96		0.00
Grand Total	266702897.96	<u>669346930.03</u> 673951489.48	450352526.70
Payments		013931409.48	453772570.89
Right to Education			
Residential School Transport/Escort facility	0.00	12974890.00	
Special Training	0.00	699000.00	275000.00
Free Text Book	2012592.00	2597108.00	<u> </u>
Teaching Learning Equipments	52050.00	75700.00	88300.00
Teachers Salary	0.00	310000.00	0.00
Part-time Instructors Salary	143203200.00	430166810.00	229413000.00
Teachers Training	20263492.00	39597176.00	30789490.00
Block Resource Centre	27252499.00	6504982.00	7774113.00
Cluster Resource Centre	31447906.00	48333660.22 61985309.00	41809588.00
Computer Aided Education in UPS	3912426.00	4501341.00	70285016.00
School Grant	0.00	0.00	0.00
Research & Evaluation	5853000.00	11259000.00	10177000.00
Maintenance Grant	0.00	0.00	0.00
Interventions for CWSN	5865000.00 7288185.00	12712500.00	9212500.00
nnovative Activities	1232133.00	10210820.00	14695306.00
Civil Works	694309.00	1612891.00	1568079.00
Management	2201200.00	10883250.00	<u>1204253.00</u> 5840640.00
earning Enhancement Programme	6812109.00	8446939.00	8248742.00
Community Mobilization	4429831.00	8322817.00	7980000.00
GBV Non Recurring	339450.00	571300.00	1236500.00
unds Transfer to Districts			
ota			
Josing Balance	266271212.00	673439214.22	453263276.00
ash and Demand Droff on Hand			
	— <u> </u>		
At BRC		10945.00	
ash at Bank		10945.00	·
PO		— — <u> </u>	
RC	419777.82	481102.58	486794.89
heques in Transit	11908,14	20227.68	22500.00
OTAL	431685.96	512275.26	509294.89
	266702897.96	673951489.48	009294.89

ŕ

e e

,				
	Sawa Shiksha Abhiyan- Tamilnadu - SSA Scheme	•		
].	consolidated Receipts and Payments Account for	•		
1	the vear ended 31st. March 2017			nount in Rupees)
	Opening Balance	Nagapattinam	Namakkal	Perambalur
	Reach and D.D. on Hand	<u> </u>	<u> </u>	
	At SPO			
	(A) BR(:			
h Se a	Cash at Bank			
	DPO	2364768.00	404700 50	
	BRC	42846.63	461782.52	5421888.92
-	Cheques in Transit		24321.00	10000.00
	Total Receipts	2407614.63	484104.12	5431888.92
	Grants Received from Government of India	<u> </u>		
	Grants Received from Government of Tamilnadu	— — — — —		
	13th Finanance Commision Award			
	13th Finanance Commision Award Fund Received from SPO Committed Liablity 2011-12	372744155.00	356185132.00	376195012.00
	Advances Returned	0.00		0.00 376077.28
	Bank Interest	763505.82	744326.92	754805.00
	Other Receipts including Stale Cheques Reversed	465471.49	3963394.80	2423772.78
	Total	373973132:31		
	Grand Total	376380746.94	360892853.72 361376957.84	379749667.06
100	Payments			385181555.98
Set 21	Right to Education	— — – – – – – – – – – – – – – – – – – –		
	Residential School Transport/Escort facility			
	Special Training		417000.00	0.00
13	Free Text Book	<u>4021199.00</u>	6844685.00	8352042.00
1	leaching Learning Equipments	<u>33750.00</u> 0.00	44500.00	31550.00
	Teachers Salary	195559400.00	0.00	0.00
. (j.)	Part time Instructors Salary Teachers Training	33365529.84	27891495.00	31780297.45
1	Block Resource Centre	4409132.00	4810968.00	5095719.00
5	Eluster Resource Centre	49269504.00	42913574.00	11355415.50
	Computer Aided Education in UPS	4506752.00	37572218.00 4022615.00	64768200.00 4564252.00
	School Grant	0.00	0.00	<u>4304252.00</u> 0.00
÷١	Research & Evaluation	8297000.00	7007000.00	7210000.00
. П	Maintenance Grant	0.00	0.00	0.00
개	nterventions for CWSN	12080457.00	7245000.00	7117500.00
ൂ╞	nnovative Activities MC Training	1203987.00	2301628.00	9242179.00 2141366.00
្រុ	livil Works	946183.00	869775.00	886593.00
۲l :	lanagement	5523000.00 9543459.00	4174000.00	4175000.00
۰Ľ	earning Enhancement Programm ϵ	6252100.00	8355932.52 5279065.00	7278691.00
Ē	ommunity Mobilization	1150900.00	1340585.00	<u>5281136.00</u> 897750.00
_ [Խ	GBV Non Recurring			
Ŀ	unds Transfer to Districts			
	losing Balance	375538339.84	358095930.52	383236590.95
C	ash and Demand Draft on Hand			
- [A	t SPO			
Ŕ	t BRC			
	ash at Bank			
IS	PO	·		
D	PO	820878.70	3251017.44	1929964.47
ľ	heques in Transit	21528.40		15000.56
T		842407.10	2004007.00	
	rand TOTAL	376380746.94	<u>3281027.32</u> 361376957.84	1944965.03 385181555.98
		01000140.34	301370937,04	202101222.98

والمستحد والمستحد والمستحد المستحد

	·		
Sarva Shiksha Abhiyan- Tamilnadu - SSA Scheme		• .	
Consolidated Receipts and Payments Account for		· (A	mount in Rupe
	Pudukottai	Ramanathapuram	Salem
Opening Balance Cash and D.D. on Hand At SPO At DPO			
ATSPO			
At BRC Cash at Bank		18369.00	
[SPO			
	4317828.00	6090048.75	1903521
BRC Cheques in Transit	19504.95	20430.60	31421
Total	4237020.05		
Receipts	4337332.95	6128848.35	1934943
Grants Received from Government of India			
Grants Received from Government of Tamilnadu			
13th Finanance Commision Award			
Fund Received from SPO Committed liability 2011-12	489416564.00	280618420.00	841257299
Advances Returned			
Bank Interest	1033157.76	787447.79	1065045.
Other Receipts including Stale Cheques Reversed	396418.01	1598564.00	1762369
Total			
Grand Total	490846189.77 495183472.72	283004431.79	844084713.
Rayments	495183472.72	289133280.14	846019657.
Right to Education			
Residential School			
Transport/Escort facility			
Special Training	4443173.00	5202617.00	1062000.
Free Text Book	60650.00	34750.00	<u>7579734.</u> 69700.
Teaching Learning Equipments Teachers Salary	200000.00	0.00	
Part time Instructors Salary	272901838.00	124027300.00	556479183.
Teachers Training	34605041.00	16800583.00	52567522.
Block Resource Centre	<u>4903327.00</u> 33953890.00	4989532.00	9605350.
Cluster Resource Centre	75668129.00	<u>34642655.00</u> 51600527.00	48572083.
Computer Aided Education in UPS	4729716.00	4607664.00	88754659. 4874219.
Teachers Grant School Grant	0.00	0.00	0/4219.
Research & Evaluation	11025000.00	8228000.00	12568000.
Maintenance Grant	0.00	0.00	0.
Interventions for CWSN	11560000.00	7195000.00	13020000.
Innovative Activities	1629584.00	8269769.00	16509998.
SMC Training Civil Works	1456226.00	1051472.00	3507645. 1768375.
Management	9775960.00	3768780.00	6279570.0
Learning Enhancement Programme	8155459.00	9584018.00	9930026.
Community Mobilization	8350300.00	6099332.00	9899559.0
Community Mobilization	1114350.00	788850.00	2102400.
KGBV Non Recurring			
unds Transfer to Districts	105047404		
Closing Balance	495017401.00	288394738.00	845170023.
Cash and Demand Draft on Hand			
At SPO			
At DPO		· · · · · · · · · · · · · · · · · · ·	•
At BRC		3663.00	·
Cash at Bank			
	146,551.28	740007.05	
BRC	146,551.28	716807.25	818212.
Cheques in Transit			
Grand TOTAL	166071.72	738542.14	849634.
	495183472.72	289133280.14	846019657.

Consolidated Receipts and Payments Account for		(Amo	ount in Rupees)
the year ended 31st March 2017	Sivagangai	Thanjavur	Theni
Opening Balance			
Opening Balance Cash and D.D. on Hand At SPO			
ALSPO			
AT DPO AT BRC			
Cash at Bank			
SPO			
DPO	2874433.05	1696800.71	1200152.76
BRC	12000.00	22915.00	11656.00
Cheques in Transit	2000422.05	4740745 74	4044000 70
Total	2886433.05	1719715.71	1211808.76
Receipts Grants Received from Government of India			
Grants Received from Government of Tamilnadu			
13th Einanance Commision Award			
Fund Received from SPO Committed Liability 2011-12	324891810.00	337142302.00	209682203.00
Committed liablity 2011-12	0.00		
Advances Returned	0.00	1007040 50	E70040.00
Bank Interest Other Receipts including Stale Cheques Reversed	673984.00 1330747.74	1067619.52 844827.90	570618.00
Transfer from KGBV	1000/4/./4	044027.80	100010.00
Total	326896541.74	339054749.42	211818831.00
Grand Total	329782974.79	340774465.13	213030639.70
	040104011110		
Payments			
Right to Education Residential School			
Transport/Escort facility	Ö.00		381000.0
Special Training	4425760.00	4934200.00	4582320.0
Free Text Book	56650.00	4304200.00	48650.0
Teaching Learning Equipments	0.00		
Teachers Salary	163359497.00	125822212.00	90882300.0
Part time Instructors Salary	16893800.00	31218833.00	18481495.0
Teachers Training	4989493.00	6493087.00	4231503.0
Block Resource Centre	40053196.63	32694496.00	18558634.0
Cluster Resource Centre	45824854.00	79229718.00	36797345.0
Computer Aided Education in UPS	4271891.00	4513504.00	3008381.0
Teachers Grant	0.00	0.00	
School Grant	9236000.00	10761000.00	5222000.0
Research & Evaluation	0.00	0.00	0050000 0
Maintenance Grant Interventions for CWSN	8140000.00	10120000.00	3956000.0
Innovative Activities	8225925.00 1459407.00	9244453.00 1822033.00	<u>7055184.0</u> 1053590.0
SMC Training	988308.00	1348329.00	482209.0
Civil Works	3604500.00	3994274.00	
Management	10054942.00	8748435.00	10817001.0
Learning Enhancement Programme	6749000.00		
Community Mobilization	858000.00	1286400.00	580800.0
KGBV Recurring			
KGBV Non Recurring			
Funds Transfer to Districts	329191223.63	340172638.00	212803076.0
Closing Balance	_023131220.03	040112000.00	1120000101
Cash and Demand Draft on Hand			
At SPO			
At DPO			
At BRC			
Cash at Bank			
SPO			
DPO BRC	573750.79 18000.37		
Cheques in Transit	<u> </u>	<u> </u>	
TOTAL	591751.16	601827.13	227563.
Grand TOTAL	329782974.79		

....

he year ended 31st_March 2017	The Nileria	Thiruchirappalli	Thirunelveli
pening Balance	The Nilgris	Innucintappant	i illi ditelveli
ash and D.D. on Hand	<u> </u>		
SPO			
TSPO			
ash at Bank PO			
PO	883615.15	1464001.50	3610608.00
	4000.80	23636.18	185506.97
hegues in Transit			
iotal	887615.95	1487637.68	3796114.97
Peceints			•
Stants Received from Government of India			
Cropts Received from Government of Tamilnadu			
Starts Received from Covernment of Fernindud 3th Finanance Commission Award und Received from SPO Committed liability 2011-12	400070000 00	376196657.00	373957542.00
und Received from SPO	123670666.00		<u>373957542.00</u> 0.00
Advances Returned		· -	
Bank Interest	836474.00	962532.00	1072379.7
other Receipts including Stale Cheques Reversed	1020130.27	838763.67	830212.6
Transfer from KGBV			
Total	125527270.27	377997952.67	375860134.3
Grand Total	126414886.22	379485590.35	379656249.29
Payments	· · -		•
Right to Education			
Residential School	5712697.00		0.0
Transport/Escort facility	10701936.00		1575000.0
Special Training	1607586.00	4712967.00	7012533.0
Tree Text Book	12050.00	32100.00	67300.0
Feaching Learning Equipments		-	0.0
Teachers Salary	32504100.00	147734500.00	111655300.0
Part time Instructors Salary	9071419.00	40232414.00	25607576.0
Teachers Training	2196646.00	7948686.00	8955152.0
Block Resource Centre	19460860.00	32286142.00	62895272.0
Cluster Resource Centre	<u>19965761.00</u>	79967614.00	91509776.0
Computer Aided Education in UPS	2256775.00	4757752.00	4724102.0
Teachers Grant		0.00	0.0 14184000.0
School Grant	3565000.00		<u>14184000.0</u> 0.0
Research & Evaluation	2950000.00		6640000.0
Maintenance Grant Interventions for CWSN	3300625.00		15062949.0
Innovative Activities	1113703.00		1699044.0
SMC Training	429777.00		808258.0
Civil Works	1724900.00		3461300.0
Management	6636189.00		9715757.0
Learning Enhancement Programme	2652600.00		
	435100.00		2101350.
Community Mobilization		· · · · · · · · · · · · · · · · · · ·	
KGBV Non Recurring			
Funds Transfer to Districts	126297724.00	377378773.47	378248581.
Total	120291124.00	<u> </u>	010240001
Closing Balance Cash and Demand Draft on Hand			
At SPO	+	· ·	
At DPO			
	<u> </u>	<u> </u>	1125.
At BRC			†
Cash at Bank		<u>+</u>	0
<u>SPO</u>	111227.4	2 2079746.17	
BRC	5934.8	27070.71	107714
Cheques in Transit			4407000
TOTAL	117162.2		
Grand TOTAL	126414886.2	2 379485590.3	379656249

• •	۰.		
arva Shiksha Abhiyan- Tamilnadu - SSA Scheme onsolidated Receipts and Payments Account for		· (Am	ount in Rupees)
onsolidated Necepts and Fusilities recourt for	Thirmellur 1	Thiruvannamalai	Thiruvarur
noning Balance	Thiruvallur		muvaru
ash and D.D. on Hand			
(<u>SPO</u>			
ash at Bank			
PO PO	2721333.96	4410540.99	11511036.00
	21086.00	137959.88	10000.00
hegues in Transit			44504000 00
otal	2742419.96	4548500.87	11521036.00
eceipts			·
Grants Received from Government of India Grants Received from Government of Tamilnadu		· · _	
3th Finanance Commision Award			
und Received from SPO	534233544.00	680799757.00	365837794.0
Advances Returned		12000.00	
Bank Interest	1077403.00	1304556.52	850218.9
Other Receipts including Stale Cheques Reversed	921155.56	2469738.44	2578467.5
ransfer from KGBV	50000400 50	684586051.96	369266480.5
otal	536232102.56 538974522.52		380787516.5
Grand Total			
Payments			
Residential School			
Transport/Escort facility	3839400.00	4731300.00	
Special Training	9693992.00	6203082.00	
Tree Text Book	80900.00		56700.0
Teaching Learning Equipments	40000.00		222603500.0
leachers Salary	275276067.00		
Part time Instructors Salary	7800680.0		
Teachers TrainingBlock Resource Centre	47431944.0		
Cluster Resource Centre	63040755.0	69184705.00	
Computer Aided Education in UPS	4942626.0	0 3858490.00	4532214.
Teachers Grant		4 4059000 00	7318000.
School Grant	10921000.0	0 14058000.00	1310000.
Research & Evaluation Maintenance Grant	10920000.0	0 14855000.00	6815000.
Interventions for CWSN	12798048.0	*	8887591.
Innovative Activities	1861023.0	0 2719901.00	
SMC Training	1328926.0		
Civil Works	20574410.0		
Management	7323059.0		
Learning Enhancement Programme	1199850.0		
Community Mobilization	1100000		
KGBV Non Recurring		· · · · · · · · · · · · · · · · · · ·	
Funds Transfer to Districts	538359306.0	688325042.0	0 380559998
Total Closing Balance			
Cash and Demand Draft on Hand			
At SPO			
At DPO	╉───────────		
At BRC	} ·	<u>_</u>	
Cash at Bank	┼──────		
<u>SPO</u>	595443.	52	
BRC	19773.	00 160664.	
Cheques in Transit	615216	52 809510.	83 22751
TOTAL Grand TOTAL	538974522		

he year ended 31st_March 2017			ount in Rupees
	Thoothukudi	Vellore	Villupuram
Opening Balance Cash and D.D. on Hand At SPO			
At SPO			
At DPO ·			
AT BRC			48621.0
Cash at Bank SPO			
DPO	4806592.90	3743913.70	1790551.7
BRC	925462.19	44142.59	80622.7
Cheques in Transit		0.00	
lotal	5732055.09	3788056.29	1919795.5
Receipts		· ·	
Grants Received from Government of India		,	
Grants Received from Government of Tamilnadu		,	
13th Finanance Commision Award	00000024 00	905520606 00	002207640.0
13th Finanance Commision Award Fund Received from SPO Committed Liablity 2011-12	238868371.00	805520606.00	<u>903307648.0</u> 0.0
Advances Returned	· · · ·		871000.0
Bank Interest	731590.59	1534624.13	2023938.8
Other Receipts including Stale Cheques Reversed	322222.64	1198674.50	1789625.1
Transfer from KGBV			
Total	239922184.23	808253904.63	907992211.9
Grand Total	245654239.32	812041960.92	<u>909912007.5</u>
Payments			
Right to Education			
Residential School			
Transport/Escort facility		1245000.00	
Special Training	5561902.00	4747214.00	17592192.0
Free Text Book	61450.00	113950.00	85900.0
Teaching Learning Equipments	07040400 00	40000.00	60000.0
Teachers Salary	67219400.00 7309163.00	479903467.00 61901034.00	51779495 83524107.0
Part time Instructors Salary	5627844.00	10506163.00	10128002.0
Teachers Training Block Resource Centre	41860484.00	67878144.00	57555635.0
Cluster Resource Centre	61306236.00	89643227.00	107522954.0
Computer Aided Education in UPS	4836906.00	4879640.00	2819800.0
Teachers Grant			0.0
School Grant	10235000.00	16746000.00	16381000.0
Research & Evaluation			0.0
Maintenance Grant	4617000.00	16637500.00	15962500.
Interventions for CWSN	12114468.00	16875781.00	17426234.
Innovative Activities	891365.00	2636007.00	3689387.
SMC Training	833938.00	1953345.00	1975805.
Civil Works	3981710.00 8730338.00	8946252.00 11850073.00	<u>28728</u> 492. 11470261.
Management Learning Enhancement Programme	8730338.00	13168329.00	12894949.
	432000.001	1917515.00	4137570.
Community Mobilization	402000.00	1011010.00	
KGBV Non Kecurring			
Funds Transfer to Districts		044 5000 44 00	000740740
Total	243625834.00	811588641.00	909749740.
Closing Balance Cash and Demand Draft on Hand	┼───┼		
At SPO	┼── ・ ── ┼		
At DPO	<u> </u>	7526.00	1360.
At BRC	+t		
	┼───┤		· ·
Cash at Bank		· · · · ·	· ·
DPO	1017239.40	405765.78	100920
BRC	974165.92	40028.14	59986
Cheques in Transit	37000.00	452240.00	162267
TOTAL	2028405.32 245654239.32	<u>453319.92</u> 812041960.92	

ne vear ended 31st_March 2017	Virudhunagar	Total
pening Balance	•	
ash and D.D. on Hand it SPO it DPO		0700 0
		<u> </u>
		93116.5
ash at Bank		
PO		12188782.0
PO	3392970.99	94180733.7
RC	12254.44	1855610.6
heques in Transit	0.405005.40	. 0.0
otal	3405225.43	109566794.7
Areceipts // Constraints Received from Government of India		8096631540.0
Grants Received from Government of India		5397754360.0
3th Finanance Commision Award		0.0
Jud Received from SPO	341192790.00	13454541732.0
committed liability 2011-12	011102100.00	_0.0
und Received from SPO committed liability 2011-12 dvances Returned		1490077.2
ank Interest	891495.76	58264275.2
ther Receipts including Stale Cheques Reversed	4215318.44	53957065.0
ransfer from KGBV		0.0
otal	346299604.20	27062639049.
Grand Total	349704829.63	27172205844.2
Payments		
light to Education		1862000.
Residential School		26472260.
ransport/Escort facility		37762936.
pecial Training	6532943.00	181288731.
ree Text Book	l	1471200.0
eaching Learning Equipments	-	1029754.0
eachers Salary	170124900.00	7152499143.
Part time Instructors Salary	20134404.00	1030703350.
eachers Training	8051388.00	194713436.
Block Resource Centre	39911018.00	<u>1210302017.</u> 1868366297.
Cluster Resource Centre	54800798.00 3248837.00	130288119.
Computer Aided Education in UPS	3240037.00	130200119.
School Grant	9455000.00	301963000.
Research & Evaluation	940000.00	8829037.
Maintenance Grant		274418480.
nterventions for CWSN	8050991.00	338602154
nnovative Activities	1191731.00	54602384
SMC Training	1031679.00	34966729
Sivil Works	4129180.00	230488321
Management	8003251.00	324234935
earning Enhancement Programme	7164142.00	- 230525123
	863640.00	40117453
Community Mobilization		0
GBV Non Recurring		<u>0</u> 0 13454541732
unds Transfer to Districts	349653902.00	27128186594
Total	00.2066600	
Cash and Demand Draft on Hand	+·	
At SPO	1	5100
At DPO	- <u> </u>	8886
At BRC	+	16533
	<u> </u>	
Cash at Bank	┽╾┵╵━───┼╸	15104212
<u>SPO</u>	33687.65	25149520
BRC	17239.98	1835998
	· · ·	37000
Cheques in Transit	50927.63	42157250



TAMILNADU STATE MISSION OF EDUCATION FOR ALL

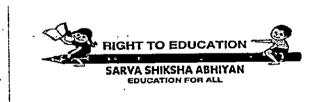
SARVA SHIKSHA ABHIYAN

TAMILNADU

CONSOLIDATED AUDITED ANNUAL ACCOUNTS

OF KGBV

FOR THE YEAR 2016-17



STATE PROJECT DIRECTORATE DPI Campus, College Road Chennai-600 006

TAMILNADU STATE MISSION OF EDUCATION FOR ALL SARVA SHIKSHA ABHIYAN TAMILNADU KGBV SCHEME

BALANCE SHEET AS AT 31st MARCH 2017

<u> <u> </u></u>	Amount	Amount in Rs.			
sources of Funds	Current Year	Previous Year			
capital Fund					
opening Balance	23,614,815.15	48,627,238.61			
icess of Income over Expenditure / Excess of Expenditure over Income for the year	-5,124,192.42	-25,012,423.46			
Grand Total	18,490,622.73	23,614,815.15			
	·				
Application of Funds					
Fixed Assets	46,984.00	46,984.00			
Current Assets, Loans and Advances					
Current Assets					
Cash and D.D. on Hand	161,340.07	150,752.50			
Cash at Bank	18,282,298.66	23,417,078.65			
		0.00			
Loans and Advances	0.00	0.00			
Total	18,443,638.73	23,567,831.15			
Less: Current Liabilities	0.00	0.00			
Net Current Assets	18,490,622.73	23,614,815.15			
Grand Total	18,490,622.73	23,614,815.15			

As per our report of even date annexed, For Venkat & Rangaa Chartered Accountants FRN 004597S Place: Chennai Date : 25.10.2017 S.Manisekaran Partner M.No.026400

:

For TAMILNADU STATE MISSION OF EDUCATION FOR ALL

M KI State Project Director 14/16

TAMILNADU STATE MISSION OF EDUCATION FOR ALL

SARVA SHIKSHA ABHIYAN

TAMILNADU

KGBV SCHEME

INCOME AND EXPENDITURE ACCOUNT FOR THE YEAR ENDED 31st MARCH 2017

	Amount in Rs.		
Income	Current Year	Previous Year	
Grants Received from Government of India	114,498,000.00	99,672,000.00	
Grants Received from Government of Tamilnadu	76,332,000.00	67,638,000.00	
Bank Interest	2,674,090.83	2,342,305.27	
Other Receipts including Stale Cheques Reversed	96,211.37	394,187.96	
Total	193,600,302.20	170,046,493.23	
Expenditure.			
Recurring Expenditure	190850627.62	190,583,916.69	
Non - Recurring Expenditure	7873867.00	4,475,000.00	
Total	198,724,494.62	195,058,916.69	
Excess of Income over Expenditure / (-) Excess of Expenditure over Income for the year	-5,124,192.42	-25,012,423.46	

As per our report of even date annexed,

For TAMILNADU STATE MISSION OF EDUCATION For Venkat & Rangaa FOR ALL **Chartered Accountants** ND R. RN 004597S Place: Chennai Chennal GXI Date : 25.10.2017 5 FRN: 004597 State Project Director S.Manisekaran 15/16 Partner ered P M.No.026400

• • • • • •

TAMILNADU STATE MISSION OF EDUCATION FOR ALL SARVA SHIKSHA ABHIYAN TAMILNADU KGBV SCHEME

RECEIPTS AND PAYMENTS ACCOUNT FOR THE YEAR ENDED 31st MARCH 2017

2

Amount in Rs.

	Amount in Rs.			
Opening Balance	Current Year	Previous Year		
Cash and D.D. on Hand	· · ·			
At SPO				
At DPO				
At BRC	150,752.50	349,671.00		
Cash at Bank				
SPO	10,903,052.00	20,316,699.00		
DPO	4,407,240.85	17,286,989.45		
BRC	8,106,785.80	10,622,578.16		
Cheques in Transit				
Total	23,567,831.15	48,575,937.61		
Receipts	_			
Grants Received from Government of India	114,498,000.00	99,672,000.00		
Grants Received from Government of Tamilnadu	76,332,000.00	67,638,000.00		
Transfer between schemes	· ·	\		
Advances Returned	0.00	4,317.00		
Bank Interest	2,674,090.83	2,342,305.27		
Other Receipts including Stale Cheques Reversed	96,211.37	394,187.96		
Total	193,600,302.20	170,050,810.23		
Grand Total	217,168,133.35	218,626,747.84		
Payments				
Recurring Expenditure	190,850,627.62	190,583,916.69		
Non - Recurring Expenditure	7,873,867.00	4,475,000.00		
Return to SPO		0.00		
Total	198,724,494.62	195,058,916.69		
Closing Balance				
Cash and D.D. on Hand				
At SPO	<u> </u>			
At DPO	·			
At KGBV	161,340.07	150,752.50		
Cash at Bank	· · · · · · · · · · · · · · · · · · ·			
SPO	697,125.00	<u></u>		
DPO	7,323,746.75			
At KGBV	10,261,426.91	8,106,785.80		
Cheques in Transit				
Total	18,443,638.73			
Grand Total	217,168,133.35	218,626,747.84		

As per our report of even date annexed,

Place: Chennai Date :25.10.2017 Bate: 25.10.2017 Fight Restaurantion of the second sec For TAMILNADU STATE MISSION OF EDUCATION FOR ALL

۲×۱ State Project Director

Sarva Shiksha Abhiyan - Tamil Nadu - KGBV Scheme		•	
Consolidated Balance Sheet as at 31 March 2017		(A1	mount in Rupees)
	SPO	Cuddalore	Dharmapuri
Sources of Funds			
Capital Fund			
Opening Balance	1336150014.00		34
Excess of Income over Expenditure,	192235664.00		
Total	1528385678.00	0.00	0.00
State Project Directorate Account			
Opening Balance		52512616.00	76620411.00
Current Year		7049254.00	12617405.00
Total	1528385678.00	59561870.00	89237816.00
Grand Total		59561870.00	89237816.00
Application of Funds			
Fixed Assets		46984.00	
Current Assets, Loans and Advances			
Current Assets			
Cash and D.D. on Hand		0.00	3821.00
Cash At Bank	697125.00	448282.00	646937.00
Cheques in Transit			
Loans and Advances		0.00	0.00
Total Current Assets	697125.00	448282.00	650758.00
Less: Current Liabilities			
Nett Current Assets	697125.00	448282.00	650758.00
Funds transfer to districrts			, ,
Opening Balance	1325246962.00)	
Current Year	202439498.00		
Total	1527686460.00		
Income and Expenditure Account			
Opening Balance		52024578.00	76402482.0
Current Year		7042026.00) 12184576.0
Total	1527686460.0	0 59066604.00	88587058.0
Grand Total	1528383585.0	0 59561870.00	89237816.0

arva Shiksha Abhiyan - Tamil Nadu - KGBV Scheme			(A	moun	t in Rupees)
Consolidated Balance Sheet as at 31 March 2017	Erode		Karur		shnagiri
Sources of Funds					
Capital Fund					
Opening Balance					
Excess of Income over Expenditure					0.00
Total	0.00		0.00		
State Project Directorate Account					93294169.00
Opening Balance	159782356.00	┼───	25868601.00		16559450.00
Current Year	24343842.00	┦╼╼	3983481.00	┼───	109853619.00
Total	184126198.00		29852082.00	+	109853619.00
Grand Total	184126198.00) 	29852082.00	/	109855015.00
Application of Funds					
Fixed Assets	·			+	
Current Assets, Loans and Advances					
Current Assets					83213.20
Cash and D.D. on Hand	0.0		0.00		789715.46
Cash At Bank	1359276.0	0 7	175686.	99	709710.40
Cheques in Transit					0.00
Loans and Advances	0.	00		00	872928.66
Total Current Assets	1359276.	07	175686	.99 	
Less: Current Liabilities		_+-			872928.66
Nett Current Assets	1359276	.07	175686	.99 	
Funds transfer to districrts					
Opening Balance		}-			
Current Year		_+			
Totai					<u> </u>
Income and Expenditure Account	·		2583338	30 54	92733787.2
Opening Balance	15839809				16246903.
Current Year	2436883			+	108980690.
Total	18276692		} −−−	29676395.01 10 29852082.00 10	
Grand Total	1841261	98.00			·

103.4

÷.

「「「「「「「」」」」というというというというという。

•		·······	
Sarva Shiksha Abhiyan - Tamil Nadu - KGBV Scheme 🕠	,		
Consolidated Balance Sheet as at 31 March 2017	-	· (Ai	mount in Rupees)
	Namakkal	Perambalur	Salem
Sources of Funds			
Capital Fund			
Opening Balance			
Excess of Income over Expenditure			
Total	0.00	0.00	0.00
State Project Directorate Account			
Opening Balance	54888467.00	29217963.00	281080195.00
Current Year	3635723.00	3984130.00	42210189.00
Total	58524190.00	33202093.00	323290384.00
Grand Total	58524190.00	33202093.00	323290384.00
Application of Funds			
Fixed Assets			
Current Assets, Loans and Advances			
Current Assets			
Cash and D.D. on Hand	0.00	743.00	0.0
Cash At Bank	2876848.00	174533.23	2120707.5
Cheques in Transit			
Loans and Advances	0.00	0.00	0.0
Total Current Assets	2876848.00	175276.23	2120707.5
Less: Current Liabilities	<u>.</u>		
Nett Current Assets	2876848.00	175276.23	2120707.
Funds transfer to districrts			
Opening Balance	i		
Current Year			
Total			
Income and Expenditure Account	·····		
Opening Balance	50525427.50	28788971.50	279864621.
Current Year	:. <u></u> 5121914.50	4237845.27	41305054
	55647342.00	33026816.77	321169676
Grand Total	58524190.00	33202093.00	323290384

Sarva Shiksha Abhiyan - Tamil Nadu - KGBV Scheme		•	
Consolidated Balance Sheet as at 31 March 2017		(A)	mount in Rupees)
	Sivagangai	Thiruvanamalai	Villupuram
Sources of Funds	•		•
Capital Fund			
Opening Balance			(
Excess of Income over Expenditure ,			
Total	0.00	0.00	0.00
State Project Directorate Account			
Opening Balance	23496142.00	112832709.00	351974466.00
Current Year	4055841.00	16535694.00	58634723.00
Total	27551983.00	129368403.00	410609189.00
Grand Total	27551983.00	129368403.00	410609189.00
Application of Funds			
Fixed Assets			
Current Assets, Loans and Advances			
Current Assets			
Cash and D.D. on Hand	0.00	18432.87	55130.00
Cash At Bank	267044.95	740872.94	7624829.70
Cheques in Transit			
Loans and Advances		0.00	· · · · · · · · · · · · · · · · · · ·
Total Current Assets	267044.95	5 759305.81	7679959.7
Less: Current Liabilities			
Nett Current Assets	267044.9	5 759305.81	, 7679959.7
Funds transfer to districrts			<u>-</u>
Opening Balance			
Current Year			
Total			
Income and Expenditure Account			
Opening Balance	23437282.0	0. 112609530.5	9 348548470.3
Current Year	3847656.0	15999566.6	0 54380759.
Total	27284938.0	128609097.1	9 402929229.
Grand Total	27551983.0	129368403.0	0 410609189.

, j

Consolidated Balance Sheet as at 31 March 2017		(Amount in Rupees)
	Virudhunagar	Total
Sources of Funds		
Capital Fund		
Opening Balance -		1336150014.00
Excess of Income over Expenditure 🧳		192235664.00
Total	0.00	1528385678.00
State Project Directorate Account		
Opening Balance	63678867.00	1325246962.00
Current Year	8831859.00	202441591.00
Total	72510726.00	1527688553.00
Grand Total	72510726.00	3056074231.00
Application of Funds		
Fixed Assets		46984.00
Current Assets, Loans and Advances		0.00
Current Assets		0.00
Cash and D.D. on Hand	0.00	161340.07
Cash At Bank	360439.80	18282298.66
Cheques in Transit		0.00
Loans and Advances		0.00
Total Current Assets	360439.80	18443638.73
Less: Current Liabilities		0.00
Nett Current Assets	360439.80	18490622.73
Funds transfer to districrts	· · · · · · · · · · · · · · · · · · ·	
Opening Balance		1325246962.00
Current Year		202439498.00
Total		1527686460.00
Income and Expenditure Account		•
Opening Balance .	63368577.50	1312535198.85
Current Year	8781708.70	197359856.42
Total	72150286.20	1509895055.27
Grand Total	72510726.00	3056072138.00

Sarva Shiksha Abhiyan - Tamilnadu - KGBV Scheme

1

Consolidated Income and Expenditure Account for the year ended 31st March 2017

(Amount in Rupees)

ļ

1. 12, 14 ×

for the year ended 31st March 2017		·		
. , , , , , , , , , , , , , , , , , , ,	SPO ·	Cuddalore	Dharmapuri	Erode
Income				
Grants Received from Government of India	114498000.00			
Grants Received from Government of Tamilnadu	76332000.00		•	
Bank Interest	1405664.00	46727.00	44607.00	170732,27
Other Receipts including Stale Cheques Reversed	0.00	0.00	9881.00	5746.50
Total	192235664.00	46727.00	54488.00	176478.77
Expenditure				
Recurring Expenditure		7088753.00	12239064.00	24545310.50
Non - Recurring Expenditure		0.00	0.00	0.00
Total	0.00	7088753.00	12239064.00	24545310.50
Excess of Income Over Expenditure / Excess of Expenditure Over Income	192235664.00	-7042026.00	-12184576.00	-24368831.73

Sarva Shiksha Abhiyan - Tamilnadu - KGBV Scheme				
Consolidated Income and Expenditure Account for the year ended 31st March 2017			بند. (Amo	ount in Rupees)
. ,	Karur	Krishnagiri	Namakkal	Perambalur
Income				
Grants Received from Government of India				
Grants Received from Government of Tamilnadu				
Bank Interest	17588.66	87829.18	168365.00	25009.00
Other Receipts including Stale Cheques Reversed	18466.87	36428.00	0.00	0.00
Total	36055.53	124257.18	168365.00	25009.00
Expenditure				
Recurring Expenditure	3879070.00	16371160.30	5290279.50	4262854.27
Non - Recurring Expenditure	0.00	0.00	0.00	0.00
Total	3879070.00	16371160.30	.5290279.50	4262854.27
Excess of Income Over Expenditure / Excess of Expenditure Over Income	-3843014.47	-16246903.12	-5121914.50	-4237845.27

กระส์ถึง

Sarva Shiksha Abhiyan - Tamilnadu - KGBV Scheme

Consolidated Income and Expenditure Account for the year ended 31st March 2017

(Am 1 Salem Sivagangai Thiruvanamalai Income Grants Received from Government of India Grants Received from Government of Tamilnadu Bank Interest 194138.02 17930.00 62943.40 Other Receipts including Stale Cheques 22471.00 0.00 1800.00 Reversed Total 216609.02 17930.00 64743.40 **Expenditure** Recurring Expenditure 41484164.00 3865586.05 16064310.00 Non - Recurring Expenditure 37500.00 0.00 0.00 Total 41521664.00 3865586.05 16064310.00 Excess of Income Over Expenditure / Excess -41305054.98 -3847656.05 -15999566.60 of Expenditure Over Income

- 55

Sarva Shiksha Abhiyan - Tamilnadu - KGBV Scheme						
Consolidated Income and Expenditure Account ount in Rupees) (Amount in Rupees) for the year ended 31st March 2017						
	Virudhunagar	Total				
Income						
Grants Received from Government of India			114498000.00			
Grants Received from Government of Tamilnadu			76332000.00			
Bank Interest	343891.00	88666.30	2674090.83			
Other Receipts including Stale Cheques Reversed	1418.00	0.00	96211.37			
Total	345309.00	88666.30	193600302.20			
Expenditure						
Recurring Expenditure	46927201.00	8832875.00	190850627.62			
Non - Recurring Expenditure	7798867.00	37500.00	7873867.00			
Total	54726068.00	8870375.00	198724494.62			
Excess of Income Over Expenditure / Excess of Expenditure Over Income	-54380759.00	-8781708.70	-5124192.42			

Consolidated Receipts and Payments Account for the year ended 31st March 2017		(A1	mount in Rupees)
	SPO	Cuddalore	Dharmapuri
Openenig Balance			
Cash and D.D. on Hand			
At SPO			
At DPO			
AT KGBV			513.00
Cash At Bank			
SPO	10903052.00		
DPC /	·	53691.00	14016.00
KGBV		387363.00	203400.00
Cheques in Transit			
Total	10903052.00	441054.00	217929.00
Receipts_			
Grants Received from Government of India	114498000.00		
Grants Received from Government of Tamilnadu	76332000.00		•
Fund Received from SPO		7049254.00	12617405.00
Transfer Between Schemes			
Fund Returned to SPO			
Advances Returned			
Bank Interest	1405664.00	46727.00	44607.00
Other Receipts including Stale Cheques Reversed			9881.00
Total	192235664.00	7095981.00	12671893.00
Grand Total	203138716.00	7537035.00	12889822.00
Payments			
Return to SPO			
Recurring Expenditure		7088753.00	12239064.00
Non - Recurring Expenditure		0.00	
Advance to KGBV		0.00	
Fund transfer to Districts / SPO	202441591.00	0.00	
Total	202441591.00	7088753.00	12239064.00
Closing Balance			
Cash and Demand Draft on Hand		0:00	
At SPO		0.00	
At DPC		0,00	
At KGBV			3821.00
Cash at Bank			
At SPO	697125.00	•	
At DPC		55878.00	
At KGBV		392404.00	632350
Cheques in Transit			
Total	697125.00 203138716.00	448282.00	

÷

Consolidated Receipts and Payments Account for the year ended 31st March 2017				nt in Rupees)
	Erode	Karur	Krishnagiri	Namakkal
<u>Openenig Balance</u>				
Cash and D.D. on Hand				
At SPO				
At DPO		ł·	40400.50	
AT KGBV			16492.50	
Cash At Bank	<u> </u>		· · · · · · · · · · · · · · · · · · ·	
SPO				0540000 50
DPC /	0.50	1312.00	21448.00	2549236.50
KGBV	1384265.30	33908.46	522441.28	1813803.00
Cheques in Transit				
Total	1384265.80	35220.46	560381.78	4363039.50
Receipts				
Grants Received from Government of India				
Grants Received from Government of				
Tamilnadu	· ·			-
Fund Received from SPO	24343842.00	3983481.00	16559450.00	3635723.00
Transfer Between Schemes				
Fund Returned to SPO				
Advances Returned				
Bank Interest	170732.27	17588.66	87829.18	168365.00
Other Receipts including Stale Cheques Reversed	5746.50	18466.87	36428	
Total	24520320.77	4019536.53	16683707.18	3804088.00
Grand Total	25904586.57	4054756.99	17244088.96	8167127.50
Payments				
Return to SPO				
Recurring Expenditure	24545310.50	3879070.00	16371160.30	5290279.50
Non - Recurring Expenditure		0.00		
	· · · · · · · · · · · · · · · · · · ·			·
Advance to KGBV	<u>+</u>			
Fund transfer to Districts / SPO				
Total	24545310.50	3879070.00	16371160.30	5290279.50
Closing Balance				
Cash and Demand Draft on Hand				
At SPO				
At DPC		. <u> </u>		
At KGBV		·	83213.20	
Cash at Bank				
At SPO			L	
At DPC	0.5		22308.00	
At KGBV	1359275.57	175686.99	<u>767407.46</u>	224063.50
Cheques in Transit	4070070.07	475000.00	872928.66	2876848.0
Total	1359276.07 25904586.57			

!

A.

â

Consolidated Receipts and Payments Account for the year ended 31st March 2017			(Amo	ount in Rupees)
, 	Peramabalur	Salem	Sivagangai	Thiruvanamala
Openenig Balance				
Cash and D.D. on Hand				
At SPO				
At DPO				
AT KGBV				12950.00
Cash At Bank				
SPO				
DPC	1893.00	11705.50	58860.00	138685.35
KGBV	427098.50	1203868.00		71543.06
Cheques in Transit				
Total	428991.50	1215573.50	58860.00	223178.4 ⁻
Receipts			· ·	· ·
Grants Received from Government of India				
Grants Received from Government of Tamilnadu	·	•		
Fund Received from SPO	3984.130.00	42210189.00	4055841.00	16535694.0
Transfer Between Schemes				
Fund Returned to SPO				
Advances Returned				
Bank Interest	25009.00	194138.02	17930.00	62943.4
Other Receipts including Stale Cheques Reversed		22471.00		1800.0
Total	4009139.00	42426798.02	4073771.00	16600437.4
Grand Total	4438130.50	43642371.52	4132631.00	16823615.8
Payments				
Return to SPO				
Recurring Expenditure	4262854.27	41484164.00	3865586.05	16064310.0
Non - Recurring Expenditure		37500.00		-
Advance to KGBV				
Fund transfer to Districts / SPO				
Total	4262854.27	41521664.00	3865586.05	16064310.0
Closing Balance	4202054.21	41521004.00	3803300.03	10004510.0
· · · · · · · · · · · · · · · · · · ·				
Cash and Demand Draft on Hand				
At SPOAt DPC			· ·	
AtKGBV	743.00	<u> </u>		18432.8
Cash at Bank	110.00		1	
At SPO		•	<u> </u>	1
At DPC	1970.00	12179.5	;	145461.2
At KGBV	172563.23	2108528.02		
Cheques in Transit				
Total	175276.23	2120707.52	267044.9	5 759305.

ĩ

A. A.

or the year ended 31st March 2017		Virudhunagar	unt in Rupees) Total		
• · · · · · · · · · · · · · · · · · · ·	Villupuram	viruununagar			
Openenig Balance	<mark>┼────</mark> ╀		· ·		
Cash and D.D. on Hand	<u> </u>		0.00		
			0.00		
At DPO	120797.00		150752.50		
Cash At Bank	120101.00	· · · · · · · · · · · · · · · · · · ·			
SPO			10903052.00		
DPC	1550290.00	6103.00	4407240.85		
	1754908.70	304186.50	8106785.80		
	1704000.70				
Cheques in Transit	2 (05005 70)	310289.50	23567831.15		
Total	3425995.70	310209.50	23307031.13		
Receipts			114498000.00		
Grants Received from Government of India			114490000.00		
Grants Received from Government of Tamilnadu		•	76332000.00		
Fund Received from SPO	58634723.00	8831859.00	202441591.00		
Transfer Between Schemes	0.00		0.00		
Fund Returned to SPO			0.00		
Advances Returned			0.00		
Bank Interest	343891.00	88666.30	2674090.83		
Other Receipts including Stale Cheques Reversed	1418.00		96211.37		
Total	58980032.00	8920525.30	396041893.20		
Grand Total	62406027.70	9230814.80	419609724.35		
Payments					
Return to SPO		•	0.00		
Recurring Expenditure	46927201.00	8832875.00	190850627.62		
Non - Recurring Expenditure	7798867.00	37500.00	7873867.00		
Advance to KGBV			0.00		
Fund transfer to Districts / SPO			202441591.00		
· ·	54726068.00	8870375.00	401166085.6		
Total	047200000				
Closing Balance		+			
Cash and Demand Draft on Hand		- <u> </u>	0.0		
At SPO			0.0		
	55130.0	0.0	0 161340.0		
At KGBV		<u> </u>	0.0		
Cash at Bank			697125.0		
	4412227.0	6351.0	0 7323746.7		
At DPC	3212602.7		10261426.9		
At KGBV			0.0		
Cheques in Transit Total	7679959.7	0 360439.8	18443638.7		
Grand Total	62406027.7		30 419609724.		

Sl.No		<u> </u>															
1	Name of the District	MG	SG	IED (CWSN) 2016-17	TRAINI NG 2016-17	part time teachers salary	eachers C		Civil Works		Festival Advances (BRC ,CRC & Management)	BRC	Total	Grand Total	SSA Total		
		2016-17	2016-17			2016-17	2014-15	2015-16	2016-17	2016-17	2016-17	2016-17	2016-17		Capital	General	Total
	SPO									332607	108500		441107	441107	0	441107	441107
1 0	Chennai									27000	_ 219000		246000	246000	0	246000	246000
2 0	Coimbatore								41320				41320	41320	41320	0	41320
3 0	Cuddalore												0	0	0	0	0
4 [Dharmapuri								2191040		332500		2523540	2523540	2191040	332500	2523540
	Dindigul			_							462500		462500	462500	0	462500	462500
	Erode										517000		517000	517000	0	517000	517000
	Kancheepuram				1						478000		478000	478000	0	478000	478000
	Kanyakumari				i						255500		255500	255500	0	255500	255500
	Karur				,						210000		210000	210000	0	210000	210000
+	Krishnagiri										446500		446500	446500	0	446500	446500
	Madurai				(i.			254800			477500		732300	732300	254800	477500	732300
	Nagapattinam				2						367000		367000	367000	0	367000	367000
	Namakkal				2.				620100		102500		722600	722600	620100	102500	722600
	Perambalur				250	47833			39200		342000		429283	429283	39200	390083	429283
	Pudukottai		— —		<u> </u>				2094960		470000		2564960	2564960	2094960	470000	2564960
	Ramanathapuram	╞			† ——-	1	· · · ·				417500		417500	417500	0	417500	417500
<u> </u>	Salem	 			<u>+</u>						541000		541000	541000	0	541000	541000
					1	<u> </u>			-	<u> </u>	330000		330000	. 330000	0	330000	330000
⊢+	Sivagangai	<u> </u>		139552	2				992098	2	495500		1627150	1627150	992098	635052	1627150
┝╾╼╍╍╊	Thanjavur		╊-────			<u> </u>					155000		155000	155000	0	155000	155000
┝━━━━━┽	The Nilgiris	<u> </u>			+	+	·	-·			297500		297500	297500	0	297500	297500
┝───┦	Theni	<u> </u>		177458			<u> </u>			1500	462000		640958	640958	0	640958	640958
22	Tiruchirapalli	┼────		111450	┼───	<u> · </u>		(·	1	1025900	13239	1039139	1039139	0	1039139	1039139
23	Tirunelveli	<u> </u>			+			-		<u> </u>	362500		362500	362500	0	362500	362500
24	Thiruvallur	5000	12000	<u> </u>	╉───	{				f	901696		918696	918696	0	918696	918696
<u> </u>	Thiruvannamalai		12000	<u> </u>	+	┨.───────────	 			<u>├</u>	345000		345000	345000	0	345000	345000
26	Thiruvarur	1 7000	5000	22704	4	┨╼────	2145800			<u> </u>	371500		2550004	2550004	2145800	404204	2550004
27	Thoothukudi	5000	5000	43428					. 375440	, — — — —	690260		1109128	1109128	375440	733688	1109128
28	Vellore	+	+	43420				<u> </u>	20560102		1045500		21605602	21605602	20560102	1045500	21605602
29	Villupuram	- <u> ('</u>			┣──	1	{				1010000	49026	49026	49026	0	49026	49026
30	Virudhunagar Total	10000	17000	383142	2 250	47833	2145800	254800	26914260	361107	12229356	62265	42425813	42425813	29314860	13110953	42425813

...

.

.

.

.

.

,

-

.

State Project Director

.